•	Form 3160-5
	(June 2015)

## **UNITED STATES**

FORM APPROVED
OMB NO. 1004-0137
Expires: January 31, 2018

	PARTMENT OF THE I					anuary 31, 2	
SUNDRY	UREAU OF LAND MANA NOTICES AND REPO is form for proposals to II. Use form 3160-3 (API	RTS ON WEI	LS 4500 Inter an oposals.		5. Lease Serial No. NMNM59386	-	
	TRIPLICATE - Other ins	<del> </del>		Art	If Unit or CA/Agre	eement, Nam	7. 1.20
I. Type of Well  ☑ Oil Well ☐ Gas Well ☐ Ot	her		-		8. Well Name and No Multiple-See Att		32 H
Name of Operator     OXY USA INCORPORATED		DAVID STEW. vart@oxy.com	ART		9. API Well No. MultipleSee	0-0/5	-44642
3a. Address 5 GREENWAY PLAZA SUITE HÖUSTON, TX 77046-0521	≣ 110	3b. Phone No. 6 Ph: 432.685	(include area code) .5717	)	10. Field and Pool or WOLFCAMP	Exploratory	/ Area
4. Location of Well (Footage, Sec., 7	T., R., M., or Survey Description	1)			11. County or Parish.	State	
MultipleSee Attached					EDDY COUNT	Y, NM	
12. CHECK THE A	PPROPRIATE BOX(ES)	TO INDICAT	E NATURE O	F NOTICE,	REPORT, OR OT	HER DA	TA
TYPE OF SUBMISSION			ТҮРЕ О	F ACTION			
☑ Notice of Intent	☐ Acidize	□ Deep	en	☐ Producti	on (Start/Resume)	□ Wat	ter Shut-Off
_	☐ Alter Casing	☐ Hydr	aulic Fracturing	☐ Reclama	tion	☐ Wel	ll Integrity
☐ Subsequent Report	☐ Casing Repair	□ New	Construction	□ Recomp	lete	Other	er e to Original A
☐ Final Abandonment Notice	☐ Change Plans		and Abandon		rily Abandon	PD	c to Original A
13. Describe Proposed or Completed O	☐ Convert to Injection			☐ Water D			
If the proposal is to deepen direction Attach the Bond under which the we following completion of the involve testing has been completed. Final A determined that the site is ready for	ork will be performed or provided operations. If the operation re- bandonment Notices must be fifinal inspection.	e the Bond No. on esults in a multiple iled only after all n	file with BLM/BIA completion or rec equirements, inclu-	A. Required sub completion in a n ding reclamation	sequent reports must b ew interval, a Form 31 i, have been completed	e filed with 60-4 must b	in 30 days se filed once
OXY USA Inc. respectfully re have a similar design. The spare for the 31H.	equests to amend the APL pecific details (i.e. depths,	cement volum	es, etc) that are	e attached	·		
Corral Canyon 36-25 Federa Corral Canyon 36-25 Federa Corral Canyon 36-25 Federa	l Com #32H - 30-015-446	142 - NMNM593	386	CON	SEE ATTAC	HED F	OR
1. Amend the intermediate, a				nea.	110113 01	' APPr	0001-
2. Amend the intermediate a	nd production casing cem	enting program	n,see Atached	oted Fo	Reconding	OIL CO	NSERVATION DISTRICT
14. I hereby certify that the foregoing	is true and correct. Electronic Submission	#437137 verifier	I by the BI M We	all Information	System	<del>- N0 V -</del> 1	<del>4 2018</del>
Co	For OXY US	A INCORPORA	TEĎ, sent to the	e Carlsbad	·	DEC	PYL /PPs
	TEWART	cessing by riving		LATORY AD		KEC	EIVED
Signature (Electronic	: Submission)		Date 09/26/2	2018			
	THIS SPACE F	OR FEDERA	L OR STATE	OFFICE U	SE		
_Approved_By_MUSTAFA_HAQUE			TitlePETROL	EUM ENGINI	ER	D	Date 11/05/2018
Conditions of approval, if any, are attack certify that the applicant holds legal or e which would entitle the applicant to con-	quitable title to those rights in t	es not warrant or he subject lease	Office Carlsba	ad			

Title 18 U.S.C. Section 1001 and Title 43 U.S.C. Section 1212, make it a crime for any person knowingly and willfully to make to any department or agency of the United States any false, fictitious or fraudulent statements or representations as to any matter within its jurisdiction.

(Instructions on page 2) \*\* BLM REVISED \*\* BLM REVISED \*\* BLM REVISED \*\* BLM REVISED \*\*

RUP 12-10-18

### Additional data for EC transaction #437137 that would not fit on the form

#### Wells/Facilities, continued

Agreement NMNM59386	Lease NMNM59386	Weil/Fac Name, Number API Number CORRAL CANYON 36-25 FED COM2016-44640-00-X1	Location Sec 1 T25S R29E 561FNL 1493FWL
NMNM59386	NMNM59386	CORRAL CANYON 36-25 FED COM 276-44642-00-X1	32.165005 N Lat, 103.941772 W Lon Sec 1 T25S R29E 561FNL 1528FWL
NMNM59386	NMNM59386	CORRAL CANYON 36-25 FED COM03016-44643-00-X1	32.165005 N Lat, 103.941666 W Lon Sec 1 T25S R29E 561FNL 1563FWL
1414114101000	141011410055500	CONTRAC CARTON 30-231 ED COMBSSID-11-043-00-X1	32 165005 N Lat 103 941551 W Lon

### 32. Additional remarks, continued

3. Amend the pressure control equipment due to casing size changes, see attached.

OXY respectfully requests a variance for annular clearance around production tubular couplings in the open hole interval comprised of the curve and lateral portions of the well. Please see attached for detail.

OXY respectfully requests a variance to allow BOP Break Testing under the following conditions:
1. Only after a full BOP is conducted to the first well on the pad.
2. Only when skidding from an intermediate to another intermediate section. Exception will be an intermediate followed by a production hole. In that case a full BOP test will be conducted.
3. Only applicable for intermediates that do not penetrate into the Wolfcamp.

### OXY USA Inc. - Corral Canyon 36-25 Federal Com 31H, 32H, 33H - Amended Drill Plan

This is a bulk sundry request for the Corral Canyon 36-25 Fed Com 31H, 32H, & 33H that will be drilled by H&P 635. The Corral Canyon 36-25 Fed Com 31H will be used as an analog for the 32H and 33H.

API Number	Well Name	Rig
30-015-44640	Corral Canyon 36-25 Federal Com 31H	H&P 635
30-015-44642	Corral Canyon 36-25 Federal Com 32H	H&P 635
30-015-44643	Corral Canyon 36-25 Federal Com 33H	H&P 635

### 2. Casing Program

								Safe ty	Factor	
II-l- Ci	Casing Interval Cs		Csg. Size	Csg. Size Weight	C1-	Comm	C-II	D4	Body	Joint
Hole Size	From (ft)	To (ft)	(in)	(lbs/ft)	Grade	Conn.	Collapse	Burst	Tension	Tension
14.75	0	560	10.75	45.5	J-55	BTC	> 1.125	> 1.2	> 1.4	> 1.4
9.875	0	9,940	7.625	26.4	L-80	BTC	> 1.125	> 1.2	> 1.4	> 1.4
6.75	0	20,614	5.5	20	P-110	DQX	> 1.125	> 1.2	> 1.4	> 1.4
							De	signs will r	neet or exc	eed

All casing strings will be tested in accordance with Onshore Oil and Gas Order #2 III.B.1.h

\*OXY requests the option to set casing shallower yet still below the salts if losses or hole conditions require this. Cement volumes may be adjusted if casing is set shallower and a DV tool may be run in case hole conditions merit pumping a second stage cement job to comply with permitted top of cement. If cement circulated to surface during first stage we will drop a cancelation cone and not pump the second stage.

OXY would like to request a <u>variance</u> for annular clearance around production tubular couplings in the open hole interval comprised of the curve and lateral portions of the well. The production string clearance inside the intermediate string meets the requirements for >0.422in clearance as shown in the table below. The clearances for the production string are as follows:

Description	Csg/Hole ID	Coupl. OD	Clearance
DQX Coupling in 7-5/8" Casing	6.969	6.05	0.4595
DQX Coupling in 6.75in OH	6.75	6.05	0.35

## 3. Cementing Program

Casing	Slurry	#Sks	Wt. (Lb/gal)	Yld ft3/sack	H20 gal/sk	500# Comp. Strength	Slurry Description	
Surface					Surface a	lready set by	spudder rig	
1st Stage	Lead	878	9.6	2.92	13.02	10:57	TXI Cement, Retarder	
Intermediate	Intermediate Tail 320 13.2		13.2	1.61	7.804	7:11	Class H Cement, Retarder, Dispersant, Salt	
DV/ECP Tool @ 3,333ft								
Production Casing	Tail	811	13.2	1.38	6.686	3:49	Class H Cement, Retarder, Dispersant, Salt	

Casing String	Top of Lead (ft)	Bottom of Lead (ft)	Top of Tail (ft)	Bottom of Tail (ft)	% Excess Lead	% Excess Tail
Surface	N/A	N/A	0	560	N/A	100%
1st Stage Intermediate Casing	560	7940	7940	9940	50%	20%
Production Casing	N/A	N/A	9440	20614	N/A	20%

## 4. Pressure Control Equipment

BOP installed and tested before drilling which hole?	Size	Min. Required WP	Туре		Tested to:						
9.875" Hole	13-5/8"		Annular	x	70 % of working Pressure						
		5M	5M	5M	5M	5M	5M	5M	Blind Ram	х	
		15 5/0	13-3/6	15 5/0			Pipe Ram		250/5000 psi		
			Double Ram	х	250/5000 psi						
			Other*								

<sup>\*</sup>Specify if additional ram is utilized.

### OXY USA Inc. - Corral Canyon 36-25 Federal Com 31H, 32H, 33H - Amended Drill Plan

BOP/BOPE will be tested by an independent service company to 250 psi low and the high pressure indicated above per Onshore Order 2 requirements. The System may be upgraded to a higher pressure but still tested to the working pressure listed in the table above. If the system is upgraded all the components installed will be functional and tested.

Pipe rams will be operationally checked each 24 hour period. Blind rams will be operationally checked on each trip out of the hole. These checks will be noted on the daily tour sheets. Other accessories to the BOP equipment will include a Kelly cock and floor safety valve (inside BOP) and choke lines and choke manifold. See attached schematics.

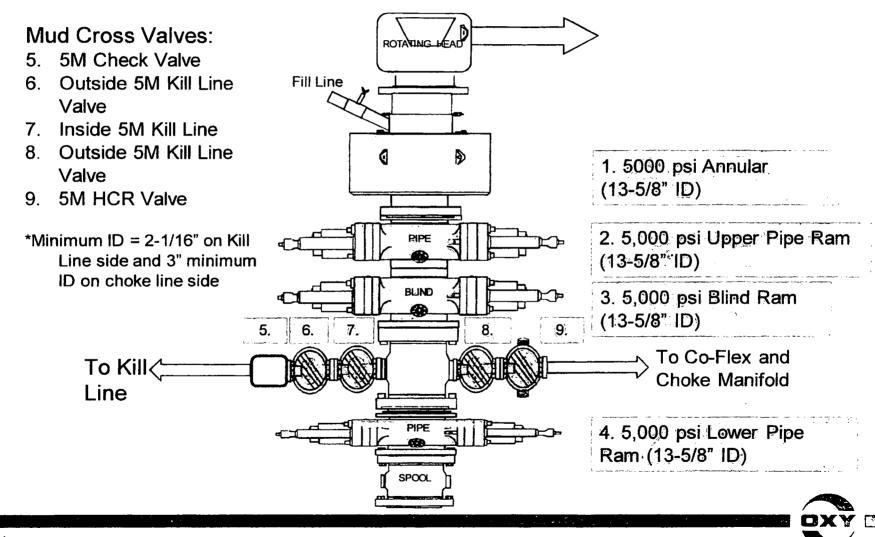
	Formation integrity test will be performed per Onshore Order #2.						
	On Exploratory wells or on that portion of any well approved for a 5M BOPE system or						
		r, a pressure integrity test of each casing shoe shall be performed. Will be tested in					
	accord	lance with Onshore Oil and Gas Order #2 III.B.1.i.					
	A vari	ance is requested for the use of a flexible choke line from the BOP to Choke					
	Manif	old. See attached for specs and hydrostatic test chart.					
	Y	Are anchors required by manufacturer?					
	A mul	tibowl or a unionized multibowl wellhead system will be employed. The wellhead					
		onnection to the BOPE will meet all API 6A requirements. The BOP will be tested					
		ashore Order #2 after installation on the surface casing which will cover testing					
	requirements for a maximum of 30 days. If any seal subject to test pressure is broken the						
1	system must be tested. We will test the flange connection of the wellhead with a test port						
	that is directly in the flange. We are proposing that we will run the wellhead through the						
l	rotary	prior to cementing surface casing as discussed with the BLM on October 8, 2015.					
	See at	tached schematics.					

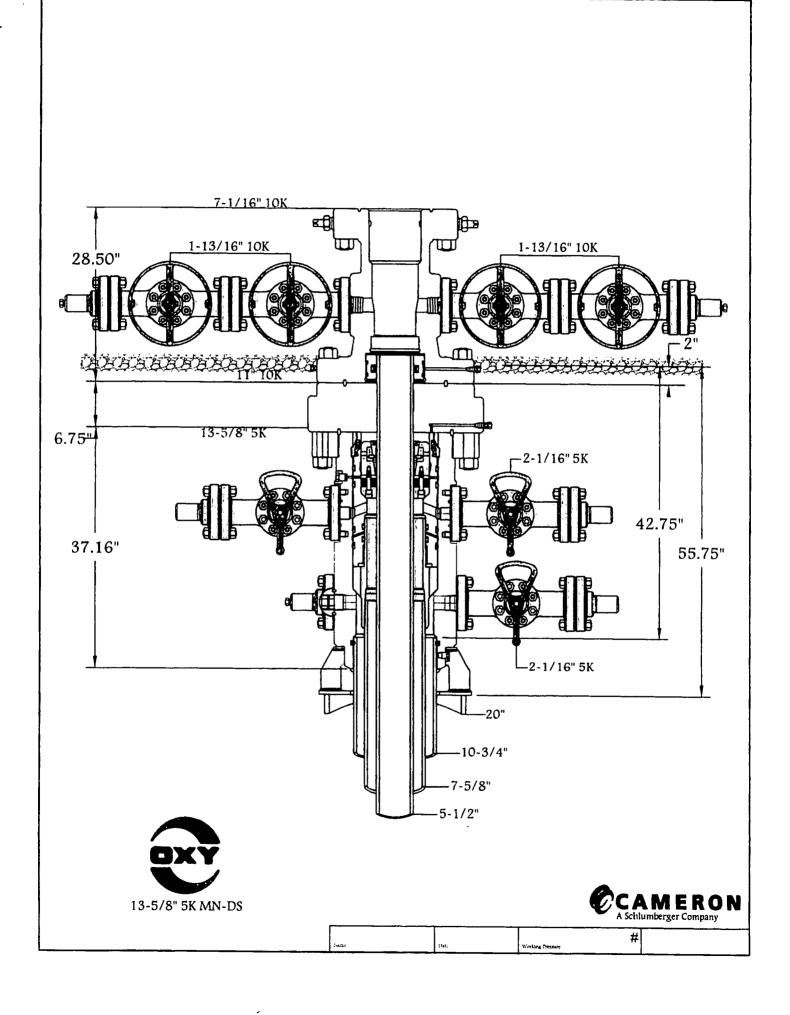
### **BOP Break Testing Request**

As per the agreement reached in the Oxy/BLM meeting on Feb 22, 2018, Oxy requests permission to allow BOP Break Testing under the following conditions:

- 1. Only after a full BOP is conducted to the first well on the pad.
- 2. Only when skidding from an intermediate to another intermediate section. Exception will be an intermediate followed by a production hole. In that case a full BOP test will be conducted.
- 3. Only applicable for intermediates that do not penetrate into the Wolfcamp.

## 5M BOP Stack





# PECOS DISTRICT DRILLING CONDITIONS OF APPROVAL

OPERATOR'S NAME: OXY USA INCORPORATED

LEASE NO.: NMNM 59386

WELL NAME & NO.: 31H-CORRAL CANYON 36-25 FED COM

SURFACE HOLE FOOTAGE: 561'/N & 1493'/W

BOTTOM HOLE FOOTAGE 180'/N & 524'/W

LOCATION: Section 1, R29E, T25S,NMPM

COUNTY: Eddy County, New Mexico.

Potash	• None	↑ Secretary	← R-111-P
Cave/Karst Potential	€ Low		↑ High
Variance	None	• Flex Hose	Other
Wellhead	Conventional	• Multibowl	
Other	☐4 String Area	□Capitan Reef	□WIPP

### All previous COAs still apply except for the following:

#### A. CASING

- 1. The 10 3/4 inch surface casing shall be set at approximately 560 feet (a minimum of 25 feet into the Rustler Anhydrite and above the salt) and cemented to the surface.
  - a. If cement does not circulate to the surface, the appropriate BLM office shall be notified and a temperature survey utilizing an electronic type temperature survey with surface log readout will be used or a cement bond log shall be run to verify the top of the cement. Temperature survey will be run a minimum of six hours after pumping cement and ideally between 8-10 hours after completing the cement job.
  - b. Wait on cement (WOC) time for a primary cement job will be a minimum of **8** hours or 500 pounds compressive strength, whichever is greater. (This is to include the lead cement)
  - c. Wait on cement (WOC) time for a remedial job will be a minimum of 4 hours after bringing cement to surface or 500 pounds compressive strength, whichever is greater.
  - d. If cement falls back, remedial cementing will be done prior to drilling out that string.
- 2. The minimum required fill of cement behind the 7 5/8 inch intermediate casing is:

Operator has proposed DV tool at a depth of 3333', but will adjust cement proportionately if moved. DV tool shall be set a minimum of 50' below previous shoe and a minimum of 200' above current shoe. Operator shall submit sundry if DV tool depth cannot be set in this range. If operator circulates cement on the first stage, operator is approved to inflate the ACP and run the DV tool cancellation plug and cancel the second stage of the proposed cement plan. If cement does not circulate, operator will inflate ACP and proceed with the second stage.

- a. First stage to DV tool: Cement to circulate. If cement does not circulate off the DV tool, contact the appropriate BLM office before proceeding with second stage cement job.
- b. Second stage above DV tool:
  - Cement to surface. If cement does not circulate, contact the appropriate BLM office.
- 3. The minimum required fill of cement behind the 5 1/2 inch production casing is:
  - Cement as proposed. Operator shall provide method of verification.

#### MHH 11052018

### **GENERAL REQUIREMENTS**

The BLM is to be notified in advance for a representative to witness:

- a. Spudding well (minimum of 24 hours)
- b. Setting and/or Cementing of all casing strings (minimum of 4 hours)
- c. BOPE tests (minimum of 4 hours)
  - Chaves and Roosevelt Counties
    Call the Roswell Field Office, 2909 West Second St., Roswell NM 88201.
    During office hours call (575) 627-0272.
    After office hours call (575)
  - Eddy County
    Call the Carlsbad Field Office, 620 East Greene St., Carlsbad, NM 88220, (575) 361-2822

### A. CASING

- 1. Changes to the approved APD casing program need prior approval if the items substituted are of lesser grade or different casing size or are Non-API. The Operator can exchange the components of the proposal with that of superior strength (i.e. changing from J-55 to N-80, or from 36# to 40#). Changes to the approved cement program need prior approval if the altered cement plan has less volume or strength or if the changes are substantial (i.e. Multistage tool, ECP, etc.). The initial wellhead installed on the well will remain on the well with spools used as needed.
- 2. Wait on cement (WOC) for Potash Areas: After cementing but before commencing any tests, the casing string shall stand cemented under pressure until both of the following conditions have been met: 1) cement reaches a minimum compressive strength of 500 psi for all cement blends, 2) until cement has been in place at least 24 hours. WOC time will be recorded in the driller's log.
- 3. Wait on cement (WOC) for Water Basin: After cementing but before commencing any tests, the casing string shall stand cemented under pressure until both of the following conditions have been met: 1) cement reaches a minimum compressive strength of 500 psi at the shoe, 2) until cement has been in place at least 8 hours. WOC time will be recorded in the driller's log. See individual casing strings for details regarding lead cement slurry requirements.

- 4. Provide compressive strengths including hours to reach required 500 pounds compressive strength prior to cementing each casing string. Have well specific cement details onsite prior to pumping the cement for each casing string.
- 5. No pea gravel permitted for remedial or fall back remedial without prior authorization from the BLM engineer.
- 6. On that portion of any well approved for a 5M BOPE system or greater, a pressure integrity test of each casing shoe shall be performed. Formation at the shoe shall be tested to a minimum of the mud weight equivalent anticipated to control the formation pressure to the next casing depth or at total depth of the well. This test shall be performed before drilling more than 20 feet of new hole.
- 7. If hardband drill pipe is rotated inside casing, returns will be monitored for metal. If metal is found in samples, drill pipe will be pulled and rubber protectors which have a larger diameter than the tool joints of the drill pipe will be installed prior to continuing drilling operations.
- 8. Whenever a casing string is cemented in the R-111-P potash area, the NMOCD requirements shall be followed.

### PERFORMANCE DATA

## TMK UP DQX Technical Data Sheet

5.500 in

20.00 lbs/ft

P-110


psi psi lbs lbs psi psi

Tubular Parameters				
Size	5.500	in	Minimum Yield	110,000
Nominal Weight	20.00	lbs/ft	Minimum Tensile	125.000
Grade	P-110		Yield Load	641,000
PE Weight	19.81	lbs/ft	Tensile Load	729.000
Wall Thickness	0.361	in	Min. Internal Yield Pressure	12,600
Nominal ID	4.778	in	Collapse Pressure	11.100
Drift Diameter	4.653	in		
Nom Pipe Body Area	5.828	in²		

Connection Parameters		·
Connection OD	6.050	in
Connection ID	4.778	in
Make-Up Loss	4.122	in
Critical Section Area	5.828	in²
Tension Efficiency	100.0	%
Compression Efficiency	100.0	%
Yield Load In Tension	641,000	lbs
Min. Internal Yield Pressure	12.600	psi
Collapse Pressure	11 100	psi

Make-Up Torques		
Min. Make-Up Torque	11.600	ft-lbs
Opt. Make-Up Torque	12 900	ft-lbs
Max Make-Up Torque	14.100	ft-lbs
Yield Torque	20.600	ft-lbs

Printed on: July-29-2014



MΟ.

The toller of the solitical list is solitinener information on the osciological electroniance or moly finess to a particular propose. Find on the netter to a grand issues an ueternal contraction is see ifforms and operation purmittels on this operation of the operation of the solitical or involved in given to the does solitically in the solitical operation in the solitical operation is solitically the solitical operation of the solitical operation is solitically the solitical operation of the solitical operation oper



IPSCC