District I
1625 N. French Dr., Hobbs, NM 88240
District II
811 S. First St., Artesia, NM 88210
District III
1000 Rio Brazos Road, Aztec, NM 87410
District IV
1220 S. St. Francis Dr., Santa Fe, NM 87505

State of New Mexico Energy Minerals and Natural Resources Department

Oil Conservation Division 1220 South St. Francis Dr. Santa Fe, NM 87505 Form C-141 Revised August 24, 2018 Submit to appropriate OCD District office

Incident ID	NRM2023331895
District RP	
Facility ID	
Application ID	

Release Notification

Responsible Party

Responsible	Party Whipt	tail Midstream LL		OG	GRID 373240	
Contact Name: Ernest Johnson					Contact Telephone 918.289.2147	
Contact email: ernie.johnson@whiptailmidstream.com			dstream com		ident # (assigned by OCD)	
Contact mailing address 15 W. 6 th Street, Suite 2901, Tulsa, OK					(assigned by OCD)	
74119	inig address	13 W. O Street, S	une 2701, Tuisa	, ok		
			Location	n of Relea	ase Source	
Latitude 36.2	2550621°		(NAD 83 in d	Long decimal degrees to	gitude -107.6777573° o 5 decimal places)	
Site Name: Chaco 2308 3L 405H (404H)				Site	Type: Transfer Location	
Date Release	Discovered	: 8/17/2020		API	API# N/A	
Unit Letter	Section	Township	Range		County	
L	3	23N	8W	San Juan		
Surface Owne	r: State	⊠ Federal □ Tı	ribal Private	(Name:)	
ouriuse o whe	<u> </u>			•	,	
			Nature an	d Volume	e of Release	
_				ch calculations or	r specific justification for the volumes provided below)	
Crude Oi		Volume Release	d (bbls) 40 bbls		Volume Recovered (bbls) 35- 40 bbls	
☐ Produced Water Volume Released (bbls) 60 bbls			Volume Recovered (bbls) 35 - 40 bbls			
Is the concentration of dissolved chloride produced water >10,000 mg/l?		chloride in the	the Yes No			
Condensa	Condensate Volume Released (bbls)		Volume Recovered (bbls)			
Natural Gas Volume Released (Mcf)		Volume Recovered (Mcf)				
Other (describe) Volume/Weight Released (provide units)		de units)	Volume/Weight Recovered (provide units)			

Received by OCD: 4/13/2021 9:10:25 AM Form C-141 State of New Mexico Oil Conservation Division Page 2

Page 2 of 426

Incident ID	NRM2023331895
District RP	
Facility ID	
Application ID	

Cause of Release	
2020 near the Enc County, NM. The which approxima 70 - 80 bbls of sta first order tributa	red a release of crude oil/produced water originating from a produced water pipe on August 17, during Resources Chaco 2308 3L 405H well site, located in Section 4, T23N, R8W in San Juan volume of crude oil/ produced water mix was released is estimated at 100 bbls at this time, of tely 20-30 bbls were released outside of a lined containment. Whiptail recovered approximately anding liquids via vac truck. The release went off-pad to the east approximately 360 feet down a arry to Kimbeto Wash and another 410 feet down Kimbeto Wash and approximately 140 feet off-west. A third party contractor has been retained to oversee remediation of the release.
-	f YES, for what reason(s) does the responsible party consider this a major release? An unauthorized release greater than 25 bbls.
Originally reported to NMO	ce given to the OCD? By whom? To whom? When and by what means (phone, email, etc)? CD and BLM by Enduring on 8/17/20. Vided to the NMOCD (Cory Smith) by Whiptail (Ernie Johnson) and BLM (Emmanuel Abiodun Adeloye)

Initial Response

by LT Environmental on Whiptail's behalf (Brooke Herb) on 8/18/20, within 24 hours of discovering the release.

The responsible party must undertake the following actions immediately unless they could create a safety hazard that would result in injury

☐ The source of the release has been stopped.
☐ The impacted area has been secured to protect human health and the environment.
Released materials have been contained via the use of berms or dikes, absorbent pads, or other containment devices.
If all the actions described above have <u>not</u> been undertaken, explain why:
Per 19.15.29.8 B. (4) NMAC the responsible party may commence remediation immediately after discovery of a release. If remediation
has begun, please attach a narrative of actions to date. If remedial efforts have been successfully completed or if the release occurred
within a lined containment area (see 19.15.29.11(A)(5)(a) NMAC), please attach all information needed for closure evaluation.

Received by OCD: 4/13/2021 9:10:25 AM Form C-141 State of New Mexico Page 3 Oil Conservation Division Incident ID NRM2023331895
District RP
Facility ID
Application ID

I hereby certify that the information given above is true and complete to the regulations all operators are required to report and/or file certain release noti public health or the environment. The acceptance of a C-141 report by the C failed to adequately investigate and remediate contamination that pose a thre addition, OCD acceptance of a C-141 report does not relieve the operator of and/or regulations.	fications and perform corrective actions for releases which may endanger DCD does not relieve the operator of liability should their operations have at to groundwater, surface water, human health or the environment. In
Printed Name:Ernest Johnson	Title: Director of Risk and Engineering Services
Signature:	Date:8/18/20
email:ernie.johnson@whiptailmidstream.com	Telephone:918.289.2147
OCD Only	
Received by:	Date:

1exico Page 4 of 426

Incident ID	NRM2023331895
District RP	
Facility ID	
Application ID	

Site Assessment/Characterization

This information must be provided to the appropriate district office no later than 90 days after the release discovery date.

What is the shallowest depth to groundwater beneath the area affected by the release?	(ft bgs)		
Did this release impact groundwater or surface water?	☐ Yes ⊠ No		
Are the lateral extents of the release within 300 feet of a continuously flowing watercourse or any other significant watercourse?	⊠ Yes □ No		
Are the lateral extents of the release within 200 feet of any lakebed, sinkhole, or playa lake (measured from the ordinary high-water mark)?	☐ Yes ⊠ No		
Are the lateral extents of the release within 300 feet of an occupied permanent residence, school, hospital, institution, or church?	☐ Yes ⊠ No		
Are the lateral extents of the release within 500 horizontal feet of a spring or a private domestic fresh water well used by less than five households for domestic or stock watering purposes?	☐ Yes ⊠ No		
Are the lateral extents of the release within 1000 feet of any other fresh water well or spring?	☐ Yes ⊠ No		
Are the lateral extents of the release within incorporated municipal boundaries or within a defined municipal fresh water well field?	☐ Yes ⊠ No		
Are the lateral extents of the release within 300 feet of a wetland?	☐ Yes ⊠ No		
Are the lateral extents of the release overlying a subsurface mine?	☐ Yes ⊠ No		
Are the lateral extents of the release overlying an unstable area such as karst geology?	☐ Yes ⊠ No		
Are the lateral extents of the release within a 100-year floodplain?	☐ Yes ⊠ No		
Did the release impact areas not on an exploration, development, production, or storage site?	⊠ Yes □ No		
Attach a comprehensive report (electronic submittals in .pdf format are preferred) demonstrating the lateral and vertical extents of soil contamination associated with the release have been determined. Refer to 19.15.29.11 NMAC for specifics.			
Characterization Report Checklist: Each of the following items must be included in the report.			
 Scaled site map showing impacted area, surface features, subsurface features, delineation points, and monitoring wells. Field data Data table of soil contaminant concentration data Depth to water determination Determination of water sources and significant watercourses within ½-mile of the lateral extents of the release Boring or excavation logs Photographs including date and GIS information Topographic/Aerial maps Laboratory data including chain of custody 			

If the site characterization report does not include completed efforts at remediation of the release, the report must include a proposed remediation plan. That plan must include the estimated volume of material to be remediated, the proposed remediation technique, proposed sampling plan and methods, anticipated timelines for beginning and completing the remediation. The closure criteria for a release are contained in Table 1 of 19.15.29.12 NMAC, however, use of the table is modified by site- and release-specific parameters.

Received by OCD: 4/13/2021 9:10:25 AM Form C-141 State of New Mexico Oil Conservation Division

Page 5 of 426

Incident ID	NRM2023331895
District RP	
Facility ID	
Application ID	

I hereby certify that the information given above is true and complete to the best of my knowledge and understand that pursuant to OCD rules and regulations all operators are required to report and/or file certain release notifications and perform corrective actions for releases which may endanger public health or the environment. The acceptance of a C-141 report by the OCD does not relieve the operator of liability should their operations have failed to adequately investigate and remediate contamination that pose a threat to groundwater, surface water, human health or the environment. In addition, OCD acceptance of a C-141 report does not relieve the operator of responsibility for compliance with any other federal, state, or local laws and/or regulations. Ernest Johnson Title: <u>Director of Risk and Engineering Services</u> Printed Name: Date: <u>11/13/2020</u> Signature: email: ernie.johnson@whiptailmidstream.com Telephone: <u>918.289.2147</u> **OCD Only** Received by:

Page 6 of 426

Incident ID NRM2023331895

District RP
Facility ID
Application ID

Remediation Plan

Remediation Plan Checklist: Each of the following items must be ince	uded in the plan.		
 Detailed description of proposed remediation technique Scaled sitemap with GPS coordinates showing delineation points Estimated volume of material to be remediated Closure criteria is to Table 1 specifications subject to 19.15.29.12(C)(4) NMAC Proposed schedule for remediation (note if remediation plan timeline is more than 90 days OCD approval is required) 			
Deferral Requests Only: Each of the following items must be confirm	ed as part of any request for deferral of remediation.		
Contamination must be in areas immediately under or around production equipment where remediation could cause a major facility deconstruction.			
Extents of contamination must be fully delineated.			
Contamination does not cause an imminent risk to human health, the	environment, or groundwater.		
I hereby certify that the information given above is true and complete to the best of my knowledge and understand that pursuant to OCD rules and regulations all operators are required to report and/or file certain release notifications and perform corrective actions for releases which may endanger public health or the environment. The acceptance of a C-141 report by the OCD does not relieve the operator of liability should their operations have failed to adequately investigate and remediate contamination that pose a threat to groundwater, surface water, human health or the environment. In addition, OCD acceptance of a C-141 report does not relieve the operator of responsibility for compliance with any other federal, state, or local laws and/or regulations.			
Printed Name: Ernest Johnson Tit	e: <u>Director of Risk and Engineering Services</u>		
Signature: Enested notes Da	te: <u>11/13/2020</u>		
email: <u>ernie.johnson@whiptailmidstream.com</u> Te	lephone: 918.289.2147		
OCD Only			
Received by: Da	te:		
Approved	oval Denied Deferral Approved		
Signature: Date	<u>:</u>		

Page 7 of 426

Incident ID	NRM2023331895
District RP	
Facility ID	
Application ID	

Closure

The responsible party must attach information demonstrating they have complied with all applicable closure requirements and any conditions or directives of the OCD. This demonstration should be in the form of a comprehensive report (electronic submittals in .pdf format are preferred) including a scaled site map, sampling diagrams, relevant field notes, photographs of any excavation prior to backfilling, laboratory data including chain of custody documents of final sampling, and a narrative of the remedial activities. Refer to 19.15.29.12 NMAC.

Closure Report Attac	chment Checklist: Each of the following i	items must be incl	uded in the closure report.
A scaled site and s	sampling diagram as described in 19.15.29.1	11 NMAC	
Photographs of the remediated site prior to backfill or photos of the liner integrity if applicable (Note: appropriate OCD District office must be notified 2 days prior to liner inspection)			
□ Laboratory analyse	es of final sampling (Note: appropriate ODG	C District office m	nust be notified 2 days prior to final sampling)
□ Description of rem	nediation activities		
may endanger public her should their operations he human health or the environmentation of the environ	alth or the environment. The acceptance of have failed to adequately investigate and reprironment. In addition, OCD acceptance of her federal, state, or local laws and/or regular vegetate the impacted surface area to the constant of the C	Ca C-141 report by mediate contamina a C-141 report do ations. The responditions that exist DCD when reclama Title: D4/12. Date: 04/12.	irector of Risk and Engineering Services
OCD Only			
Received by:		Date:	
remediate contamination		water, human heal	their operations have failed to adequately investigate and th, or the environment nor does not relieve the responsible
Closure Approved by: _	Nelson Velez	Date: _	03/28/2022
Printed Name:	Nelson Velez Nelson Velez	Title:	03/28/2022 Environmental Specialist - Adv



March 26, 2021

Mr. Cory Smith Environmental Specialist New Mexico Oil Conservation Division 1000 Rio Brazos Road Aztec, New Mexico 87410

Subject: Site Remediation Report and Closure Request

Chaco 2308 03L #404H and #405H

Whiptail Midstream LLC and Enduring Resources IV, LLC

NMOCD Incident Number: NRM2023331895

San Juan County, New Mexico

Dear Mr. Smith:

WSP USA, Inc (WSP), on behalf of Whiptail Midstream LLC (Whiptail) and Enduring Resources IV, LLC (Enduring), has prepared this Site Remediation Report detailing remediation activities of impacted soil from a release at the Chaco 2308 03L 404H and 405H production well pad (Site). The Site is located in Unit L, Section 3, Township 23 North, Range 8 West in San Juan County, New Mexico (Figure 1). The Site consists of two oil-production wells (Chaco 2308 03L #404H and Chaco 2308 03L #405H) owned by Enduring and associated equipment within a lined secondary containment (including several aboveground storage tanks, pumps, separators, and other equipment). Additionally, Whiptail owns the onsite gathering pipeline, an automated custody transfer unit, and meter house at the Site. The well pad is located on land owned by the United States Bureau of Land Management (BLM).

SITE BACKGROUND

A release of crude oil and produced water was first discovered at the Site on August 17, 2020. The fluids were observed seeping through the liner and into the secondary containment, as well as on the ground surface to the southwest, south, and southeast sides of the lined secondary containment. Several pipelines for the transfer of produced water and crude oil are located underneath the liner of the secondary containment. Enduring shut in both oil wells and the pipelines at the Site and was able to control the release. Vacuum trucks were used to recover approximately 80 barrels (bbls) of standing fluids which were transported for off-site disposal. Based on pressure tests performed by Enduring and Whiptail, it appears that the release of crude oil/produced water originated from piping that belonged to Whiptail underneath the liner. Whiptail provided verbal or email notifications to the BLM and New Mexico Oil Conservation Division (NMOCD) on August 17, 2020. Whiptail reported the release to the NMOCD on a *Release Notification and Corrective Action Form C-141* (Form C-141) on August 19, 2020 and was subsequently assigned Incident Number NRM2023331895. Whiptail estimated approximately 100 barrels (bbls) of crude oil/ produced water mix was released, of which 70 to 80 bbls were released outside of a lined containment.

During a site visit on August 18, 2020, during emergency response activities, WSP observed standing fluid along with saturated and stained soil within and around the secondary containment (Enclosure A, Photographs 1, 2, and 3). The release flowed away from the secondary containment to the west but remained on pad. It was observed south of the containment around equipment and following several drainages leading off pad. South of the pad, it spread into a vegetated area. To the east, the release flowed into a dry wash and flowed south approximately 850 feet and into Kimbeto Wash (Enclosure A, Photograph 4).

WSP USA 848 EAST 2ND AVENUE DURANGO CO 81301

Tel.: 970-385-1096 wsp.com



SITE RECEPTORS

Assessment of potential nearby receptors was conducted through desktop reviews of topographic maps, Federal Emergency Management Administration (FEMA) Geographic Information System (GIS) maps, United States Geological Survey (USGS) GIS maps, New Mexico Office of the State Engineer database, and aerial photographs, as well as site-specific observations.

Based on United States Geological Survey (USGS) geologic mapping, the Site is located within the Tertiary Nacimiento Formation. In the report titled Hydrogeology and Water Resources of San Juan Basin, New Mexico (Stone, et. al., 1983), the Nacimiento Formation as characterized by interbedded black carbonaceous mudstones and white, coarse-grained sandstones. This formation ranges in thickness from 418 to 2,232 feet. The Nacimiento Formation overlies the Ojo Alamo sandstone formation, which is the shallowest water-bearing unit beneath the Site (Stone, Lyford, Frenzel, Mizell, & Padgett, 1983).

No wellhead protection areas, springs, or domestic/stock wells are located within a half mile from the site (Figure 2). The nearest water-supply well (livestock well SJ-04195) is located approximately 1.5 miles southeast of the Site with depth to water of approximately 290 feet. The Site is greater than 200 feet from any lakebed, sinkhole, or playa lake, and greater than 300 feet from any wetland (Figure 3). The nearest significant watercourse is a tributary wash to Kimbeto wash located approximately 75 east of the well pad. Surface land use surrounding the Site consists primarily of oil and gas development and potential livestock grazing. No occupied permanent residence or structures, including schools, hospitals, institutions, and/or churches, are located within 300 feet of the Site. The Site is not within the area of a subsurface mine or unstable area and is not within the 100-year floodplain.

REGULATORY CLOSURE CRITERIA

WSP characterized the Site according to *Table 1, Closure Criteria for Soils Impacted by a Release*, of 19.15.29.12 of the New Mexico Administrative Code (NMAC). Due to the Site's proximity to a significant watercourse (adjacent wash shown on Figures 2 and 3), the following NMOCD Table 1 Closure Criteria apply: 10 milligrams per kilogram (mg/kg) benzene; 50 mg/kg total benzene, toluene, ethylbenzene, and total xylenes (BTEX); 100 mg/kg total petroleum hydrocarbons (TPH); and 600 mg/kg chloride.

Additionally, Whiptail proposed a variance to the confirmation-sampling frequency of 200 square feet presented in Subsection D of 19.15.29.12 NMAC. Based on the large size of the impacted area, NMOCD approved a variance to collect excavation-confirmation samples at a frequency of every 400 square feet from the excavation floors and sidewalls. The NMOCD approval is attached as Enclosure B.

SITE ACTIVITIES AND FINDINGS

After the initial release discovery, Enduring/Whiptail subcontracted vacuum trucks to capture standing fluids at the Site. Approximately 80 bbls were recovered on August 17, 2020 and transported for disposal. To visually inspect for surface impacts at the Site, drone aerial photographs were captured by Enduring on August 18, 2020. The aerial photographs were used to initially delineate the surface impacts and guide initial excavation efforts. WSP mapped the release footprint using a handheld Global Positioning System (GPS) unit (able to achieve a horizontal accuracy of 1.5 feet) and estimated the release footprint to encompass approximately 42,000 square feet based on the presence of fluid and stained soil.

Prior to beginning excavation work, an archaeological survey was performed by Western Cultural Resource Management, Inc. (WCRM). The survey results indicated no cultural materials were encountered and excavation activities could commence (survey results are included as Enclosure C). Dirt-moving equipment was mobilized to the Site on August 19, 2020 to begin excavation of impacted soil. Three excavation areas were established at the Site and have been named the "Pad Area" (excavation on the well pad), and off-pad excavations "Southwest (SW) Area" and the "Wash Area" (indicated on Figure 4).



WASH AREA REMEDIAL EXCAVATION

Impacted soil was first removed from the tributary wash and Kimbeto Wash located east and south of the well pad. As the excavation progressed, WSP collected field-screening soil samples from the excavation floors and sidewalls using a photoionization detector (PID) and Hach® chloride QuanTab® test strips. Based on field screening, the Wash Area excavation was advanced to a maximum depth of 4 feet bgs (Enclosure A, Photograph 5). Once field-screening results indicated that impacted soils had been removed, notice was given to the NMOCD and BLM to collect confirmation floor and sidewall samples from the Wash Area excavation.

Seventeen floor and 17 sidewall confirmation samples were collected by WSP on August 31, 2020 and consisted of five-point composite samples collected every 400 square feet from the excavation floor and sidewalls. Photograph 4 (Enclosure A) was taken from the Wash Area excavation inside the tributary wash.

The samples were handled and transported at or below 4 degrees Celsius (°C) under chain-of-custody procedures to Hall Environmental Analysis Laboratory (Hall) in Albuquerque, New Mexico for analysis of benzene, toluene, ethylbenzene, and xylene compounds (BTEX) by United States Environmental Protection Agency (EPA) method 8021, TPH-gasoline range organics (GRO), TPH-diesel range organics (DRO), TPH-motor oil range organics (MRO) by EPA Method 8015, and chloride by EPA method 300.0. Sampling areas for the Wash Area excavation are presented on Figure 5.

Based on the laboratory analytical data, all confirmation sample results were either non-detect or below the NMOCD Table 1 Closure Criteria with the exception of two sidewall samples ("Wash SW08" and "Wash SW10"). Additional soil was removed from these areas and confirmation samples were collected on September 3, 2020 to confirm the successful removal of impacted soil. Results from samples "Wash SW08-B" and "Wash SW10-B" were in compliance with Table 1 Closure Criteria. Based on the confirmation-sample results collected from the Wash Area, all impacted soil was successfully removed to below Table 1 Closure Criteria. Analytical results are summarized in Table 1 of this report. Laboratory analytical results are included in Enclosure D.

SOUTHWEST AREA REMEDIAL EXCAVATION

Once the Wash excavation was completed, impacted soil was removed from the Southwest Area (Enclosure A, Photograph 6). WSP collected field-screening soil samples as described above from the Southwest Area excavation floors and sidewalls to assess the progress of the excavation. Based on field screening, the Southwest Area excavation was advanced to a maximum depth of 6 feet bgs. Once field-screening results indicated that impacted soils had been removed, notice was again given to the NMOCD and BLM to collect confirmation floor and sidewall samples. Fourteen floor and nine sidewall confirmation samples were collected by WSP on September 3, 2020 and consisted of five-point composite samples collected every 400 square feet from the excavation floor and sidewalls. Soil samples were collected in the same manner described in Section 2.1.1 above. Samples were submitted to Hall for analysis of BTEX, TPH-GRO, TPH-DRO, TPH-MRO, and chloride.

Based on the analytical data, all confirmation sample results were either non-detect or below the NMOCD Table 1 Closure Criteria, with the exception of three sidewall samples ("SW Area SW01", "SW Area SW03", and SW Area SW04"). Due to a soil stockpile located just to the north of this area, additional soil could not be immediately removed (shown on Photograph 5, Enclosure A). Once the stockpile was removed, additional impacted soil was excavated from the north sidewall and confirmation samples were collected from the floor (six samples) and sidewall (six samples) of the excavation on February 18, 2021. The analytical results from this re-sampling event were below the NMOCD Table 1 Closure Criteria indicating that all impacted soil had been successfully removed from the Southwest Area excavation.

Sampling areas for the Southwest Area excavation are presented on Figure 6. Analytical results are summarized in Table 2. Laboratory analytical results are included in Enclosure D.

SOIL DELINEATION ACTIVITIES

To vertically and laterally delineate soil impacts remaining on the well pad, WSP returned to the Site on October 19 and 20, 2020 and used a hollow-stem auger drill rig and to advance 11 borings to depths of 15 feet bgs. In areas



inaccessible to the drill rig, WSP advanced three (3) hand-auger borings until refusal was encountered. Borings were positioned to supplement existing information and soil data previously collected at the Site. Several soil borings were advanced in locations near the points of release and/or locations with obvious soil staining to vertically delineate soil impacts on the well pad. Additional borings were positioned in locations outside of obvious impacts to laterally delineate the release. Boring locations are presented on Figure 7.

Continuous soil samples were collected and logged by an WSP geologist and described using the Unified Soil Classification System (USCS). Soil was inspected for visual staining and the presence or absence of odor. The soil headspace was field screened at 2.5-foot intervals using a PID to monitor for the presence of organic vapors. In addition, Hach® Quantab® titrator strips were utilized to field screen for chloride in the soil at 2.5-foot intervals. Soil samples were collected from the most impacted soil interval based on field-screening results and from the terminus of each boring. Soil samples were collected directly into pre-cleaned jars. The samples were handled and transported under chain-of-custody procedures to Hall and analyzed for BTEX, TPH-GRO, TPH-DRO, TPH-MRO, and chloride. Drilling and sampling equipment were decontaminated prior to each use. Boring logs are included as Enclosure E.

Based on the laboratory analytical data, the majority of impacted soil remaining at the Site was located within the secondary containment. Surface-soil impacts extend to the east, south, and west of the containment; however, these impacts were estimated to be limited to the top 2 to 4 feet of soil and did not extend beyond the obvious surface staining (as indicated by data from the outer-most borings). TPH and chloride concentrations above NMOCD Table 1 Closure Criteria within the secondary containment extend to depths of at least 9 feet bgs. Because of access restrictions, WSP boring BH12 and a boring advanced by Enduring/Envirotech, Inc. (SB-5, drilled in September 2020) were located near the points of release using a hand auger. Because of the shallow bedrock at the site, the hand-auger borings were unable to achieve greater depths.

Analytical results from the WSP delineation effort, and data collected by Enduring/Envirotech, Inc., are summarized in Table 3. Laboratory analytical results are included in Enclosure F.

PAD REMEDIAL EXCAVATION

Based on the results of the soil delineation described in Section 2.4, excavation of the on-pad impacted soil began in December 2020 (Enclosure A, Photographs 7 and 8). WSP was on-Site to collect field-screening soil samples as the excavation progressed. Based on field screening and analytical results, the on-pad excavation was advanced to a maximum depth of 12 feet bgs. Once field-screening results indicated that impacted soils had been removed, notice was given to the NMOCD and BLM to collect confirmation floor and sidewall samples from the excavation. Several rounds of confirmation sampling were conducted between December 2020 and February 2021. In total, 46 floor and 21 sidewall samples were collected at a frequency of one five-point composite sample every 400 square feet from the excavation floor and sidewalls. The samples were handled and transported at or below 4 degrees Celsius (°C) under chain-of-custody procedures to Hall for analysis of BTEX, TPH-GRO, TPH-DRO, TPH-MRO, and chloride. Sampling areas for the on-pad excavation are presented on Figure 8.

Based on the laboratory analytical data, all confirmation sample results were either non-detect or below the NMOCD Table 1 Closure Criteria with the exception of four floor samples and four sidewall samples, as indicated on Table 4. Additional soil was removed from these areas and confirmation samples were recollected to confirm the successful removal of impacted soil. Based on the confirmation-sample results collected from the on-pad excavation, all impacted soil was successfully removed to below Table 1 Closure Criteria. Analytical results are summarized in Table 4. Laboratory analytical results are included in Enclosure D.

CONCLUSION AND RECOMMENDATIONS

In response to the subject release, 875 cubic yards of impacted soil was removed from the Wash Area excavation, 1,550 cubic yards from the SW Area excavation, and 8,084 cubic yards from the on-pad excavation, with impacted soil disposed at an off-Site facility. Based on confirmation soil samples collected from the remedial excavations, all petroleum hydrocarbon and chloride-impacted soil has been successfully removed from the Site. As such, Enduring and Whiptail request no further action and Site closure from the NMOCD and BLM.



Since remediation events, the excavations have been backfilled and recontoured to match pre-existing conditions (Enclosure A, Photographs 9 and 10). Additionally, the previously vegetated area south of the well pad (Southwest Area excavation) was backfilled with 6 inches of locally-sourced topsoil and seeded with a BLM-approved seed mix in accordance with the BLM-approved reclamation plan (Enclosure G).

REFERENCES

Stone, W., Lyford, F., Frenzel, P., Mizell, N., & Padgett, E. (1983). *Hydrogeology and Water Resources of San Juan Basin, New Mexico*. New Mexico Bureau of Mines & Mineral Resources.

WSP appreciates the opportunity to provide these environmental services to Whiptail and Enduring. Please contact either of the undersigned with any questions at (970) 385-1096.

Kind regards,

Stuart Hyde, L.G.

Environmental Geologist

Steve Kahn, P.E. Managing Director

Alex Campbell, Enduring Resources IV, LLC

Ernest Johnson, Whiptail Midstream

Attachments

cc:

Figure 1: Site Location Map Figure 2: Site Receptor Map

Figure 3: Proximity to Watercourse, Lakebed, Sinkhole, or Playa Lake

Figure 4: Excavation Areas
Figure 5: Wash Area Excavation
Figure 6: Southwest Area Excavation
Figure 7: Soil Delineation Analytical Results

Figure 8: Pad Area Excavation

Table 1: Wash Area Excavation Soil Analytical Results
Table 2: Southwest Area Excavation Soil Analytical Results

Table 3: Soil Delineation Analytical Results

Table 4: Well Pad Excavation Soil Analytical Results

Enclosure A: Photographic Log

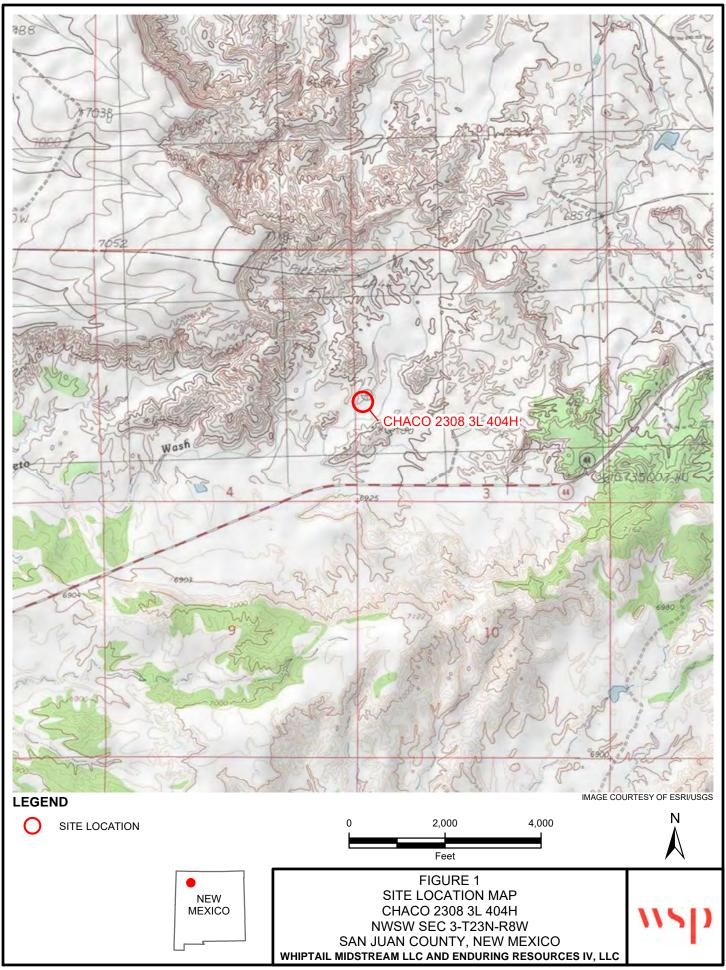
Enclosure B: NMOCD Sampling Frequency Variance Approvals Enclosure C: WCRM Archaeological Emergency Survey

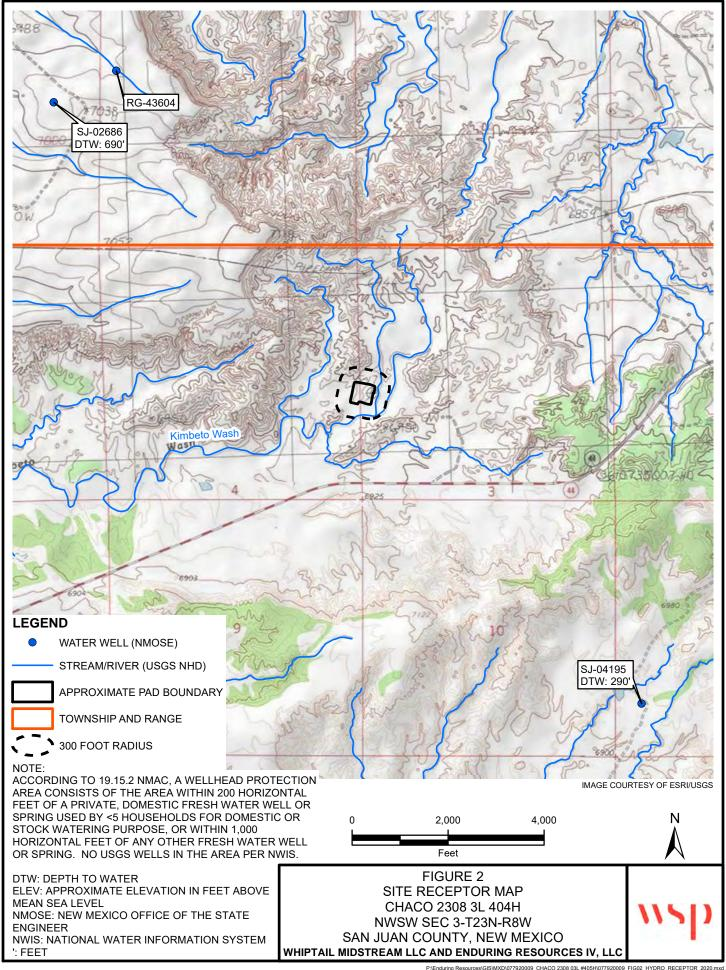
Enclosure D: Remedial Excavation Soil Analytical Laboratory Reports

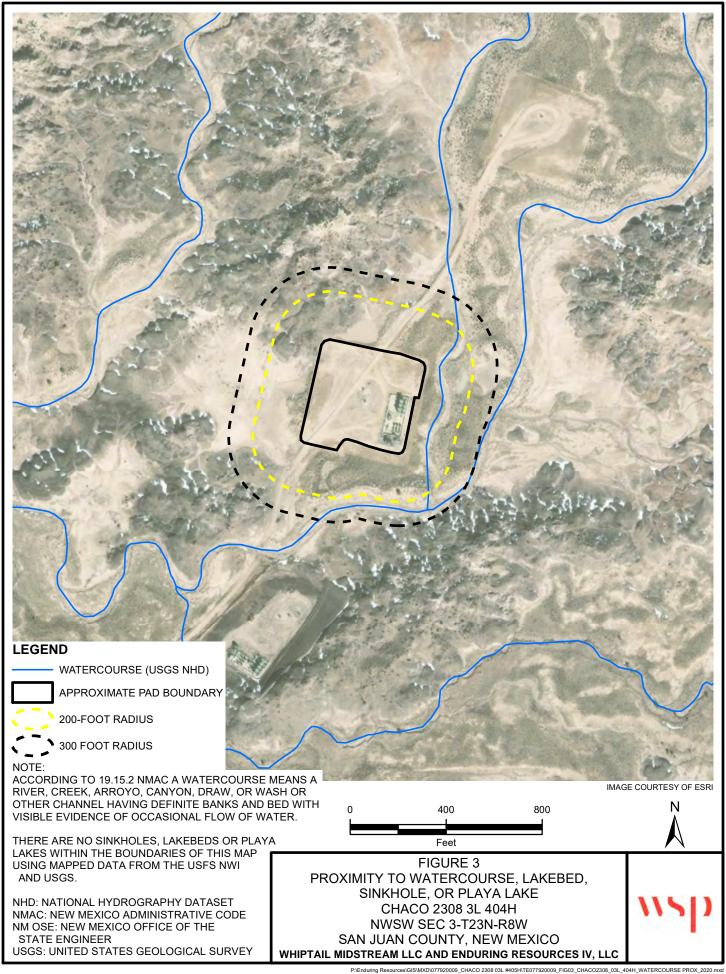
Enclosure E: Soil Delineation Boring Logs

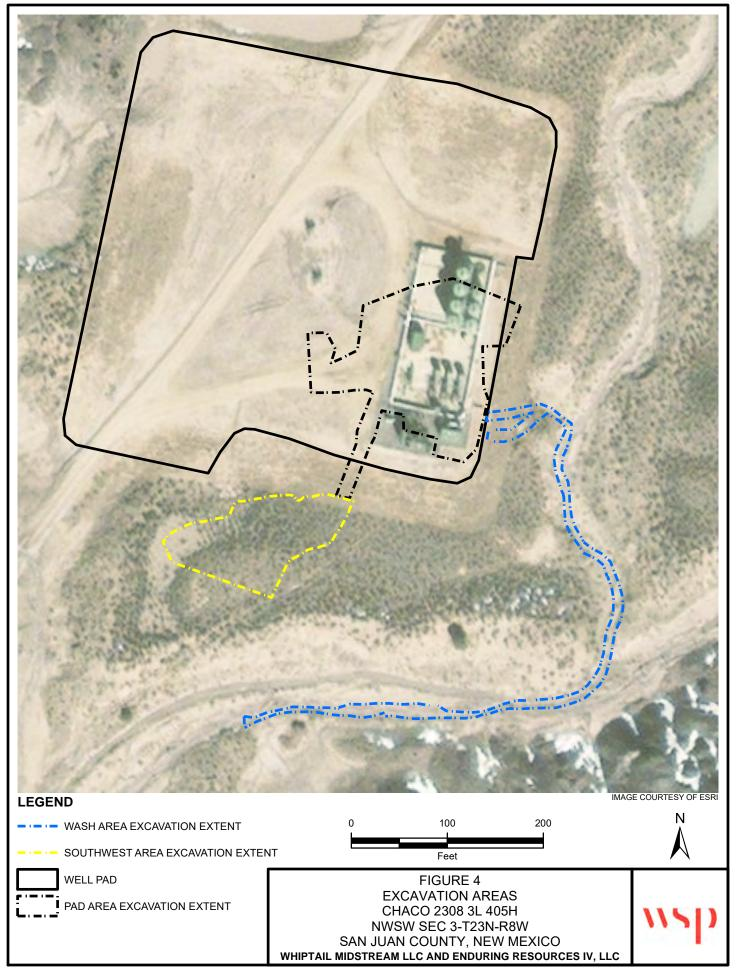
Enclosure F: Site Delineation Soil Analytical Laboratory Reports Enclosure G: Chaco 2308 03L #404H Off-Pad Reclamation

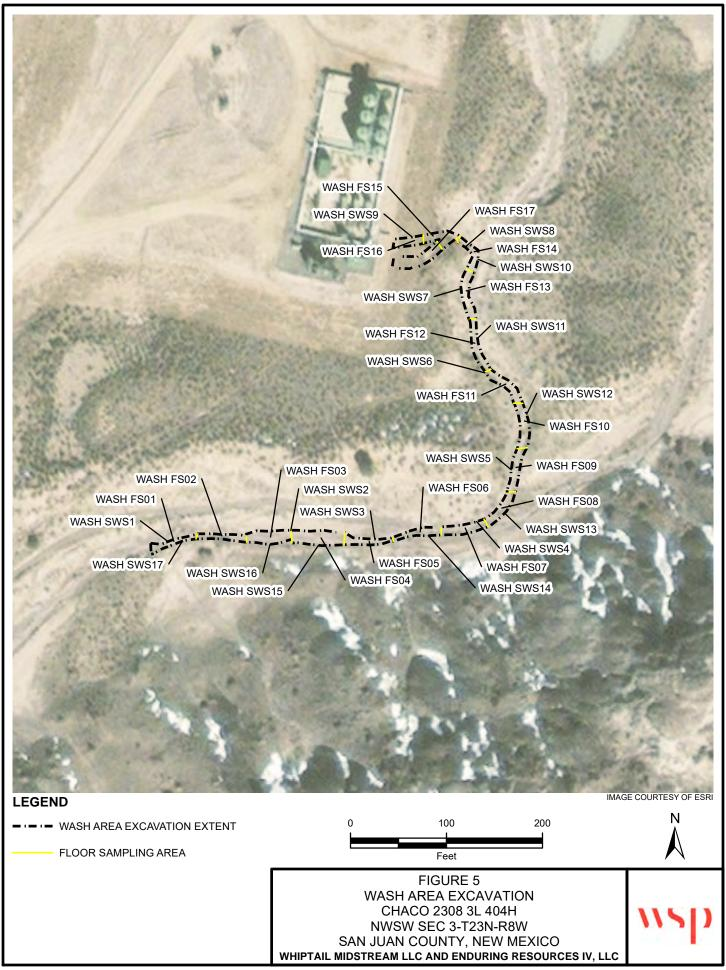
FIGURES

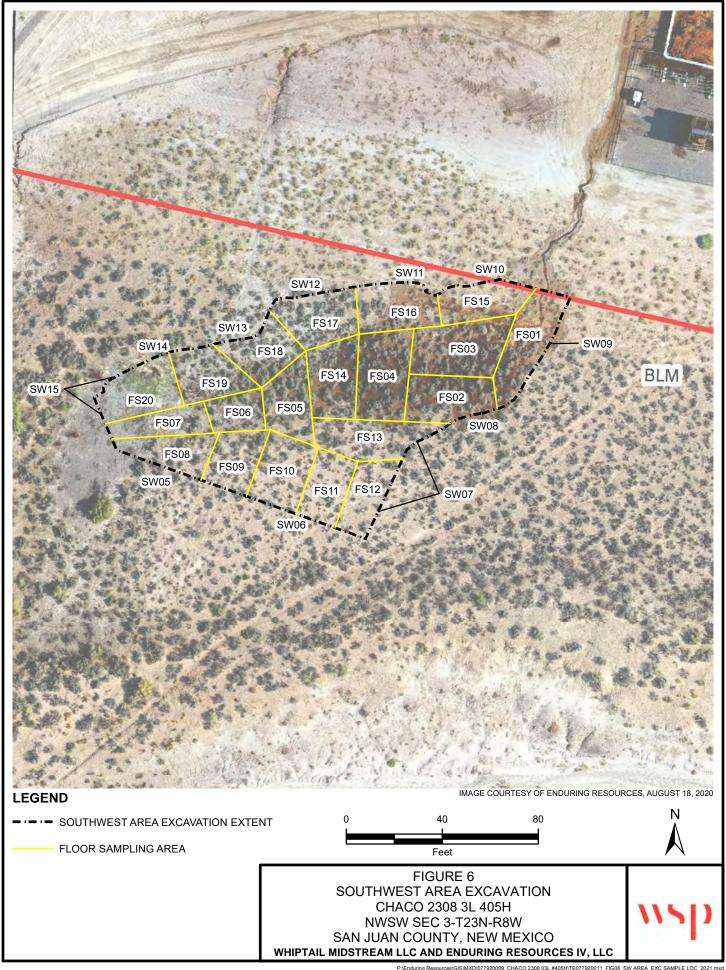


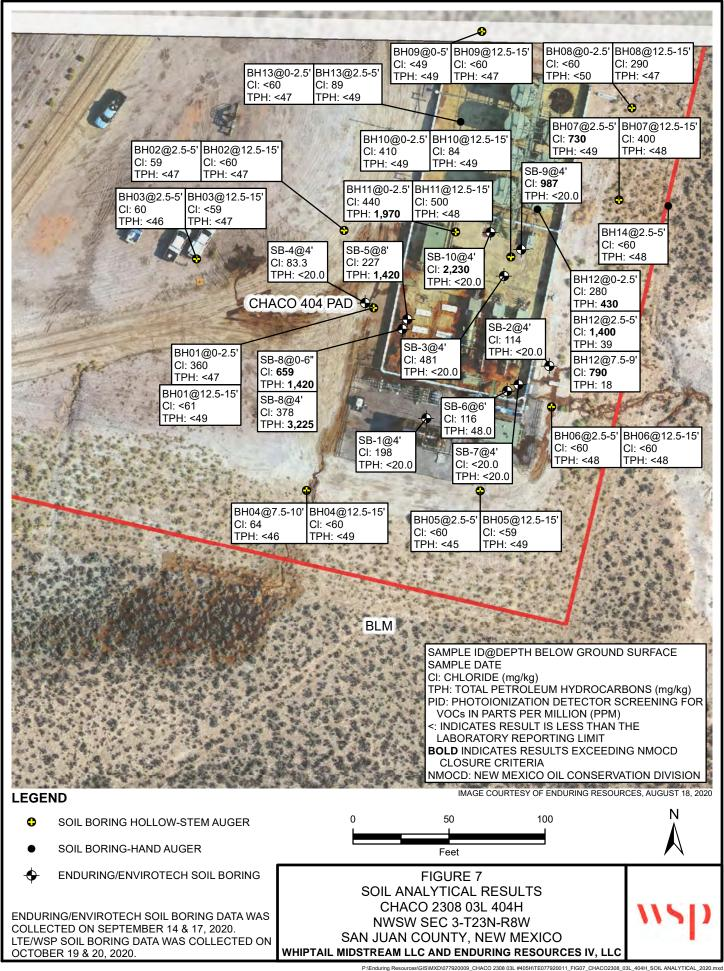


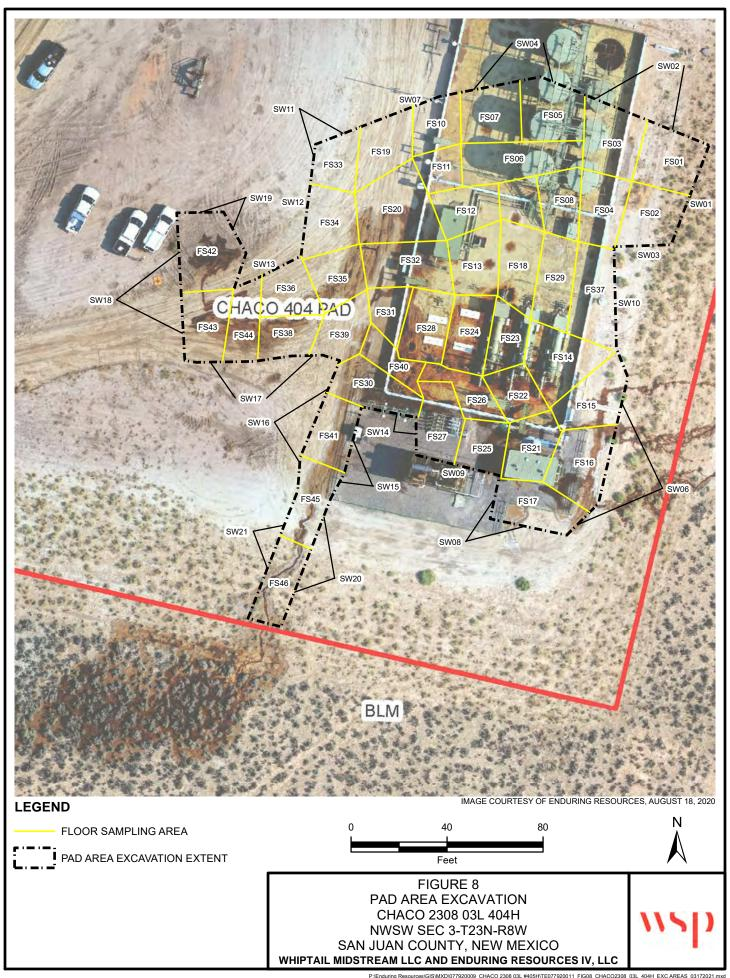












TABLES

Page 23 of 426 Received by OCD: 4/13/2021 9:10:25 AM

Table 1 Wash Area Excavation Soil Analytical Results CHACO 2308 03L #404H San Juan County, New Mexico

Sample ID	Sample Date	Sample Depth (feet)	Chloride (mg/kg)	Benzene (mg/kg)	BTEX (mg/kg)	TPH-DRO (mg/kg)	TPH-GRO (mg/kg)	TPH-MRO (mg/kg)	TPH (mg/kg)
NMOCD Table 1 Clos	sure Criteria (NMA	C 19.15.29)	600	10	50	NE	NE	NE	100
Excavation Floor San	nples								
Wash FS01	8/31/2020	4'	<60	< 0.022	< 0.202	<9.0	<4.5	<45	<58.5
Wash FS02	8/31/2020	4'	<59	< 0.021	< 0.189	<9.3	<4.2	<47	<60.5
Wash FS03	8/31/2020	4'	<59	< 0.025	< 0.227	<9.9	<5.1	<49	<64.0
Wash FS04	8/31/2020	4'	<60	< 0.026	< 0.228	<9.6	<5.1	<48	<62.7
Wash FS05	8/31/2020	4'	<59	< 0.027	< 0.245	<9.4	< 5.4	<47	<61.8
Wash FS06	8/31/2020	4'	<60	< 0.019	< 0.167	<9.0	<3.7	<45	<57.7
Wash FS07	8/31/2020	4'	<60	< 0.021	< 0.190	<9.7	<4.2	<49	<62.9
Wash FS08	8/31/2020	4'	<60	< 0.022	< 0.199	<9.4	<4.4	<47	<60.8
Wash FS09	8/31/2020	4'	<60	< 0.020	< 0.181	<9.2	<4.0	<46	<59.2
Wash FS10	8/31/2020	4'	<60	< 0.025	< 0.221	<9.4	<4.9	<47	<61.3
Wash FS11	8/31/2020	4'	<59	< 0.023	< 0.208	<9.3	<4.6	<46	<59.9
Wash FS12	8/31/2020	4'	<61	< 0.021	< 0.189	<9.7	<4.2	<48	<61.9
Wash FS13	8/31/2020	3'	<60	< 0.018	< 0.159	<9.6	<3.5	<48	<61.1
Wash FS14	8/31/2020	3'	<60	< 0.019	< 0.170	<9.1	<3.8	<45	<57.9
Wash FS15	8/31/2020	3'	250	< 0.028	< 0.250	24	< 5.6	<48	24
Wash FS16	8/31/2020	2.5'	<60	< 0.019	< 0.170	<9.8	<3.8	<49	<62.6
Wash FS17	8/31/2020	2.5'	150	< 0.018	< 0.162	48	<3.6	<48	48
Excavation Sidewall S	Samples								
Wash SW01	8/31/2020	1' - 3'	<60	< 0.026	< 0.230	<9.5	<5.2	<47	<61.7
Wash SW02	8/31/2020	0.5' - 2'	<60	< 0.020	< 0.183	<9.9	<4.1	<50	<64
Wash SW03	8/31/2020	1' - 3'	<59	< 0.023	< 0.211	<9.1	<4.7	<46	<59.8
Wash SW04	8/31/2020	0.5' - 3'	<60	< 0.027	< 0.245	33	<5.4	<48	33
Wash SW05	8/31/2020	0.5' - 3'	<60	< 0.028	< 0.248	<9.3	<5.5	<47	<61.8
Wash SW06	8/31/2020	0.5' - 3'	<60	< 0.019	< 0.168	<9.2	<3.7	<46	<58.9
Wash SW07	8/31/2020	0.5' - 2.5'	<60	< 0.019	< 0.175	<9.1	<3.9	<45	<58.0
Wash SW08 (1)	8/31/2020	0.5' - 2'	490	< 0.10	< 0.93	1,200	<21	910	2,110
Wash SW08-B	9/3/2020	0.5' - 2'	<60	< 0.018	< 0.162	<9.4	<3.6	<47	<60.0
Wash SW09	8/31/2020	0.5' - 2'	<60	< 0.021	< 0.192	17	<4.3	<45	17
Wash SW10 (1)	8/31/2020	0.5' - 3'	180	< 0.019	< 0.174	100	< 3.9	160	260
Wash SW10-B	9/3/2020	0.5' - 3'	<60	< 0.018	< 0.163	<9.7	<3.6	<48	<61.3
Wash SW11	8/31/2020	1' - 4'	68	< 0.020	< 0.177	<9.5	<3.9	<48	<61.4
Wash SW12	8/31/2020	1' - 3.5'	<60	< 0.022	< 0.201	<8.9	<4.5	<44	<57.4
Wash SW13	8/31/2020	0.5' - 3'	<60	< 0.021	< 0.186	<8.9	<4.1	<44	<57.0
Wash SW14	8/31/2020	1' - 3'	<60	< 0.023	< 0.208	<9.4	<4.6	<47	<61.0
Wash SW15	8/31/2020	1' - 3.5'	<61	< 0.021	< 0.185	<9.3	<4.1	<47	<60.4
Wash SW16	8/31/2020	0.5' - 3'	<60	< 0.023	< 0.208	<9.8	<4.6	<49	<63.4
Wash SW17	8/31/2020	1' - 3'	<60	< 0.020	< 0.183	14	<4.1	<47	14

(1) - Soil was subsequently removed from the sidewall in this location and resampled. Sidewall samples collected after additional soil removal are indicated with a "B". mg/kg - milligrams per kilograms
DRO - diesel range organics

GRO - gasoline range organics

MRO - motor oil range organics TPH- total petroleum hydrocarbons

NE - Not Established

indicates result is less than the stated laboratory method practical quantitation limit
 BOLD indicates results exceed the higher of the background sample result or practical quantitation limit

Page 24 of 426 Received by OCD: 4/13/2021 9:10:25 AM

Table 2 Southwest Area Excavation Soil Analytical Results CHACO 2308 03L #404H San Juan County, New Mexico

Sample ID	Sample Date	Sample Depth (feet)	Chloride (mg/kg)	Benzene (mg/kg)	BTEX (mg/kg)	TPH-DRO (mg/kg)	TPH-GRO (mg/kg)	TPH-MRO (mg/kg)	TPH (mg/kg)
NMOCD Table 1 Close	ure Criteria (NMA)	C 19.15.29)	600	10	50	NE	NE	NE	100
Excavation Floor Sam	ples								
SW Area FS01	9/3/2020	6'	220	< 0.025	< 0.225	<9.2	< 5.0	<46	<60.2
SW Area FS02	9/3/2020	6'	540	< 0.025	< 0.225	<9.3	< 5.0	<46	<60.3
SW Area FS03	9/3/2020	6'	460	< 0.023	< 0.208	< 9.1	<4.6	<46	<59.7
SW Area FS04	9/3/2020	6'	230	< 0.025	< 0.225	<9.1	< 5.0	<46	<60.1
SW Area FS05	9/3/2020	4.5'	490	< 0.025	< 0.225	<9.1	< 5.0	<46	<60.1
SW Area FS06	9/3/2020	2'	<59	< 0.026	< 0.230	< 9.9	< 5.2	<49	<64.1
SW Area FS07	9/3/2020	2'	<60	< 0.023	< 0.203	< 9.6	<4.5	<48	<62.1
SW Area FS08	9/3/2020	2'	<61	< 0.023	< 0.208	<9.9	<4.6	<49	<63.5
SW Area FS09	9/3/2020	2'	<61	< 0.019	< 0.167	< 9.4	<3.7	<47	<60.1
SW Area FS10	9/3/2020	2'	<60	< 0.021	< 0.188	< 9.4	<4.2	<47	<60.6
SW Area FS11	9/3/2020	2'	<60	< 0.021	< 0.185	<9.3	<4.1	<47	<60.4
SW Area FS12	9/3/2020	2'	<60	< 0.020	< 0.176	< 9.4	< 3.9	<47	<60.3
SW Area FS13	9/3/2020	6'	<60	< 0.024	< 0.216	< 9.6	<4.8	<48	<62.4
SW Area FS14	9/3/2020	6'	150	< 0.026	< 0.230	< 9.5	< 5.2	<48	<62.7
SW Area FS15	2/18/2021	6'	<60	< 0.025	< 0.098	<9.1	<4.9	<46	<46
SW Area FS16	2/18/2021	6'	73	< 0.023	< 0.092	<9.1	<4.6	<46	<46
SW Area FS17	2/18/2021	6'	72	< 0.023	< 0.092	< 9.6	<4.6	<48	<48
SW Area FS18	2/18/2021	6'	< 59	< 0.025	< 0.098	<8.5	<4.9	<43	<43
SW Area FS19	2/18/2021	6'	<60	< 0.024	< 0.097	< 9.6	<4.8	<48	<48
SW Area FS20	2/18/2021	6'	<60	< 0.024	< 0.094	<9.7	<4.7	<48	<48
Excavation Sidewall Sa	amples								
SW Area SW01 (1)	9/3/2020	1' - 6'	1,000	< 0.018	< 0.165	<9.7	<3.7	<48	<61.4
SW Area SW02 (1)	9/3/2020	1' - 6'	280	< 0.019	< 0.168	<9.7	<3.7	<48	<61.4
SW Area SW03 (1)	9/3/2020	1' - 6'	630	< 0.020	< 0.181	< 9.5	<4.0	<47	<60.5
SW Area SW04 (1)	9/3/2020	0.5' - 2'	1,000	< 0.020	< 0.181	<9.7	<4.0	<48	<61.7
SW Area SW05	9/3/2020	0.5' - 2'	<60	< 0.025	< 0.225	<9.2	< 5.0	<46	<60.2
SW Area SW06	9/3/2020	0.5' - 2'	<60	< 0.025	< 0.225	<9.8	< 5.0	<49	<63.8
SW Area SW07	9/3/2020	0.5' - 2'	<60	< 0.025	< 0.225	<9.8	< 5.0	<49	<63.8
SW Area SW08	9/3/2020	0.5' - 4'	<60	< 0.025	< 0.225	<9.6	<5.0	<48	<62.6
SW Area SW09	9/3/2020	1' - 6'	270	< 0.025	< 0.225	<9.4	<5.0	<47	<61.4
SW Area SW10	2/18/2021	1' - 6'	280	< 0.025	< 0.099	<9.5	<5.0	<47	<47
SW Area SW11	2/18/2021	1' - 6'	220	< 0.025	< 0.099	<9.8	<4.9	<49	<49
SW Area SW12	2/18/2021	1' - 6'	<60	< 0.025	< 0.098	<9.8	<4.9	<49	<49
SW Area SW13	2/18/2021	1' - 6'	100	< 0.024	< 0.098	<9.7	<4.9	<48	<48
SW Area SW14	2/18/2021	1' - 6'	300	< 0.025	< 0.099	<9.9	<5.0	<49	<49
SW Area SW15	2/18/2021	1' - 6'	<60	< 0.025	< 0.099	<9.7	<5.0	<49	<49

Notes:

mg/kg - milligrams per kilograms DRO - diesel range organics

GRO - gasoline range organics MRO - motor oil range organics

TPH- total petroleum hydrocarbons NE - not established

(1) - soil from these areas subsequently removed and sidewalls resampled (SW10 through SW15)

< indicates result is less than the stated laboratory method practical quantitation limit

BOLD indicates results exceed the higher of the background sample result or practical quantitation limit

Page 25 of 426 Received by OCD: 4/13/2021 9:10:25 AM

Table 3 Soil Delineation Analtyical Results CHACO 2308 03L #404H San Juan County, New Mexico

Sample ID	Sample Date	Sample Depth (ft)	Chloride Field Screening (ppm)	Chloride (mg/kg)	PID Field Screening (ppm)	Benzene (mg/kg)	Toluene (mg/kg)	Ethylbenzene (mg/kg)	Total Xylenes (mg/kg)	BTEX (mg/kg)	TPH-GRO (mg/kg)	TPH-DRO (mg/kg)	TPH-MRO (mg/kg)	TPH (mg/kg)
NMOCD Table 1 C	losure Criteria (NM	AC 19.15.29)	NE	600	NE	10	NE	NE	NE	50	NE	NE	NE	100
Enduring/Enviroted	ch Soil Borings				-									
SB-1 @ 4'	9/14/2020	4		198		< 0.0250	< 0.0250	< 0.0250	< 0.0250	< 0.0250	<20.0	<25.0	<50.0	<20.0
SB-2 @4'	9/14/2020	4		114		< 0.0250	< 0.0250	< 0.0250	< 0.0250	< 0.0250	<20.0	<25.0	< 50.0	<20.0
SB-3 @ 4'	9/14/2020	4		481		< 0.0250	< 0.0250	< 0.0250	< 0.0250	< 0.0250	<20.0	<25.0	< 50.0	<20.0
SB-4 @ 4'	9/14/2020	4		83.3		< 0.0250	< 0.0250	< 0.0250	< 0.0250	< 0.0250	<20.0	<25.0	< 50.0	<20.0
SB-5 @ 8'	9/14/2020	8		227		< 0.0250	< 0.0250	< 0.0250	0.735	0.735	<20.0	989	429	1,420
SB-6 @ 6'	9/14/2020	6		116		< 0.0250	< 0.0250	< 0.0250	< 0.0250	< 0.0250	<20.0	48.0	< 50.0	48.0
SB-7 @ 4'	9/14/2020	4		<20.0		< 0.0250	< 0.0250	< 0.0250	< 0.0250	< 0.0250	<20.0	<25.0	< 50.0	<20.0
SB-8 @ 0-6"	9/17/2020	0 - 0.5		659		< 0.0250	< 0.0250	< 0.0250	< 0.0250	< 0.0250	<20.0	2,130	961	3,091
SB-8 @ 4'	9/17/2020	4		378		0.0295	0.213	0.125	2.18	2.55	39.8	2,300	885	3,225
SB-9 @ 4'	9/17/2020	4		987		< 0.0250	< 0.0250	< 0.0250	< 0.0250	< 0.0250	<20.0	<25.0	<50.0	<20.0
SB-10 @ 4'	9/17/2020	4		2,230		0.0299	< 0.0250	< 0.0250	< 0.0250	0.0299	<20.0	<25.0	<50.0	<20.0
Background	9/17/2020			<20.0										
WSP Soil Borings														
BH01@0-2.5'	10/19/2020	0 - 2.5	316	360	3.5	< 0.024	< 0.047	< 0.047	< 0.094	< 0.094	<4.7	< 9.4	<47	<47
BH01@12.5-15'	10/19/2020	12.5 - 15	<120	<61		< 0.024	< 0.049	< 0.049	< 0.098	< 0.098	<4.9	<9.7	<49	<49
BH02@2.5-5'	10/19/2020	2.5 - 5	120	59	3.2	< 0.024	< 0.049	< 0.049	< 0.097	< 0.097	<4.9	<9.5	<47	<47
BH02@12.5-15'	10/19/2020	12.5 - 15	<120	<60	0.8	< 0.024	< 0.048	< 0.048	< 0.096	< 0.096	<4.8	<9.4	<47	<47
BH03@2.5-5'	10/19/2020	2.5 - 5	<120	60	1.7	< 0.025	< 0.050	< 0.050	< 0.099	< 0.099	<5.0	<9.3	<46	<46
BH03@12.5-15'	10/19/2020	12.5 - 15	<120	<59	0.8	< 0.024	< 0.047	< 0.047	< 0.094	< 0.094	<4.7	< 0.095	<47	<47
BH04@7.5-10'	10/19/2020	7.5 - 10	<120	64	4.0	< 0.024	< 0.049	< 0.049	< 0.097	< 0.097	<4.9	<9.3	<46	<46
BH04@12.5-15'	10/19/2020	12.5 - 15	<120	<60	0.9	< 0.025	< 0.049	< 0.049	< 0.098	< 0.098	<4.9	<9.8	<49	<49
BH05@2.5-5'	10/19/2020	2.5 - 5	<120	<60	5.1	< 0.025	< 0.049	< 0.049	< 0.099	< 0.099	<4.9	<9.0	<45	<45
BH05@12.5-15'	10/19/2020	12.5 - 15	<120	<59	1.3	< 0.024	< 0.048	< 0.048	< 0.097	< 0.097	<4.8	<9.8	<49	<49
BH06@2.5-5'	10/19/2020	2.5 - 5	<120	<60	33.4	< 0.024	< 0.048	< 0.048	< 0.097	< 0.097	<4.8	<9.7	<48	<48
BH06@12.5-15'	10/19/2020	12.5 - 15	<120	<60	1.7	< 0.025	< 0.050	< 0.050	< 0.099	< 0.099	< 5.0	< 9.6	<48	<48
BH07@2.5-5'	10/20/2020	2.5 - 5	748	730	5.1	< 0.024	< 0.049	< 0.049	< 0.098	< 0.098	<4.9	<9.8	<49	<49
BH07@12.5-15'	10/20/2020	12.5 - 15	<120	400	2.8	< 0.024	< 0.047	< 0.047	< 0.094	< 0.094	<4.7	< 9.6	<48	<48
BH08@0-2.5'	10/20/2020	0 - 2.5	<120	<60	1.8	< 0.024	< 0.047	< 0.047	< 0.094	< 0.094	<4.7	<10	<50	<50
BH08@12.5-15'	10/20/2020	12.5 - 15	<120	290	1.3	< 0.025	< 0.049	< 0.049	< 0.099	< 0.099	<4.9	<9.4	<47	<47
BH09@0-5'	10/20/2020	0 - 5'	<120	<49	0.8	< 0.025	< 0.050	< 0.050	< 0.099	< 0.099	< 5.0	<9.9	<49	<49
BH09@12.5-15'	10/20/2020	12.5 - 15	<120	<60	1.6	< 0.025	< 0.049	< 0.049	< 0.099	< 0.099	<4.9	< 9.4	<47	<47
BH10@0-2.5'	10/20/2020	0 - 2.5	268	410	8.2	< 0.023	< 0.047	< 0.047	< 0.093	< 0.093	<4.7	<9.8	<49	<49
BH10@12.5-15'	10/20/2020	12.5 - 15	<120	84	3.6	< 0.024	< 0.047	< 0.047	< 0.094	< 0.094	<4.7	<9.7	<49	<49
BH11@0-2.5'	10/20/2020	0 - 2.5	688	440	114.3	< 0.024	< 0.048	< 0.048	< 0.096	< 0.096	<4.8	1,000	970	1,970
BH11@12.5-15'	10/20/2020	12.5 - 15	<120	500	12.3	< 0.025	< 0.049	< 0.049	< 0.098	< 0.098	<4.9	<9.5	<48	<48
BH12@0-2.5'	10/20/2020	0 - 2.5	120	280	315	< 0.048	< 0.096	< 0.096	< 0.19	< 0.19	< 9.6	230	200	430
BH12@2.5-5'	10/20/2020	2.5 - 5	1,740	1,400	244	0.053	< 0.097	< 0.097	0.28	0.333	11	28	<47	39
BH12@7.5-9'	10/20/2020	7.5 - 9	184	790	153	< 0.024	< 0.048	< 0.048	< 0.097	< 0.097	<4.8	18	< 50	18
BH13@0-2.5'	10/20/2020	0 - 2.5	<120	<60	2.3	< 0.025	< 0.049	< 0.049	< 0.098	< 0.098	<4.9	<9.4	<47	<47
BH13@2.5-5'	10/20/2020	2.5 - 5	<120	89	1.8	< 0.024	< 0.049	< 0.049	< 0.098	< 0.098	<4.9	<9.9	<49	<49
BH14@2.5-5'	10/20/2020	2.5 - 5		<60		< 0.025	< 0.049	< 0.049	< 0.098	< 0.098	<4.9	< 9.7	<48	<48

Notes:
mg/kg - milligrams per kilograms
DRO - diesel range organics
GRO - gasoline range organics
MRO - motor oil range organics
NE - Not Established

PID - photoionization detector

TPH- total petroleum hydrocarbons
--- sample/measurement not collected

State of the state of the stated laboratory method practical quantitation limit BOLD indicates results exceed the higher of the background sample result or practical quantitation limit

Table 4

Well Pad Excavation Soil Analytical Results
CHACO 2308 03L #404H
San Juan County, New Mexico

Sample ID	Sample Date	Sample Depth (feet)	Chloride (mg/kg)	Benzene (mg/kg)	BTEX (mg/kg)	TPH-DRO (mg/kg)	TPH-GRO (mg/kg)	TPH-MRO (mg/kg)	TPH (mg/kg)
NMOCD Table 1 Clo	sure Criteria (NMA)	C 19.15.29)	600	10	50	NE	NE	NE	100
Excavation Floor Sar	nnles			·			ı		
FS01	12/30/2020	4 - 6	420	< 0.025	< 0.099	<9.9	<5.0	<49	<49
FS02	12/30/2020	4 - 6	420	< 0.025	< 0.098	<9.3	<4.9	<47	<47
FS03	12/30/2020	8	680	< 0.025	< 0.099	<9.7	< 5.0	<49	<49
FS03-B (1)	12/30/2020	12	570	< 0.025	< 0.10	<9.7	<5.1	<49	<49
FS04	12/30/2020	8	720	< 0.025	< 0.099	<9.0	<4.9	<45	<45
FS04-B (1)	12/30/2020	12	430	< 0.025	< 0.099	<9.9	< 5.0	<49	<49
FS05	1/11/2021	4 - 8	550	< 0.025	< 0.10	<8.8	< 5.0	<44	<44
FS06	1/11/2021	4 - 8	900	< 0.022	< 0.089	<9.1	<4.4	<45	<45
FS06-B (1)	1/14/2021	8 - 10	440						
FS07	1/11/2021	4 - 6	560	< 0.024	< 0.098	< 9.6	<4.9	<45	<45
FS08	1/11/2021	6 - 10	280	< 0.026	< 0.11	<9.5	< 5.3	<48	<48
FS09	1/11/2021	6 - 10	480	< 0.018	< 0.073	<9.6	<3.6	<48	<48
FS10	1/11/2021	4 - 6	160	< 0.020	< 0.078	<9.9	< 3.9	<49	<49
FS11	1/11/2021	6	480	< 0.019	< 0.076	22	<3.8	<45	22
FS12	1/21/2021	10	310	< 0.025	< 0.099	< 9.9	< 5.0	<49	<49
FS13	1/21/2021	10	82	< 0.024	< 0.098	< 9.9	<4.9	<49	<49
FS14	1/21/2021	8	<60	< 0.025	< 0.098	< 9.5	<4.9	<48	<48
FS15	1/11/2021	7	<60	< 0.019	< 0.077	< 9.5	< 3.9	<47	<47
FS16	1/21/2021	8	<60	< 0.025	< 0.099	< 9.6	<4.9	<48	<48
FS17	1/21/2021	8	<60	< 0.025	< 0.10	<9.8	< 5.0	<49	<49
FS18	1/21/2021	8	230	< 0.025	< 0.10	< 9.4	< 5.0	<47	<47
FS19	1/21/2021	6	84	< 0.025	< 0.099	< 9.9	< 5.0	<49	<49
FS20	1/21/2021	6	200	< 0.024	< 0.098	< 9.9	<4.9	< 50	< 50
FS21	1/21/2021	8	<60	< 0.025	< 0.10	< 9.6	< 5.0	<48	<48
FS22	1/21/2021	8	<60	< 0.025	< 0.10	<9.3	< 5.0	<46	<46
FS23	1/21/2021	8	<60	< 0.025	< 0.099	25	< 5.0	<48	<48
FS24	1/21/2021	8	<60	< 0.025	< 0.098	<9.3	<4.9	<46	<46
FS25	2/2/2021	8	<60	< 0.025	< 0.10	< 9.4	< 5.0	<47	<47
FS26	2/2/2021	8	<60	< 0.025	< 0.10	< 8.9	< 5.0	<45	<45
FS27	2/2/2021	8	<60	< 0.025	< 0.10	<9.7	< 5.0	<48	<48
FS28	2/2/2021	8	61	< 0.025	< 0.10	<8.5	< 5.0	<42	<42
FS29	2/2/2021	8	84	< 0.025	< 0.10	< 9.6	< 5.0	<48	<48
FS30	2/2/2021	4	230	< 0.025	< 0.10	<10	< 5.0	<51	<51
FS31	2/2/2021	8	220	< 0.025	< 0.10	39	< 5.0	<48	39
FS32	2/2/2021	8 - 10	68	< 0.025	< 0.10	<9.8	< 5.0	<49	<49
FS33	2/2/2021	4 - 6	<60	< 0.025	< 0.10	<8.8	< 5.0	<44	<44
FS34	2/2/2021	4	78	< 0.025	< 0.10	<9.3	<5.0	<46	<46
FS35	2/2/2021	4	70	< 0.025	< 0.10	<9.0	<5.0	<45	<45
FS36	2/2/2021	4	75	< 0.025	< 0.10	<8.8	<5.0	<44	<44
FS37	2/2/2021	2	150	< 0.025	< 0.10	<9.3	<5.0	<46	<46
FS38	2/8/2021	4	69	< 0.022	<0.088	<9.4	<4.4	<47	<47
FS39	2/8/2021	4	85	< 0.018	< 0.074	11	<3.7	<49	11
FS40	2/8/2021	4-6	150	< 0.088	< 0.035	110	<18	77	187
FS40-B (1)	2/11/2021	6-10		< 0.091	<0.37	<10	<18	<50	<50
FS41	2/8/2021	4	<60	< 0.021	< 0.083	<8.8	<4.1	<44	<44
FS42	2/8/2021	3	70	< 0.019	< 0.076	<9.9	<3.8	<50	<50
FS43	2/8/2021	3	63	< 0.018	< 0.071	<9.5	<3.5	<48	<48
FS44	2/8/2021	4	88	< 0.019	< 0.075	<9.0	<3.7	<45	<45
FS45	2/18/2021	4	<60	< 0.025	<0.099	<9.5	<4.9	<47	<47
FS46	2/18/2021	4	150	< 0.024	< 0.097	< 9.4	<4.9	<47	<47

Table 4 Well Pad Excavation Soil Analytical Results CHACO 2308 03L #404H San Juan County, New Mexico

Sample ID	Sample Date	Sample Depth (feet)	Chloride (mg/kg)	Benzene (mg/kg)	BTEX (mg/kg)	TPH-DRO (mg/kg)	TPH-GRO (mg/kg)	TPH-MRO (mg/kg)	TPH (mg/kg)
NMOCD Table 1 Clo	sure Criteria (NMA	C 19.15.29)	600	10	50	NE	NE	NE	100
Excavation Sidewall S	Samples								
SW01 (2)	12/30/2020	1-4	480	< 0.025	< 0.10	<9.3	< 5.0	<46	<46
SW02 (2)	12/30/2020	1 - 6	490	< 0.025	< 0.098	< 9.3	<4.9	<46	<46
SW03 (2)	12/30/2020	2 - 8	470	< 0.025	< 0.099	< 9.5	< 5.0	<47	<47
SW04	1/11/2021	1 - 6	77	< 0.022	< 0.089	< 9.4	<4.5	<47	<47
SW05	Not Sampled								
SW06	1/11/2021	1 - 5	<60	< 0.017	< 0.070	< 9.1	<3.5	<45	<45
SW07	1/21/2021	1 - 6	<60	< 0.025	< 0.098	< 9.6	<4.9	<48	<48
SW08	2/2/2021	0 - 8	96	< 0.020	< 0.078	< 9.0	<3.9	<45	<45
SW09	2/2/2021	0 - 8	180	< 0.021	< 0.085	<9.3	<4.2	<47	<47
SW10	2/2/2021	2 - 8	120	< 0.019	< 0.075	< 9.0	<3.7	<45	<45
SW11	2/2/2021	0 - 4	100	< 0.019	< 0.077	<9.7	<3.8	<48	<48
SW12	2/2/2021	0 - 4	65	< 0.018	< 0.072	< 9.5	<3.6	<48	<48
SW13	2/2/2021	0 - 4	<60	< 0.020	< 0.081	<9.7	<4.0	<49	<49
SW14	2/8/2021	0 - 4	160	< 0.020	< 0.081	17	<4.1	<46	17
SW15	2/8/2021	0 - 4	140	< 0.020	< 0.078	<9.7	<3.9	<49	<49
SW16	2/8/2021	0 - 4	160	< 0.021	< 0.086	<8.8	<4.3	<44	<44
SW17	2/8/2021	0 - 4	76	< 0.018	< 0.070	< 9.6	<3.5	<48	<48
SW18	2/8/2021	0 - 3	63	< 0.018	< 0.073	<9.2	<3.7	<46	<46
SW19	2/8/2021	0 - 3	140	< 0.13	< 0.50	220	<25	170	390
SW19-B (1)	2/11/2021	0 - 3		< 0.018	< 0.070	< 8.9	<3.5	<44	<44
SW20	2/18/2021	0 - 3	84	< 0.025	< 0.099	<9.8	< 5.0	<49	<49
SW21	2/18/2021	0 - 3	290	>0.024	< 0.096	< 9.9	<4.8	< 50	< 50

(1) - Soil was subsequently removed from this sampling area and resampled. Composite samples collected after additional soil removal are indicated with a "B".

(2) - Sample names mislabeled with "WS01", etc., on the chain-of-custoby and laboratory reports.

mg/kg - milligrams per kilograms

DRO - diesel range organics

GRO - gasoline range organics MRO - motor oil range organics

TPH- total petroleum hydrocarbons

NE - Not Established

-- - sample/measurement not collected

< indicates result is less than the stated laboratory method practical quantitation limit

BOLD indicates results exceed the higher of the background sample result or practical quantitation limit

ENCLOSURE A – PHOTOGRAPHIC LOG



PHOTOGRAPHIC LOG						
Whiptail Midstream and	Chaco 2308 03L #404H	TE077920011				
Enduring Resources	SAN JUAN COUNTY, NEW MEXICO					

Photo No. Date August 18, 2020 Residual crude and produced water inside secondary containment. View

of secondary containment.



Photo No.	Date
2	August 18, 2020

Release path to the south of the secondary containment.

Crude/produced water migrated into the vegetation south of the well pad. View looking south from southwest corner of secondary containment.





	PHOTOGRAPHIC LOG	
Whiptail Midstream and	Chaco 2308 03L #404H	TE077920011
Enduring Resources	SAN JUAN COUNTY, NEW MEXICO	

Photo No. Date

3 August 18, 2020

Release path to the west of the

secondary containment.

Crude/produced water migrated into the well pad. View looking north from southwest corner of secondary containment.



 Photo No.
 Date

 4
 August 18, 2020

Release path within Kimbeto Wash.

Petroleum staining and chloride crusting from the produced water can be seen on the soil. View looking northeast.





	PHOTOGRAPHIC LOG	
Whiptail Midstream and	Chaco 2308 03L #404H	TE077920011
Enduring Resources	SAN JUAN COUNTY, NEW MEXICO	

Photo No.	Date
5	August 26, 2020

Wash Area excavation inside the tributary wash. View looking northeast. View looking west at floor sampling area "Wash FS08".



Photo No.	Date
6	September 1, 2020

View of the initial soil removal in the Southwest Area excavation.

View looking southwest.





PHOTOGRAPHIC LOG						
Whiptail Midstream and	Chaco 2308 03L #404H	TE077920011				
Enduring Resources	SAN JUAN COUNTY, NEW MEXICO					

Photo No. Date

7 January 6, 2021

View of Pad Area excavation

View of Pad Area excavation looking south at floor sampling areas "FS01 to FS12".



Photo No. Date

8 January 14, 2021

View of Pad Area excavation

View of Pad Area excavation looking southeast at floor sampling areas "FS19, FS20, and FS32".





PHOTOGRAPHIC LOG		
Whiptail Midstream and	Chaco 2308 03L #404H	TE077920011
Enduring Resources	SAN JUAN COUNTY, NEW MEXICO	

Photo No.	Date
9	3/15/2021

All remedial excavation areas were backfilled in February and March 2021. View of the reclaimed excavation near floor sampling area "Wash FS06" within Kimbeto Wash (looking east).



Photo No.	Date
10	3/15/2021

View of backfilled Pad Area excavation near floor sampling areas "FS41, FS45, and FS46". View also includes the reclaimed Southwest Area excavation south of the well pad. The Southwest Area excavation was backfilled, recontoured, and reseeded once impacted soils were successfully removed. View looking southwest.



ENCLOSURE B – NMOCD SAMPLING FREQUENCY VARIANCE APPROVALS

 From:
 Smith, Cory, EMNRD

 To:
 Hyde, Stuart; Joyner, Ryan N

Cc: Bobby McCracken; Alex Campbell; Ernie Johnson; Herb, Brooke; Kahn, Steve; Douglas Elworthy; Bill Sutton;

McGinn, Caitlin

Subject: RE: NRM202331895 - Chaco 2308 03L #404H - Notification for Excavation Confirmation Sampling on February 8,

2021

Date: Monday, February 8, 2021 2:15:24 PM

Attachments: <u>image001.png</u>

Stuart,

OCD approves the 400 sqft sampling for 2/8/2021 sampling event.

Thank you for the photos and the site update.

Cory Smith • Environmental Specialist

Environmental Bureau

EMNRD - Oil Conservation Division

1000 Rio Brazos | Aztec, NM 87410

505.334.6178 x115 | Cory.Smith@state.nm.us

http://www.emnrd.state.nm.us/OCD/

From: Hyde, Stuart <Stuart.Hyde@wsp.com> Sent: Monday, February 8, 2021 1:27 PM

To: Smith, Cory, EMNRD <Cory.Smith@state.nm.us>; Joyner, Ryan N <rjoyner@blm.gov>

Cc: Bobby McCracken <BMcCracken@enduringresources.com>; Alex Campbell

<ACampbell@enduringresources.com>; Ernie Johnson <ernie.johnson@whiptailmidstream.com>; Herb, Brooke <Brooke.Herb@wsp.com>; Kahn, Steve <Steve.Kahn@wsp.com>; Douglas Elworthy <DElworthy@enduringresources.com>; Bill Sutton
bill.sutton@rwminc.net>; McGinn, Caitlin <Caitlin.McGinn@wsp.com>

Subject: [EXT] RE: NRM202331895 - Chaco 2308 03L #404H - Notification for Excavation Confirmation Sampling on February 8, 2021

Cory,

Please find attached photos from the excavation sampling areas today. Again, we are requesting a 400 square foot variance for sampling at the Site. This also should be the last sampling event, assuming we get favorable analytical results. Please call or email with any questions. Thanks much and talk to you soon.

Stuart Hyde, L.G.Environmental Geologist *T*+ 1 970-385-1096 *M*+ 1 970-903-1607



From: Hyde, Stuart

Sent: Thursday, February 4, 2021 10:37 AM

To: Smith, Cory, EMNRD <<u>Cory.Smith@state.nm.us</u>>; Joyner, Ryan N <<u>rjoyner@blm.gov</u>>

Cc: Bobby McCracken < <u>BMcCracken@enduringresources.com</u>>; Alex Campbell

<a href="mailto:squar

Subject: NRM202331895 - Chaco 2308 03L #404H - Notification for Excavation Confirmation Sampling on February 8, 2021

To whom it may concern:

On behalf of Enduring Resources and Whiptail Midstream, WSP is providing notice to perform the last round of confirmation soil sampling of the remedial excavation at the Chaco 2308 03L #404H Site, to be conducted on Monday February 8, 2021 at 12:00 p.m. The site is located at latitude 36.25506 and longitude -107.67775.

For this event, WSP is requesting a variance regarding the sampling frequency for confirmation floor and sidewall samples. Specifically, WSP is requesting that samples be collected at a frequency of one, 5-point composite sample for every 400 square feet within the excavation. To support this variance request, WSP will send photos and call Mr. Cory Smith while on-site on February 8, 2021. We understand that NMOCD approval of this variance will depend on site conditions at the time of sampling.

Please feel free to call or email with any questions or concerns. Thanks and have a great weekend.

Stuart Hyde, L.G. Environmental Geologist

Please note the new email address.



T+ 1 970-385-1096 M+ 1 970-903-1607

Email: stuart.hyde@wsp.com

WSP USA 848 East 2nd Avenue Durango, Colorado 81301

wsp.com

NOTICE: This communication and any attachments ("this message") may contain information which is privileged, confidential, proprietary or otherwise subject to restricted disclosure under applicable law. This message is for the sole use of the intended recipient(s). Any unauthorized use, disclosure, viewing, copying, alteration, dissemination or distribution of, or reliance on, this message is strictly

prohibited. If you have received this message in error, or you are not an authorized or intended recipient, please notify the sender immediately by replying to this message, delete this message and all copies from your e-mail system and destroy any printed copies.

NOTICE: This communication and any attachments ("this message") may contain information which is privileged, confidential, proprietary or otherwise subject to restricted disclosure under applicable law. This message is for the sole use of the intended recipient(s). Any unauthorized use, disclosure, viewing, copying, alteration, dissemination or distribution of, or reliance on, this message is strictly prohibited. If you have received this message in error, or you are not an authorized or intended recipient, please notify the sender immediately by replying to this message, delete this message and all copies from your e-mail system and destroy any printed copies.

-LAEmHhHzdJzBlTWfa4Hgs7pbKl

From: Smith, Cory, EMNRD

To: Ernie Johnson

 Cc:
 Stuart Hyde; Brooke Herb; Adeloye, Abiodun A

 Subject:
 RE: Sampling Variance Request - Chaco 2308 3L 405H

Date: Monday, August 31, 2020 7:29:14 AM

Attachments: <u>image002.png</u>

image003.png image004.png

Ernie,

OCD approves the 400sqft sampling in the wash area south of the pad. Upon completion of the excavation in the other areas when further details are available OCD will make a determination on those areas.

Please include this approval in your Final C-141.

OCD approval of alternative sampling size does not relieve Whiptail of any other requirements imposed by other regulatory agencies.

Cory Smith
Environmental Specialist
Oil Conservation Division
Energy, Minerals, & Natural Resources
1000 Rio Brazos, Aztec, NM 87410
(505)334-6178 ext 115
cory.smith@state.nm.us

From: Brooke Herb

bherb@ltenv.com>

Sent: Friday, August 28, 2020 3:55 PM

To: Smith, Cory, EMNRD < Cory. Smith@state.nm.us>

Cc: Ernie Johnson <ernie.johnson@whiptailmidstream.com>; Stuart Hyde <shyde@ltenv.com>

Subject: [EXT] Sampling Variance Request - Chaco 2308 3L 405H

Cory,

LT Environmental, Inc. (LTE), on behalf of Whiptail Midstream (Whiptail), presents the following Sampling Variance Request sent via e-mail to propose alternative closure sampling to confirm the remediation of impacted soil at the Chaco 2308 3L 405H (Site) in the northwest quarter of the southwest quarter of Section 3, Township 23 North, Range 8 West, in San Juan County, New Mexico (Figure 1). The sampling described is designed to evaluate remediation progress and propose a variance to the New Mexico Oil Conservation Division (NMOCD) confirmation sampling requirements in 19.15.29.12.D(3) of the New Mexico Administrative Code (NMAC).

Whiptail has excavated approximately 875 cubic yards of impacted soil from a tributary to and within Kimbeto Wash. The excavation is approximately 800 feet long, and an average of 8 feet wide, and 4 feet deep. Whiptail is requesting a variance to the 200-square foot confirmation sampling

requirement for the area to be excavated, which would require an estimated 32 floor samples and 34 sidewall samples from the wash excavation. Due to the large size of the affected area, LTE proposes increasing the confirmation sampling size to a 400-square foot area and collecting a 5-point composite sample to represent each 400-square foot area. A 5-point composite sample would be collected approximately every 50 feet from the floor of the excavation (estimated 16 floor samples) and a 5-point composite sample would be collected approximately every 100 feet of the sidewalls (estimated 17 sidewall samples) to confirm remediation of any impacts within the release extent in the wash.

The total extent of the excavation in areas on the pad and to the southwest of the pad are unknown at this time; however, Whiptail requests additional samples be included in this variance and collected every 400-square feet to address the additional excavation areas. As of August 28, 2020, Whiptail has excavated approximately 1,050 cubic yards of soil from an area southwest of the pad. This excavation is not complete and will be extended vertically and horizontally. Based on field screening delineation, LTE estimates that at 200 ft2 sampling grid we would have to sample approximately 50 floor samples and 20 sidewall samples.

Thank you, Brooke



Brooke Herb
Project Geologist/ Four Corners Office Manager
970.403.6824 *cell*970.385.1096 *direct*848 East Second Avenue Durango, CO 81301
www.ltenv.com

disclosure.

From: Smith, Cory, EMNRD

To: <u>Brooke Herb; Adeloye, Abiodun A</u>
Cc: <u>Stuart Hyde; Ernie Johnson</u>

Subject: RE: Sampling Notification - Chaco 2308 3L 405H

Date: Wednesday, September 2, 2020 7:59:24 AM

Attachments: <u>image012.png</u>

image013.png image014.png image002.png image003.png image004.png

Ernie,

OCD approves the alterative sampling time and size.

Please include this approval in your final C-141.

OCD approval does not relieve Whiptail of any other requirements imposed by other regulatory agencies.

Thank you,

Cory Smith
Environmental Specialist
Oil Conservation Division
Energy, Minerals, & Natural Resources
1000 Rio Brazos, Aztec, NM 87410
(505)334-6178 ext 115
cory.smith@state.nm.us

From: Brooke Herb bent: Tuesday, September 1, 2020 2:08 PM

To: Smith, Cory, EMNRD <Cory.Smith@state.nm.us>; Adeloye, Abiodun A <aadeloye@blm.gov> **Cc:** Stuart Hyde <shyde@ltenv.com>; Ernie Johnson <ernie.johnson@whiptailmidstream.com>

Subject: [EXT] RE: Sampling Notification - Chaco 2308 3L 405H

Cory,

LT Environmental intends to collect confirmation soil samples from the excavation to the southwest of the pad at the Chaco 2308 3L 405H on Thursday September 3, 2020 at 10 AM. Per our phone conversation, I appreciate you accepting a slight variance in the sampling notification timeframe. Additionally, we discussed a sampling variance to collect one 5-point composite sample per every 400 square feet.

Thank you, Brooke

Brooke Herb
Project Geologist/ Four Corners Office Manager
970.403.6824 *cell*



970.385.1096 *direct* 848 East Second Avenue Durango, CO 81301 www.ltenv.com



From: Smith, Cory, EMNRD < Cory.Smith@state.nm.us>

Sent: Monday, August 31, 2020 7:27 AM

To: Ernie Johnson < ernie.johnson@whiptailmidstream.com>

Cc: Stuart Hyde <<u>shyde@ltenv.com</u>>; Brooke Herb <<u>bherb@ltenv.com</u>>; Adeloye, Abiodun A

<aadeloye@blm.gov>

Subject: RE: Sampling Variance Request - Chaco 2308 3L 405H

Ernie,

OCD approves the 400sqft sampling in the wash area south of the pad. Upon completion of the excavation in the other areas when further details are available OCD will make a determination on those areas.

Please include this approval in your Final C-141.

OCD approval of alternative sampling size does not relieve Whiptail of any other requirements imposed by other regulatory agencies.

Cory Smith
Environmental Specialist
Oil Conservation Division
Energy, Minerals, & Natural Resources
1000 Rio Brazos, Aztec, NM 87410
(505)334-6178 ext 115
cory.smith@state.nm.us

From: Brooke Herb < bherb@ltenv.com Sent: Friday, August 28, 2020 3:55 PM

To: Smith, Cory, EMNRD < Cory.Smith@state.nm.us >

Cc: Ernie Johnson < ernie.johnson@whiptailmidstream.com>; Stuart Hyde < shyde@ltenv.com>

Subject: [EXT] Sampling Variance Request - Chaco 2308 3L 405H

Cory,

LT Environmental, Inc. (LTE), on behalf of Whiptail Midstream (Whiptail), presents the following Sampling Variance Request sent via e-mail to propose alternative closure sampling to confirm the remediation of impacted soil at the Chaco 2308 3L 405H (Site) in the northwest quarter of the southwest quarter of Section 3, Township 23 North, Range 8 West, in San Juan County, New Mexico (Figure 1). The sampling described is designed to evaluate remediation progress and propose a variance to the New Mexico Oil Conservation Division (NMOCD) confirmation sampling requirements in 19.15.29.12.D(3) of the New Mexico Administrative Code (NMAC).

Whiptail has excavated approximately 875 cubic yards of impacted soil from a tributary to and within Kimbeto Wash. The excavation is approximately 800 feet long, and an average of 8 feet wide, and 4 feet deep. Whiptail is requesting a variance to the 200-square foot confirmation sampling requirement for the area to be excavated, which would require an estimated 32 floor samples and 34 sidewall samples from the wash excavation. Due to the large size of the affected area, LTE proposes increasing the confirmation sampling size to a 400-square foot area and collecting a 5-point composite sample to represent each 400-square foot area. A 5-point composite sample would be collected approximately every 50 feet from the floor of the excavation (estimated 16 floor samples) and a 5-point composite sample would be collected approximately every 100 feet of the sidewalls (estimated 17 sidewall samples) to confirm remediation of any impacts within the release extent in the wash.

The total extent of the excavation in areas on the pad and to the southwest of the pad are unknown at this time; however, Whiptail requests additional samples be included in this variance and collected every 400-square feet to address the additional excavation areas. As of August 28, 2020, Whiptail has excavated approximately 1,050 cubic yards of soil from an area southwest of the pad. This excavation is not complete and will be extended vertically and horizontally. Based on field screening delineation, LTE estimates that at 200 ft2 sampling grid we would have to sample approximately 50 floor samples and 20 sidewall samples.

Thank you, Brooke



Brooke Herb
Project Geologist/ Four Corners Office Manager
970.403.6824 *cell*970.385.1096 *direct*848 East Second Avenue Durango, CO 81301
www.ltenv.com



From: <u>Hyde, Stuart</u>
To: <u>Hyde, Stuart</u>

 Subject:
 FW: NRM 2023331895 Chaco 2308 03L #404H

 Date:
 Thursday, December 31, 2020 9:38:20 AM

From: Smith, Cory, EMNRD < Cory.Smith@state.nm.us>

Sent: Thursday, December 31, 2020 7:28 AM **To:** Carroll, Eric < <u>Eric.Carroll@wsp.com</u>>

Cc: Ernie Johnson (ernie.johnson@whiptailmidstream.com)

<ernie.johnson@whiptailmidstream.com>

Subject: RE: NRM 2023331895 Chaco 2308 03L #404H

Morning Eric,

I got a much of Mail Delivery system errors this morning from the email I sent back yesterday look like WSP system kicked back my response that had all the photos in it..

Anyways here is what I sent back for your records. I assume you all sampled yesterday and everything went well?

"Eric,

I am sooo sorry, I stepped out for lunch and was having some computer issues! If I recall the black soils were native to the area so everything looks good..

OCD approves the 400 sqft sampling area for todays sampling if there is any spots that out of the ordinary please make sure to collect a grab sample of that area or ensure that area is included in the sampling area.

Please include this approval in your final C-141. "

Cory Smith • Environmental Specialist
Environmental Bureau
EMNRD - Oil Conservation Division
1000 Rio Brazos | Aztec, NM 87410
505.334.6178 x115 | Cory.Smith@state.nm.us
http://www.emnrd.state.nm.us/OCD/

Get <u>Outlook for iOS</u>

From: Smith, Cory, EMNRD

To: Hyde, Stuart

Cc: Kahn, Steve; Herb, Brooke; Bobby McCracken; Alex Campbell; Ernie Johnson; McGinn, Caitlin; Bill Sutton;

Douglas Elworthy

Subject: RE: NRM202331895 - Chaco 2308 03L #404H - Notification for Excavation Confirmation Sampling

Date: Tuesday, January 19, 2021 3:18:19 PM

Attachments: <u>image001.png</u>

Stuart,

Thank you for the update. It is understandable to miss the variance approval for only that sampling event. Reviewing the pictures and site map the OCD approves the requested sampling size of 400sqft sampling area for FS04-FS11, FS15, SW04, and SW06

For tomorrows sampling event if you could give me some updated pictures of the area proposed to be sampled that day/tomorrow etc.

Cory Smith • Environmental Specialist

Environmental Bureau

EMNRD - Oil Conservation Division

1000 Rio Brazos | Aztec, NM 87410

505.334.6178 x115 | Cory.Smith@state.nm.us

http://www.emnrd.state.nm.us/OCD/

From: Hyde, Stuart <Stuart.Hyde@wsp.com> Sent: Tuesday, January 19, 2021 8:13 AM

To: Smith, Cory, EMNRD < Cory. Smith@state.nm.us>

Cc: Kahn, Steve <Steve.Kahn@wsp.com>; Herb, Brooke <Brooke.Herb@wsp.com>; Bobby

McCracken < BMcCracken@enduringresources.com>; Alex Campbell

<a>Campbell@enduringresources.com>; Ernie Johnson <ernie.johnson@whiptailmidstream.com>; McGinn, Caitlin <Caitlin.McGinn@wsp.com>; Bill Sutton <bill.sutton@rwminc.net>; Douglas Elworthy <DElworthy@enduringresources.com>

Subject: [EXT] RE: NRM202331895 - Chaco 2308 03L #404H - Notification for Excavation Confirmation Sampling

Cory,

Please see the attached lab results, figure, and photos (see below bullets for details) from the Chaco excavation. The lab results are from the confirmation sampling on 12/30/2020 and 1/11/2021 (with one resample from 1/13/2021). The sampling on 12/30/2020 was approved for the 400 sq ft variance and we collected floor samples FS01 through FS04, and sidewalls SW01 to SW03. FS03 and FS04 contained chloride just above the closure criteria of 600, so we removed additional soil and resampled during the next sampling event on 1/11/2021. Those two areas subsequently passed, as shown on the attached table.

Looking back at your variance approval for the 12/30/2020 sampling, I now see that you had approved the variance for just that one event. That was my misunderstanding and I had interpreted it to be for the excavation moving forward. The second sampling event was on 1/11/2021

(notification sent to BLM and NMOCD on January 7th) and I had again assumed a 400 sq ft sampling grid and collected samples based on that frequency (samples FS04 through FS11, FS15, SW04, and SW06). The attached figure shows the excavation extent and sampling areas that have been field screened and sampled thus far. The attached photos were taken during the 1/11/2021 sampling event. Due to the misunderstanding and the laboratory results that are mostly nondetect for BTEX and TPH, is it possible to retroactively approve this sampling variance of 400 sq ft? The excavation is still open in these areas so we can call/facetime today/tomorrow if you would like to assess the area and the excavation.

In addition, several areas (FS12, FS13, FS14, FS15, FS17, and SW05) failed the field screening and additional soil is currently being removed (no lab samples were collected). We are planning to field screen these areas and any additional areas that have since been excavated on today or tomorrow, weather dependent. We can also discuss the 400 sq ft variance for any additional areas today.

I will give you a call today mid-morning to discuss. Please let me know if there is a time that works better for you.

Photo details

- Photo 1: southern excavation looking south at FS14 through FS16 and sidewall SW06
- Photo 7: northeast portion of excavation looking southeast at FS03, FS04, FS05, and FS06.
- Photo 8: north excavation looking southeast at FS05 through FS12

Stuart Hyde, L.G. Environmental Geologist *T*+ *1 970-385-1096 M*+ *1 970-903-1607*



From: Smith, Cory, EMNRD < Cory.Smith@state.nm.us>

Sent: Friday, January 15, 2021 10:21 AM

To: Hyde, Stuart < Stuart. Hyde@wsp.com >; Enviro, OCD, EMNRD < OCD. Enviro@state.nm.us >; Joyner, Ryan N < riovner@blm.gov >

Cc: Bobby McCracken < <u>BMcCracken@enduringresources.com</u>>; Bill Sutton

< bill.sutton@rwminc.net >; Douglas Elworthy < DElworthy@enduringresources.com >; Kahn, Steve

<<u>Steve.Kahn@wsp.com</u>>; Herb, Brooke <<u>Brooke.Herb@wsp.com</u>>; McGinn, Caitlin

<<u>Caitlin.McGinn@wsp.com</u>>; Ernie Johnson <<u>ernie.johnson@whiptailmidstream.com</u>>; Alex Campbell <<u>ACampbell@enduringresources.com</u>>

Subject: RE: NRM202331895 - Chaco 2308 03L #404H - Notification for Excavation Confirmation Sampling

Stuart,

Thank you from the sampling notification for Wednesday January 20, 2021 at 12:00 p.m. As previously mentioned the Remediation plan has not been approved, please strike this statement

from any future notification so I don't have to keep addressing it.

Please Sample per 19.15.29 NMAC. Whiptail may request alternative sampling size via photos/facetime or if an OCD representative is onsite we can discuss it then.

Thank you,

Cory Smith • Environmental Specialist Environmental Bureau

EMNRD - Oil Conservation Division

1000 Rio Brazos | Aztec, NM 87410

505.334.6178 x115 | Cory.Smith@state.nm.us

http://www.emnrd.state.nm.us/OCD/

From: Hyde, Stuart < Sent: Friday, January 15, 2021 10:01 AM

To: Enviro, OCD, EMNRD < OCD. Enviro@state.nm.us >; Smith, Cory, EMNRD

<<u>Cory.Smith@state.nm.us</u>>; Joyner, Ryan N <<u>rioyner@blm.gov</u>>

Cc: Bobby McCracken < <u>BMcCracken@enduringresources.com</u>>; Bill Sutton

<<u>bill.sutton@rwminc.net</u>>; Douglas Elworthy <<u>DElworthy@enduringresources.com</u>>; Kahn, Steve

<<u>Steve.Kahn@wsp.com</u>>; Herb, Brooke <<u>Brooke.Herb@wsp.com</u>>; McGinn, Caitlin

<<u>Caitlin.McGinn@wsp.com</u>>; Ernie Johnson <<u>ernie.johnson@whiptailmidstream.com</u>>; Alex

Campbell < <u>ACampbell@enduringresources.com</u>>

Subject: [EXT] NRM202331895 - Chaco 2308 03L #404H - Notification for Excavation Confirmation Sampling

To whom it may concern:

On behalf of Enduring Resources and Whiptail Midstream, WSP is providing notice to perform the third round of confirmation soil sampling of the remedial excavation at the Chaco 2308 03L #404H Site, to be conducted on Wednesday January 20, 2021 at 12:00 p.m.

The site is located at latitude 36.25506 and longitude -107.67775. Confirmation sampling will be performed in accordance with the *Site Characterization Report and Remediation Work Plan*, prepared by WSP and submitted to the NMOCD on November 13, 2020.

Please feel free to call or email with any questions or concerns. Thanks and have a great weekend.

Stuart Hyde, L.G. Environmental Geologist Please note the new email address.



T+ 1 970-385-1096 M+ 1 970-903-1607

Email: stuart.hyde@wsp.com

WSP USA 848 East 2nd Avenue Durango, Colorado 81301

wsp.com

NOTICE: This communication and any attachments ("this message") may contain information which is privileged, confidential, proprietary or otherwise subject to restricted disclosure under applicable law. This message is for the sole use of the intended recipient(s). Any unauthorized use, disclosure, viewing, copying, alteration, dissemination or distribution of, or reliance on, this message is strictly prohibited. If you have received this message in error, or you are not an authorized or intended recipient, please notify the sender immediately by replying to this message, delete this message and all copies from your e-mail system and destroy any printed copies.

NOTICE: This communication and any attachments ("this message") may contain information which is privileged, confidential, proprietary or otherwise subject to restricted disclosure under applicable law. This message is for the sole use of the intended recipient(s). Any unauthorized use, disclosure, viewing, copying, alteration, dissemination or distribution of, or reliance on, this message is strictly prohibited. If you have received this message in error, or you are not an authorized or intended recipient, please notify the sender immediately by replying to this message, delete this message and all copies from your e-mail system and destroy any printed copies.

-LAEmHhHzdJzBITWfa4Hgs7pbKl

Sorry for the delay I had to run to the office this morning. OCD approves the 400 Sqft Sampling Variance for todays sampling

Thank you for your cooperation's with pictures/email.

Cory Smith • Environmental Specialist Environmental Bureau EMNRD - Oil Conservation Division 1000 Rio Brazos | Aztee, NM 67410 505.334.6178.4115 [cory. Smith@istate.nm. http://www.emnrd.state.nm.us/OCD/

From: Hyde, Stuart <Stuart.Hyde@wsp.com>
Sent: Thursday, January 21, 2021 10:07 AM
To: Smith, Cory, EMNRD <Cory, Smith@state.nm.us>
C: McGinn, Catllin <Catilin, McGinn@wsp.com>
Subject: [EXT] RE: Chaco snow

Attached are photos from the Chaco excavation this morning. Cattlin should be calling you directly to discuss the site. We are again requesting a 400 square foot variance for sampling frequency for this round of sampling. Please follow up with me if you have any additional questions after speaking with Cattlin.

Stuart Hyde, L.G. Environmental Geologist T+ 1 970-385-1096 M+ 1 970-903-1607

wsp

Cory Smith • Environmental Specialist Environmental Bureau EMNRD - Oil Conservation Division 1000 Rio Brasco | Azlec, NM 87410 505.334.8178 x115 | Cory. Smith@state.nm. http://www.emnrd.state.nm.us/QCD/

From: Hyde, Stuart https://doi.org/10.1009/j.mc/<a href="https://doi.org/1

Subject: [EXT] Re: Chaco snow

Corv. thanks for your response. Talking with the contractor it sounds like the site is melting off pretty quick. We are planning to field screen today and, with your approval, push back the confirmation sampling to tomorrow, assuming the site is clear of snow and we can get good photos. Please let me know if you have any objections. Thanks and have a good day.

Stuart Hyde, LG Environmental Geologist (970) 903-1607

Reviewing the photo provide below and the other two you sent via text messages. I do not feel comfortable granting a 400 sqft variance because I cannot see the area to be sampled. I also cannot see if there is any wet or discolored areas that would require grab samples. Whiptail may continue on with 200 sqft sampling if this work must be done today while the site is covered in snow as that would be more protective of fresh water, human health and the environment. My recommendation would be to field screen and wait to collect confirmation samples.

Cory Smith • Environmental Specialist Environmental Bureau EMNRD - Oil Conservation Division 1000 Rio Brazos | Aztec, NM 87410 505.334.6178 x115| Cory, Smith/@state.am http://www.emnrd.state.nm.us/OCD/

From: Hyde, Stuart <<u>stuart. Hyde@wsp.com</u>>
Sent: Wednesday, January 20, 2021 8:31 AM
To: Smith, Cory, EMNRD <<u>Cory. Smith@state.rs</u>
Subject: [EXT] Chaco snow

 From:
 Smith, Cory, EMNRD

 To:
 Hyde, Stuart; Joyner, Ryan N

Cc: Bobby McCracker; Alex Campbell; Ernie Johnson; Jesse Whitaker; Herb, Brooke; Kahn, Steve; Bill Sutton

Subject: RE: [EXTERNAL] NRM202331895 - Chaco 2308 03L #404H - Notification for Excavation Confirmation Sampling

on February 16, 2021

Date: Friday, February 19, 2021 9:45:42 AM

Attachments: <u>image001.png</u>

All.

OCD approves the sampling size request for todays sampling event

Thank you,

Cory Smith
Environmental Specialist
Oil Conservation Division
Energy, Minerals, & Natural Resources
1000 Rio Brazos, Aztec, NM 87410
(505)334-6178 ext 115
cory.smith@state.nm.us

From: Hyde, Stuart <Stuart.Hyde@wsp.com> Sent: Thursday, February 18, 2021 12:13 PM

To: Smith, Cory, EMNRD <Cory.Smith@state.nm.us>; Joyner, Ryan N <rjoyner@blm.gov>

Cc: Bobby McCracken < BMcCracken@enduringresources.com>; Alex Campbell

<a>Campbell@enduringresources.com>; Ernie Johnson <ernie.johnson@whiptailmidstream.com>; Jesse Whitaker <jesse.whitaker@whiptailmidstream.com>; Herb, Brooke <Brooke.Herb@wsp.com>; Kahn, Steve <Steve.Kahn@wsp.com>; Bill Sutton <bill.sutton@rwminc.net>

Subject: [EXT] RE: [EXTERNAL] NRM202331895 - Chaco 2308 03L #404H - Notification for Excavation Confirmation Sampling on February 16, 2021

Cory,

Please see the attached figure and photos showing the site and sampling areas for today. The contractor waited until yesterday and this morning to excavate so that snow wouldn't cover the floor and sidewall areas that we wanted to sample.

Photo 1902 is the trench excavation between the on-pad excavation and the "SW Area" excavation located south of the well pad. You can see on the aerial image where the fluid ran off of the pad and this trench is removing that impacted soil.

On the figure, the "SW Area" excavation is shown south of the well pad and was previously excavated in August/September. At that time, all of the confirmation samples were below the Table I Closure Criteria except three sidewall areas located on the north sidewall (labeled SW01, SW03, and SW04). The contractor removed additional soil from the north sidewall and we are collecting new confirmation samples including seven floor samples (outlined in blue) and four sidewall samples

along the north sidewall. Photos 1903 and 1905 are taken from this area.

Again, we are requesting a variance to collect floor and sidewall confirmation samples at a frequency of one 5-point composite for every 400 square feet. Please let me know if you have any questions. Thanks much and talk to you soon.

Stuart Hyde, L.G. Environmental Geologist *T*+ 1 970-385-1096 *M*+ 1 970-903-1607



From: Hyde, Stuart

Sent: Wednesday, February 17, 2021 10:43 AM

To: Smith, Cory, EMNRD < Cory.Smith@state.nm.us; Joyner, Ryan N < rjoyner@blm.gov>

Cc: Bobby McCracken < <u>BMcCracken@enduringresources.com</u>>; Alex Campbell

<<u>ACampbell@enduringresources.com</u>>; Ernie Johnson <<u>ernie.johnson@whiptailmidstream.com</u>>; Jesse Whitaker <<u>jesse.whitaker@whiptailmidstream.com</u>>; Herb, Brooke <<u>Brooke.Herb@wsp.com</u>>; Kahn, Steve <<u>Steve.Kahn@wsp.com</u>>; Bill Sutton <<u>bill.sutton@rwminc.net</u>>

Subject: RE: [EXTERNAL] NRM202331895 - Chaco 2308 03L #404H - Notification for Excavation Confirmation Sampling on February 16, 2021

All,

After speaking to the contractor, we are needing to postpone the confirmation sampling once more and are planning to be onsite tomorrow, February 18. Sorry for all of the weather delays. Feel free to contact me with any questions. Thanks.

Stuart Hyde, L.G. Environmental Geologist *T*+ 1 970-385-1096 *M*+ 1 970-903-1607



From: Hyde, Stuart

Sent: Monday, February 15, 2021 4:18 PM

To: Smith, Cory, EMNRD < Cory.Smith@state.nm.us; Joyner, Ryan N < rjoyner@blm.gov>

Cc: Bobby McCracken < <u>BMcCracken@enduringresources.com</u>>; Alex Campbell

<a href="

Kahn, Steve < Steve.Kahn@wsp.com>; Bill Sutton < bill.sutton@rwminc.net>

Subject: RE: [EXTERNAL] NRM202331895 - Chaco 2308 03L #404H - Notification for Excavation Confirmation Sampling on February 16, 2021

All,

We are postponing the confirmation sampling until Wednesday the 17th due to weather. We will keep you updated if anything changes. Thanks and call/email with any questions.

Stuart Hyde, L.G. Environmental Geologist *T*+ 1 970-385-1096 *M*+ 1 970-903-1607



From: Smith, Cory, EMNRD < Cory.Smith@state.nm.us>

Sent: Friday, February 12, 2021 11:43 AM

To: Hyde, Stuart < Stuart. Hyde@wsp.com >; Joyner, Ryan N < rjoyner@blm.gov >
Cc: Bobby McCracken < BMcCracken@enduringresources.com >; Alex Campbell
< ACampbell@enduringresources.com >; Ernie Johnson < ernie.johnson@whiptailmidstream.com >; Jesse Whitaker < jesse.whitaker@whiptailmidstream.com >; Herb, Brooke < Brooke. Herb@wsp.com >; Kahn, Steve < Steve. Kahn@wsp.com >; Bill Sutton < bill.sutton@rwminc.net >
Cubicate RE: [EXTERNALL NRM 2023 21805] Change 2208 021 #40411 Natification for Exercision

Subject: RE: [EXTERNAL] NRM202331895 - Chaco 2308 03L #404H - Notification for Excavation Confirmation Sampling on February 16, 2021

Stuart,

Thanks for the update please send the photos when your ready for review.

Cory Smith • Environmental Specialist
Environmental Bureau
EMNRD - Oil Conservation Division
1000 Rio Brazos | Aztec, NM 87410
505.334.6178 x115 | Cory.Smith@state.nm.us
http://www.emnrd.state.nm.us/OCD/

From: Hyde, Stuart < Sent: Friday, February 12, 2021 10:13 AM

To: Joyner, Ryan N < rioyner@blm.gov>; Smith, Cory, EMNRD < Cory.Smith@state.nm.us>

Cc: Bobby McCracken < <u>BMcCracken@enduringresources.com</u>>; Alex Campbell

<a href="mailto: <a href="mail

Subject: [EXT] RE: [EXTERNAL] NRM202331895 - Chaco 2308 03L #404H - Notification for Excavation Confirmation Sampling on February 16, 2021

Will do, thank you Ryan.

Stuart Hyde, L.G. Environmental Geologist

T+ 1 970-385-1096 M+ 1 970-903-1607



From: Joyner, Ryan N < riovner@blm.gov> **Sent:** Friday, February 12, 2021 10:12 AM

To: Hyde, Stuart < Smith, Cory, EMNRD < Cory.Smith@state.nm.us">Cory.Smith@state.nm.us

Cc: Bobby McCracken BMcCracken@enduringresources.com; Alex Campbell

<a href="mailto:, Ernie Johnson ernie.johnson@whiptailmidstream.com>; Jesse Whitaker < jesse.whitaker@whiptailmidstream.com>; Herb, Brooke < Brooke.Herb@wsp.com>; Kahn, Steve <<u>Steve.Kahn@wsp.com</u>>; Bill Sutton <<u>bill.sutton@rwminc.net</u>>

Subject: RE: [EXTERNAL] NRM202331895 - Chaco 2308 03L #404H - Notification for Excavation Confirmation Sampling on February 16, 2021

Hi Stuart-

Thanks for the notification, BLM is fine with the updated sampling frequency. Please submit any pictures to the BLM as well.

Sincerely,

Ryan Joyner

From: Hyde, Stuart < <u>Stuart.Hyde@wsp.com</u>>

Sent: Friday, February 12, 2021 9:32 AM

To: Smith, Cory, EMNRD <<u>Cory.Smith@state.nm.us</u>>; Joyner, Ryan N <<u>rjoyner@blm.gov</u>>

Cc: Bobby McCracken < <u>BMcCracken@enduringresources.com</u>>; Alex Campbell

<a href="mailto:, Ernie Johnson ernie.johnson@whiptailmidstream.com>; Jesse Whitaker < jesse.whitaker@whiptailmidstream.com>; Herb, Brooke < Brooke.Herb@wsp.com>; Kahn, Steve <<u>Steve.Kahn@wsp.com</u>>; Bill Sutton <<u>bill.sutton@rwminc.net</u>>

Subject: [EXTERNAL] NRM202331895 - Chaco 2308 03L #404H - Notification for Excavation Confirmation Sampling on February 16, 2021

This email has been received from outside of DOI - Use caution before clicking on links, opening attachments, or responding.

To whom it may concern:

On behalf of Enduring Resources and Whiptail Midstream, WSP is providing notice to perform

confirmation soil sampling of the remedial excavation at the Chaco 2308 03L #404H Site, to be conducted on Tuesday February 16, 2021 at 12:00 p.m. The site is located at latitude 36.25506 and longitude -107.67775.

For this event, WSP is requesting a variance regarding the sampling frequency for confirmation floor and sidewall samples. Specifically, WSP is requesting that samples be collected at a frequency of one, 5-point composite sample for every 400 square feet within the excavation. To support this variance request, WSP will send photos and call Mr. Cory Smith while on-site on February 16, 2021. We understand that NMOCD approval of this variance will depend on site conditions at the time of sampling.

Please feel free to call or email with any questions or concerns. Thanks and have a great weekend.

Stuart Hyde, L.G.

Environmental Geologist Please note the new email address.



T+ 1 970-385-1096 M+ 1 970-903-1607

Email: stuart.hyde@wsp.com

WSP USA 848 East 2nd Avenue Durango, Colorado 81301

wsp.com

NOTICE: This communication and any attachments ("this message") may contain information which is privileged, confidential, proprietary or otherwise subject to restricted disclosure under applicable law. This message is for the sole use of the intended recipient(s). Any unauthorized use, disclosure, viewing, copying, alteration, dissemination or distribution of, or reliance on, this message is strictly prohibited. If you have received this message in error, or you are not an authorized or intended recipient, please notify the sender immediately by replying to this message, delete this message and all copies from your e-mail system and destroy any printed copies.

NOTICE: This communication and any attachments ("this message") may contain information which is privileged, confidential, proprietary or otherwise subject to restricted disclosure under applicable law. This message is for the sole use of the intended recipient(s). Any unauthorized use, disclosure, viewing, copying, alteration, dissemination or distribution of, or reliance on, this message is strictly prohibited. If you have received this message in error, or you are not an authorized or intended recipient, please notify the sender immediately by replying to this message, delete this message and all copies from your e-mail system and destroy any printed copies.

-LAEmHhHzdJzBITWfa4Hqs7pbKl

ENCLOSURE C – WCRM ARCHAEOLOGICAL EMERGENCY SURVEY



November 5, 2020

Mr. Ernie Johnson Whiptail Midstream 15 W. 6th Street, Suite 2901 Tulsa, OK. 74119

Dear Ernie:

As requested, the client copy of our report on the archaeological survey of the proposed Archaeological Emergency Survey for the Cleanup of Whiptail Midstream Chaco 2308 3L 405H Oil Pipeline Release, San Juan County, New Mexico, has been submitted electronically to you. During the survey, no cultural material was encountered.

WCRM recommends the project be allowed to proceed. The agency copies of the report have been submitted to the Bureau of Land Management, Farmington Field Office, who will review this report and make the final decision on archaeological approval for your project.

Please contact us if you have any questions concerning the report.

Sincerely,

Deborah V. Gibson Project Manager

enc.

cc: Eric Simpson, BLM

Brooke Herb, LTE (electronic only)

Tom Lennon, WCRM

Gown D. Sih

ARIZONA

NMCRIS INVESTIGATION ABSTRACT FORM (NIAF)

IN				141 <i>1</i> -1	
1. NMCRIS Activity No.: 146560	2a. Lead (Sponsoring) Agency: Bureau of Land Management -	2b. Other P Agency(ies		3. Lead Agency Report No.:	
	Farmington Field Office				
4. Title of Report: Archaec	ological Emergency Survey for the Cleanup of	Whiptail Mid	stream Chaco 2308	5. Type of Report	
3L 405H Oil Pipeline Release,			ive		
Authora M. 1 11 D	101 17 67			_	
Authors: Michael J. Prop 6. Investigation Type	er and Deboran V. Gibson				
o. investigation Type					
☐ Research Design [☑ Survey/Inventory ☐ Test Excavatior	ı 🗌 Exca	vation	tions/Non-Field Study	
Overview/Lit Review [☐ Monitoring ☐Ethnographic st	udy 🗌 Site	specific visit	Other	
7. Description of Undertal	king (what does the project entail?): Greg I	Riley of Whipta	ail 8. Date	s of Investigation:	
	ontacted personnel from Western Cultural Reso			gust 19, 2020	
	mergency survey of an oil spill that occurred o			nt Dete: N 1 4 2020	
	nd Management - Farmington Field Office (BI affected area for cultural resources and monit			ort Date: November 4, 2020	
	were discovered (Erik Simpson, personal com				
	ted was defined as the spill area. In addition to				
	round the entire spill area (i.e., 7.09 acres). No				
	arveys conducted on August 19th and 28th that i	nventoried the	project		
area; therefore, the cleanup ope		. •	44 5		
	Consultant: Western Cultural Resource Man or: Deborah V. Gibson, Project Director	agement, Inc.		forming Agency/Consultan port No.: WCRM(F)1576	it
Field Supervisor: Mi				pject No.: 20F025	
Field Personnel Nam				olicable Cultural Resource	
				mit No(s): 25-2920-18-SS	
	ject proponent): Whiptail Midstream, LLC		14. Clie	ent/Customer Project No.:	
Contact: Ernie Johnson	eet, Suite 2901, Tulsa, OK 74119				
Phone: (918) 289-2147	et, Suite 2901, Tuisa, OK /4119				
	us (Must be indicated on project map):		<u> </u>		
Land Owner	20 (<u></u> 20	Ac	res Surveyed*	Acres in APE	
BLM-FFO			7.09	1.74	
	T	OTALS	7.09	1.74	
*as calculated in ArcGl	IS	•			
16. Records Search(es):	A literature review was conducted prior to the	emergency cul	ltural resource invent	orv, see table below. There are	22

previously recorded sites are located within 1.0 mi of the project area [see Appendix A (for agency use only)]. No sites within 1.0 mi of the project area are listed on the National Register of Historic Places (NRHP) or New Mexico State Register of Cultural Properties (SRCP). Nineteen previous surveys were conducted between 1980 and 2017 within 0.25 mi of the project area [see Appendix B (for agency use only)]. Two surveys intersect the current project NMCRIS 130066 (performed by Cindy Bunker of WCRM) and NMCRIS 124773 (performed by La Plata Archaeological Consultants) (Bunker 2014; Fuller 2012). The 2014 survey was performed by WCRM for the LOGOS Resources Proposed Heros 003H Well Pad which later became the Enduring Resources Chaco 2308 3L 405H well pad. The BLM-FFO designated Lybrook Fossil Area of Critical Environmental Concern (ACEC) is located 0.3 miles south of the project area. According to Van Valkenburgh (1974), no place sacred to the Navajo is located in the vicinity of the project area. Searches of the online BLM General Land Office (GLO) patent records and cadastral survey plat maps were conducted on August 30, 2020 by Michael Proper [see Appendix C (for agency use only)]. The GLO records were used to determine whether lands within the cleanup project area are associated with events that have made a significant contribution to the broad patterns

of our history (NRHP Criterion *a*) and/or were associated with the lives of significant persons in our past (NRHP Criterion *b*). In addition, the GLO cadastral survey plat maps were examined for features that may be of historical significance; no military patents or historic features, including roads, were present within the project area on the 1882 maps (USDOI, BLM 1882) or the 1950 map (USDOI, BLM 1950).

Bunker, Cindy J.

A Cultural Resource Survey of LOGOS Resources Proposed Heros 003H Well Pad, Access Road, and Pipeline, San Juan County, New Mexico. Report No. WCRM(F)1287. Western Cultural Resource Management Inc., Farmington, New Mexico. (NMCRIS 130066)

Fuller, Steven

2012a A Cultural Resources Survey of WPX Energy Production LLC's Lybrook 23-8-4 Number 102H Well Pad and Access Road, San Juan County, New Mexico. Report No. LAC 2012-29f. La Plata Archaeological Consultants, Dolores, Colorado. (NMCRIS No. 124773)

16. Records Search(es) (continued):

United States Department of Interior, Bureau of Land Management (USDOI, BLM)

- Plat Map for Township 23 North, Range 8 West, New Mexico Meridian. Electronic document, General Land Office Online Records Automation Website, www.glorecords.blm.gov, accessed August 30, 2020.
- 1950 Plat Map for Township 23 North, Range 8 West, New Mexico Meridian. Electronic document, General Land Office Online Records Automation Website, www.glorecords.blm.gov, accessed August 30, 2020.

Van Valkenburgh, Richard F.

Navajo Sacred Places and A Short History of the Navajo People. Garland American Indian Ethnohistory Series, Navajo Indians, 3 Vols. Garland Publishing, Inc., New York and London.

C		
Date(s) of ARMS File Review: 8/19/2020	Name of Reviewer: Bob Estes	
Date(s) of NR/SR File Review: 8/20/2020	Name of Reviewer: Michael J. Proper	
Date(s) of Other Agency File Review: 8/18/2008	Name of Reviewer: Deborah V. Gibson	Agency: Bureau of Land
		Management - Farmington Field
		Office

17. Survey Data:		
a. Source Graphics	□ NAD 27	Other topo map, Scale:
	☐ GPS Unit Accuracy ☐<1.0m	☐ 1-10m ☐ 10-100m ☐>100m
b. USGS 7.5' Topograp	ohic Map Name	USGS Quad Code
Crow Mesa West, N	M 1985 (provisional edition)	36107-C6
c. County: San Juan		

d. Nearest City or Town: Nageezi, New Mexico

e. Legal Description:

Township (N/S)	Range (E/W)	Section	1/4 1/4 1/4
23N	8W	3*	W½, NW¼, SW¼.
23N	8W	4*	SE ¹ / ₄ , NE ¹ / ₄ , SE ¹ / ₄

^{*} template anchored on SE corner and southern section line

Projected legal description? Yes [], No [X] Unplatted []

f. Other Description (e.g. well pad footages, mile markers, plats, land grant name, etc.): N/A

18. Survey	Field	Methods:
------------	-------	----------

Configuration: ☐ block survey units ☐ linear survey units (I x w): other survey units (specify):

Scope: ⊠ non-selective (all sites recorded) □ selective/thematic (selected sites recorded)

Coverage Method: ⊠ systematic pedestrian coverage □ other method (describe) Survey Interval (m): 15 Crew Size: 2 Fieldwork Dates: August 19 and 28, 2020

Survey Person Hours: 17 Recording Person Hours: 0 Total Hours: 17

Additional Narrative: On August 18, 2020, WCRM was notified of an accident resulting in an oil spill at the Chaco 2308 3L 405H well pad. The spill was limited to a tributary drainage channel of Kimbeto Wash (Spill A and AA), the constructed well pad (Spill B), and a proposed temporary access road to be developed in order to access the spill (Spill A and AA) and remove the contaminated sediment. The newly proposed access road corridor measures approximately 400 by 50 ft, and is entirely within the drainage bottom; it begins where the drainage crosses the original well pad access road. Using the temporary access road, the spill could then be accessed by mechanical equipment and the contaminated sediment was removed.

The total area surveyed was 7.09 acres. An initial survey of 6.72 acres (Spill A, AA, B) was performed by WCRM archaeologist Michael J. Proper on August 19, 2020 under hazy skies (smoke is from fires in Colorado) with hot temperatures; parallel transects were walked 15 m (i.e., 50 ft) apart. A cultural buffer zone was surveyed 100 ft around the affected area except in areas where previous survey had been recently completed (see NMCRIS 130066). The survey covered the proposed temporary access road, the drainage channel, and the well pad. During quality control testing of the soils in and around the spill, it was determined that additional acreage need to be decontaminated. On August 28, 2020, Whiptail requested that WCRM return to the spill area to inspect an additional 0.37 acres to ensure that all contaminated locations had been surveyed before final cleanup procedures commenced; the survey was conducted that day by Deborah Gibson and Leta Yazzie. Survey was performed on a clear sky, with moderate temperatures. During both surveys, relevant points were recorded in the field using a handheld GPS unit accurate to 1 m.

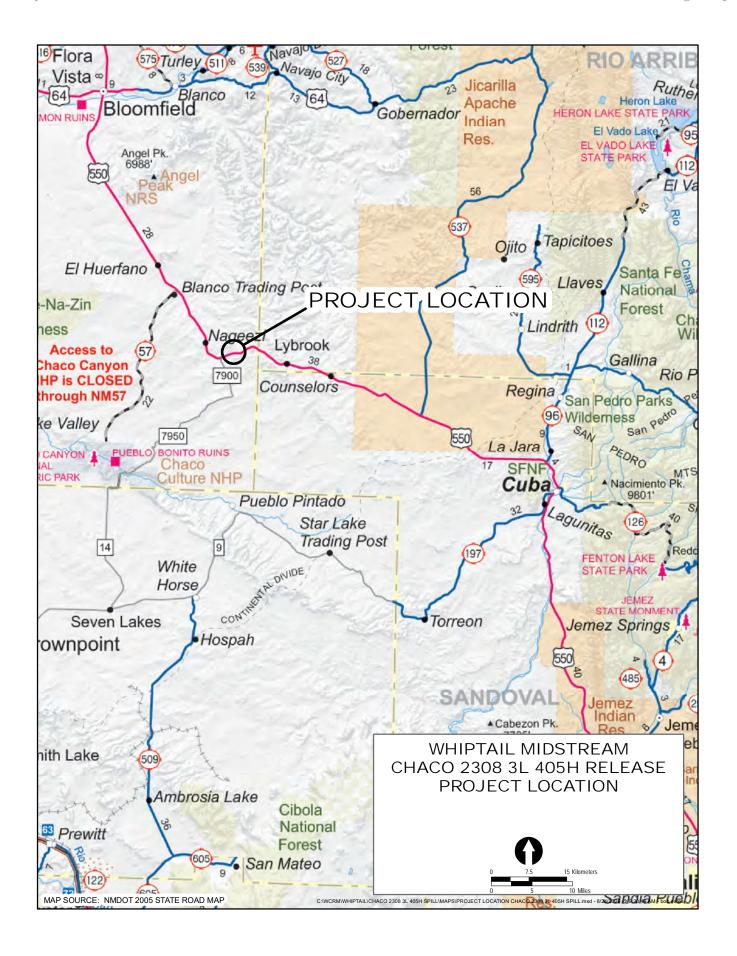
19. Environmental Setting (NRCS soil designation; vegetative community; elevation; etc.): The project area is located in the badlands around Kimbeto Wash, north of Highway 550. Elevations range from 6860 to 6900 ft. Sediment is tan sandy loam and outcrops of clay, shale, and sandstone bedrock. Vegetation in the project area consists of a spare understory of sagebrush, grama grass, rabbitbrush, snakeweed, greasewood, Russian thistle, four-wing saltbush, and prickly pear cactus.

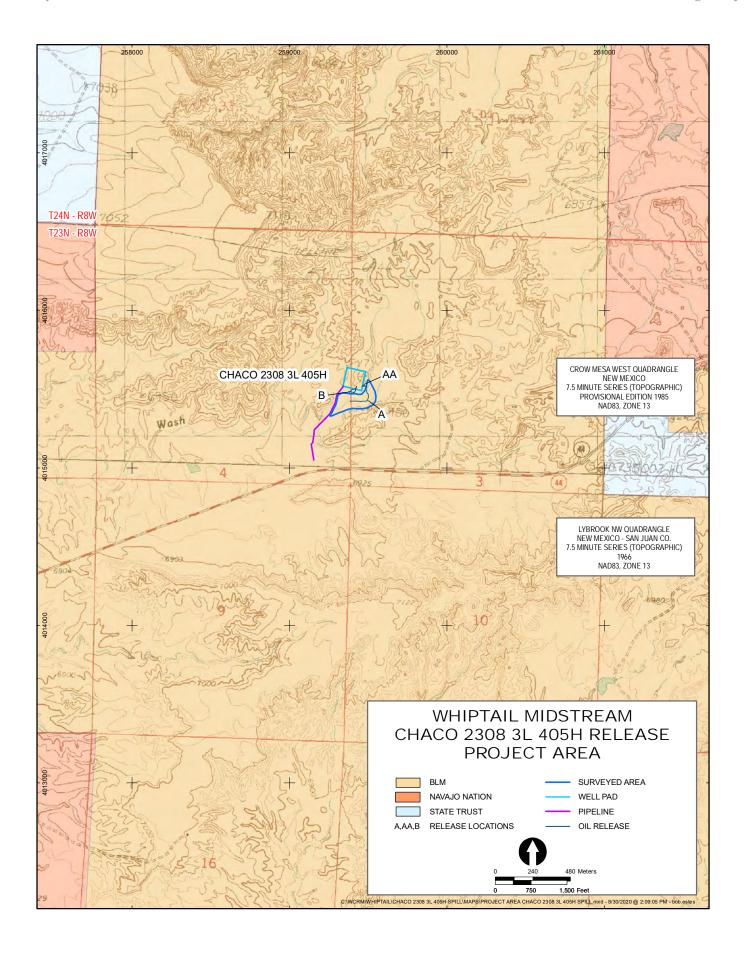
20.a. Percent Ground Visibility: 80-100 b. Condition of Survey Area (grazed, bladed, undisturbed, etc.): Energy development, livestock grazing, and recreation are activities currently taking place in the project area.					
21. CULTURAL RESOURCE FINDINGS	Page 3 No, Discuss Why: No cult	ural resources were located.			
22. Required Attachments (check all appropriate boxes): ☐ USGS 7.5 Topographic Map with sites, isolates, and survey area clearly drawn ☐ Copy of NMCRIS Mapserver Map Check ☐ LA Site Forms - new sites (with sketch map & topographic map) ☐ LA Site Forms (update) - previously recorded & un-relocated sites (first 2 pages minimum) ☐ Historic Cultural Property Inventory Forms ☐ List and Description of isolates, if applicable (see p. 3) ☐ List and Description of Collections, if applicable					
24. I certify the information provided above is corre	ect and accurate and meets all applicable ag	ency standards.			
Principal Investigator/Responsible Archaeologist: D	Deborah V. Gibson				
Signature Date 11/5/2020 Title (if not PI): Project Director					
25. Reviewing Agency: Reviewer's Name/Date	26. SHPO Reviewer's Name/Date:				
Accepted () Rejected () Tribal Consultation (if applicable): ☐ Yes ☐ No	HPD Log #: SHPO File Location: Date sent to ARMS:				

CULTURAL RESOURCE FINDINGS

[fill in appropriate section(s)]

1. NMCRIS Activity No.: 146560	2. Lead (Sponsoring) Agency: Bureau of Land Management, Farmington Field Office	3. Lead Agency Report No.:					
SURVEY RESULTS: No cultur	al resources were located during survey.						
Sites discovered and registered: 0 Sites discovered and NOT registered: 0 Previously recorded sites revisited (site update form required): 0 Previously recorded sites not relocated (site update form required): 0 TOTAL SITES VISITED: 0 Total isolates recorded: 0 Non-selective isolate recording? Total structures recorded (new and previously recorded, including acequias): 0							
MANAGEMENT SUMMARY: and the undertaking should be allo	Since no historic properties were present within the spill project wed to proceed.	area, no further work is recommended					
SURVEY LA NUMBER LOG	IF REPORT IS NEGATIVE YOU ARE DONE AT THIS PO	DINT.					
Sites Discovered:							
LA No.	LA No. Field/Agency No. Eligible? (Y/N, applicable criteria)						
Previously recorded revisited	sites:						
LA No.	Field/Agency No. Eligible? (Y/N, applicable criteria)						
MONITORING LA NUMBER L	OG (site form required)						
Sites Discovered (site form re-	quired): Previously recorded sites (Site update for	orm required):					
LA No. Field/Age	ency No. LA No. Field/Agency No.						
Areas outside known nearby site boundaries monitored? Yes □, No □ If no explain why:							
TESTING & EXCAVATION LA	NUMBER LOG (site form required)						
Tested LA number(s)	Excavated LA number(s)						





Appendix A

Previously Recorded Sites within 1.0 Mile of the Spill Project Area and Cultural Buffer Zone (for agency use only)

Appendix B

Previous Surveys conducted within 0.25 Mile of the Spill Project Area and Cultural Buffer Zone (for agency use only)

Appendix C

Historic GLO maps of the Spill Project Area and Cultural Buffer Zone (for agency use only)

ENCLOSURE D – REMEDIAL EXCAVATION SOIL ANALYTICAL LABORATORY REPORTS



Hall Environmental Analysis Laboratory
4901 Hawkins NE
Albuquerque, NM 87109
TEL: 505-345-3975 FAX: 505-345-4107
Website: clients.hallenvironmental.com

January 06, 2021

Stuart Hyde Enduring Resources 332 Road 3100 Aztec, NM 87140 TEL: FAX

RE: Chaco 404H OrderNo.: 2012D20

Dear Stuart Hyde:

Hall Environmental Analysis Laboratory received 7 sample(s) on 12/31/2020 for the analyses presented in the following report.

These were analyzed according to EPA procedures or equivalent. To access our accredited tests please go to www.hallenvironmental.com or the state specific web sites. In order to properly interpret your results, it is imperative that you review this report in its entirety. See the sample checklist and/or the Chain of Custody for information regarding the sample receipt temperature and preservation. Data qualifiers or a narrative will be provided if the sample analysis or analytical quality control parameters require a flag. When necessary, data qualifiers are provided on both the sample analysis report and the QC summary report, both sections should be reviewed. All samples are reported, as received, unless otherwise indicated. Lab measurement of analytes considered field parameters that require analysis within 15 minutes of sampling such as pH and residual chlorine are qualified as being analyzed outside of the recommended holding time.

Please don't hesitate to contact HEAL for any additional information or clarifications.

ADHS Cert #AZ0682 -- NMED-DWB Cert #NM9425 -- NMED-Micro Cert #NM0901

Sincerely,

Andy Freeman

Laboratory Manager

Bules

4901 Hawkins NE

Albuquerque, NM 87109

Lab Order **2012D20**Date Reported: **1/6/2021**

Hall Environmental Analysis Laboratory, Inc.

CLIENT: Enduring Resources Client Sample ID: FS01

 Project:
 Chaco 404H
 Collection Date: 12/30/2020 1:00:00 PM

 Lab ID:
 2012D20-001
 Matrix: SOIL
 Received Date: 12/31/2020 7:50:00 AM

Analyses	Result	RL	Qual Units	DF	Date Analyzed	Batch
EPA METHOD 300.0: ANIONS					Analyst	:: VP
Chloride	420	60	mg/Kg	20	1/4/2021 8:20:54 PM	57323
EPA METHOD 8015M/D: DIESEL RANGE ORG	ANICS				Analyst	:: BRM
Diesel Range Organics (DRO)	ND	9.9	mg/Kg	1	1/5/2021 9:10:27 AM	57320
Motor Oil Range Organics (MRO)	ND	49	mg/Kg	1	1/5/2021 9:10:27 AM	57320
Surr: DNOP	96.3	30.4-154	%Rec	1	1/5/2021 9:10:27 AM	57320
EPA METHOD 8015D: GASOLINE RANGE					Analyst	: NSB
Gasoline Range Organics (GRO)	ND	5.0	mg/Kg	1	1/4/2021 10:00:30 AM	57303
Surr: BFB	91.9	75.3-105	%Rec	1	1/4/2021 10:00:30 AM	57303
EPA METHOD 8021B: VOLATILES					Analyst	: NSB
Benzene	ND	0.025	mg/Kg	1	1/4/2021 10:00:30 AM	57303
Toluene	ND	0.050	mg/Kg	1	1/4/2021 10:00:30 AM	57303
Ethylbenzene	ND	0.050	mg/Kg	1	1/4/2021 10:00:30 AM	57303
Xylenes, Total	ND	0.099	mg/Kg	1	1/4/2021 10:00:30 AM	57303
Surr: 4-Bromofluorobenzene	109	80-120	%Rec	1	1/4/2021 10:00:30 AM	57303

Refer to the QC Summary report and sample login checklist for flagged QC data and preservation information.

Qualifiers:

- Value exceeds Maximum Contaminant Level.
- D Sample Diluted Due to Matrix
- H Holding times for preparation or analysis exceeded
- ND Not Detected at the Reporting Limit
- PQL Practical Quanitative Limit

- B Analyte detected in the associated Method Blank
- E Value above quantitation range
- J Analyte detected below quantitation limits
- P Sample pH Not In Range
- RL Reporting Limit

Page 1 of 11

Lab Order **2012D20**Date Reported: **1/6/2021**

Hall Environmental Analysis Laboratory, Inc.

CLIENT: Enduring Resources Client Sample ID: FS02

 Project:
 Chaco 404H
 Collection Date: 12/30/2020 1:05:00 PM

 Lab ID:
 2012D20-002
 Matrix: SOIL
 Received Date: 12/31/2020 7:50:00 AM

Analyses	Result	RL	Qual Units	DF	Date Analyzed	Batch
EPA METHOD 300.0: ANIONS					Analyst	: VP
Chloride	420	60	mg/Kg	20	1/4/2021 8:33:19 PM	57323
EPA METHOD 8015M/D: DIESEL RANGE ORG	ANICS				Analyst	: BRM
Diesel Range Organics (DRO)	ND	9.3	mg/Kg	1	1/5/2021 9:34:36 AM	57320
Motor Oil Range Organics (MRO)	ND	47	mg/Kg	1	1/5/2021 9:34:36 AM	57320
Surr: DNOP	85.9	30.4-154	%Rec	1	1/5/2021 9:34:36 AM	57320
EPA METHOD 8015D: GASOLINE RANGE					Analyst	: NSB
Gasoline Range Organics (GRO)	ND	4.9	mg/Kg	1	1/4/2021 11:11:04 AM	57303
Surr: BFB	92.4	75.3-105	%Rec	1	1/4/2021 11:11:04 AM	57303
EPA METHOD 8021B: VOLATILES					Analyst	: NSB
Benzene	ND	0.025	mg/Kg	1	1/4/2021 11:11:04 AM	57303
Toluene	ND	0.049	mg/Kg	1	1/4/2021 11:11:04 AM	57303
Ethylbenzene	ND	0.049	mg/Kg	1	1/4/2021 11:11:04 AM	57303
Xylenes, Total	ND	0.098	mg/Kg	1	1/4/2021 11:11:04 AM	57303
Surr: 4-Bromofluorobenzene	111	80-120	%Rec	1	1/4/2021 11:11:04 AM	57303

Refer to the QC Summary report and sample login checklist for flagged QC data and preservation information.

Qualifiers:

- Value exceeds Maximum Contaminant Level.
- D Sample Diluted Due to Matrix
- H Holding times for preparation or analysis exceeded
- ND Not Detected at the Reporting Limit
- PQL Practical Quanitative Limit
- S % Recovery outside of range due to dilution or matrix

- B Analyte detected in the associated Method Blank
- E Value above quantitation range
- J Analyte detected below quantitation limits
- P Sample pH Not In Range
- RL Reporting Limit

Page 2 of 11

Lab Order **2012D20**Date Reported: **1/6/2021**

Hall Environmental Analysis Laboratory, Inc.

CLIENT: Enduring Resources Client Sample ID: FS03

 Project:
 Chaco 404H
 Collection Date: 12/30/2020 1:10:00 PM

 Lab ID:
 2012D20-003
 Matrix: SOIL
 Received Date: 12/31/2020 7:50:00 AM

Analyses	Result	RL	Qual Units	DF	Date Analyzed	Batch
EPA METHOD 300.0: ANIONS					Analys	t: VP
Chloride	680	60	mg/Kg	20	1/4/2021 8:45:43 PM	57323
EPA METHOD 8015M/D: DIESEL RANGE ORG	ANICS				Analys	t: BRM
Diesel Range Organics (DRO)	ND	9.7	mg/Kg	1	1/5/2021 9:58:36 AM	57320
Motor Oil Range Organics (MRO)	ND	49	mg/Kg	1	1/5/2021 9:58:36 AM	57320
Surr: DNOP	102	30.4-154	%Rec	1	1/5/2021 9:58:36 AM	57320
EPA METHOD 8015D: GASOLINE RANGE					Analys	t: NSB
Gasoline Range Organics (GRO)	ND	5.0	mg/Kg	1	1/4/2021 12:22:06 PM	57303
Surr: BFB	97.5	75.3-105	%Rec	1	1/4/2021 12:22:06 PM	57303
EPA METHOD 8021B: VOLATILES					Analys	t: NSB
Benzene	ND	0.025	mg/Kg	1	1/4/2021 12:22:06 PM	57303
Toluene	ND	0.050	mg/Kg	1	1/4/2021 12:22:06 PM	57303
Ethylbenzene	ND	0.050	mg/Kg	1	1/4/2021 12:22:06 PM	57303
Xylenes, Total	ND	0.099	mg/Kg	1	1/4/2021 12:22:06 PM	57303
Surr: 4-Bromofluorobenzene	114	80-120	%Rec	1	1/4/2021 12:22:06 PM	57303

Refer to the QC Summary report and sample login checklist for flagged QC data and preservation information.

Qualifiers:

- * Value exceeds Maximum Contaminant Level.
- D Sample Diluted Due to Matrix
- H Holding times for preparation or analysis exceeded
- ND Not Detected at the Reporting Limit
- PQL Practical Quanitative Limit

- B Analyte detected in the associated Method Blank
- E Value above quantitation range
- J Analyte detected below quantitation limits
- P Sample pH Not In Range
- RL Reporting Limit

Page 3 of 11

Lab Order **2012D20**Date Reported: **1/6/2021**

Hall Environmental Analysis Laboratory, Inc.

CLIENT: Enduring Resources Client Sample ID: FS04

 Project:
 Chaco 404H
 Collection Date: 12/30/2020 1:15:00 PM

 Lab ID:
 2012D20-004
 Matrix: SOIL
 Received Date: 12/31/2020 7:50:00 AM

Analyses	Result	RL	Qual Units	DF	Date Analyzed	Batch
EPA METHOD 300.0: ANIONS					Analyst	: VP
Chloride	720	60	mg/Kg	20	1/4/2021 8:58:08 PM	57323
EPA METHOD 8015M/D: DIESEL RANGE ORG	ANICS				Analyst	: BRM
Diesel Range Organics (DRO)	ND	9.0	mg/Kg	1	1/5/2021 8:27:24 AM	57320
Motor Oil Range Organics (MRO)	ND	45	mg/Kg	1	1/5/2021 8:27:24 AM	57320
Surr: DNOP	94.8	30.4-154	%Rec	1	1/5/2021 8:27:24 AM	57320
EPA METHOD 8015D: GASOLINE RANGE					Analyst	: NSB
Gasoline Range Organics (GRO)	ND	4.9	mg/Kg	1	1/4/2021 12:46:00 PM	57303
Surr: BFB	96.3	75.3-105	%Rec	1	1/4/2021 12:46:00 PM	57303
EPA METHOD 8021B: VOLATILES					Analyst	: NSB
Benzene	ND	0.025	mg/Kg	1	1/4/2021 12:46:00 PM	57303
Toluene	ND	0.049	mg/Kg	1	1/4/2021 12:46:00 PM	57303
Ethylbenzene	ND	0.049	mg/Kg	1	1/4/2021 12:46:00 PM	57303
Xylenes, Total	ND	0.099	mg/Kg	1	1/4/2021 12:46:00 PM	57303
Surr: 4-Bromofluorobenzene	114	80-120	%Rec	1	1/4/2021 12:46:00 PM	57303

Refer to the QC Summary report and sample login checklist for flagged QC data and preservation information.

Qualifiers:

- * Value exceeds Maximum Contaminant Level.
- D Sample Diluted Due to Matrix
- H Holding times for preparation or analysis exceeded
- ND Not Detected at the Reporting Limit
- PQL Practical Quanitative Limit

- B Analyte detected in the associated Method Blank
- E Value above quantitation range
- J Analyte detected below quantitation limits
- P Sample pH Not In Range
- RL Reporting Limit

Page 4 of 11

Analytical Report Lab Order 2012D20

Date Reported: 1/6/2021

Hall Environmental Analysis Laboratory, Inc.

CLIENT: Enduring Resources Client Sample ID: WS01

 Project:
 Chaco 404H
 Collection Date: 12/30/2020 1:20:00 PM

 Lab ID:
 2012D20-005
 Matrix: SOIL
 Received Date: 12/31/2020 7:50:00 AM

Analyses	Result	RL	Qual Units	DF	Date Analyzed	Batch
EPA METHOD 300.0: ANIONS					Analys	t: VP
Chloride	480	60	mg/Kg	20	1/4/2021 9:35:21 PM	57323
EPA METHOD 8015M/D: DIESEL RANGE ORG	ANICS				Analys	t: BRM
Diesel Range Organics (DRO)	ND	9.3	mg/Kg	1	1/5/2021 8:51:02 AM	57320
Motor Oil Range Organics (MRO)	ND	46	mg/Kg	1	1/5/2021 8:51:02 AM	57320
Surr: DNOP	77.9	30.4-154	%Rec	1	1/5/2021 8:51:02 AM	57320
EPA METHOD 8015D: GASOLINE RANGE					Analys	t: NSB
Gasoline Range Organics (GRO)	ND	5.0	mg/Kg	1	1/4/2021 1:09:52 PM	57303
Surr: BFB	96.3	75.3-105	%Rec	1	1/4/2021 1:09:52 PM	57303
EPA METHOD 8021B: VOLATILES					Analys	t: NSB
Benzene	ND	0.025	mg/Kg	1	1/4/2021 1:09:52 PM	57303
Toluene	ND	0.050	mg/Kg	1	1/4/2021 1:09:52 PM	57303
Ethylbenzene	ND	0.050	mg/Kg	1	1/4/2021 1:09:52 PM	57303
Xylenes, Total	ND	0.10	mg/Kg	1	1/4/2021 1:09:52 PM	57303
Surr: 4-Bromofluorobenzene	112	80-120	%Rec	1	1/4/2021 1:09:52 PM	57303

Refer to the QC Summary report and sample login checklist for flagged QC data and preservation information.

Qualifiers:

- Value exceeds Maximum Contaminant Level.
- D Sample Diluted Due to Matrix
- H Holding times for preparation or analysis exceeded
- ND Not Detected at the Reporting Limit
- PQL Practical Quanitative Limit
- S % Recovery outside of range due to dilution or matrix

- B Analyte detected in the associated Method Blank
- E Value above quantitation range
- J Analyte detected below quantitation limits
- P Sample pH Not In Range
- RL Reporting Limit

Page 5 of 11

Lab Order **2012D20**Date Reported: **1/6/2021**

Hall Environmental Analysis Laboratory, Inc.

CLIENT: Enduring Resources Client Sample ID: WS02

 Project:
 Chaco 404H
 Collection Date: 12/30/2020 1:25:00 PM

 Lab ID:
 2012D20-006
 Matrix: SOIL
 Received Date: 12/31/2020 7:50:00 AM

Analyses	Result	RL	Qual Units	DF	Date Analyzed	Batch
EPA METHOD 300.0: ANIONS					Analyst	: VP
Chloride	490	59	mg/Kg	20	1/4/2021 9:47:45 PM	57323
EPA METHOD 8015M/D: DIESEL RANGE ORG	ANICS				Analyst	: BRM
Diesel Range Organics (DRO)	ND	9.3	mg/Kg	1	1/5/2021 9:14:38 AM	57320
Motor Oil Range Organics (MRO)	ND	46	mg/Kg	1	1/5/2021 9:14:38 AM	57320
Surr: DNOP	96.4	30.4-154	%Rec	1	1/5/2021 9:14:38 AM	57320
EPA METHOD 8015D: GASOLINE RANGE					Analyst	: NSB
Gasoline Range Organics (GRO)	ND	4.9	mg/Kg	1	1/4/2021 1:33:47 PM	57303
Surr: BFB	97.7	75.3-105	%Rec	1	1/4/2021 1:33:47 PM	57303
EPA METHOD 8021B: VOLATILES					Analyst	: NSB
Benzene	ND	0.025	mg/Kg	1	1/4/2021 1:33:47 PM	57303
Toluene	ND	0.049	mg/Kg	1	1/4/2021 1:33:47 PM	57303
Ethylbenzene	ND	0.049	mg/Kg	1	1/4/2021 1:33:47 PM	57303
Xylenes, Total	ND	0.098	mg/Kg	1	1/4/2021 1:33:47 PM	57303
Surr: 4-Bromofluorobenzene	114	80-120	%Rec	1	1/4/2021 1:33:47 PM	57303

Refer to the QC Summary report and sample login checklist for flagged QC data and preservation information.

Qualifiers:

- Value exceeds Maximum Contaminant Level.
- D Sample Diluted Due to Matrix
- H Holding times for preparation or analysis exceeded
- ND Not Detected at the Reporting Limit
- PQL Practical Quanitative Limit

- B Analyte detected in the associated Method Blank
- E Value above quantitation range
- J Analyte detected below quantitation limits
- P Sample pH Not In Range
- RL Reporting Limit

Page 6 of 11

Analytical Report

Lab Order **2012D20**Date Reported: **1/6/2021**

Hall Environmental Analysis Laboratory, Inc.

CLIENT: Enduring Resources Client Sample ID: WS03

 Project:
 Chaco 404H
 Collection Date: 12/30/2020 1:30:00 PM

 Lab ID:
 2012D20-007
 Matrix: SOIL
 Received Date: 12/31/2020 7:50:00 AM

Analyses	Result	RL	Qual Units	DF	Date Analyzed	Batch
EPA METHOD 300.0: ANIONS					Analyst	: VP
Chloride	470	60	mg/Kg	20	1/4/2021 10:00:10 PM	57323
EPA METHOD 8015M/D: DIESEL RANGE ORG	ANICS				Analyst	: BRM
Diesel Range Organics (DRO)	ND	9.5	mg/Kg	1	1/5/2021 9:38:17 AM	57320
Motor Oil Range Organics (MRO)	ND	47	mg/Kg	1	1/5/2021 9:38:17 AM	57320
Surr: DNOP	99.1	30.4-154	%Rec	1	1/5/2021 9:38:17 AM	57320
EPA METHOD 8015D: GASOLINE RANGE					Analyst	: NSB
Gasoline Range Organics (GRO)	ND	5.0	mg/Kg	1	1/4/2021 1:57:47 PM	57303
Surr: BFB	96.6	75.3-105	%Rec	1	1/4/2021 1:57:47 PM	57303
EPA METHOD 8021B: VOLATILES					Analyst	: NSB
Benzene	ND	0.025	mg/Kg	1	1/4/2021 1:57:47 PM	57303
Toluene	ND	0.050	mg/Kg	1	1/4/2021 1:57:47 PM	57303
Ethylbenzene	ND	0.050	mg/Kg	1	1/4/2021 1:57:47 PM	57303
Xylenes, Total	ND	0.099	mg/Kg	1	1/4/2021 1:57:47 PM	57303
Surr: 4-Bromofluorobenzene	113	80-120	%Rec	1	1/4/2021 1:57:47 PM	57303

Refer to the QC Summary report and sample login checklist for flagged QC data and preservation information.

Qualifiers:

- Value exceeds Maximum Contaminant Level.
- D Sample Diluted Due to Matrix
- H Holding times for preparation or analysis exceeded
- ND Not Detected at the Reporting Limit
- PQL Practical Quanitative Limit
- S % Recovery outside of range due to dilution or matrix

- B Analyte detected in the associated Method Blank
- E Value above quantitation range
- J Analyte detected below quantitation limits
- P Sample pH Not In Range
- RL Reporting Limit

Page 7 of 11

QC SUMMARY REPORT

Hall Environmental Analysis Laboratory, Inc.

WO#: **2012D20 06-Jan-21**

Client: Enduring Resources

Project: Chaco 404H

Sample ID: MB-57323 SampType: MBLK TestCode: EPA Method 300.0: Anions

Client ID: PBS Batch ID: 57323 RunNo: 74375

Prep Date: 1/4/2021 Analysis Date: 1/4/2021 SeqNo: 2625492 Units: mg/Kg

Analyte Result PQL SPK value SPK Ref Val %REC LowLimit HighLimit %RPD RPDLimit Qual

Chloride ND 1.5

Sample ID: LCS-57323 SampType: LCS TestCode: EPA Method 300.0: Anions

Client ID: LCSS Batch ID: 57323 RunNo: 74375

Prep Date: 1/4/2021 Analysis Date: 1/4/2021 SeqNo: 2625493 Units: mg/Kg

Analyte Result PQL SPK value SPK Ref Val %REC LowLimit HighLimit %RPD RPDLimit Qual

Chloride 15 1.5 15.00 0 97.0 90 110

Qualifiers:

Value exceeds Maximum Contaminant Level.

D Sample Diluted Due to Matrix

H Holding times for preparation or analysis exceeded

ND Not Detected at the Reporting Limit

PQL Practical Quanitative Limit

S % Recovery outside of range due to dilution or matrix

B Analyte detected in the associated Method Blank

E Value above quantitation range

J Analyte detected below quantitation limits

P Sample pH Not In Range

RL Reporting Limit

Page 8 of 11

QC SUMMARY REPORT

Hall Environmental Analysis Laboratory, Inc.

WO#: **2012D20 06-Jan-21**

Client: Enduring Resources

Project: Chaco 404H

Sample ID: LCS-57320 SampType: LCS TestCode: EPA Method 8015M/D: Diesel Range Organics

Client ID: LCSS Batch ID: 57320 RunNo: 74381

Prep Date: 1/4/2021 Analysis Date: 1/5/2021 SeqNo: 2625833 Units: mg/Kg

PQL SPK value SPK Ref Val %REC HighLimit %RPD **RPDLimit** Analyte Result LowLimit Qual Diesel Range Organics (DRO) 10 0 46 50.00 91.5 68.9 141

Surr: DNOP 4.4 5.000 88.6 30.4 154

Sample ID: MB-57320 SampType: MBLK TestCode: EPA Method 8015M/D: Diesel Range Organics

Client ID: PBS Batch ID: 57320 RunNo: 74381

Prep Date: 1/4/2021 Analysis Date: 1/5/2021 SeqNo: 2625834 Units: mg/Kg

Analyte Result PQL SPK value SPK Ref Val %REC LowLimit HighLimit %RPD RPDLimit Qual

Diesel Range Organics (DRO) ND 10
Motor Oil Range Organics (MRO) ND 50

Surr: DNOP 9.9 10.00 98.7 30.4 154

Qualifiers:

- Value exceeds Maximum Contaminant Level.
- D Sample Diluted Due to Matrix
- H Holding times for preparation or analysis exceeded
- ND Not Detected at the Reporting Limit
- PQL Practical Quantitative Limit
- S % Recovery outside of range due to dilution or matrix

- B Analyte detected in the associated Method Blank
- E Value above quantitation range
- J Analyte detected below quantitation limits
- P Sample pH Not In Range
- RL Reporting Limit

Page 9 of 11

OC SUMMARY REPORT

Hall Environmental Analysis Laboratory, Inc.

2012D20 06-Jan-21

WO#:

Client: Enduring Resources

Project: Chaco 404H

Sample ID: mb-57303 SampType: MBLK TestCode: EPA Method 8015D: Gasoline Range

Client ID: PBS Batch ID: 57303 RunNo: 74360

Prep Date: 1/2/2021 Analysis Date: 1/4/2021 SeqNo: 2625528 Units: mg/Kg

Analyte Result PQL SPK value SPK Ref Val %REC LowLimit HighLimit %RPD RPDLimit Qual

Gasoline Range Organics (GRO) ND 5.0

Surr: BFB 940 1000 94.3 75.3 105

Sample ID: Ics-57303 SampType: LCS TestCode: EPA Method 8015D: Gasoline Range

Client ID: LCSS Batch ID: 57303 RunNo: 74360

Prep Date: 1/2/2021 Analysis Date: 1/4/2021 SeqNo: 2625529 Units: mg/Kg

Analyte Result PQL SPK value SPK Ref Val %REC LowLimit HighLimit %RPD **RPDLimit** Qual Gasoline Range Organics (GRO) 24 5.0 25.00 O 94.7 72.5 106 Surr: BFB 1100 S 1000 105 75.3 105

Sample ID: 2012d20-002ams SampType: MS TestCode: EPA Method 8015D: Gasoline Range

Client ID: **FS02** Batch ID: **57303** RunNo: **74360**

Prep Date: 1/2/2021 Analysis Date: 1/4/2021 SeqNo: 2625532 Units: mg/Kg

Result SPK value SPK Ref Val %REC HighLimit %RPD **RPDLimit** Analyte PQL LowLimit Qual Gasoline Range Organics (GRO) 23 4.9 24.68 0 92.8 61.3 114 Surr: BFB 987.2 1000 105 75.3 105

Sample ID: 2012d20-002amsd SampType: MSD TestCode: EPA Method 8015D: Gasoline Range

Client ID: FS02 Batch ID: 57303 RunNo: 74360

Prep Date: 1/2/2021 Analysis Date: 1/4/2021 SeqNo: 2625533 Units: mg/Kg

SPK value SPK Ref Val %REC HighLimit %RPD **RPDLimit** Result PQL LowLimit Qual Gasoline Range Organics (GRO) 23 4.9 24.53 95.5 61.3 114 2.26 20 Surr: BFB 1000 981.4 107 75.3 105 0 0 S

Qualifiers:

Value exceeds Maximum Contaminant Level

D Sample Diluted Due to Matrix

H Holding times for preparation or analysis exceeded

ND Not Detected at the Reporting Limit

PQL Practical Quanitative Limit

S % Recovery outside of range due to dilution or matrix

B Analyte detected in the associated Method Blank

E Value above quantitation range

J Analyte detected below quantitation limits

P Sample pH Not In Range

RL Reporting Limit

Page 10 of 11

QC SUMMARY REPORT

Hall Environmental Analysis Laboratory, Inc.

WO#: 2012D20

06-Jan-21

Client: Enduring Resources

Project: Chaco 404H

Sample ID: mb-57303 SampType: MBLK TestCode: EPA Method 8021B: Volatiles

Client ID: PBS Batch ID: 57303 RunNo: 74360

Prep Date: 1/2/2021 Analysis Date: 1/4/2021 SeqNo: 2625560 Units: mg/Kg

PQL SPK value SPK Ref Val %REC LowLimit HighLimit %RPD **RPDLimit** Analyte Result Qual

Benzene ND 0.025 Toluene ND 0.050 Ethylbenzene ND 0.050 Xylenes, Total ND 0.10

Surr: 4-Bromofluorobenzene 1.1 1.000 113 80 120

Sample ID: LCS-57303 SampType: LCS TestCode: EPA Method 8021B: Volatiles

Client ID: LCSS Batch ID: 57303 RunNo: 74360

Prep Date: 1/2/2021	Analysis [Analysis Date: 1/4/2021			SeqNo: 2625561 Unit		SeqNo: 2625561 Units: mg/Kg			(g		
Analyte	Result	PQL	SPK value	SPK Ref Val	%REC	LowLimit	HighLimit	%RPD	RPDLimit	Qual		
Benzene	0.88	0.025	1.000	0	88.2	80	120					
Toluene	0.91	0.050	1.000	0	91.4	80	120					
Ethylbenzene	0.91	0.050	1.000	0	91.3	80	120					
Xylenes, Total	2.8	0.10	3.000	0	92.8	80	120					
Surr: 4-Bromofluorobenzene	1.2		1.000		116	80	120					

Sample ID: 2012d20-001ams SampType: MS TestCode: EPA Method 8021B: Volatiles

Client ID: FS01 Batch ID: 57303 RunNo: 74360

Prep Date: 1/2/2021	Analysis [Date: 1/	4/2021	S	SeqNo: 2	625563	Units: mg/k	(g		
Analyte	Result	PQL	SPK value	SPK Ref Val	%REC	LowLimit	HighLimit	%RPD	RPDLimit	Qual
Benzene	0.88	0.025	0.9921	0	88.6	76.3	120			
Toluene	0.92	0.050	0.9921	0	93.0	78.5	120			
Ethylbenzene	0.94	0.050	0.9921	0	94.5	78.1	124			
Xylenes, Total	2.9	0.099	2.976	0	96.5	79.3	125			
Surr: 4-Bromofluorobenzene	1.1		0.9921		110	80	120			

TestCode: EPA Method 8021B: Volatiles Sample ID: 2012d20-001amsd SampType: MSD

Client ID: FS01 Batch ID: 57303 RunNo: 74360

Prep Date: 1/2/2021	Analysis D	Date: 1/	4/2021	S	SeqNo: 2625564 U		Units: mg/K	(g		
Analyte	Result	PQL	SPK value	SPK Ref Val	%REC	LowLimit	HighLimit	%RPD	RPDLimit	Qual
Benzene	0.87	0.025	0.9940	0	87.2	76.3	120	1.29	20	
Toluene	0.91	0.050	0.9940	0	91.1	78.5	120	1.79	20	
Ethylbenzene	0.92	0.050	0.9940	0	92.6	78.1	124	1.81	20	
Xylenes, Total	2.8	0.099	2.982	0	94.7	79.3	125	1.61	20	
Surr: 4-Bromofluorobenzene	1.1		0.9940		114	80	120	0	0	

Qualifiers:

Value exceeds Maximum Contaminant Level.

D Sample Diluted Due to Matrix

Н Holding times for preparation or analysis exceeded

Not Detected at the Reporting Limit

POL Practical Quanitative Limit

% Recovery outside of range due to dilution or matrix

Analyte detected in the associated Method Blank

Value above quantitation range

Analyte detected below quantitation limits

Sample pH Not In Range

RL Reporting Limit Page 11 of 11



Hall Environmental Analysis Laboratory 4901 Hawkins NE Albuquerque, NM 87109

TEL: 505-345-3975 FAX: 505-345-4107 Website: clients.hallenvironmental.com

Sample Log-In Check List

Client Name: Enduring Resources	Work Order Num	ber: 201	2D20			RcptNo: 1
Received By: Cheyenne Cason	12/31/2020 7:50:0	0 AM				
Completed By: Isaiah Ortiz	12/31/2020 8:13:4	3 AM		I	_ (24
Reviewed By: JR 12/31/20						
Chain of Custody						
1. Is Chain of Custody complete?		Yes	V	No		Not Present
2. How was the sample delivered?		Cou	rier			
Log In						
3. Was an attempt made to cool the samples?		Yes	V	No		NA 🗆
4. Were all samples received at a temperature o	f >0° C to 6.0°C	Yes	V	No		NA 🗆
5. Sample(s) in proper container(s)?		Yes	V	No		
6. Sufficient sample volume for indicated test(s)?	,	Yes	V	No		
7. Are samples (except VOA and ONG) properly	preserved?	Yes	V	No		
8. Was preservative added to bottles?		Yes		No	V	NA 🗆
9. Received at least 1 vial with headspace <1/4"	for AQ VOA?	Yes		No		NA 🗸
10. Were any sample containers received broken	?	Yes		No	~	
11. Does paperwork match bottle labels?		Yes	V	No		# of preserved bottles checked for pH:
(Note discrepancies on chain of custody)				1.50		(<2 or >12 unless noted) Adjusted?
2. Are matrices correctly identified on Chain of C (3) Is it clear what analyses were requested?	ustody?	Yes	V	No No		Adjusted?
14. Were all holding times able to be met? (If no, notify customer for authorization.)		Yes	V	No		Checked by: SGLIZ /31/Ze
Special Handling (if applicable)						
15. Was client notified of all discrepancies with th	is order?	Yes		No		NA 🗹
Person Notified:	Date	: [_		-	
By Whom:	Via:	eM	ail 🗌	Phone	Fax	☐ In Person
Regarding:						
Client Instructions:						,
16. Additional remarks:						
17. Cooler Information Cooler No Temp °C Condition Sea 1 4 Good Yes	al Intact Seal No	Seal D	ate	Signed E	Зу	

Client:	hain Enda	-of-C	Lesources	Turn-Around Standard Project Nam	d ⊭ Rush	1/5/2021	HALL ENVIRONMENT ANALYSIS LABORA Www.hallenvironmental.com													
Mailing	Address	s:		Cha	CO 404H	/		40	01 F							511100	'' 8710	a		
				Project #:			1				45-39					-345-4		9		
hone	#:											-	-	-		uest		1	L	
email o	r Fax#:			Project Mana	ager:		S SO ₄ SO ₄					T								
QA/QC ⊠∕ Stan	Package: idard		☐ Level 4 (Full Validation)	Stua	Wart Hyde			O / MR	PCB's		8270SIMS		PO4, S			Coliform (Present/Absent)				
	itation:		ompliance		- Carrol		BE / (GRO (GRO od 50/			827(eser					
NEL NEL	AC (Type)	□ Othe	r	On Ice: # of Coolers:	⊉ Yes	□ No				205	10 or	Metals	CI, F, Br, NO ₃ , NO ₂ , PO ₄ ,		VOA)	P.				
a CDC	(Type)			Annual Company of the Company of the Company		-0.224.4 (°C)				thoo	831			(A)	mi-\	iforn				
Date	Time	Matrix	Sample Name	Container Type and #			(ВТЕХ"/ ¹ ТРН:801		8081 Pe	EDB (Meth	PAHs by	RCRA 8 Metals	CJF. Br	8260 (VOA)	8270 (Semi-VOA)	Total Col				
3/30	1300	50:1	FSOI	1402	C001	001	X	X					X							1
1	1305	1	FSOZ			002	1	1					1							
	13/0		FS03			003														
	1315		F504			004														
	1320		W501			005														
1,	1325	33.7	W502			006														
V	1330	<u>v</u>	W503	<u>V</u>	V	007	V						<u>V</u>							
							Ш					_						\square		+
											\dashv	-			-					+
2/30	Time: 155 <i>d</i>	Relinquish	in correll	Received by:	Via:	Date Time 12/30/2470	CC: SELLUTE. Hyde @ WSP. COM				1									
ate: 30/267	Time:	Relinquish	ned by:	Received by:	Via: Cam 12/31/20	Date Time	Time eric. Carroll @ WSP. Com													

Released Client:

426



Hall Environmental Analysis Laboratory 4901 Hawkins NE Albuquerque, NM 87109 TEL: 505-345-3975 FAX: 505-345-4107 Website: clients.hallenvironmental.com

September 09, 2020

Stuart Hyde

LTE

848 East 2nd Avenue

Durango, CO 81301

TEL: (970) 946-1093

FAX:

RE: Chaco 2308 03L 405H OrderNo.: 2009004

Dear Stuart Hyde:

Hall Environmental Analysis Laboratory received 36 sample(s) on 9/1/2020 for the analyses presented in the following report.

These were analyzed according to EPA procedures or equivalent. To access our accredited tests please go to www.hallenvironmental.com or the state specific web sites. In order to properly interpret your results, it is imperative that you review this report in its entirety. See the sample checklist and/or the Chain of Custody for information regarding the sample receipt temperature and preservation. Data qualifiers or a narrative will be provided if the sample analysis or analytical quality control parameters require a flag. When necessary, data qualifiers are provided on both the sample analysis report and the QC summary report, both sections should be reviewed. All samples are reported, as received, unless otherwise indicated. Lab measurement of analytes considered field parameters that require analysis within 15 minutes of sampling such as pH and residual chlorine are qualified as being analyzed outside of the recommended holding time.

Please don't hesitate to contact HEAL for any additional information or clarifications.

ADHS Cert #AZ0682 -- NMED-DWB Cert #NM9425 -- NMED-Micro Cert #NM0901

Sincerely,

Andy Freeman

Laboratory Manager

andy

4901 Hawkins NE

Albuquerque, NM 87109

Date Reported: 9/9/2020

Hall Environmental Analysis Laboratory, Inc.

CLIENT: LTE Client Sample ID: Wash FS01

Project: Chaco 2308 03L 405H **Collection Date:** 8/31/2020 10:00:00 AM

Lab ID: 2009004-001 **Matrix:** MEOH (SOIL) **Received Date:** 9/1/2020 8:00:00 AM

Analyses	Result	RL Qu	al Units	DF	Date Analyzed
EPA METHOD 8015M/D: DIESEL RANGE ORG	GANICS				Analyst: BRM
Diesel Range Organics (DRO)	ND	9.0	mg/Kg	1	9/1/2020 4:58:56 PM
Motor Oil Range Organics (MRO)	ND	45	mg/Kg	1	9/1/2020 4:58:56 PM
Surr: DNOP	89.7	30.4-154	%Rec	1	9/1/2020 4:58:56 PM
EPA METHOD 8015D: GASOLINE RANGE					Analyst: NSB
Gasoline Range Organics (GRO)	ND	4.5	mg/Kg	1	9/1/2020 10:49:17 AM
Surr: BFB	96.6	75.3-105	%Rec	1	9/1/2020 10:49:17 AM
EPA METHOD 8021B: VOLATILES					Analyst: NSB
Benzene	ND	0.022	mg/Kg	1	9/1/2020 10:49:17 AM
Toluene	ND	0.045	mg/Kg	1	9/1/2020 10:49:17 AM
Ethylbenzene	ND	0.045	mg/Kg	1	9/1/2020 10:49:17 AM
Xylenes, Total	ND	0.090	mg/Kg	1	9/1/2020 10:49:17 AM
Surr: 4-Bromofluorobenzene	99.3	80-120	%Rec	1	9/1/2020 10:49:17 AM
EPA METHOD 300.0: ANIONS					Analyst: CJS
Chloride	ND	60	mg/Kg	20	9/1/2020 6:53:10 PM

Refer to the QC Summary report and sample login checklist for flagged QC data and preservation information.

Qualifiers:

- Value exceeds Maximum Contaminant Level.
- D Sample Diluted Due to Matrix
- H Holding times for preparation or analysis exceeded
- ND Not Detected at the Reporting Limit
- PQL Practical Quanitative Limit
- S % Recovery outside of range due to dilution or matrix

- B Analyte detected in the associated Method Blank
- E Value above quantitation range
- J Analyte detected below quantitation limits
- P Sample pH Not In Range
- RL Reporting Limit

Page 1 of 44

Date Reported: 9/9/2020

Hall Environmental Analysis Laboratory, Inc.

CLIENT: LTE Client Sample ID: Wash FS02

 Project:
 Chaco 2308 03L 405H
 Collection Date: 8/31/2020 10:05:00 AM

 Lab ID:
 2009004-002
 Matrix: MEOH (SOIL)
 Received Date: 9/1/2020 8:00:00 AM

Analyses	Result	RL Qu	al Units	DF	Date Analyzed
EPA METHOD 8015M/D: DIESEL RANGE ORG	ANICS				Analyst: BRM
Diesel Range Organics (DRO)	ND	9.3	mg/Kg	1	9/1/2020 6:11:44 PM
Motor Oil Range Organics (MRO)	ND	47	mg/Kg	1	9/1/2020 6:11:44 PM
Surr: DNOP	100	30.4-154	%Rec	1	9/1/2020 6:11:44 PM
EPA METHOD 8015D: GASOLINE RANGE					Analyst: NSB
Gasoline Range Organics (GRO)	ND	4.2	mg/Kg	1	9/1/2020 11:59:49 AM
Surr: BFB	98.0	75.3-105	%Rec	1	9/1/2020 11:59:49 AM
EPA METHOD 8021B: VOLATILES					Analyst: NSB
Benzene	ND	0.021	mg/Kg	1	9/1/2020 11:59:49 AM
Toluene	ND	0.042	mg/Kg	1	9/1/2020 11:59:49 AM
Ethylbenzene	ND	0.042	mg/Kg	1	9/1/2020 11:59:49 AM
Xylenes, Total	ND	0.084	mg/Kg	1	9/1/2020 11:59:49 AM
Surr: 4-Bromofluorobenzene	102	80-120	%Rec	1	9/1/2020 11:59:49 AM
EPA METHOD 300.0: ANIONS					Analyst: CJS
Chloride	ND	59	mg/Kg	20	9/1/2020 7:55:13 PM

Refer to the QC Summary report and sample login checklist for flagged QC data and preservation information.

Qualifiers:

- Value exceeds Maximum Contaminant Level.
- D Sample Diluted Due to Matrix
- H Holding times for preparation or analysis exceeded
- ND Not Detected at the Reporting Limit
- PQL Practical Quanitative Limit
- S % Recovery outside of range due to dilution or matrix

- B Analyte detected in the associated Method Blank
- E Value above quantitation range
- J Analyte detected below quantitation limits
- P Sample pH Not In Range
- RL Reporting Limit

Page 2 of 44

Date Reported: 9/9/2020

Hall Environmental Analysis Laboratory, Inc.

CLIENT: LTE Client Sample ID: Wash FS03

 Project:
 Chaco 2308 03L 405H
 Collection Date: 8/31/2020 10:08:00 AM

 Lab ID:
 2009004-003
 Matrix: MEOH (SOIL)
 Received Date: 9/1/2020 8:00:00 AM

Result **RL Qual Units** DF **Date Analyzed** Analyses **EPA METHOD 8015M/D: DIESEL RANGE ORGANICS** Analyst: BRM Diesel Range Organics (DRO) ND 9.9 mg/Kg 1 9/1/2020 6:36:17 PM Motor Oil Range Organics (MRO) ND 49 mg/Kg 1 9/1/2020 6:36:17 PM Surr: DNOP 93.4 30.4-154 %Rec 1 9/1/2020 6:36:17 PM **EPA METHOD 8015D: GASOLINE RANGE** Analyst: NSB Gasoline Range Organics (GRO) ND 9/1/2020 12:23:28 PM 5.1 mg/Kg 1 Surr: BFB 98.9 75.3-105 %Rec 1 9/1/2020 12:23:28 PM **EPA METHOD 8021B: VOLATILES** Analyst: NSB Benzene ND 0.025 mg/Kg 9/1/2020 12:23:28 PM 1 Toluene ND 0.051 mg/Kg 1 9/1/2020 12:23:28 PM Ethylbenzene ND 0.051 mg/Kg 1 9/1/2020 12:23:28 PM Xylenes, Total ND 0.10 mg/Kg 1 9/1/2020 12:23:28 PM Surr: 4-Bromofluorobenzene 102 80-120 %Rec 1 9/1/2020 12:23:28 PM Analyst: CJS **EPA METHOD 300.0: ANIONS** Chloride ND 59 9/1/2020 8:07:37 PM ma/Ka 20

Refer to the QC Summary report and sample login checklist for flagged QC data and preservation information.

Qualifiers:

- Value exceeds Maximum Contaminant Level.
- D Sample Diluted Due to Matrix
- H Holding times for preparation or analysis exceeded
- ND Not Detected at the Reporting Limit
- PQL Practical Quanitative Limit
- S % Recovery outside of range due to dilution or matrix

- B Analyte detected in the associated Method Blank
- E Value above quantitation range
- J Analyte detected below quantitation limits
- P Sample pH Not In Range
- RL Reporting Limit

Page 3 of 44

Date Reported: 9/9/2020

Hall Environmental Analysis Laboratory, Inc.

CLIENT: LTE Client Sample ID: Wash FS04

Project: Chaco 2308 03L 405H **Collection Date:** 8/31/2020 10:10:00 AM

Lab ID: 2009004-004 **Matrix:** MEOH (SOIL) **Received Date:** 9/1/2020 8:00:00 AM

Analyses	Result	RL Qu	al Units	DF	Date Analyzed
EPA METHOD 8015M/D: DIESEL RANGE ORG	ANICS				Analyst: BRM
Diesel Range Organics (DRO)	ND	9.6	mg/Kg	1	9/1/2020 7:00:39 PM
Motor Oil Range Organics (MRO)	ND	48	mg/Kg	1	9/1/2020 7:00:39 PM
Surr: DNOP	94.7	30.4-154	%Rec	1	9/1/2020 7:00:39 PM
EPA METHOD 8015D: GASOLINE RANGE					Analyst: NSB
Gasoline Range Organics (GRO)	ND	5.1	mg/Kg	1	9/1/2020 12:47:02 PM
Surr: BFB	97.9	75.3-105	%Rec	1	9/1/2020 12:47:02 PM
EPA METHOD 8021B: VOLATILES					Analyst: NSB
Benzene	ND	0.026	mg/Kg	1	9/1/2020 12:47:02 PM
Toluene	ND	0.051	mg/Kg	1	9/1/2020 12:47:02 PM
Ethylbenzene	ND	0.051	mg/Kg	1	9/1/2020 12:47:02 PM
Xylenes, Total	ND	0.10	mg/Kg	1	9/1/2020 12:47:02 PM
Surr: 4-Bromofluorobenzene	101	80-120	%Rec	1	9/1/2020 12:47:02 PM
EPA METHOD 300.0: ANIONS					Analyst: CJS
Chloride	ND	60	mg/Kg	20	9/1/2020 8:20:02 PM

Refer to the QC Summary report and sample login checklist for flagged QC data and preservation information.

Qualifiers:

- Value exceeds Maximum Contaminant Level.
- D Sample Diluted Due to Matrix
- H Holding times for preparation or analysis exceeded
- ND Not Detected at the Reporting Limit
- PQL Practical Quanitative Limit
- S % Recovery outside of range due to dilution or matrix

- B Analyte detected in the associated Method Blank
- E Value above quantitation range
- J Analyte detected below quantitation limits
- P Sample pH Not In Range
- RL Reporting Limit

Page 4 of 44

Date Reported: 9/9/2020

Hall Environmental Analysis Laboratory, Inc.

CLIENT: LTE Client Sample ID: Wash FS05

 Project:
 Chaco 2308 03L 405H
 Collection Date: 8/31/2020 10:15:00 AM

 Lab ID:
 2009004-005
 Matrix: MEOH (SOIL)
 Received Date: 9/1/2020 8:00:00 AM

Analyses	Result	RL Qu	al Units	DF	Date Analyzed
EPA METHOD 8015M/D: DIESEL RANGE OR	GANICS				Analyst: BRM
Diesel Range Organics (DRO)	ND	9.4	mg/Kg	1	9/1/2020 7:25:08 PM
Motor Oil Range Organics (MRO)	ND	47	mg/Kg	1	9/1/2020 7:25:08 PM
Surr: DNOP	96.1	30.4-154	%Rec	1	9/1/2020 7:25:08 PM
EPA METHOD 8015D: GASOLINE RANGE					Analyst: NSB
Gasoline Range Organics (GRO)	ND	5.4	mg/Kg	1	9/1/2020 1:10:36 PM
Surr: BFB	96.5	75.3-105	%Rec	1	9/1/2020 1:10:36 PM
EPA METHOD 8021B: VOLATILES					Analyst: NSB
Benzene	ND	0.027	mg/Kg	1	9/1/2020 1:10:36 PM
Toluene	ND	0.054	mg/Kg	1	9/1/2020 1:10:36 PM
Ethylbenzene	ND	0.054	mg/Kg	1	9/1/2020 1:10:36 PM
Xylenes, Total	ND	0.11	mg/Kg	1	9/1/2020 1:10:36 PM
Surr: 4-Bromofluorobenzene	100	80-120	%Rec	1	9/1/2020 1:10:36 PM
EPA METHOD 300.0: ANIONS					Analyst: CJS
Chloride	ND	59	mg/Kg	20	9/1/2020 8:32:27 PM

Refer to the QC Summary report and sample login checklist for flagged QC data and preservation information.

Qualifiers:

- Value exceeds Maximum Contaminant Level.
- D Sample Diluted Due to Matrix
- H Holding times for preparation or analysis exceeded
- ND Not Detected at the Reporting Limit
- PQL Practical Quanitative Limit
- S % Recovery outside of range due to dilution or matrix

- B Analyte detected in the associated Method Blank
- E Value above quantitation range
- J Analyte detected below quantitation limits
- P Sample pH Not In Range
- RL Reporting Limit

Page 5 of 44

Date Reported: 9/9/2020

Hall Environmental Analysis Laboratory, Inc.

CLIENT: LTE Client Sample ID: Wash FS06

 Project:
 Chaco 2308 03L 405H
 Collection Date: 8/31/2020 10:19:00 AM

 Lab ID:
 2009004-006
 Matrix: MEOH (SOIL)
 Received Date: 9/1/2020 8:00:00 AM

Analyses	Result	RL Qu	al Units	DF	Date Analyzed
EPA METHOD 8015M/D: DIESEL RANGE ORG	ANICS				Analyst: BRM
Diesel Range Organics (DRO)	ND	9.0	mg/Kg	1	9/1/2020 7:49:26 PM
Motor Oil Range Organics (MRO)	ND	45	mg/Kg	1	9/1/2020 7:49:26 PM
Surr: DNOP	90.9	30.4-154	%Rec	1	9/1/2020 7:49:26 PM
EPA METHOD 8015D: GASOLINE RANGE					Analyst: NSB
Gasoline Range Organics (GRO)	ND	3.7	mg/Kg	1	9/1/2020 1:34:07 PM
Surr: BFB	94.8	75.3-105	%Rec	1	9/1/2020 1:34:07 PM
EPA METHOD 8021B: VOLATILES					Analyst: NSB
Benzene	ND	0.019	mg/Kg	1	9/1/2020 1:34:07 PM
Toluene	ND	0.037	mg/Kg	1	9/1/2020 1:34:07 PM
Ethylbenzene	ND	0.037	mg/Kg	1	9/1/2020 1:34:07 PM
Xylenes, Total	ND	0.074	mg/Kg	1	9/1/2020 1:34:07 PM
Surr: 4-Bromofluorobenzene	98.3	80-120	%Rec	1	9/1/2020 1:34:07 PM
EPA METHOD 300.0: ANIONS					Analyst: CJS
Chloride	ND	60	mg/Kg	20	9/1/2020 8:44:51 PM

Refer to the QC Summary report and sample login checklist for flagged QC data and preservation information.

Qualifiers:

- Value exceeds Maximum Contaminant Level.
- D Sample Diluted Due to Matrix
- H Holding times for preparation or analysis exceeded
- ND Not Detected at the Reporting Limit
- PQL Practical Quanitative Limit
- S % Recovery outside of range due to dilution or matrix

- B Analyte detected in the associated Method Blank
- E Value above quantitation range
- J Analyte detected below quantitation limits
- P Sample pH Not In Range
- RL Reporting Limit

Page 6 of 44

Date Reported: 9/9/2020

Hall Environmental Analysis Laboratory, Inc.

CLIENT: LTE Client Sample ID: Wash FS07

 Project:
 Chaco 2308 03L 405H
 Collection Date: 8/31/2020 10:21:00 AM

 Lab ID:
 2009004-007
 Matrix: MEOH (SOIL)
 Received Date: 9/1/2020 8:00:00 AM

Result **RL Qual Units** DF **Date Analyzed** Analyses **EPA METHOD 8015M/D: DIESEL RANGE ORGANICS** Analyst: BRM Diesel Range Organics (DRO) ND 9.7 mg/Kg 1 9/1/2020 8:13:53 PM Motor Oil Range Organics (MRO) ND 49 mg/Kg 1 9/1/2020 8:13:53 PM Surr: DNOP 90.0 30.4-154 %Rec 1 9/1/2020 8:13:53 PM **EPA METHOD 8015D: GASOLINE RANGE** Analyst: NSB Gasoline Range Organics (GRO) ND 9/1/2020 1:57:37 PM 4.2 mg/Kg 1 Surr: BFB 97.9 75.3-105 %Rec 1 9/1/2020 1:57:37 PM **EPA METHOD 8021B: VOLATILES** Analyst: NSB Benzene ND 0.021 mg/Kg 9/1/2020 1:57:37 PM 1 Toluene ND 0.042 mg/Kg 1 9/1/2020 1:57:37 PM Ethylbenzene ND 0.042 mg/Kg 1 9/1/2020 1:57:37 PM Xylenes, Total ND 0.085 mg/Kg 1 9/1/2020 1:57:37 PM Surr: 4-Bromofluorobenzene 101 80-120 %Rec 1 9/1/2020 1:57:37 PM **EPA METHOD 300.0: ANIONS** Analyst: CJS Chloride ND 60 9/1/2020 8:57:16 PM ma/Ka 20

Refer to the QC Summary report and sample login checklist for flagged QC data and preservation information.

Qualifiers:

- Value exceeds Maximum Contaminant Level.
- D Sample Diluted Due to Matrix
- H Holding times for preparation or analysis exceeded
- ND Not Detected at the Reporting Limit
- PQL Practical Quanitative Limit
- S % Recovery outside of range due to dilution or matrix

- B Analyte detected in the associated Method Blank
- E Value above quantitation range
- J Analyte detected below quantitation limits
- P Sample pH Not In Range
- RL Reporting Limit

Page 7 of 44

Date Reported: 9/9/2020

Hall Environmental Analysis Laboratory, Inc.

CLIENT: LTE Client Sample ID: Wash FS08

Project: Chaco 2308 03L 405H **Collection Date:** 8/31/2020 10:25:00 AM

Lab ID: 2009004-008 **Matrix:** MEOH (SOIL) **Received Date:** 9/1/2020 8:00:00 AM

Analyses	Result	RL Qu	al Units	DF	Date Analyzed
EPA METHOD 8015M/D: DIESEL RANGE ORG	GANICS				Analyst: BRM
Diesel Range Organics (DRO)	ND	9.4	mg/Kg	1	9/1/2020 8:38:16 PM
Motor Oil Range Organics (MRO)	ND	47	mg/Kg	1	9/1/2020 8:38:16 PM
Surr: DNOP	89.3	30.4-154	%Rec	1	9/1/2020 8:38:16 PM
EPA METHOD 8015D: GASOLINE RANGE					Analyst: NSB
Gasoline Range Organics (GRO)	ND	4.4	mg/Kg	1	9/1/2020 2:21:18 PM
Surr: BFB	98.0	75.3-105	%Rec	1	9/1/2020 2:21:18 PM
EPA METHOD 8021B: VOLATILES					Analyst: NSB
Benzene	ND	0.022	mg/Kg	1	9/1/2020 2:21:18 PM
Toluene	ND	0.044	mg/Kg	1	9/1/2020 2:21:18 PM
Ethylbenzene	ND	0.044	mg/Kg	1	9/1/2020 2:21:18 PM
Xylenes, Total	ND	0.089	mg/Kg	1	9/1/2020 2:21:18 PM
Surr: 4-Bromofluorobenzene	101	80-120	%Rec	1	9/1/2020 2:21:18 PM
EPA METHOD 300.0: ANIONS					Analyst: CJS
Chloride	ND	60	mg/Kg	20	9/1/2020 9:09:40 PM

Refer to the QC Summary report and sample login checklist for flagged QC data and preservation information.

Qualifiers:

- Value exceeds Maximum Contaminant Level.
- D Sample Diluted Due to Matrix
- H Holding times for preparation or analysis exceeded
- ND Not Detected at the Reporting Limit
- PQL Practical Quanitative Limit
- S % Recovery outside of range due to dilution or matrix

- B Analyte detected in the associated Method Blank
- E Value above quantitation range
- J Analyte detected below quantitation limits
- P Sample pH Not In Range
- RL Reporting Limit

Page 8 of 44

Date Reported: 9/9/2020

Hall Environmental Analysis Laboratory, Inc.

CLIENT: LTE Client Sample ID: Wash FS09

 Project:
 Chaco 2308 03L 405H
 Collection Date: 8/31/2020 10:30:00 AM

 Lab ID:
 2009004-009
 Matrix: MEOH (SOIL)
 Received Date: 9/1/2020 8:00:00 AM

Analyses	Result	RL Qu	al Units	DF	Date Analyzed
EPA METHOD 8015M/D: DIESEL RANGE ORG	ANICS				Analyst: BRM
Diesel Range Organics (DRO)	ND	9.2	mg/Kg	1	9/1/2020 9:02:39 PM
Motor Oil Range Organics (MRO)	ND	46	mg/Kg	1	9/1/2020 9:02:39 PM
Surr: DNOP	91.5	30.4-154	%Rec	1	9/1/2020 9:02:39 PM
EPA METHOD 8015D: GASOLINE RANGE					Analyst: NSB
Gasoline Range Organics (GRO)	ND	4.0	mg/Kg	1	9/1/2020 2:44:52 PM
Surr: BFB	93.5	75.3-105	%Rec	1	9/1/2020 2:44:52 PM
EPA METHOD 8021B: VOLATILES					Analyst: NSB
Benzene	ND	0.020	mg/Kg	1	9/1/2020 2:44:52 PM
Toluene	ND	0.040	mg/Kg	1	9/1/2020 2:44:52 PM
Ethylbenzene	ND	0.040	mg/Kg	1	9/1/2020 2:44:52 PM
Xylenes, Total	ND	0.081	mg/Kg	1	9/1/2020 2:44:52 PM
Surr: 4-Bromofluorobenzene	96.7	80-120	%Rec	1	9/1/2020 2:44:52 PM
EPA METHOD 300.0: ANIONS					Analyst: CJS
Chloride	ND	60	mg/Kg	20	9/1/2020 9:22:04 PM

Refer to the QC Summary report and sample login checklist for flagged QC data and preservation information.

Qualifiers:

- Value exceeds Maximum Contaminant Level.
- D Sample Diluted Due to Matrix
- H Holding times for preparation or analysis exceeded
- ND Not Detected at the Reporting Limit
- PQL Practical Quanitative Limit
- S % Recovery outside of range due to dilution or matrix

- B Analyte detected in the associated Method Blank
- E Value above quantitation range
- J Analyte detected below quantitation limits
- P Sample pH Not In Range
- RL Reporting Limit

Page 9 of 44

CLIENT: LTE

Analytical ReportLab Order **2009004**

Date Reported: 9/9/2020

Hall Environmental Analysis Laboratory, Inc.

Client Sample ID: Wash FS10

Project: Chaco 2308 03L 405H **Collection Date:** 8/31/2020 10:38:00 AM

Lab ID: 2009004-010 **Matrix:** MEOH (SOIL) **Received Date:** 9/1/2020 8:00:00 AM

Analyses	Result	RL Qu	ial Units	DF	Date Analyzed
EPA METHOD 8015M/D: DIESEL RANGE OR	GANICS				Analyst: BRM
Diesel Range Organics (DRO)	ND	9.4	mg/Kg	1	9/1/2020 9:27:14 PM
Motor Oil Range Organics (MRO)	ND	47	mg/Kg	1	9/1/2020 9:27:14 PM
Surr: DNOP	89.9	30.4-154	%Rec	1	9/1/2020 9:27:14 PM
EPA METHOD 8015D: GASOLINE RANGE					Analyst: NSB
Gasoline Range Organics (GRO)	ND	4.9	mg/Kg	1	9/1/2020 3:55:22 PM
Surr: BFB	97.3	75.3-105	%Rec	1	9/1/2020 3:55:22 PM
EPA METHOD 8021B: VOLATILES					Analyst: NSB
Benzene	ND	0.025	mg/Kg	1	9/1/2020 3:55:22 PM
Toluene	ND	0.049	mg/Kg	1	9/1/2020 3:55:22 PM
Ethylbenzene	ND	0.049	mg/Kg	1	9/1/2020 3:55:22 PM
Xylenes, Total	ND	0.098	mg/Kg	1	9/1/2020 3:55:22 PM
Surr: 4-Bromofluorobenzene	100	80-120	%Rec	1	9/1/2020 3:55:22 PM
EPA METHOD 300.0: ANIONS					Analyst: CJS
Chloride	ND	60	mg/Kg	20	9/1/2020 9:59:17 PM

Refer to the QC Summary report and sample login checklist for flagged QC data and preservation information.

Qualifiers:

- Value exceeds Maximum Contaminant Level.
- D Sample Diluted Due to Matrix
- H Holding times for preparation or analysis exceeded
- ND Not Detected at the Reporting Limit
- PQL Practical Quanitative Limit
- S % Recovery outside of range due to dilution or matrix

- B Analyte detected in the associated Method Blank
- E Value above quantitation range
- J Analyte detected below quantitation limits
- P Sample pH Not In Range
- RL Reporting Limit

Page 10 of 44

CLIENT: LTE

Analytical Report Lab Order **2009004**

Date Reported: 9/9/2020

Hall Environmental Analysis Laboratory, Inc.

Client Sample ID: Wash FS11

Project: Chaco 2308 03L 405H **Collection Date:** 8/31/2020 10:42:00 AM

Lab ID: 2009004-011 **Matrix:** MEOH (SOIL) **Received Date:** 9/1/2020 8:00:00 AM

Analyses	Result	RL Qu	ual Units	DF	Date Analyzed
EPA METHOD 8015M/D: DIESEL RANGE ORG	GANICS				Analyst: BRM
Diesel Range Organics (DRO)	ND	9.3	mg/Kg	1	9/1/2020 9:51:38 PM
Motor Oil Range Organics (MRO)	ND	46	mg/Kg	1	9/1/2020 9:51:38 PM
Surr: DNOP	91.4	30.4-154	%Rec	1	9/1/2020 9:51:38 PM
EPA METHOD 8015D: GASOLINE RANGE					Analyst: NSB
Gasoline Range Organics (GRO)	ND	4.6	mg/Kg	1	9/1/2020 4:18:52 PM
Surr: BFB	95.9	75.3-105	%Rec	1	9/1/2020 4:18:52 PM
EPA METHOD 8021B: VOLATILES					Analyst: NSB
Benzene	ND	0.023	mg/Kg	1	9/1/2020 4:18:52 PM
Toluene	ND	0.046	mg/Kg	1	9/1/2020 4:18:52 PM
Ethylbenzene	ND	0.046	mg/Kg	1	9/1/2020 4:18:52 PM
Xylenes, Total	ND	0.093	mg/Kg	1	9/1/2020 4:18:52 PM
Surr: 4-Bromofluorobenzene	99.1	80-120	%Rec	1	9/1/2020 4:18:52 PM
EPA METHOD 300.0: ANIONS					Analyst: CJS
Chloride	ND	59	mg/Kg	20	9/1/2020 10:11:41 PM

Refer to the QC Summary report and sample login checklist for flagged QC data and preservation information.

Qualifiers:

Value exceeds Maximum Contaminant Level.

D Sample Diluted Due to Matrix

H Holding times for preparation or analysis exceeded

ND Not Detected at the Reporting Limit

PQL Practical Quanitative Limit

S % Recovery outside of range due to dilution or matrix

B Analyte detected in the associated Method Blank

E Value above quantitation range

J Analyte detected below quantitation limits

P Sample pH Not In Range

RL Reporting Limit

Page 11 of 44

Date Reported: 9/9/2020

Hall Environmental Analysis Laboratory, Inc.

CLIENT: LTE Client Sample ID: Wash FS12

 Project:
 Chaco 2308 03L 405H
 Collection Date: 8/31/2020 10:46:00 AM

 Lab ID:
 2009004-012
 Matrix: MEOH (SOIL)
 Received Date: 9/1/2020 8:00:00 AM

Result **RL Qual Units** DF **Date Analyzed** Analyses **EPA METHOD 8015M/D: DIESEL RANGE ORGANICS** Analyst: BRM Diesel Range Organics (DRO) ND 9.7 mg/Kg 1 9/1/2020 10:16:02 PM Motor Oil Range Organics (MRO) ND 48 mg/Kg 1 9/1/2020 10:16:02 PM Surr: DNOP 93.6 30.4-154 %Rec 1 9/1/2020 10:16:02 PM **EPA METHOD 8015D: GASOLINE RANGE** Analyst: NSB Gasoline Range Organics (GRO) ND 9/1/2020 4:42:21 PM 4.2 mg/Kg 1 Surr: BFB 99.0 75.3-105 %Rec 1 9/1/2020 4:42:21 PM **EPA METHOD 8021B: VOLATILES** Analyst: NSB Benzene ND 0.021 mg/Kg 9/1/2020 4:42:21 PM 1 Toluene ND 0.042 mg/Kg 1 9/1/2020 4:42:21 PM Ethylbenzene ND 0.042 mg/Kg 1 9/1/2020 4:42:21 PM Xylenes, Total ND 0.084 mg/Kg 1 9/1/2020 4:42:21 PM Surr: 4-Bromofluorobenzene 102 80-120 %Rec 1 9/1/2020 4:42:21 PM **EPA METHOD 300.0: ANIONS** Analyst: CJS Chloride ND 61 9/1/2020 10:24:06 PM ma/Ka 20

Refer to the QC Summary report and sample login checklist for flagged QC data and preservation information.

Qualifiers:

- Value exceeds Maximum Contaminant Level.
- D Sample Diluted Due to Matrix
- H Holding times for preparation or analysis exceeded
- ND Not Detected at the Reporting Limit
- PQL Practical Quanitative Limit
- S % Recovery outside of range due to dilution or matrix

- B Analyte detected in the associated Method Blank
- E Value above quantitation range
- J Analyte detected below quantitation limits
- P Sample pH Not In Range
- RL Reporting Limit

Page 12 of 44

Date Reported: 9/9/2020

Hall Environmental Analysis Laboratory, Inc.

CLIENT: LTE Client Sample ID: Wash FS13

 Project:
 Chaco 2308 03L 405H
 Collection Date: 8/31/2020 10:50:00 AM

 Lab ID:
 2009004-013
 Matrix: MEOH (SOIL)
 Received Date: 9/1/2020 8:00:00 AM

Result **RL Qual Units** DF **Date Analyzed** Analyses **EPA METHOD 8015M/D: DIESEL RANGE ORGANICS** Analyst: BRM Diesel Range Organics (DRO) ND 9.6 mg/Kg 1 9/1/2020 10:40:27 PM Motor Oil Range Organics (MRO) ND 48 mg/Kg 1 9/1/2020 10:40:27 PM Surr: DNOP 90.4 30.4-154 %Rec 1 9/1/2020 10:40:27 PM **EPA METHOD 8015D: GASOLINE RANGE** Analyst: NSB Gasoline Range Organics (GRO) ND 9/1/2020 5:05:51 PM 3.5 mg/Kg 1 Surr: BFB 98.6 75.3-105 %Rec 1 9/1/2020 5:05:51 PM **EPA METHOD 8021B: VOLATILES** Analyst: NSB Benzene ND 0.018 mg/Kg 9/1/2020 5:05:51 PM 1 Toluene ND 0.035 mg/Kg 1 9/1/2020 5:05:51 PM Ethylbenzene ND 0.035 mg/Kg 1 9/1/2020 5:05:51 PM Xylenes, Total ND 0.071 mg/Kg 1 9/1/2020 5:05:51 PM 9/1/2020 5:05:51 PM Surr: 4-Bromofluorobenzene 100 80-120 %Rec 1 **EPA METHOD 300.0: ANIONS** Analyst: CJS Chloride ND 60 9/1/2020 10:36:30 PM ma/Ka 20

Refer to the QC Summary report and sample login checklist for flagged QC data and preservation information.

Qualifiers:

Value exceeds Maximum Contaminant Level.

D Sample Diluted Due to Matrix

H Holding times for preparation or analysis exceeded

ND Not Detected at the Reporting Limit

PQL Practical Quanitative Limit

S % Recovery outside of range due to dilution or matrix

B Analyte detected in the associated Method Blank

E Value above quantitation range

J Analyte detected below quantitation limits

P Sample pH Not In Range

RL Reporting Limit

Page 13 of 44

CLIENT: LTE

Analytical Report Lab Order 2009004

Date Reported: 9/9/2020

Hall Environmental Analysis Laboratory, Inc.

Client Sample ID: Wash FS14

Project: Chaco 2308 03L 405H **Collection Date:** 8/31/2020 10:55:00 AM

Lab ID: 2009004-014 **Matrix:** MEOH (SOIL) **Received Date:** 9/1/2020 8:00:00 AM

Analyses	Result	RL Qu	ual Units	DF	Date Analyzed
EPA METHOD 8015M/D: DIESEL RANGE ORG	GANICS				Analyst: BRM
Diesel Range Organics (DRO)	ND	9.1	mg/Kg	1	9/1/2020 11:04:47 PM
Motor Oil Range Organics (MRO)	ND	45	mg/Kg	1	9/1/2020 11:04:47 PM
Surr: DNOP	91.6	30.4-154	%Rec	1	9/1/2020 11:04:47 PM
EPA METHOD 8015D: GASOLINE RANGE					Analyst: NSB
Gasoline Range Organics (GRO)	ND	3.8	mg/Kg	1	9/1/2020 5:29:23 PM
Surr: BFB	96.8	75.3-105	%Rec	1	9/1/2020 5:29:23 PM
EPA METHOD 8021B: VOLATILES					Analyst: NSB
Benzene	ND	0.019	mg/Kg	1	9/1/2020 5:29:23 PM
Toluene	ND	0.038	mg/Kg	1	9/1/2020 5:29:23 PM
Ethylbenzene	ND	0.038	mg/Kg	1	9/1/2020 5:29:23 PM
Xylenes, Total	ND	0.075	mg/Kg	1	9/1/2020 5:29:23 PM
Surr: 4-Bromofluorobenzene	99.4	80-120	%Rec	1	9/1/2020 5:29:23 PM
EPA METHOD 300.0: ANIONS					Analyst: CJS
Chloride	ND	60	mg/Kg	20	9/1/2020 10:48:54 PM

Refer to the QC Summary report and sample login checklist for flagged QC data and preservation information.

Qualifiers:

- Value exceeds Maximum Contaminant Level.
- D Sample Diluted Due to Matrix
- H Holding times for preparation or analysis exceeded
- ND Not Detected at the Reporting Limit
- PQL Practical Quanitative Limit
- S % Recovery outside of range due to dilution or matrix

- B Analyte detected in the associated Method Blank
- E Value above quantitation range
- J Analyte detected below quantitation limits
- P Sample pH Not In Range
- RL Reporting Limit

Page 14 of 44

Date Reported: 9/9/2020

Hall Environmental Analysis Laboratory, Inc.

CLIENT: LTE Client Sample ID: Wash FS15

 Project:
 Chaco 2308 03L 405H
 Collection Date: 8/31/2020 10:57:00 AM

 Lab ID:
 2009004-015
 Matrix: MEOH (SOIL)
 Received Date: 9/1/2020 8:00:00 AM

Result **RL Qual Units** DF **Date Analyzed** Analyses **EPA METHOD 8015M/D: DIESEL RANGE ORGANICS** Analyst: BRM Diesel Range Organics (DRO) 24 9.5 mg/Kg 1 9/1/2020 11:29:09 PM ND Motor Oil Range Organics (MRO) 48 mg/Kg 1 9/1/2020 11:29:09 PM Surr: DNOP 76.2 30.4-154 %Rec 1 9/1/2020 11:29:09 PM **EPA METHOD 8015D: GASOLINE RANGE** Analyst: NSB Gasoline Range Organics (GRO) ND 9/1/2020 5:52:51 PM 5.6 mg/Kg 1 Surr: BFB 95.4 75.3-105 %Rec 1 9/1/2020 5:52:51 PM **EPA METHOD 8021B: VOLATILES** Analyst: NSB Benzene ND 0.028 mg/Kg 9/1/2020 5:52:51 PM 1 Toluene ND 0.056 mg/Kg 1 9/1/2020 5:52:51 PM Ethylbenzene ND 0.056 mg/Kg 1 9/1/2020 5:52:51 PM Xylenes, Total ND 0.11 mg/Kg 1 9/1/2020 5:52:51 PM Surr: 4-Bromofluorobenzene 98.3 80-120 %Rec 1 9/1/2020 5:52:51 PM **EPA METHOD 300.0: ANIONS** Analyst: CJS Chloride 250 60 9/1/2020 11:01:19 PM ma/Ka 20

Refer to the QC Summary report and sample login checklist for flagged QC data and preservation information.

Qualifiers:

- Value exceeds Maximum Contaminant Level.
- D Sample Diluted Due to Matrix
- H Holding times for preparation or analysis exceeded
- ND Not Detected at the Reporting Limit
- PQL Practical Quanitative Limit
- S % Recovery outside of range due to dilution or matrix

- B Analyte detected in the associated Method Blank
- E Value above quantitation range
- J Analyte detected below quantitation limits
- P Sample pH Not In Range
- RL Reporting Limit

Page 15 of 44

Date Reported: 9/9/2020

Hall Environmental Analysis Laboratory, Inc.

CLIENT: LTE Client Sample ID: Wash FS16

 Project:
 Chaco 2308 03L 405H
 Collection Date: 8/31/2020 11:00:00 AM

 Lab ID:
 2009004-016
 Matrix: MEOH (SOIL)
 Received Date: 9/1/2020 8:00:00 AM

Analyses	Result	RL Qu	al Units	DF	Date Analyzed
EPA METHOD 8015M/D: DIESEL RANGE ORG	GANICS				Analyst: BRM
Diesel Range Organics (DRO)	ND	9.8	mg/Kg	1	9/1/2020 11:53:21 PM
Motor Oil Range Organics (MRO)	ND	49	mg/Kg	1	9/1/2020 11:53:21 PM
Surr: DNOP	75.9	30.4-154	%Rec	1	9/1/2020 11:53:21 PM
EPA METHOD 8015D: GASOLINE RANGE					Analyst: NSB
Gasoline Range Organics (GRO)	ND	3.8	mg/Kg	1	9/1/2020 6:16:17 PM
Surr: BFB	97.4	75.3-105	%Rec	1	9/1/2020 6:16:17 PM
EPA METHOD 8021B: VOLATILES					Analyst: NSB
Benzene	ND	0.019	mg/Kg	1	9/1/2020 6:16:17 PM
Toluene	ND	0.038	mg/Kg	1	9/1/2020 6:16:17 PM
Ethylbenzene	ND	0.038	mg/Kg	1	9/1/2020 6:16:17 PM
Xylenes, Total	ND	0.075	mg/Kg	1	9/1/2020 6:16:17 PM
Surr: 4-Bromofluorobenzene	97.1	80-120	%Rec	1	9/1/2020 6:16:17 PM
EPA METHOD 300.0: ANIONS					Analyst: CJS
Chloride	ND	60	mg/Kg	20	9/1/2020 11:13:44 PM

Refer to the QC Summary report and sample login checklist for flagged QC data and preservation information.

Qualifiers:

- Value exceeds Maximum Contaminant Level.
- D Sample Diluted Due to Matrix
- H Holding times for preparation or analysis exceeded
- ND Not Detected at the Reporting Limit
- PQL Practical Quanitative Limit
- S % Recovery outside of range due to dilution or matrix

- B Analyte detected in the associated Method Blank
- E Value above quantitation range
- J Analyte detected below quantitation limits
- P Sample pH Not In Range
- RL Reporting Limit

Page 16 of 44

Date Reported: 9/9/2020

Hall Environmental Analysis Laboratory, Inc.

CLIENT: LTE Client Sample ID: Wash FS17

 Project:
 Chaco 2308 03L 405H
 Collection Date: 8/31/2020 11:05:00 AM

 Lab ID:
 2009004-017
 Matrix: MEOH (SOIL)
 Received Date: 9/1/2020 8:00:00 AM

Analyses	Result	RL Qu	al Units	DF	Date Analyzed
EPA METHOD 8015M/D: DIESEL RANGE ORG	ANICS				Analyst: BRM
Diesel Range Organics (DRO)	48	9.6	mg/Kg	1	9/2/2020 12:17:47 AM
Motor Oil Range Organics (MRO)	ND	48	mg/Kg	1	9/2/2020 12:17:47 AM
Surr: DNOP	87.8	30.4-154	%Rec	1	9/2/2020 12:17:47 AM
EPA METHOD 8015D: GASOLINE RANGE					Analyst: NSB
Gasoline Range Organics (GRO)	ND	3.6	mg/Kg	1	9/1/2020 6:39:44 PM
Surr: BFB	96.9	75.3-105	%Rec	1	9/1/2020 6:39:44 PM
EPA METHOD 8021B: VOLATILES					Analyst: NSB
Benzene	ND	0.018	mg/Kg	1	9/1/2020 6:39:44 PM
Toluene	ND	0.036	mg/Kg	1	9/1/2020 6:39:44 PM
Ethylbenzene	ND	0.036	mg/Kg	1	9/1/2020 6:39:44 PM
Xylenes, Total	ND	0.072	mg/Kg	1	9/1/2020 6:39:44 PM
Surr: 4-Bromofluorobenzene	99.9	80-120	%Rec	1	9/1/2020 6:39:44 PM
EPA METHOD 300.0: ANIONS					Analyst: CJS
Chloride	150	60	mg/Kg	20	9/1/2020 11:26:09 PM

Refer to the QC Summary report and sample login checklist for flagged QC data and preservation information.

Qualifiers:

- Value exceeds Maximum Contaminant Level.
- D Sample Diluted Due to Matrix
- H Holding times for preparation or analysis exceeded
- ND Not Detected at the Reporting Limit
- PQL Practical Quanitative Limit
- S % Recovery outside of range due to dilution or matrix

- B Analyte detected in the associated Method Blank
- E Value above quantitation range
- J Analyte detected below quantitation limits
- P Sample pH Not In Range
- RL Reporting Limit

Page 17 of 44

CLIENT: LTE

Analytical ReportLab Order **2009004**

Date Reported: 9/9/2020

Hall Environmental Analysis Laboratory, Inc.

Client Sample ID: Wash SW01

Project: Chaco 2308 03L 405H **Collection Date:** 8/31/2020 11:20:00 AM

Lab ID: 2009004-018 **Matrix:** MEOH (SOIL) **Received Date:** 9/1/2020 8:00:00 AM

Analyses	Result	RL Qu	al Units	DF	Date Analyzed
EPA METHOD 8015M/D: DIESEL RANGE ORG	ANICS				Analyst: BRM
Diesel Range Organics (DRO)	ND	9.5	mg/Kg	1	9/2/2020 1:06:23 AM
Motor Oil Range Organics (MRO)	ND	47	mg/Kg	1	9/2/2020 1:06:23 AM
Surr: DNOP	70.3	30.4-154	%Rec	1	9/2/2020 1:06:23 AM
EPA METHOD 8015D: GASOLINE RANGE					Analyst: NSB
Gasoline Range Organics (GRO)	ND	5.2	mg/Kg	1	9/1/2020 7:03:08 PM
Surr: BFB	97.5	75.3-105	%Rec	1	9/1/2020 7:03:08 PM
EPA METHOD 8021B: VOLATILES					Analyst: NSB
Benzene	ND	0.026	mg/Kg	1	9/1/2020 7:03:08 PM
Toluene	ND	0.052	mg/Kg	1	9/1/2020 7:03:08 PM
Ethylbenzene	ND	0.052	mg/Kg	1	9/1/2020 7:03:08 PM
Xylenes, Total	ND	0.10	mg/Kg	1	9/1/2020 7:03:08 PM
Surr: 4-Bromofluorobenzene	99.0	80-120	%Rec	1	9/1/2020 7:03:08 PM
EPA METHOD 300.0: ANIONS					Analyst: CJS
Chloride	ND	60	mg/Kg	20	9/1/2020 11:38:34 PM

Refer to the QC Summary report and sample login checklist for flagged QC data and preservation information.

Qualifiers:

- Value exceeds Maximum Contaminant Level.
- D Sample Diluted Due to Matrix
- H Holding times for preparation or analysis exceeded
- ND Not Detected at the Reporting Limit
- PQL Practical Quanitative Limit
- S % Recovery outside of range due to dilution or matrix

- B Analyte detected in the associated Method Blank
- E Value above quantitation range
- J Analyte detected below quantitation limits
- P Sample pH Not In Range
- RL Reporting Limit

Page 18 of 44

Date Reported: 9/9/2020

Hall Environmental Analysis Laboratory, Inc.

CLIENT: LTE Client Sample ID: Wash SW02

 Project:
 Chaco 2308 03L 405H
 Collection Date: 8/31/2020 11:24:00 AM

 Lab ID:
 2009004-019
 Matrix: MEOH (SOIL)
 Received Date: 9/1/2020 8:00:00 AM

Analyses	Result	RL Qu	al Units	DF	Date Analyzed
EPA METHOD 8015M/D: DIESEL RANGE OI	RGANICS				Analyst: BRM
Diesel Range Organics (DRO)	ND	9.9	mg/Kg	1	9/2/2020 1:30:34 AM
Motor Oil Range Organics (MRO)	ND	50	mg/Kg	1	9/2/2020 1:30:34 AM
Surr: DNOP	79.0	30.4-154	%Rec	1	9/2/2020 1:30:34 AM
EPA METHOD 8015D: GASOLINE RANGE					Analyst: NSB
Gasoline Range Organics (GRO)	ND	4.1	mg/Kg	1	9/1/2020 7:26:29 PM
Surr: BFB	94.9	75.3-105	%Rec	1	9/1/2020 7:26:29 PM
EPA METHOD 8021B: VOLATILES					Analyst: NSB
Benzene	ND	0.020	mg/Kg	1	9/1/2020 7:26:29 PM
Toluene	ND	0.041	mg/Kg	1	9/1/2020 7:26:29 PM
Ethylbenzene	ND	0.041	mg/Kg	1	9/1/2020 7:26:29 PM
Xylenes, Total	ND	0.081	mg/Kg	1	9/1/2020 7:26:29 PM
Surr: 4-Bromofluorobenzene	98.3	80-120	%Rec	1	9/1/2020 7:26:29 PM
EPA METHOD 300.0: ANIONS					Analyst: CJS
Chloride	ND	60	mg/Kg	20	9/1/2020 11:50:58 PM

Refer to the QC Summary report and sample login checklist for flagged QC data and preservation information.

Qualifiers:

- Value exceeds Maximum Contaminant Level.
- D Sample Diluted Due to Matrix
- H Holding times for preparation or analysis exceeded
- ND Not Detected at the Reporting Limit
- PQL Practical Quanitative Limit
- S % Recovery outside of range due to dilution or matrix

- B Analyte detected in the associated Method Blank
- E Value above quantitation range
- J Analyte detected below quantitation limits
- P Sample pH Not In Range
- RL Reporting Limit

Page 19 of 44

Date Reported: 9/9/2020

Hall Environmental Analysis Laboratory, Inc.

CLIENT: LTE Client Sample ID: Wash SW03

 Project:
 Chaco 2308 03L 405H
 Collection Date: 8/31/2020 11:29:00 AM

 Lab ID:
 2009004-020
 Matrix: MEOH (SOIL)
 Received Date: 9/1/2020 8:00:00 AM

Result **RL Qual Units** DF **Date Analyzed** Analyses **EPA METHOD 8015M/D: DIESEL RANGE ORGANICS** Analyst: BRM Diesel Range Organics (DRO) ND 9.1 mg/Kg 1 9/2/2020 1:55:09 AM Motor Oil Range Organics (MRO) ND 46 mg/Kg 1 9/2/2020 1:55:09 AM Surr: DNOP 68.9 30.4-154 %Rec 1 9/2/2020 1:55:09 AM **EPA METHOD 300.0: ANIONS** Analyst: CJS Chloride ND 9/2/2020 12:28:12 AM 59 mg/Kg 20 **EPA METHOD 8260B: VOLATILES SHORT LIST** Analyst: RAA ND 0.023 mg/Kg 9/1/2020 4:09:03 PM 1 Toluene ND 0.047 mg/Kg 9/1/2020 4:09:03 PM 1 Ethylbenzene ND 0.047 mg/Kg 1 9/1/2020 4:09:03 PM Xylenes, Total ND 0.094 mg/Kg 1 9/1/2020 4:09:03 PM Surr: 1.2-Dichloroethane-d4 96.9 70-130 %Rec 1 9/1/2020 4:09:03 PM Surr: 4-Bromofluorobenzene 95.3 70-130 %Rec 1 9/1/2020 4:09:03 PM Surr: Dibromofluoromethane 94.9 70-130 %Rec 1 9/1/2020 4:09:03 PM Surr: Toluene-d8 102 70-130 %Rec 1 9/1/2020 4:09:03 PM **EPA METHOD 8015D MOD: GASOLINE RANGE** Analyst: RAA Gasoline Range Organics (GRO) ND mg/Kg 9/1/2020 4:09:03 PM 47 1 Surr: BFB 93.7 70-130 %Rec 1 9/1/2020 4:09:03 PM

Refer to the QC Summary report and sample login checklist for flagged QC data and preservation information.

Qualifiers:

- Value exceeds Maximum Contaminant Level.
- D Sample Diluted Due to Matrix
- H Holding times for preparation or analysis exceeded
- ND Not Detected at the Reporting Limit
- PQL Practical Quanitative Limit
- S % Recovery outside of range due to dilution or matrix

- B Analyte detected in the associated Method Blank
- E Value above quantitation range
- J Analyte detected below quantitation limits
- P Sample pH Not In Range
- RL Reporting Limit

Page 20 of 44

Date Reported: 9/9/2020

Hall Environmental Analysis Laboratory, Inc.

CLIENT: LTE Client Sample ID: Wash SW04

 Project:
 Chaco 2308 03L 405H
 Collection Date: 8/31/2020 11:32:00 AM

 Lab ID:
 2009004-021
 Matrix: MEOH (SOIL)
 Received Date: 9/1/2020 8:00:00 AM

Analyses	Result	RL Qu	al Units	DF	Date Analyzed
EPA METHOD 8015M/D: DIESEL RANGE ORGA	NICS				Analyst: BRM
Diesel Range Organics (DRO)	33	9.6	mg/Kg	1	9/2/2020 3:07:50 AM
Motor Oil Range Organics (MRO)	ND	48	mg/Kg	1	9/2/2020 3:07:50 AM
Surr: DNOP	50.8	30.4-154	%Rec	1	9/2/2020 3:07:50 AM
EPA METHOD 300.0: ANIONS					Analyst: CJS
Chloride	ND	60	mg/Kg	20	9/2/2020 1:30:14 AM
EPA METHOD 8260B: VOLATILES SHORT LIST	•				Analyst: RAA
Benzene	ND	0.027	mg/Kg	1	9/1/2020 5:37:42 PM
Toluene	ND	0.054	mg/Kg	1	9/1/2020 5:37:42 PM
Ethylbenzene	ND	0.054	mg/Kg	1	9/1/2020 5:37:42 PM
Xylenes, Total	ND	0.11	mg/Kg	1	9/1/2020 5:37:42 PM
Surr: 1,2-Dichloroethane-d4	98.6	70-130	%Rec	1	9/1/2020 5:37:42 PM
Surr: 4-Bromofluorobenzene	96.2	70-130	%Rec	1	9/1/2020 5:37:42 PM
Surr: Dibromofluoromethane	96.1	70-130	%Rec	1	9/1/2020 5:37:42 PM
Surr: Toluene-d8	103	70-130	%Rec	1	9/1/2020 5:37:42 PM
EPA METHOD 8015D MOD: GASOLINE RANGE					Analyst: RAA
Gasoline Range Organics (GRO)	ND	5.4	mg/Kg	1	9/1/2020 5:37:42 PM
Surr: BFB	96.5	70-130	%Rec	1	9/1/2020 5:37:42 PM

Refer to the QC Summary report and sample login checklist for flagged QC data and preservation information.

Qualifiers:

- Value exceeds Maximum Contaminant Level.
- D Sample Diluted Due to Matrix
- H Holding times for preparation or analysis exceeded
- ND Not Detected at the Reporting Limit
- PQL Practical Quanitative Limit
- S % Recovery outside of range due to dilution or matrix

- B Analyte detected in the associated Method Blank
- E Value above quantitation range
- J Analyte detected below quantitation limits
- P Sample pH Not In Range
- RL Reporting Limit

Page 21 of 44

Date Reported: 9/9/2020

Hall Environmental Analysis Laboratory, Inc.

CLIENT: LTE Client Sample ID: Wash SW05

 Project:
 Chaco 2308 03L 405H
 Collection Date: 8/31/2020 11:35:00 AM

 Lab ID:
 2009004-022
 Matrix: MEOH (SOIL)
 Received Date: 9/1/2020 8:00:00 AM

Analyses	Result	RL Qua	al Units	DF	Date Analyzed
EPA METHOD 8015M/D: DIESEL RANGE ORGA	NICS				Analyst: BRM
Diesel Range Organics (DRO)	ND	9.3	mg/Kg	1	9/2/2020 4:20:36 AM
Motor Oil Range Organics (MRO)	ND	47	mg/Kg	1	9/2/2020 4:20:36 AM
Surr: DNOP	58.4	30.4-154	%Rec	1	9/2/2020 4:20:36 AM
EPA METHOD 300.0: ANIONS					Analyst: CJS
Chloride	ND	60	mg/Kg	20	9/2/2020 2:07:28 AM
EPA METHOD 8260B: VOLATILES SHORT LIST	-				Analyst: RAA
Benzene	ND	0.028	mg/Kg	1	9/1/2020 7:06:05 PM
Toluene	ND	0.055	mg/Kg	1	9/1/2020 7:06:05 PM
Ethylbenzene	ND	0.055	mg/Kg	1	9/1/2020 7:06:05 PM
Xylenes, Total	ND	0.11	mg/Kg	1	9/1/2020 7:06:05 PM
Surr: 1,2-Dichloroethane-d4	94.9	70-130	%Rec	1	9/1/2020 7:06:05 PM
Surr: 4-Bromofluorobenzene	98.6	70-130	%Rec	1	9/1/2020 7:06:05 PM
Surr: Dibromofluoromethane	91.2	70-130	%Rec	1	9/1/2020 7:06:05 PM
Surr: Toluene-d8	102	70-130	%Rec	1	9/1/2020 7:06:05 PM
EPA METHOD 8015D MOD: GASOLINE RANGE					Analyst: RAA
Gasoline Range Organics (GRO)	ND	5.5	mg/Kg	1	9/1/2020 7:06:05 PM
Surr: BFB	95.0	70-130	%Rec	1	9/1/2020 7:06:05 PM

Refer to the QC Summary report and sample login checklist for flagged QC data and preservation information.

Qualifiers:

- Value exceeds Maximum Contaminant Level.
- D Sample Diluted Due to Matrix
- H Holding times for preparation or analysis exceeded
- ND Not Detected at the Reporting Limit
- PQL Practical Quanitative Limit
- S % Recovery outside of range due to dilution or matrix

- B Analyte detected in the associated Method Blank
- E Value above quantitation range
- J Analyte detected below quantitation limits
- P Sample pH Not In Range
- RL Reporting Limit

Page 22 of 44

Date Reported: 9/9/2020

Hall Environmental Analysis Laboratory, Inc.

CLIENT: LTE Client Sample ID: Wash SW06

 Project:
 Chaco 2308 03L 405H
 Collection Date: 8/31/2020 11:40:00 AM

 Lab ID:
 2009004-023
 Matrix: MEOH (SOIL)
 Received Date: 9/1/2020 8:00:00 AM

Analyses	Result	RL Qu	al Units	DF	Date Analyzed
EPA METHOD 8015M/D: DIESEL RANGE ORG	SANICS				Analyst: BRM
Diesel Range Organics (DRO)	ND	9.2	mg/Kg	1	9/2/2020 4:44:46 AM
Motor Oil Range Organics (MRO)	ND	46	mg/Kg	1	9/2/2020 4:44:46 AM
Surr: DNOP	52.3	30.4-154	%Rec	1	9/2/2020 4:44:46 AM
EPA METHOD 300.0: ANIONS					Analyst: CJS
Chloride	ND	60	mg/Kg	20	9/2/2020 2:19:53 AM
EPA METHOD 8260B: VOLATILES SHORT LIS	ST				Analyst: RAA
Benzene	ND	0.019	mg/Kg	1	9/1/2020 7:35:33 PM
Toluene	ND	0.037	mg/Kg	1	9/1/2020 7:35:33 PM
Ethylbenzene	ND	0.037	mg/Kg	1	9/1/2020 7:35:33 PM
Xylenes, Total	ND	0.075	mg/Kg	1	9/1/2020 7:35:33 PM
Surr: 1,2-Dichloroethane-d4	94.0	70-130	%Rec	1	9/1/2020 7:35:33 PM
Surr: 4-Bromofluorobenzene	98.6	70-130	%Rec	1	9/1/2020 7:35:33 PM
Surr: Dibromofluoromethane	94.1	70-130	%Rec	1	9/1/2020 7:35:33 PM
Surr: Toluene-d8	104	70-130	%Rec	1	9/1/2020 7:35:33 PM
EPA METHOD 8015D MOD: GASOLINE RANG	E				Analyst: RAA
Gasoline Range Organics (GRO)	ND	3.7	mg/Kg	1	9/1/2020 7:35:33 PM
Surr: BFB	97.8	70-130	%Rec	1	9/1/2020 7:35:33 PM

Refer to the QC Summary report and sample login checklist for flagged QC data and preservation information.

Qualifiers:

- Value exceeds Maximum Contaminant Level.
- D Sample Diluted Due to Matrix
- H Holding times for preparation or analysis exceeded
- ND Not Detected at the Reporting Limit
- PQL Practical Quanitative Limit
- S % Recovery outside of range due to dilution or matrix

- B Analyte detected in the associated Method Blank
- E Value above quantitation range
- J Analyte detected below quantitation limits
- P Sample pH Not In Range
- RL Reporting Limit

Page 23 of 44

Date Reported: 9/9/2020

Hall Environmental Analysis Laboratory, Inc.

CLIENT: LTE Client Sample ID: Wash SW07

 Project:
 Chaco 2308 03L 405H
 Collection Date: 8/31/2020 11:45:00 AM

 Lab ID:
 2009004-024
 Matrix: MEOH (SOIL)
 Received Date: 9/1/2020 8:00:00 AM

Analyses	Result	RL Qu	al Units	DF	Date Analyzed
EPA METHOD 8015M/D: DIESEL RANGE OR	GANICS				Analyst: BRM
Diesel Range Organics (DRO)	ND	9.1	mg/Kg	1	9/2/2020 5:08:56 AM
Motor Oil Range Organics (MRO)	ND	45	mg/Kg	1	9/2/2020 5:08:56 AM
Surr: DNOP	64.6	30.4-154	%Rec	1	9/2/2020 5:08:56 AM
EPA METHOD 300.0: ANIONS					Analyst: CJS
Chloride	ND	60	mg/Kg	20	9/2/2020 2:57:07 AM
EPA METHOD 8260B: VOLATILES SHORT L	IST				Analyst: RAA
Benzene	ND	0.019	mg/Kg	1	9/1/2020 8:05:09 PM
Toluene	ND	0.039	mg/Kg	1	9/1/2020 8:05:09 PM
Ethylbenzene	ND	0.039	mg/Kg	1	9/1/2020 8:05:09 PM
Xylenes, Total	ND	0.078	mg/Kg	1	9/1/2020 8:05:09 PM
Surr: 1,2-Dichloroethane-d4	99.9	70-130	%Rec	1	9/1/2020 8:05:09 PM
Surr: 4-Bromofluorobenzene	96.9	70-130	%Rec	1	9/1/2020 8:05:09 PM
Surr: Dibromofluoromethane	96.1	70-130	%Rec	1	9/1/2020 8:05:09 PM
Surr: Toluene-d8	104	70-130	%Rec	1	9/1/2020 8:05:09 PM
EPA METHOD 8015D MOD: GASOLINE RANG	GE				Analyst: RAA
Gasoline Range Organics (GRO)	ND	3.9	mg/Kg	1	9/1/2020 8:05:09 PM
Surr: BFB	97.3	70-130	%Rec	1	9/1/2020 8:05:09 PM

Refer to the QC Summary report and sample login checklist for flagged QC data and preservation information.

Qualifiers:

- Value exceeds Maximum Contaminant Level.
- D Sample Diluted Due to Matrix
- H Holding times for preparation or analysis exceeded
- ND Not Detected at the Reporting Limit
- PQL Practical Quanitative Limit
- S % Recovery outside of range due to dilution or matrix

- B Analyte detected in the associated Method Blank
- E Value above quantitation range
- J Analyte detected below quantitation limits
- P Sample pH Not In Range
- RL Reporting Limit

Page 24 of 44

Date Reported: 9/9/2020

Hall Environmental Analysis Laboratory, Inc.

CLIENT: LTE Client Sample ID: Wash SW08

 Project:
 Chaco 2308 03L 405H
 Collection Date: 8/31/2020 11:50:00 AM

 Lab ID:
 2009004-025
 Matrix: MEOH (SOIL)
 Received Date: 9/1/2020 8:00:00 AM

Result **RL Qual Units** DF Analyses **Date Analyzed EPA METHOD 8015M/D: DIESEL RANGE ORGANICS** Analyst: BRM Diesel Range Organics (DRO) mg/Kg 1200 90 10 9/2/2020 5:33:02 AM Motor Oil Range Organics (MRO) 910 450 mg/Kg 10 9/2/2020 5:33:02 AM Surr: DNOP 0 30.4-154 S %Rec 10 9/2/2020 5:33:02 AM **EPA METHOD 300.0: ANIONS** Analyst: CJS Chloride 490 9/2/2020 3:09:32 AM 60 mg/Kg 20 **EPA METHOD 8260B: VOLATILES SHORT LIST** Analyst: RAA ND 0.10 mg/Kg 9/1/2020 8:34:37 PM D 5 Toluene ND 0.21 D mg/Kg 5 9/1/2020 8:34:37 PM 5 Ethylbenzene ND 0.21 D mg/Kg 9/1/2020 8:34:37 PM Xylenes, Total ND 0.41 D mg/Kg 5 9/1/2020 8:34:37 PM Surr: 1.2-Dichloroethane-d4 100 70-130 D %Rec 5 9/1/2020 8:34:37 PM 5 Surr: 4-Bromofluorobenzene 99.7 70-130 D %Rec 9/1/2020 8:34:37 PM Surr: Dibromofluoromethane 70-130 D %Rec 5 9/1/2020 8:34:37 PM 95.2 Surr: Toluene-d8 104 70-130 D %Rec 5 9/1/2020 8:34:37 PM **EPA METHOD 8015D MOD: GASOLINE RANGE** Analyst: RAA Gasoline Range Organics (GRO) ND D 5 9/1/2020 8:34:37 PM 21 mg/Kg Surr: BFB 97.6 70-130 D %Rec 5 9/1/2020 8:34:37 PM

Refer to the QC Summary report and sample login checklist for flagged QC data and preservation information.

Qualifiers:

- Value exceeds Maximum Contaminant Level.
- D Sample Diluted Due to Matrix
- H Holding times for preparation or analysis exceeded
- ND Not Detected at the Reporting Limit
- PQL Practical Quanitative Limit
- S % Recovery outside of range due to dilution or matrix

- B Analyte detected in the associated Method Blank
- E Value above quantitation range
- J Analyte detected below quantitation limits
- P Sample pH Not In Range
- RL Reporting Limit

Page 25 of 44

Date Reported: 9/9/2020

Hall Environmental Analysis Laboratory, Inc.

CLIENT: LTE Client Sample ID: Wash SW09

 Project:
 Chaco 2308 03L 405H
 Collection Date: 8/31/2020 11:54:00 AM

 Lab ID:
 2009004-026
 Matrix: MEOH (SOIL)
 Received Date: 9/1/2020 8:00:00 AM

Analyses	Result	RL Qu	al Units	DF	Date Analyzed
EPA METHOD 8015M/D: DIESEL RANGE ORGANICS					Analyst: BRM
Diesel Range Organics (DRO)	17	9.1	mg/Kg	1	9/2/2020 5:57:09 AM
Motor Oil Range Organics (MRO)	ND	45	mg/Kg	1	9/2/2020 5:57:09 AM
Surr: DNOP	74.1	30.4-154	%Rec	1	9/2/2020 5:57:09 AM
EPA METHOD 300.0: ANIONS					Analyst: CJS
Chloride	ND	60	mg/Kg	20	9/2/2020 3:21:56 AM
EPA METHOD 8260B: VOLATILES SHORT LIS	ST				Analyst: RAA
Benzene	ND	0.021	mg/Kg	1	9/1/2020 9:03:59 PM
Toluene	ND	0.043	mg/Kg	1	9/1/2020 9:03:59 PM
Ethylbenzene	ND	0.043	mg/Kg	1	9/1/2020 9:03:59 PM
Xylenes, Total	ND	0.085	mg/Kg	1	9/1/2020 9:03:59 PM
Surr: 1,2-Dichloroethane-d4	95.0	70-130	%Rec	1	9/1/2020 9:03:59 PM
Surr: 4-Bromofluorobenzene	98.5	70-130	%Rec	1	9/1/2020 9:03:59 PM
Surr: Dibromofluoromethane	93.0	70-130	%Rec	1	9/1/2020 9:03:59 PM
Surr: Toluene-d8	102	70-130	%Rec	1	9/1/2020 9:03:59 PM
EPA METHOD 8015D MOD: GASOLINE RANG	E				Analyst: RAA
Gasoline Range Organics (GRO)	ND	4.3	mg/Kg	1	9/1/2020 9:03:59 PM
Surr: BFB	96.4	70-130	%Rec	1	9/1/2020 9:03:59 PM

Refer to the QC Summary report and sample login checklist for flagged QC data and preservation information.

Qualifiers:

- Value exceeds Maximum Contaminant Level.
- D Sample Diluted Due to Matrix
- H Holding times for preparation or analysis exceeded
- ND Not Detected at the Reporting Limit
- PQL Practical Quanitative Limit
- S % Recovery outside of range due to dilution or matrix

- B Analyte detected in the associated Method Blank
- E Value above quantitation range
- J Analyte detected below quantitation limits
- P Sample pH Not In Range
- RL Reporting Limit

Page 26 of 44

CLIENT: LTE

Analytical Report Lab Order 2009004

Date Reported: 9/9/2020

Hall Environmental Analysis Laboratory, Inc.

Client Sample ID: Wash SW10

Project: Chaco 2308 03L 405H **Collection Date:** 8/31/2020 12:00:00 PM

Lab ID: 2009004-027 **Matrix:** MEOH (SOIL) **Received Date:** 9/1/2020 8:00:00 AM

Analyses	Result	RL Qu	ial Units	DF	Date Analyzed
EPA METHOD 8015M/D: DIESEL RANGE ORGANICS					Analyst: BRM
Diesel Range Organics (DRO)	100	9.4	mg/Kg	1	9/2/2020 6:21:15 AM
Motor Oil Range Organics (MRO)	160	47	mg/Kg	1	9/2/2020 6:21:15 AM
Surr: DNOP	91.5	30.4-154	%Rec	1	9/2/2020 6:21:15 AM
EPA METHOD 300.0: ANIONS					Analyst: CJS
Chloride	180	59	mg/Kg	20	9/2/2020 3:34:20 AM
EPA METHOD 8260B: VOLATILES SHORT LIST	•				Analyst: RAA
Benzene	ND	0.019	mg/Kg	1	9/1/2020 9:33:31 PM
Toluene	ND	0.039	mg/Kg	1	9/1/2020 9:33:31 PM
Ethylbenzene	ND	0.039	mg/Kg	1	9/1/2020 9:33:31 PM
Xylenes, Total	ND	0.077	mg/Kg	1	9/1/2020 9:33:31 PM
Surr: 1,2-Dichloroethane-d4	97.5	70-130	%Rec	1	9/1/2020 9:33:31 PM
Surr: 4-Bromofluorobenzene	95.3	70-130	%Rec	1	9/1/2020 9:33:31 PM
Surr: Dibromofluoromethane	95.4	70-130	%Rec	1	9/1/2020 9:33:31 PM
Surr: Toluene-d8	105	70-130	%Rec	1	9/1/2020 9:33:31 PM
EPA METHOD 8015D MOD: GASOLINE RANGE					Analyst: RAA
Gasoline Range Organics (GRO)	ND	3.9	mg/Kg	1	9/1/2020 9:33:31 PM
Surr: BFB	98.6	70-130	%Rec	1	9/1/2020 9:33:31 PM

Refer to the QC Summary report and sample login checklist for flagged QC data and preservation information.

Qualifiers:

- Value exceeds Maximum Contaminant Level.
- D Sample Diluted Due to Matrix
- H Holding times for preparation or analysis exceeded
- ND Not Detected at the Reporting Limit
- PQL Practical Quanitative Limit
- S % Recovery outside of range due to dilution or matrix

- B Analyte detected in the associated Method Blank
- E Value above quantitation range
- J Analyte detected below quantitation limits
- P Sample pH Not In Range
- RL Reporting Limit

Page 27 of 44

Date Reported: 9/9/2020

Hall Environmental Analysis Laboratory, Inc.

CLIENT: LTE Client Sample ID: Wash SW11

 Project:
 Chaco 2308 03L 405H
 Collection Date: 8/31/2020 12:04:00 PM

 Lab ID:
 2009004-028
 Matrix: MEOH (SOIL)
 Received Date: 9/1/2020 8:00:00 AM

Analyses	Result	RL Qu	al Units	DF	Date Analyzed
EPA METHOD 8015M/D: DIESEL RANGE ORGANICS					Analyst: BRM
Diesel Range Organics (DRO)	ND	9.5	mg/Kg	1	9/2/2020 6:45:39 AM
Motor Oil Range Organics (MRO)	ND	48	mg/Kg	1	9/2/2020 6:45:39 AM
Surr: DNOP	70.2	30.4-154	%Rec	1	9/2/2020 6:45:39 AM
EPA METHOD 300.0: ANIONS					Analyst: CJS
Chloride	68	60	mg/Kg	20	9/2/2020 3:46:44 AM
EPA METHOD 8260B: VOLATILES SHORT LIS	T				Analyst: RAA
Benzene	ND	0.020	mg/Kg	1	9/1/2020 10:02:52 PM
Toluene	ND	0.039	mg/Kg	1	9/1/2020 10:02:52 PM
Ethylbenzene	ND	0.039	mg/Kg	1	9/1/2020 10:02:52 PM
Xylenes, Total	ND	0.079	mg/Kg	1	9/1/2020 10:02:52 PM
Surr: 1,2-Dichloroethane-d4	98.7	70-130	%Rec	1	9/1/2020 10:02:52 PM
Surr: 4-Bromofluorobenzene	96.5	70-130	%Rec	1	9/1/2020 10:02:52 PM
Surr: Dibromofluoromethane	94.6	70-130	%Rec	1	9/1/2020 10:02:52 PM
Surr: Toluene-d8	105	70-130	%Rec	1	9/1/2020 10:02:52 PM
EPA METHOD 8015D MOD: GASOLINE RANG	E				Analyst: RAA
Gasoline Range Organics (GRO)	ND	3.9	mg/Kg	1	9/1/2020 10:02:52 PM
Surr: BFB	97.1	70-130	%Rec	1	9/1/2020 10:02:52 PM

Refer to the QC Summary report and sample login checklist for flagged QC data and preservation information.

Qualifiers:

- Value exceeds Maximum Contaminant Level.
- D Sample Diluted Due to Matrix
- H Holding times for preparation or analysis exceeded
- ND Not Detected at the Reporting Limit
- PQL Practical Quanitative Limit
- S % Recovery outside of range due to dilution or matrix

- B Analyte detected in the associated Method Blank
- E Value above quantitation range
- J Analyte detected below quantitation limits
- P Sample pH Not In Range
- RL Reporting Limit

Page 28 of 44

Date Reported: 9/9/2020

Hall Environmental Analysis Laboratory, Inc.

CLIENT: LTE Client Sample ID: Wash SW12

 Project:
 Chaco 2308 03L 405H
 Collection Date: 8/31/2020 12:10:00 PM

 Lab ID:
 2009004-029
 Matrix: MEOH (SOIL)
 Received Date: 9/1/2020 8:00:00 AM

Analyses	Result	RL Qu	al Units	DF	Date Analyzed
EPA METHOD 8015M/D: DIESEL RANGE ORG	ANICS				Analyst: BRM
Diesel Range Organics (DRO)	ND	8.9	mg/Kg	1	9/2/2020 7:09:44 AM
Motor Oil Range Organics (MRO)	ND	44	mg/Kg	1	9/2/2020 7:09:44 AM
Surr: DNOP	73.9	30.4-154	%Rec	1	9/2/2020 7:09:44 AM
EPA METHOD 300.0: ANIONS					Analyst: CJS
Chloride	ND	60	mg/Kg	20	9/2/2020 3:59:08 AM
EPA METHOD 8260B: VOLATILES SHORT LIS	Т				Analyst: RAA
Benzene	ND	0.022	mg/Kg	1	9/1/2020 10:32:28 PM
Toluene	ND	0.045	mg/Kg	1	9/1/2020 10:32:28 PM
Ethylbenzene	ND	0.045	mg/Kg	1	9/1/2020 10:32:28 PM
Xylenes, Total	ND	0.089	mg/Kg	1	9/1/2020 10:32:28 PM
Surr: 1,2-Dichloroethane-d4	99.7	70-130	%Rec	1	9/1/2020 10:32:28 PM
Surr: 4-Bromofluorobenzene	95.3	70-130	%Rec	1	9/1/2020 10:32:28 PM
Surr: Dibromofluoromethane	98.9	70-130	%Rec	1	9/1/2020 10:32:28 PM
Surr: Toluene-d8	103	70-130	%Rec	1	9/1/2020 10:32:28 PM
EPA METHOD 8015D MOD: GASOLINE RANG	E				Analyst: RAA
Gasoline Range Organics (GRO)	ND	4.5	mg/Kg	1	9/1/2020 10:32:28 PM
Surr: BFB	95.7	70-130	%Rec	1	9/1/2020 10:32:28 PM

Refer to the QC Summary report and sample login checklist for flagged QC data and preservation information.

Qualifiers:

- Value exceeds Maximum Contaminant Level.
- D Sample Diluted Due to Matrix
- H Holding times for preparation or analysis exceeded
- ND Not Detected at the Reporting Limit
- PQL Practical Quanitative Limit
- S % Recovery outside of range due to dilution or matrix

- B Analyte detected in the associated Method Blank
- E Value above quantitation range
- J Analyte detected below quantitation limits
- P Sample pH Not In Range
- RL Reporting Limit

Page 29 of 44

Date Reported: 9/9/2020

Hall Environmental Analysis Laboratory, Inc.

CLIENT: LTE Client Sample ID: Wash SW13

 Project:
 Chaco 2308 03L 405H
 Collection Date: 8/31/2020 12:15:00 PM

 Lab ID:
 2009004-030
 Matrix: MEOH (SOIL)
 Received Date: 9/1/2020 8:00:00 AM

Result **RL Qual Units** DF Analyses **Date Analyzed EPA METHOD 8015M/D: DIESEL RANGE ORGANICS** Analyst: BRM Diesel Range Organics (DRO) ND 8.9 mg/Kg 1 9/2/2020 7:35:14 AM Motor Oil Range Organics (MRO) ND 44 mg/Kg 1 9/2/2020 7:35:14 AM Surr: DNOP 70.4 30.4-154 %Rec 1 9/2/2020 7:35:14 AM **EPA METHOD 300.0: ANIONS** Analyst: CJS Chloride ND 9/2/2020 4:11:32 AM 60 mg/Kg 20 **EPA METHOD 8260B: VOLATILES SHORT LIST** Analyst: RAA ND 0.021 mg/Kg 9/1/2020 11:01:53 PM 1 Toluene ND 0.041 mg/Kg 9/1/2020 11:01:53 PM 1 Ethylbenzene ND 0.041 mg/Kg 1 9/1/2020 11:01:53 PM Xylenes, Total ND 0.083 mg/Kg 1 9/1/2020 11:01:53 PM Surr: 1.2-Dichloroethane-d4 96.5 70-130 %Rec 1 9/1/2020 11:01:53 PM Surr: 4-Bromofluorobenzene 96.4 70-130 %Rec 1 9/1/2020 11:01:53 PM Surr: Dibromofluoromethane 94.9 70-130 %Rec 1 9/1/2020 11:01:53 PM Surr: Toluene-d8 104 70-130 %Rec 1 9/1/2020 11:01:53 PM **EPA METHOD 8015D MOD: GASOLINE RANGE** Analyst: RAA Gasoline Range Organics (GRO) ND 9/1/2020 11:01:53 PM 4 1 mg/Kg 1 Surr: BFB 96.8 70-130 %Rec 1 9/1/2020 11:01:53 PM

Refer to the QC Summary report and sample login checklist for flagged QC data and preservation information.

Qualifiers:

- Value exceeds Maximum Contaminant Level.
- D Sample Diluted Due to Matrix
- H Holding times for preparation or analysis exceeded
- ND Not Detected at the Reporting Limit
- PQL Practical Quanitative Limit
- S % Recovery outside of range due to dilution or matrix

- B Analyte detected in the associated Method Blank
- E Value above quantitation range
- J Analyte detected below quantitation limits
- P Sample pH Not In Range
- RL Reporting Limit

Page 30 of 44

Date Reported: 9/9/2020

Hall Environmental Analysis Laboratory, Inc.

CLIENT: LTE Client Sample ID: Wash SW14

 Project:
 Chaco 2308 03L 405H
 Collection Date: 8/31/2020 12:20:00 PM

 Lab ID:
 2009004-031
 Matrix: MEOH (SOIL)
 Received Date: 9/1/2020 8:00:00 AM

Analyses	Result	RL Qu	al Units	DF	Date Analyzed
EPA METHOD 8015M/D: DIESEL RANGE ORG	ANICS				Analyst: BRM
Diesel Range Organics (DRO)	ND	9.4	mg/Kg	1	9/2/2020 7:59:05 AM
Motor Oil Range Organics (MRO)	ND	47	mg/Kg	1	9/2/2020 7:59:05 AM
Surr: DNOP	78.6	30.4-154	%Rec	1	9/2/2020 7:59:05 AM
EPA METHOD 300.0: ANIONS					Analyst: CJS
Chloride	ND	60	mg/Kg	20	9/2/2020 4:23:57 AM
EPA METHOD 8260B: VOLATILES SHORT LIS	ST				Analyst: RAA
Benzene	ND	0.023	mg/Kg	1	9/1/2020 11:31:21 PM
Toluene	ND	0.046	mg/Kg	1	9/1/2020 11:31:21 PM
Ethylbenzene	ND	0.046	mg/Kg	1	9/1/2020 11:31:21 PM
Xylenes, Total	ND	0.093	mg/Kg	1	9/1/2020 11:31:21 PM
Surr: 1,2-Dichloroethane-d4	97.9	70-130	%Rec	1	9/1/2020 11:31:21 PM
Surr: 4-Bromofluorobenzene	96.1	70-130	%Rec	1	9/1/2020 11:31:21 PM
Surr: Dibromofluoromethane	94.6	70-130	%Rec	1	9/1/2020 11:31:21 PM
Surr: Toluene-d8	104	70-130	%Rec	1	9/1/2020 11:31:21 PM
EPA METHOD 8015D MOD: GASOLINE RANG	E				Analyst: RAA
Gasoline Range Organics (GRO)	ND	4.6	mg/Kg	1	9/1/2020 11:31:21 PM
Surr: BFB	93.8	70-130	%Rec	1	9/1/2020 11:31:21 PM

Refer to the QC Summary report and sample login checklist for flagged QC data and preservation information.

Qualifiers:

- Value exceeds Maximum Contaminant Level.
- D Sample Diluted Due to Matrix
- H Holding times for preparation or analysis exceeded
- ND Not Detected at the Reporting Limit
- PQL Practical Quanitative Limit
- S % Recovery outside of range due to dilution or matrix

- B Analyte detected in the associated Method Blank
- E Value above quantitation range
- J Analyte detected below quantitation limits
- P Sample pH Not In Range
- RL Reporting Limit

Page 31 of 44

Date Reported: 9/9/2020

Hall Environmental Analysis Laboratory, Inc.

CLIENT: LTE Client Sample ID: Wash SW15

 Project:
 Chaco 2308 03L 405H
 Collection Date: 8/31/2020 12:25:00 PM

 Lab ID:
 2009004-032
 Matrix: MEOH (SOIL)
 Received Date: 9/1/2020 8:00:00 AM

Result **RL Qual Units** DF Analyses **Date Analyzed EPA METHOD 8015M/D: DIESEL RANGE ORGANICS** Analyst: BRM Diesel Range Organics (DRO) ND 9.3 mg/Kg 1 9/2/2020 8:23:10 AM Motor Oil Range Organics (MRO) ND 47 mg/Kg 1 9/2/2020 8:23:10 AM Surr: DNOP 79.7 30.4-154 %Rec 1 9/2/2020 8:23:10 AM **EPA METHOD 300.0: ANIONS** Analyst: CJS Chloride ND 61 9/2/2020 4:36:22 AM mg/Kg 20 **EPA METHOD 8260B: VOLATILES SHORT LIST** Analyst: RAA ND 0.021 mg/Kg 9/2/2020 12:00:52 AM 1 Toluene ND 0.041 mg/Kg 9/2/2020 12:00:52 AM 1 Ethylbenzene ND 0.041 mg/Kg 1 9/2/2020 12:00:52 AM Xylenes, Total ND 0.082 mg/Kg 1 9/2/2020 12:00:52 AM Surr: 1.2-Dichloroethane-d4 100 70-130 %Rec 1 9/2/2020 12:00:52 AM Surr: 4-Bromofluorobenzene 98.0 70-130 %Rec 1 9/2/2020 12:00:52 AM Surr: Dibromofluoromethane 96.9 70-130 %Rec 1 9/2/2020 12:00:52 AM Surr: Toluene-d8 104 70-130 %Rec 1 9/2/2020 12:00:52 AM **EPA METHOD 8015D MOD: GASOLINE RANGE** Analyst: RAA Gasoline Range Organics (GRO) ND 9/2/2020 12:00:52 AM 4 1 mg/Kg 1 Surr: BFB 96.9 70-130 %Rec 1 9/2/2020 12:00:52 AM

Refer to the QC Summary report and sample login checklist for flagged QC data and preservation information.

Qualifiers:

- Value exceeds Maximum Contaminant Level.
- D Sample Diluted Due to Matrix
- H Holding times for preparation or analysis exceeded
- ND Not Detected at the Reporting Limit
- PQL Practical Quanitative Limit
- S % Recovery outside of range due to dilution or matrix

- B Analyte detected in the associated Method Blank
- E Value above quantitation range
- J Analyte detected below quantitation limits
- P Sample pH Not In Range
- RL Reporting Limit

Page 32 of 44

Date Reported: 9/9/2020

Hall Environmental Analysis Laboratory, Inc.

CLIENT: LTE Client Sample ID: Wash SW16

 Project:
 Chaco 2308 03L 405H
 Collection Date: 8/31/2020 12:30:00 PM

 Lab ID:
 2009004-033
 Matrix: MEOH (SOIL)
 Received Date: 9/1/2020 8:00:00 AM

Analyses	Result	RL Qu	al Units	DF	Date Analyzed
EPA METHOD 8015M/D: DIESEL RANGE ORGA	ANICS				Analyst: BRM
Diesel Range Organics (DRO)	ND	9.8	mg/Kg	1	9/2/2020 8:47:13 AM
Motor Oil Range Organics (MRO)	ND	49	mg/Kg	1	9/2/2020 8:47:13 AM
Surr: DNOP	77.4	30.4-154	%Rec	1	9/2/2020 8:47:13 AM
EPA METHOD 300.0: ANIONS					Analyst: CJS
Chloride	ND	60	mg/Kg	20	9/2/2020 4:48:46 AM
EPA METHOD 8260B: VOLATILES SHORT LIST	Г				Analyst: RAA
Benzene	ND	0.023	mg/Kg	1	9/2/2020 12:30:19 AM
Toluene	ND	0.046	mg/Kg	1	9/2/2020 12:30:19 AM
Ethylbenzene	ND	0.046	mg/Kg	1	9/2/2020 12:30:19 AM
Xylenes, Total	ND	0.093	mg/Kg	1	9/2/2020 12:30:19 AM
Surr: 1,2-Dichloroethane-d4	98.3	70-130	%Rec	1	9/2/2020 12:30:19 AM
Surr: 4-Bromofluorobenzene	97.8	70-130	%Rec	1	9/2/2020 12:30:19 AM
Surr: Dibromofluoromethane	96.1	70-130	%Rec	1	9/2/2020 12:30:19 AM
Surr: Toluene-d8	105	70-130	%Rec	1	9/2/2020 12:30:19 AM
EPA METHOD 8015D MOD: GASOLINE RANGE	:				Analyst: RAA
Gasoline Range Organics (GRO)	ND	4.6	mg/Kg	1	9/2/2020 12:30:19 AM
Surr: BFB	96.3	70-130	%Rec	1	9/2/2020 12:30:19 AM

Refer to the QC Summary report and sample login checklist for flagged QC data and preservation information.

Qualifiers:

- Value exceeds Maximum Contaminant Level.
- D Sample Diluted Due to Matrix
- H Holding times for preparation or analysis exceeded
- ND Not Detected at the Reporting Limit
- PQL Practical Quanitative Limit
- S % Recovery outside of range due to dilution or matrix

- B Analyte detected in the associated Method Blank
- E Value above quantitation range
- J Analyte detected below quantitation limits
- P Sample pH Not In Range
- RL Reporting Limit

Page 33 of 44

Date Reported: 9/9/2020

Hall Environmental Analysis Laboratory, Inc.

CLIENT: LTE Client Sample ID: Wash SW17

 Project:
 Chaco 2308 03L 405H
 Collection Date: 8/31/2020 12:35:00 PM

 Lab ID:
 2009004-034
 Matrix: MEOH (SOIL)
 Received Date: 9/1/2020 8:00:00 AM

Analyses	Result	RL Qu	ial Units	DF	Date Analyzed
EPA METHOD 8015M/D: DIESEL RANGE ORGAI	NICS				Analyst: BRM
Diesel Range Organics (DRO)	14	9.4	mg/Kg	1	9/2/2020 9:11:23 AM
Motor Oil Range Organics (MRO)	ND	47	mg/Kg	1	9/2/2020 9:11:23 AM
Surr: DNOP	77.8	30.4-154	%Rec	1	9/2/2020 9:11:23 AM
EPA METHOD 300.0: ANIONS					Analyst: CJS
Chloride	ND	60	mg/Kg	20	9/2/2020 5:25:59 AM
EPA METHOD 8260B: VOLATILES SHORT LIST					Analyst: RAA
Benzene	ND	0.020	mg/Kg	1	9/2/2020 12:59:50 AM
Toluene	ND	0.041	mg/Kg	1	9/2/2020 12:59:50 AM
Ethylbenzene	ND	0.041	mg/Kg	1	9/2/2020 12:59:50 AM
Xylenes, Total	ND	0.081	mg/Kg	1	9/2/2020 12:59:50 AM
Surr: 1,2-Dichloroethane-d4	96.3	70-130	%Rec	1	9/2/2020 12:59:50 AM
Surr: 4-Bromofluorobenzene	101	70-130	%Rec	1	9/2/2020 12:59:50 AM
Surr: Dibromofluoromethane	97.0	70-130	%Rec	1	9/2/2020 12:59:50 AM
Surr: Toluene-d8	104	70-130	%Rec	1	9/2/2020 12:59:50 AM
EPA METHOD 8015D MOD: GASOLINE RANGE					Analyst: RAA
Gasoline Range Organics (GRO)	ND	4.1	mg/Kg	1	9/2/2020 12:59:50 AM
Surr: BFB	98.3	70-130	%Rec	1	9/2/2020 12:59:50 AM

Refer to the QC Summary report and sample login checklist for flagged QC data and preservation information.

Qualifiers:

- Value exceeds Maximum Contaminant Level.
- D Sample Diluted Due to Matrix
- H Holding times for preparation or analysis exceeded
- ND Not Detected at the Reporting Limit
- PQL Practical Quanitative Limit
- S % Recovery outside of range due to dilution or matrix

- B Analyte detected in the associated Method Blank
- E Value above quantitation range
- J Analyte detected below quantitation limits
- P Sample pH Not In Range
- RL Reporting Limit

Page 34 of 44

Date Reported: 9/9/2020

Hall Environmental Analysis Laboratory, Inc.

CLIENT: LTE Client Sample ID: SP01

 Project:
 Chaco 2308 03L 405H
 Collection Date: 8/31/2020 4:00:00 PM

 Lab ID:
 2009004-035
 Matrix: MEOH (SOIL)
 Received Date: 9/1/2020 8:00:00 AM

Analyses	Result	RL Qu	al Units	DF	Date Analyzed
EPA METHOD 8015M/D: DIESEL RANGE OR	GANICS				Analyst: BRM
Diesel Range Organics (DRO)	12	9.6	mg/Kg	1	9/2/2020 9:35:29 AM
Motor Oil Range Organics (MRO)	ND	48	mg/Kg	1	9/2/2020 9:35:29 AM
Surr: DNOP	85.7	30.4-154	%Rec	1	9/2/2020 9:35:29 AM
EPA METHOD 300.0: ANIONS					Analyst: CJS
Chloride	ND	60	mg/Kg	20	9/2/2020 5:38:23 AM
EPA METHOD 8260B: VOLATILES SHORT LI	ST				Analyst: RAA
Benzene	ND	0.019	mg/Kg	1	9/2/2020 3:27:16 AM
Toluene	ND	0.038	mg/Kg	1	9/2/2020 3:27:16 AM
Ethylbenzene	ND	0.038	mg/Kg	1	9/2/2020 3:27:16 AM
Xylenes, Total	ND	0.077	mg/Kg	1	9/2/2020 3:27:16 AM
Surr: 1,2-Dichloroethane-d4	101	70-130	%Rec	1	9/2/2020 3:27:16 AM
Surr: 4-Bromofluorobenzene	97.4	70-130	%Rec	1	9/2/2020 3:27:16 AM
Surr: Dibromofluoromethane	100	70-130	%Rec	1	9/2/2020 3:27:16 AM
Surr: Toluene-d8	104	70-130	%Rec	1	9/2/2020 3:27:16 AM
EPA METHOD 8015D MOD: GASOLINE RANG	GE				Analyst: RAA
Gasoline Range Organics (GRO)	ND	3.8	mg/Kg	1	9/2/2020 3:27:16 AM
Surr: BFB	94.3	70-130	%Rec	1	9/2/2020 3:27:16 AM

Refer to the QC Summary report and sample login checklist for flagged QC data and preservation information.

Qualifiers:

- Value exceeds Maximum Contaminant Level.
- D Sample Diluted Due to Matrix
- H Holding times for preparation or analysis exceeded
- ND Not Detected at the Reporting Limit
- PQL Practical Quanitative Limit
- S % Recovery outside of range due to dilution or matrix

- B Analyte detected in the associated Method Blank
- E Value above quantitation range
- J Analyte detected below quantitation limits
- P Sample pH Not In Range
- RL Reporting Limit

Page 35 of 44

Hall Environmental Analysis Laboratory, Inc.

Date Reported: 9/9/2020

CLIENT: LTE Client Sample ID: SP02

 Project:
 Chaco 2308 03L 405H
 Collection Date: 8/31/2020 4:15:00 PM

 Lab ID:
 2009004-036
 Matrix: MEOH (SOIL)
 Received Date: 9/1/2020 8:00:00 AM

Analyses	Result	RL Qu	al Units	DF	Date Analyzed
EPA METHOD 8015M/D: DIESEL RANGE ORGA	NICS				Analyst: BRM
Diesel Range Organics (DRO)	9.5	8.7	mg/Kg	1	9/2/2020 9:59:39 AM
Motor Oil Range Organics (MRO)	ND	44	mg/Kg	1	9/2/2020 9:59:39 AM
Surr: DNOP	87.0	30.4-154	%Rec	1	9/2/2020 9:59:39 AM
EPA METHOD 300.0: ANIONS					Analyst: CJS
Chloride	ND	60	mg/Kg	20	9/2/2020 5:50:47 AM
EPA METHOD 8260B: VOLATILES SHORT LIST					Analyst: RAA
Benzene	ND	0.018	mg/Kg	1	9/2/2020 3:56:55 AM
Toluene	ND	0.036	mg/Kg	1	9/2/2020 3:56:55 AM
Ethylbenzene	ND	0.036	mg/Kg	1	9/2/2020 3:56:55 AM
Xylenes, Total	ND	0.072	mg/Kg	1	9/2/2020 3:56:55 AM
Surr: 1,2-Dichloroethane-d4	97.8	70-130	%Rec	1	9/2/2020 3:56:55 AM
Surr: 4-Bromofluorobenzene	96.2	70-130	%Rec	1	9/2/2020 3:56:55 AM
Surr: Dibromofluoromethane	94.8	70-130	%Rec	1	9/2/2020 3:56:55 AM
Surr: Toluene-d8	104	70-130	%Rec	1	9/2/2020 3:56:55 AM
EPA METHOD 8015D MOD: GASOLINE RANGE					Analyst: RAA
Gasoline Range Organics (GRO)	ND	3.6	mg/Kg	1	9/2/2020 3:56:55 AM
Surr: BFB	94.8	70-130	%Rec	1	9/2/2020 3:56:55 AM

Refer to the QC Summary report and sample login checklist for flagged QC data and preservation information.

Qualifiers:

- Value exceeds Maximum Contaminant Level.
- D Sample Diluted Due to Matrix
- H Holding times for preparation or analysis exceeded
- ND Not Detected at the Reporting Limit
- PQL Practical Quanitative Limit
- S % Recovery outside of range due to dilution or matrix

- B Analyte detected in the associated Method Blank
- E Value above quantitation range
- J Analyte detected below quantitation limits
- P Sample pH Not In Range
- RL Reporting Limit

Page 36 of 44

Hall Environmental Analysis Laboratory, Inc.

WO#: **2009004**

09-Sep-20

Client: LTE

Project: Chaco 2308 03L 405H

Sample ID: MB-54869 SampType: mblk TestCode: EPA Method 300.0: Anions

Client ID: **PBS** Batch ID: **54869** RunNo: **71522**

Prep Date: 9/1/2020 Analysis Date: 9/1/2020 SeqNo: 2499684 Units: mg/Kg

Analyte Result PQL SPK value SPK Ref Val %REC LowLimit HighLimit %RPD RPDLimit Qual

Chloride ND 1.5

Sample ID: LCS-54869 SampType: Ics TestCode: EPA Method 300.0: Anions

Client ID: LCSS Batch ID: 54869 RunNo: 71522

Prep Date: 9/1/2020 Analysis Date: 9/1/2020 SeqNo: 2499685 Units: mg/Kg

Analyte Result PQL SPK value SPK Ref Val %REC LowLimit HighLimit %RPD RPDLimit Qual

Chloride 14 1.5 15.00 0 95.4 90 110

Sample ID: MB-54870 SampType: mblk TestCode: EPA Method 300.0: Anions

Client ID: **PBS** Batch ID: **54870** RunNo: **71522**

Prep Date: 9/1/2020 Analysis Date: 9/2/2020 SeqNo: 2499716 Units: mg/Kg

Analyte Result PQL SPK value SPK Ref Val %REC LowLimit HighLimit %RPD RPDLimit Qual

Chloride ND 1.5

Sample ID: LCS-54870 SampType: Ics TestCode: EPA Method 300.0: Anions

Client ID: LCSS Batch ID: 54870 RunNo: 71522

Prep Date: 9/1/2020 Analysis Date: 9/2/2020 SeqNo: 2499717 Units: mg/Kg

Analyte Result PQL SPK value SPK Ref Val %REC LowLimit HighLimit %RPD RPDLimit Qual

Chloride 14 1.5 15.00 0 95.2 90 110

Qualifiers:

* Value exceeds Maximum Contaminant Level

D Sample Diluted Due to Matrix

H Holding times for preparation or analysis exceeded

ND Not Detected at the Reporting Limit

PQL Practical Quanitative Limit

S % Recovery outside of range due to dilution or matrix

B Analyte detected in the associated Method Blank

E Value above quantitation range

J Analyte detected below quantitation limits

P Sample pH Not In Range

RL Reporting Limit

Page 37 of 44

Hall Environmental Analysis Laboratory, Inc.

WO#: **2009004**

09-Sep-20

Client: LTE

Project: Chaco 2308 03L 405H

Sample ID: 2009004-001AMS	SampT	ype: MS	3	Tes	tCode: EF	PA Method	8015M/D: Die	esel Range	e Organics	
Client ID: Wash FS01	Batch	Batch ID: 54854 RunNo: 71526								
Prep Date: 9/1/2020	Analysis D	ate: 9/	1/2020	9	SeqNo: 24	499210	Units: mg/K	(g		
Analyte	Result	PQL	SPK value	SPK Ref Val	%REC	LowLimit	HighLimit	%RPD	RPDLimit	Qual
Diesel Range Organics (DRO)	45	9.1	45.70	0	98.3	47.4	136		_	
O DNOD	3.9		4.570		86.3	30.4	154			
Surr: DNOP										
Sample ID: 2009004-001AMS Client ID: Wash FS01	D SampT	ype: M\$			tCode: EF RunNo: 7		8015M/D: Die	esel Range	e Organics	
Sample ID: 2009004-001AMS	D SampT	ID: 54	854	F		1526	8015M/D: Did	J	e Organics	
Sample ID: 2009004-001AMS Client ID: Wash FS01	D SampT Batch	ID: 54	854 1/2020	F	RunNo: 7 ′	1526		J	e Organics RPDLimit	Qual
Sample ID: 2009004-001AMS Client ID: Wash FS01 Prep Date: 9/1/2020	D SampT Batch Analysis D	ID: 54 8 ate: 9 /	854 1/2020	F	RunNo: 7 SeqNo: 2	1526 499211	Units: mg/K	(g	J	Qual

Sample ID: 2009004-021AMS	TestCode: EPA Method 8015M/D: Diesel Range Organics									
Client ID: Wash SW04	Batch ID: 54857			RunNo: 71526						
Prep Date: 9/1/2020	Analysis D	ate: 9/	2/2020	S	SeqNo: 24	499232	Units: mg/K	(g		
Analyte	Result	PQL	SPK value	SPK Ref Val	%REC	LowLimit	HighLimit	%RPD	RPDLimit	Qual
Diesel Range Organics (DRO)	67	9.7	48.64	32.72	70.9	47.4	136			
Surr: DNOP	2.0		4.864		41.7	30.4	154			

Sample ID: 2009004-021AMSD	SampTy	/pe: MS	SD	Tes	tCode: El	PA Method	8015M/D: Die	esel Range	e Organics	
Client ID: Wash SW04	Batch	ID: 54 8	857	R	RunNo: 7	1526				
Prep Date: 9/1/2020	Analysis Da	ate: 9/	2/2020	S	SeqNo: 24	499233	Units: mg/K	g		
Analyte	Result	PQL	SPK value	SPK Ref Val	%REC	LowLimit	HighLimit	%RPD	RPDLimit	Qual
Diesel Range Organics (DRO)	130	9.5	47.30	32.72	208	47.4	136	64.6	43.4	RS
Surr: DNOP	2.6		4.730		55.4	30.4	154	0	0	

Sample ID: LCS-54854	SampT	ype: LC	S	TestCode: EPA Method 8015M/D: Diesel Range Organics						
Client ID: LCSS	Batch	ID: 54 8	854	R	tunNo: 7	1526				
Prep Date: 9/1/2020	Analysis Da	Analysis Date: 9/1/2020			SeqNo: 2499249			Units: mg/Kg		
Analyte	Result	PQL	SPK value	SPK Ref Val	%REC	LowLimit	HighLimit	%RPD	RPDLimit	Qual
Diesel Range Organics (DRO)	49	10	50.00	0	98.0	70	130			
Surr: DNOP	4.2		5.000		84.5	30.4	154			

Sample ID: LCS-54857	SampType: LCS	TestCode: EPA Method	8015M/D: Diesel Range Organics
Client ID: LCSS	Batch ID: 54857	RunNo: 71526	
Prep Date: 9/1/2020	Analysis Date: 9/2/2020	SeqNo: 2499250	Units: mg/Kg
Analyte	Result PQL SPK value	SPK Ref Val %REC LowLimit	HighLimit %RPD RPDLimit Qual

Qualifiers:

- Value exceeds Maximum Contaminant Level.
- D Sample Diluted Due to Matrix
- H Holding times for preparation or analysis exceeded
- ND Not Detected at the Reporting Limit
- PQL Practical Quanitative Limit

- B Analyte detected in the associated Method Blank
- E Value above quantitation range
- J Analyte detected below quantitation limits
- P Sample pH Not In Range
- RL Reporting Limit

Page 38 of 44

Hall Environmental Analysis Laboratory, Inc.

WO#: **2009004**

09-Sep-20

Client: LTE

Project: Chaco 2308 03L 405H

Sample ID: LCS-54857	SampT	ype: LC	s	TestCode: EPA Method 8015M/D: Diesel Range Organics							
Client ID: LCSS	Batch	ID: 54	857	F	RunNo: 71526						
Prep Date: 9/1/2020	Analysis D	ate: 9/	2/2020	5	SeqNo: 2	499250	Units: mg/k	(g			
Analyte	Result	PQL	SPK value	SPK Ref Val	%REC	LowLimit	HighLimit	%RPD	RPDLimit	Qual	
Diesel Range Organics (DRO)	49	10	50.00	0	98.0	70	130				
Surr: DNOP	3.0		5.000		60.6	30.4	154				
Sample ID: MB-54854	SampT	уре: МЕ	BLK	Tes	tCode: El	PA Method	8015M/D: Die	esel Rang	e Organics		
Client ID: PBS	Batch	ID: 54	854	F	RunNo: 7	1526					
Prep Date: 9/1/2020	Analysis D	ate: 9/	1/2020	5	SeqNo: 2	499251	Units: mg/k	(g			
Analyte	Result	PQL	SPK value	SPK Ref Val	%REC	LowLimit	HighLimit	%RPD	RPDLimit	Qual	
Diesel Range Organics (DRO)	ND	10									
Motor Oil Range Organics (MRO)	ND	50									
Surr: DNOP	9.0		10.00		90.0	30.4	154				
Sample ID: MB-54857	SampT	уре: МЕ	BLK	Tes	tCode: El	PA Method	8015M/D: Die	esel Rang	e Organics		
Client ID: PBS	Batch	ID: 54	857	F	RunNo: 7	1526					
Prep Date: 9/1/2020	Analysis D	ate: 9/	2/2020	5	SeqNo: 2	499252	Units: mg/k	(g			
Analyte	Result	PQL	SPK value	SPK Ref Val	%REC	LowLimit	HighLimit	%RPD	RPDLimit	Qual	
Diesel Range Organics (DRO)	ND	10									
Motor Oil Range Organics (MRO)	ND	50									
Surr: DNOP	6.8		10.00		68.3	30.4	154				

Sample ID: L	CS-54907	Sampiy	SampType: LCS				TestCode: EPA Method 8015M/D: Diesel Range Organics								
Client ID: L	css	Batch I	Batch ID: 54907			RunNo: 7	1526								
Prep Date: 9/2/2020		Analysis Date: 9/4/2020			S	SeqNo: 2	502752	Units: %Rec							
Analyte		Result	PQL	SPK value	SPK Ref Val	%REC	LowLimit	HighLimit	%RPD	RPDLimit	Qual				
Surr: DNOP		5.9		5.000		119	30.4	154							

Sample ID: MB-54907	SampType: MBLK	TestCode: EPA Method 8015M/D: Diesel Range Organics
Client ID: PBS	Batch ID: 54907	RunNo: 71526
Prep Date: 9/2/2020	Analysis Date: 9/4/2020	SeqNo: 2502753 Units: %Rec
Analyte	Result PQL SPK value	SPK Ref Val %REC LowLimit HighLimit %RPD RPDLimit Qual
Surr: DNOP	13 10.00	126 30.4 154

Qualifiers:

- Value exceeds Maximum Contaminant Level.
- D Sample Diluted Due to Matrix
- H Holding times for preparation or analysis exceeded
- ND Not Detected at the Reporting Limit
- PQL Practical Quanitative Limit
- S % Recovery outside of range due to dilution or matrix

- B Analyte detected in the associated Method Blank
- E Value above quantitation range
- J Analyte detected below quantitation limits
- P Sample pH Not In Range
- RL Reporting Limit

Page 39 of 44

Hall Environmental Analysis Laboratory, Inc.

WO#: **2009004**

09-Sep-20

Client: LTE

Project: Chaco 2308 03L 405H

Sample ID: mb1 SampType: MBLK TestCode: EPA Method 8015D: Gasoline Range

Client ID: PBS Batch ID: G71524 RunNo: 71524

Prep Date: Analysis Date: 9/1/2020 SeqNo: 2498901 Units: mg/Kg

Analyte Result PQL SPK value SPK Ref Val %REC LowLimit HighLimit %RPD RPDLimit Qual

Gasoline Range Organics (GRO) ND 5.0

Surr: BFB 980 1000 98.0 75.3 105

Sample ID: 2.5ug gro Ics SampType: LCS TestCode: EPA Method 8015D: Gasoline Range

Client ID: LCSS Batch ID: G71524 RunNo: 71524

Prep Date: Analysis Date: 9/1/2020 SeqNo: 2498902 Units: mg/Kg

Analyte Result PQL SPK value SPK Ref Val %REC LowLimit HighLimit %RPD **RPDLimit** Qual 72.5 Gasoline Range Organics (GRO) 19 5.0 25.00 0 76.8 106 Surr: BFB 1100 105 75.3 105 S 1000

Qualifiers:

- Value exceeds Maximum Contaminant Level
- D Sample Diluted Due to Matrix
- H Holding times for preparation or analysis exceeded
- ND Not Detected at the Reporting Limit
- PQL Practical Quanitative Limit
- S % Recovery outside of range due to dilution or matrix

- B Analyte detected in the associated Method Blank
- E Value above quantitation range
- J Analyte detected below quantitation limits
- P Sample pH Not In Range
- RL Reporting Limit

Page 40 of 44

Hall Environmental Analysis Laboratory, Inc.

WO#: **2009004**

09-Sep-20

Client: LTE

Project: Chaco 2308 03L 405H

Sample ID: mb1 SampType: MBLK TestCode: EPA Method 8021B: Volatiles

Client ID: PBS Batch ID: R71524 RunNo: 71524

Prep Date: Analysis Date: 9/1/2020 SeqNo: 2498939 Units: mg/Kg

Analyte Result PQL SPK value SPK Ref Val %REC LowLimit HighLimit %RPD RPDLimit Qual

 Benzene
 ND
 0.025

 Toluene
 ND
 0.050

 Ethylbenzene
 ND
 0.050

 Xylenes, Total
 ND
 0.10

 Surr: 4-Bromofluorobenzene
 0.99
 1.000
 98.8
 80
 120

Sample ID: 100ng btex Icsb SampType: LCS TestCode: EPA Method 8021B: Volatiles

Client ID: LCSS Batch ID: R71524 RunNo: 71524

Prep Date: Analysis Date: 9/1/2020 SeqNo: 2498940 Units: mg/Kg

1 Top Bate.	7 tildiyolo L	Jaic. 3	1/2020	,	204110. Z	+303+0	Office. High	9		
Analyte	Result	PQL	SPK value	SPK Ref Val	%REC	LowLimit	HighLimit	%RPD	RPDLimit	Qual
Benzene	0.92	0.025	1.000	0	92.3	80	120			
Toluene	0.94	0.050	1.000	0	94.4	80	120			
Ethylbenzene	0.96	0.050	1.000	0	95.6	80	120			
Xylenes, Total	2.9	0.10	3.000	0	95.7	80	120			
Surr: 4-Bromofluorobenzene	1.0		1.000		100	80	120			

Sample ID: 2009004-001ams SampType: MS TestCode: EPA Method 8021B: Volatiles Client ID: Wash FS01 Batch ID: R71524 RunNo: 71524 Prep Date: Analysis Date: 9/1/2020 SeqNo: 2498961 Units: mg/Kg Analyte Result PQL SPK value SPK Ref Val %REC LowLimit HighLimit %RPD **RPDLimit** Qual 96.8 76.3 0.87 0.022 0.8985 120 Benzene O Toluene 0.87 0.045 0.8985 0 96.8 78.5 120 0 97.5 78.1 Ethylbenzene 0.88 0.045 0.8985 124 Xylenes, Total 2.6 0.090 2.695 0 97.7 79.3 125

Sample ID: 2009004-001amsd SampType: MSD TestCode: EPA Method 8021B: Volatiles

0.8985

Client ID: Wash FS01 Batch ID: R71524 RunNo: 71524

0.96

Prep Date:	Analysis [Date: 9/	1/2020	5	SeqNo: 2	498962	Units: mg/K	(g		
Analyte	Result	PQL	SPK value	SPK Ref Val	%REC	LowLimit	HighLimit	%RPD	RPDLimit	Qual
Benzene	0.86	0.022	0.8985	0	96.0	76.3	120	0.820	20	
Toluene	0.87	0.045	0.8985	0	96.6	78.5	120	0.217	20	
Ethylbenzene	0.88	0.045	0.8985	0	98.2	78.1	124	0.664	20	
Xylenes, Total	2.7	0.090	2.695	0	98.7	79.3	125	1.09	20	
Surr: 4-Bromofluorobenzene	0.98		0.8985		109	80	120	0	0	

Qualifiers:

* Value exceeds Maximum Contaminant Level

D Sample Diluted Due to Matrix

Surr: 4-Bromofluorobenzene

H Holding times for preparation or analysis exceeded

ND Not Detected at the Reporting Limit

PQL Practical Quanitative Limit

S % Recovery outside of range due to dilution or matrix

B Analyte detected in the associated Method Blank

106

80

120

E Value above quantitation range

J Analyte detected below quantitation limits

P Sample pH Not In Range

RL Reporting Limit

Page 41 of 44

Hall Environmental Analysis Laboratory, Inc.

WO#: **2009004**

09-Sep-20

Client: LTE

Project: Chaco 2308 03L 405H

Sample ID: 100ng Ics	S	TestCode: EPA Method 8260B: Volatiles Short List									
Client ID: LCSS	Batcl	n ID: R7	1559	F	RunNo: 7	1559					
Prep Date:	Analysis D	ate: 9/	1/2020	S	SeqNo: 2	499776	Units: mg/k	(g			
Analyte	PQL	SPK value	SPK Ref Val	%REC	LowLimit	HighLimit	%RPD	RPDLimit	Qual		
Benzene	0.89	0.025	1.000	0	88.7	70	130				
Toluene	1.1	0.050	1.000	0	106	70	130				
Surr: 1,2-Dichloroethane-d4	0.46		0.5000		91.8	70	130				
Surr: 4-Bromofluorobenzene	0.49		0.5000		98.4	70	130				
Surr: Dibromofluoromethane	0.45		0.5000		90.4	70	130				
Surr: Toluene-d8	0.52		0.5000		103	70	130				

Sample ID: 2009004-020ams	Samp	Гуре: М	3	TestCode: EPA Method 8260B: Volatiles Short List							
Client ID: Wash SW03	Batc	h ID: R7	1559	F	RunNo: 7	1559					
Prep Date:	Analysis [Date: 9/	2/2020	9	SeqNo: 2	499779	Units: mg/k	(g			
Analyte	Result	PQL	SPK value	SPK Ref Val	%REC	LowLimit	HighLimit	%RPD	RPDLimit	Qual	
Benzene	0.87	0.023	0.9381	0	92.3	67.9	137				
Toluene	1.0	0.047	0.9381	0	109	70	130				
Surr: 1,2-Dichloroethane-d4	0.43		0.4690		91.9	70	130				
Surr: 4-Bromofluorobenzene	0.45		0.4690		95.6	70	130				
Surr: Dibromofluoromethane	0.44		0.4690		94.3	70	130				
Surr: Toluene-d8	0.50		0.4690		106	70	130				

Sample ID: 2009004-020amsd	I SampT	ype: MS	SD	Tes	8260B: Volatiles Short List							
Client ID: Wash SW03	Batch	n ID: R7	1559	F	RunNo: 7	1559						
Prep Date:	Analysis D	oate: 9/ 2	2/2020	9	SeqNo: 2	499781	Units: mg/K	g				
Analyte	Result	PQL	SPK value	SPK Ref Val	%REC	%REC LowLimit		%RPD	RPDLimit	Qual		
Benzene	0.82	0.023	0.9381	0	87.0	67.9	137	5.91	20	•		
Toluene	0.95	0.047	0.9381	0	102	70	130	6.92	20			
Surr: 1,2-Dichloroethane-d4	0.43		0.4690		91.4	70	130	0	0			
Surr: 4-Bromofluorobenzene	0.45		0.4690		96.8	70	130	0	0			
Surr: Dibromofluoromethane	0.43		0.4690		92.5	70	130	0	0			
Surr: Toluene-d8	0.48		0.4690		102	70	130	0	0			

Sample ID: mb1	SampT	BLK	TestCode: EPA Method 8260B: Volatiles Short List									
Client ID: PBS	Batch	n ID: R7	1559	R	tunNo: 7	1559						
Prep Date:	Analysis D	ate: 9/	1/2020	S	SeqNo: 2	499798	Units: mg/K	g				
Analyte	Result PQL SPK value SPK R		SPK Ref Val	%REC	LowLimit	t HighLimit %RPD		RPDLimit	Qual			
Benzene	ND	0.025										
Toluene	ND	0.050										
Ethylbenzene	ND	0.050										
Xylenes, Total	ND	0.10										

Qualifiers:

- Value exceeds Maximum Contaminant Level.
- D Sample Diluted Due to Matrix
- H Holding times for preparation or analysis exceeded
- ND Not Detected at the Reporting Limit
- PQL Practical Quanitative Limit

- B Analyte detected in the associated Method Blank
- E Value above quantitation range
- J Analyte detected below quantitation limits
- P Sample pH Not In Range
- RL Reporting Limit

Page 42 of 44

Hall Environmental Analysis Laboratory, Inc.

WO#: **2009004**

09-Sep-20

Client: LTE

Project: Chaco 2308 03L 405H

Sample ID: mb1	SampT	уре: МЕ	BLK	Tes	tCode: El	iles Short	List			
Client ID: PBS	Batch	1D: R7	1559	F	RunNo: 7	1559				
Prep Date:	Analysis D	ate: 9/	1/2020	9	SeqNo: 24	499798	Units: mg/K	ίg		
Analyte	Result	PQL	SPK value	SPK Ref Val	%REC	LowLimit	HighLimit	%RPD	RPDLimit	Qual
Surr: 1,2-Dichloroethane-d4	0.47		0.5000		94.9	70	130			
Surr: 4-Bromofluorobenzene	0.50		0.5000		100	70	130			
Surr: Dibromofluoromethane	0.45		0.5000		90.4	70	130			
Surr: Toluene-d8	0.52		0.5000		103	70	130			

Qualifiers:

- Value exceeds Maximum Contaminant Level.
- D Sample Diluted Due to Matrix
- H Holding times for preparation or analysis exceeded
- ND Not Detected at the Reporting Limit
- PQL Practical Quanitative Limit

- B Analyte detected in the associated Method Blank
- E Value above quantitation range
- J Analyte detected below quantitation limits
- P Sample pH Not In Range
- RL Reporting Limit

Page 43 of 44

Hall Environmental Analysis Laboratory, Inc.

WO#: **2009004**

09-Sep-20

Client: LTE

Project: Chaco 2308 03L 405H

Sample ID: 2.5ug gro Ics SampType: LCS TestCode: EPA Method 8015D Mod: Gasoline Range Client ID: LCSS Batch ID: G71559 RunNo: 71559 Prep Date: Analysis Date: 9/1/2020 SeqNo: 2499999 Units: mq/Kq SPK value SPK Ref Val %REC %RPD **RPDLimit** Analyte Result PQL LowLimit HighLimit Qual 25.00 Gasoline Range Organics (GRO) 24 5.0 Λ 96.5 70 130 Surr: BFB 470 500.0 93.5 70 130

Sample ID: 2009004-021ams TestCode: EPA Method 8015D Mod: Gasoline Range SampType: MS Client ID: Wash SW04 Batch ID: G71559 RunNo: 71559 Prep Date: SeqNo: 2500002 Analysis Date: 9/1/2020 Units: mg/Kg Analyte Result PQL SPK value SPK Ref Val %REC LowLimit HighLimit %RPD **RPDLimit** Qual Gasoline Range Organics (GRO) 25 5.4 27.12 O 92.8 49.2 122 Surr: BFB 530 542.3 97.8 70 130

Sample ID: 2009004-021amsd SampType: MSD TestCode: EPA Method 8015D Mod: Gasoline Range Client ID: Wash SW04 Batch ID: G71559 RunNo: 71559 Prep Date: Analysis Date: 9/1/2020 SeqNo: 2500003 Units: mg/Kg Result SPK value SPK Ref Val %REC HighLimit %RPD **RPDLimit** Analyte PQL LowLimit Qual Gasoline Range Organics (GRO) 24 5.4 27.12 0 89.2 49.2 122 4.00 20 Surr: BFB 70 510 0 542.3 93.5 130 0

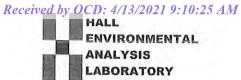
Sample ID: mb1 TestCode: EPA Method 8015D Mod: Gasoline Range SampType: MBLK Client ID: PBS Batch ID: G71559 RunNo: 71559 Prep Date: Analysis Date: 9/1/2020 SeqNo: 2500019 Units: mg/Kg SPK value SPK Ref Val %REC HighLimit %RPD **RPDLimit** Analyte Result PQL LowLimit Qual Gasoline Range Organics (GRO) ND 5.0 Surr: BFB 500 500.0 99.1 70 130

Qualifiers:

- Value exceeds Maximum Contaminant Level
- D Sample Diluted Due to Matrix
- H Holding times for preparation or analysis exceeded
- ND Not Detected at the Reporting Limit
- PQL Practical Quantitative Limit
- S % Recovery outside of range due to dilution or matrix

- B Analyte detected in the associated Method Blank
- E Value above quantitation range
- J Analyte detected below quantitation limits
- P Sample pH Not In Range
- RL Reporting Limit

Page 44 of 44



Hall Environmental Analysis Laboratory 4901 Hawkins NE Albuquerque, NM 87109 TEL: 505-345-3975 FAX: 505-345-4107

Website: clients.hallenvironmental.com

Sample Log-In Check List

Client Name:	LTE		Work	Order Num	ber: 2009	004			RcptNo:	i
Received By:	Cheyenn	e Cason	9/1/202	0 8:00:00 A	М					
Completed By:	Isaiah Oi			0 8:22:38 A	М		I	0-1		
Reviewed By:	SPA	9.1.20	2 / 9:4.	5						
Chain of Cus	stody									
1. Is Chain of C	Custody com	plete?			Yes	V	No [Not I	Present	
2. How was the	sample deli	vered?			Couri	<u>er</u>				
Log In										
3. Was an atter	mpt made to	cool the samp	oles?		Yes	V	No [NA 🗆	
4. Were all sam	ples receive	d at a tempera	ature of >0° C	to 6.0°C	Yes	V	No [NA 🗆	
5. Sample(s) in	proper conta	ainer(s)?			Yes	v	No [
6. Sufficient san	nple volume	for indicated t	est(s)?		Yes	V	No []		
7. Are samples	(except VOA	and ONG) pr	operly preserve	d?	Yes	~	No 🗆	1		
8. Was preserva	ative added t	o bottles?			Yes		No 🗸		NA 🗆	
9. Received at le	east 1 vial wi	th headspace	<1/4" for AQ V	OA?	Yes		No 🗆]	NA 🗹	
10. Were any sa	mple contain	ers received b	oroken?		Yes		No 🔽	# of pre	eserved	/
11. Does paperw (Note discrep)		Yes	V	No 🗆	bottles	checked	12 unless noted)
12. Are matrices					Yes	/	No 🗆] A	djusted?	
13. Is it clear wha	nt analyses w	ere requested	1?		Yes	/	No [1	/	00.00
14. Were all hold (If no, notify of					Yes	V	No 🗆	CI	hecked by: J	2911/20
Special Hand	ling (if ap	plicable)								
15. Was client no	otified of all o	liscrepancies	with this order?		Yes		No [NA 🔽	
Person	Notified:			Date:						
By Wh	om:			Via:	eMai	1 🔲	Phone F	ax In Pe	erson	
Regard	ling:									
Client I	nstructions:									
16. Additional re	emarks:									
17. Cooler Info	rmation									
Cooler No			Seal Intact	Seal No	Seal Da	te	Signed By			
2	4.3 3.2	Good Good	Yes Yes							
-	U.L	0000	103							

Page 1 of 1

Turn-Around Time: Chain-of-Custody Record Rush 14-hour HALL ENVIRONMENTAL Client: TE ☐ Standard ANALYSIS LABORATORY Project Name: Quaco 2308 03L 405H www.hallenvironmental.com Mailing Address: 848 E > 4 Ac 4901 Hawkins NE - Albuquerque, NM 87109 Project #: Tel. 505-345-3975 Fax 505-345-4107 099520004 Phone #: **Analysis Request** Shude Comtenvicon Project Manager: email or Fax#: CI)F, Br, NO3, NO2, PO4, SO4 Total Coliform (Present/Absent) FPH:8015D(GRO / DRO / MRO) 8081 Pesticides/8082 PCB's TMB's (8021) Style QA/QC Package: PAHs by 8310 or 8270SIMS Standard ☐ Level 4 (Full Validation) Accreditation:

Az Compliance EDB (Method 504.1) Sampler: 8270 (Semi-VOA) □ NELAC ☐ Other On Ice: BTEX MTBE / RCRA 8 Metals ☐ EDD (Type) # of Coolers: 2 8260 (VOA) Cooler Temp(including CF): See Pendo TOG 9004 Container Preservative Sample Name Date Time Matrix Type and # Type FSOLA WASH FSOI 1-407 10 1000 001 1005 100% 1010 1015 FS06 101 F907 1001 F508 1025 WASH F509 1030 1038 WASH 1042

Relinquished by: Time: Date: 175 Relinquished by:

WASH

Received by:

Remarks:

3-1+0.1=3.2

Client: Mailing	Address	E		□ Standar Project Nan	ne:	Next Day		49	01 H	A	.N.	AL v.hal	YS lenvi	IS ironr	S L	AB al.com	OR/	ATO	
				Project #:						5-34						345-4			
Phone	#:				09951	0004						Α	naly	sis	Req	uest			
email o	r Fax#:			Project Mar			5	2					364			ent)	7		
QA/QC <u>"</u> ⊈Star	Package: idard		☐ Level 4 (Full Validation)		5 Hy.	de	TMB's (8021)	(TPH:8015D(GRO / DRO / MRO)	PCB's		8270SIMS		PO4,			nt/Abse			
Accred	itation:	□ Az Co	ompliance	Sampler:	5 Kyde	/		/DR	082	=	827		402,			ese			
□ NEL		□ Othe		On Ice:		□ No		RO	es/8	504.1)	0 or	sls	3,		'OA)	(Pr			
	(Type) ₋			# of Coolers	P(including CF): See	e Danvier (°C)	BTEX MTBE /	SD(G	sticid	thod	831	Meta	¥ .	(A)	V-im	liform			J)
Date	Time	Matrix	Sample Name	, , , , , , , , , , , , , , , , , , ,					8081 Pesticides/8082	EDB (Method	PAHs by 8310 or	RCRA 8 Metals	CI, F., Br., NO3, NO2, PO4, SO4	8260 (VOA)	8270 (Semi-VOA)	Total Coliform (Present/Absent)			
8/31	1050	50.1	WASH FS13	1-402	_	013	K	X					X						
	1055		WASH FS14			014	1	1											
	1057		WASH FSIS			015		1											
	1100		WASH FS16			016													
	1105		VASH FS17			017													
	1120		WASH SWOI			018									_, 1				
	1124		WASH SWOD			019													
	[129		WASH SWO3			070													
	1137		WASH SWOY			071											ПП		
	1135		WASH SWOS			077						14.							
	1146		WASH FWOG			023	1		J		1	Ĭ	1						
J	1145	4	WASH SWOT	4	4	624	1	4					Y						
Date: Time: Relinquished by:				Received by: Via: Date Time R				Remarks: 4.2 +0.1 = 4.3 3.1 +0.1 = 3.2 =											
Date:	Time:	Relinquish	ned by:	Received by:	Via:	Date Time 4/1/20 0860	3.	1 1	0.1	=3	, 2	c							

Client:	Chain LTI Address		ustody Record	Turn-Around □ Standard Project Nam Project #:	ERush e: Tuco 33	Next Day				A	www ins N	AL v.hal NE - 975	YS Ilenv Alb	rironi ouqu ax	ment erqu 505-	tal.co	BOF om M 871 -4107	RA1	ITA FOF	
Phone				E Terre IVI	09950	10004	A.	Ш	H			A	-	/sis	Req	uest				
email o QA/QC GA/QC	Package:		☐ Level 4 (Full Validation)	Project Mana	S Hyde	2	3's (8021)	/ DRO / MRO)	PCB's		8270SIMS		, PO4, SO4			nt/Absent)				in the second se
Accred NEL EDE		□ Az Co □ Othe	ompliance r	Sampler: On Ice: # of Coolers:	& Hyde Yes	□ No	MTBE / TMB'	5D(GRO/DF	8081 Pesticides/8082	EDB (Method 504.1)	8310 or 827	Vetals	F, Br, NO ₃ , NO ₂ ,	A)	mi-VOA)	Coliform (Present/Absent)				
Date	Time	Matrix	Sample Name	Container Type and #	Preservative Type		BTEX/ N	FPH:8015	8081 Pes	EDB (Met	PAHs by 8310 or	RCRA 8 Metals	Cy F. Br.	8260 (VOA)	8270 (Semi-VOA)	Total Coli				
8/31	1150	50:1	WASH SWOS	1407		075	*	X					1/4							
1	1154		WA915W05		1	076	1	1		2			1	-						
	1200		WASH SWID			027	1						1							
-	1204		WASH SWILL			078							1							
	1210		WASH SWIZ			079		1									_			
	1215		WASH SW13			0.36													7	
	1330		WASH SWIH			031														
	1225		WASH SWIS			032		1									\perp			
	1230		Letsy 5016			0.33									-					
	1235		WASH SUIF			034		1												
	600		SPOI			035								11	10					
0	1615	7	SPOD	W	1	036	1	4					4							
Date: 8/3/17/10 Date: 9/3/17/0	Date: Time: Relinquished by: 175 Date: Time: Relinquished by: 175 Date: Time: Relinquished by: 176 17			Received by: Received by:	Via: Via:	Date Time 8/31/2020 1757 Date Time 9/1/20 0800	Ren U 3	nark	s: - O.	15	4.3									



Hall Environmental Analysis Laboratory 4901 Hawkins NE Albuquerque, NM 87109 TEL: 505-345-3975 FAX: 505-345-4107 Website: clients.hallenvironmental.com

September 11, 2020

Stuart Hyde

LTE

848 East 2nd Avenue

Durango, CO 81301

TEL: (970) 946-1093

FAX:

RE: Chaco 2308 3L 405H OrderNo.: 2009304

Dear Stuart Hyde:

Hall Environmental Analysis Laboratory received 25 sample(s) on 9/4/2020 for the analyses presented in the following report.

These were analyzed according to EPA procedures or equivalent. To access our accredited tests please go to www.hallenvironmental.com or the state specific web sites. In order to properly interpret your results, it is imperative that you review this report in its entirety. See the sample checklist and/or the Chain of Custody for information regarding the sample receipt temperature and preservation. Data qualifiers or a narrative will be provided if the sample analysis or analytical quality control parameters require a flag. When necessary, data qualifiers are provided on both the sample analysis report and the QC summary report, both sections should be reviewed. All samples are reported, as received, unless otherwise indicated. Lab measurement of analytes considered field parameters that require analysis within 15 minutes of sampling such as pH and residual chlorine are qualified as being analyzed outside of the recommended holding time.

Please don't hesitate to contact HEAL for any additional information or clarifications.

ADHS Cert #AZ0682 -- NMED-DWB Cert #NM9425 -- NMED-Micro Cert #NM0901

Sincerely,

Andy Freeman

Laboratory Manager

andyl

4901 Hawkins NE

Albuquerque, NM 87109

Date Reported: 9/11/2020

Hall Environmental Analysis Laboratory, Inc.

CLIENT: LTE Client Sample ID: SW Area SW01

 Project:
 Chaco 2308 3L 405H
 Collection Date: 9/3/2020 10:30:00 AM

 Lab ID:
 2009304-001
 Matrix: MEOH (SOIL)
 Received Date: 9/4/2020 8:00:00 AM

Result **RL Qual Units** DF **Date Analyzed** Analyses **EPA METHOD 8015M/D: DIESEL RANGE ORGANICS** Analyst: mb Diesel Range Organics (DRO) ND 9.7 mg/Kg 1 9/6/2020 6:28:58 AM Motor Oil Range Organics (MRO) ND 48 mg/Kg 1 9/6/2020 6:28:58 AM Surr: DNOP 69.3 30.4-154 %Rec 1 9/6/2020 6:28:58 AM **EPA METHOD 8015D: GASOLINE RANGE** Analyst: RAA Gasoline Range Organics (GRO) ND 9/5/2020 1:21:22 AM 4.0 mg/Kg 1 Surr: BFB 93.9 75.3-105 %Rec 1 9/5/2020 1:21:22 AM **EPA METHOD 8021B: VOLATILES** Analyst: RAA Benzene ND 9/5/2020 1:21:22 AM 0.020 mg/Kg 1 Toluene ND 0.040 mg/Kg 1 9/5/2020 1:21:22 AM Ethylbenzene ND 0.040 mg/Kg 1 9/5/2020 1:21:22 AM Xylenes, Total ND 0.080 mg/Kg 1 9/5/2020 1:21:22 AM Surr: 4-Bromofluorobenzene 99.1 80-120 %Rec 1 9/5/2020 1:21:22 AM **EPA METHOD 300.0: ANIONS** Analyst: MRA Chloride 1000 60 9/6/2020 4:00:29 AM ma/Ka 20

Refer to the QC Summary report and sample login checklist for flagged QC data and preservation information.

Qualifiers:

- Value exceeds Maximum Contaminant Level.
- D Sample Diluted Due to Matrix
- H Holding times for preparation or analysis exceeded
- ND Not Detected at the Reporting Limit
- PQL Practical Quanitative Limit
- S % Recovery outside of range due to dilution or matrix

- B Analyte detected in the associated Method Blank
- E Value above quantitation range
- J Analyte detected below quantitation limits
- P Sample pH Not In Range
- RL Reporting Limit

Page 1 of 37

Date Reported: 9/11/2020

Hall Environmental Analysis Laboratory, Inc.

CLIENT: LTE Client Sample ID: SW Area SW02

Project: Chaco 2308 3L 405H **Collection Date:** 9/3/2020 10:33:00 AM

Lab ID: 2009304-002 **Matrix:** MEOH (SOIL) **Received Date:** 9/4/2020 8:00:00 AM

Analyses	Result	RL Qu	al Units	DF	Date Analyzed
EPA METHOD 8015M/D: DIESEL RANGE ORG	ANICS				Analyst: mb
Diesel Range Organics (DRO)	ND	9.7	mg/Kg	1	9/6/2020 7:41:43 AM
Motor Oil Range Organics (MRO)	ND	48	mg/Kg	1	9/6/2020 7:41:43 AM
Surr: DNOP	65.4	30.4-154	%Rec	1	9/6/2020 7:41:43 AM
EPA METHOD 8015D: GASOLINE RANGE					Analyst: RAA
Gasoline Range Organics (GRO)	ND	3.7	mg/Kg	1	9/5/2020 1:44:44 AM
Surr: BFB	94.2	75.3-105	%Rec	1	9/5/2020 1:44:44 AM
EPA METHOD 8021B: VOLATILES					Analyst: RAA
Benzene	ND	0.019	mg/Kg	1	9/5/2020 1:44:44 AM
Toluene	ND	0.037	mg/Kg	1	9/5/2020 1:44:44 AM
Ethylbenzene	ND	0.037	mg/Kg	1	9/5/2020 1:44:44 AM
Xylenes, Total	ND	0.075	mg/Kg	1	9/5/2020 1:44:44 AM
Surr: 4-Bromofluorobenzene	98.0	80-120	%Rec	1	9/5/2020 1:44:44 AM
EPA METHOD 300.0: ANIONS					Analyst: CAS
Chloride	280	60	mg/Kg	20	9/6/2020 11:47:02 AM

Refer to the QC Summary report and sample login checklist for flagged QC data and preservation information.

Qualifiers:

- Value exceeds Maximum Contaminant Level.
- D Sample Diluted Due to Matrix
- H Holding times for preparation or analysis exceeded
- ND Not Detected at the Reporting Limit
- PQL Practical Quanitative Limit
- S % Recovery outside of range due to dilution or matrix

- B Analyte detected in the associated Method Blank
- E Value above quantitation range
- J Analyte detected below quantitation limits
- P Sample pH Not In Range
- RL Reporting Limit

Page 2 of 37

Date Reported: 9/11/2020

Hall Environmental Analysis Laboratory, Inc.

CLIENT: LTE Client Sample ID: SW Area SW03

Project: Chaco 2308 3L 405H **Collection Date:** 9/3/2020 10:36:00 AM

Lab ID: 2009304-003 **Matrix:** MEOH (SOIL) **Received Date:** 9/4/2020 8:00:00 AM

Analyses	Result	RL Qu	al Units	DF	Date Analyzed
EPA METHOD 8015M/D: DIESEL RANGE ORG				Analyst: mb	
Diesel Range Organics (DRO)	ND	9.5	mg/Kg	1	9/6/2020 8:30:18 AM
Motor Oil Range Organics (MRO)	ND	47	mg/Kg	1	9/6/2020 8:30:18 AM
Surr: DNOP	78.1	30.4-154	%Rec	1	9/6/2020 8:30:18 AM
EPA METHOD 8015D: GASOLINE RANGE					Analyst: RAA
Gasoline Range Organics (GRO)	ND	4.0	mg/Kg	1	9/5/2020 2:08:15 AM
Surr: BFB	93.7	75.3-105	%Rec	1	9/5/2020 2:08:15 AM
EPA METHOD 8021B: VOLATILES					Analyst: RAA
Benzene	ND	0.020	mg/Kg	1	9/5/2020 2:08:15 AM
Toluene	ND	0.040	mg/Kg	1	9/5/2020 2:08:15 AM
Ethylbenzene	ND	0.040	mg/Kg	1	9/5/2020 2:08:15 AM
Xylenes, Total	ND	0.081	mg/Kg	1	9/5/2020 2:08:15 AM
Surr: 4-Bromofluorobenzene	98.2	80-120	%Rec	1	9/5/2020 2:08:15 AM
EPA METHOD 300.0: ANIONS					Analyst: CAS
Chloride	630	60	mg/Kg	20	9/6/2020 12:24:15 PM

Refer to the QC Summary report and sample login checklist for flagged QC data and preservation information.

Qualifiers:

- Value exceeds Maximum Contaminant Level.
- D Sample Diluted Due to Matrix
- H Holding times for preparation or analysis exceeded
- ND Not Detected at the Reporting Limit
- PQL Practical Quanitative Limit
- S % Recovery outside of range due to dilution or matrix

- B Analyte detected in the associated Method Blank
- E Value above quantitation range
- J Analyte detected below quantitation limits
- P Sample pH Not In Range
- RL Reporting Limit

Page 3 of 37

Date Reported: 9/11/2020

Hall Environmental Analysis Laboratory, Inc.

CLIENT: LTE Client Sample ID: SW Area SW04

Project: Chaco 2308 3L 405H **Collection Date:** 9/3/2020 10:40:00 AM

Lab ID: 2009304-004 **Matrix:** MEOH (SOIL) **Received Date:** 9/4/2020 8:00:00 AM

Analyses	Result	RL Qu	al Units	DF	Date Analyzed
EPA METHOD 8015M/D: DIESEL RANGE ORG				Analyst: mb	
Diesel Range Organics (DRO)	ND	9.7	mg/Kg	1	9/6/2020 8:54:29 AM
Motor Oil Range Organics (MRO)	ND	48	mg/Kg	1	9/6/2020 8:54:29 AM
Surr: DNOP	67.4	30.4-154	%Rec	1	9/6/2020 8:54:29 AM
EPA METHOD 8015D: GASOLINE RANGE					Analyst: RAA
Gasoline Range Organics (GRO)	ND	4.0	mg/Kg	1	9/5/2020 2:31:51 AM
Surr: BFB	93.9	75.3-105	%Rec	1	9/5/2020 2:31:51 AM
EPA METHOD 8021B: VOLATILES					Analyst: RAA
Benzene	ND	0.020	mg/Kg	1	9/5/2020 2:31:51 AM
Toluene	ND	0.040	mg/Kg	1	9/5/2020 2:31:51 AM
Ethylbenzene	ND	0.040	mg/Kg	1	9/5/2020 2:31:51 AM
Xylenes, Total	ND	0.081	mg/Kg	1	9/5/2020 2:31:51 AM
Surr: 4-Bromofluorobenzene	98.4	80-120	%Rec	1	9/5/2020 2:31:51 AM
EPA METHOD 300.0: ANIONS					Analyst: CAS
Chloride	1000	60	mg/Kg	20	9/6/2020 1:01:27 PM

Refer to the QC Summary report and sample login checklist for flagged QC data and preservation information.

Qualifiers:

- Value exceeds Maximum Contaminant Level.
- D Sample Diluted Due to Matrix
- H Holding times for preparation or analysis exceeded
- ND Not Detected at the Reporting Limit
- PQL Practical Quanitative Limit
- S % Recovery outside of range due to dilution or matrix

- B Analyte detected in the associated Method Blank
- E Value above quantitation range
- J Analyte detected below quantitation limits
- P Sample pH Not In Range
- RL Reporting Limit

Page 4 of 37

Date Reported: 9/11/2020

Hall Environmental Analysis Laboratory, Inc.

CLIENT: LTE Client Sample ID: SW Area SW05

Project: Chaco 2308 3L 405H **Collection Date:** 9/3/2020 10:43:00 AM

Lab ID: 2009304-005 **Matrix:** MEOH (SOIL) **Received Date:** 9/4/2020 8:00:00 AM

Analyses	Result	RL Qu	al Units	DF	Date Analyzed
EPA METHOD 8015M/D: DIESEL RANGE ORG	ANICS				Analyst: mb
Diesel Range Organics (DRO)	ND	9.2	mg/Kg	1	9/6/2020 9:18:52 AM
Motor Oil Range Organics (MRO)	ND	46	mg/Kg	1	9/6/2020 9:18:52 AM
Surr: DNOP	59.9	30.4-154	%Rec	1	9/6/2020 9:18:52 AM
EPA METHOD 8015D: GASOLINE RANGE					Analyst: NSB
Gasoline Range Organics (GRO)	ND	4.0	mg/Kg	1	9/6/2020 3:22:31 AM
Surr: BFB	93.0	75.3-105	%Rec	1	9/6/2020 3:22:31 AM
EPA METHOD 8021B: VOLATILES					Analyst: NSB
Benzene	ND	0.020	mg/Kg	1	9/6/2020 3:22:31 AM
Toluene	ND	0.040	mg/Kg	1	9/6/2020 3:22:31 AM
Ethylbenzene	ND	0.040	mg/Kg	1	9/6/2020 3:22:31 AM
Xylenes, Total	ND	0.080	mg/Kg	1	9/6/2020 3:22:31 AM
Surr: 4-Bromofluorobenzene	97.4	80-120	%Rec	1	9/6/2020 3:22:31 AM
EPA METHOD 300.0: ANIONS					Analyst: CAS
Chloride	ND	60	mg/Kg	20	9/6/2020 1:13:52 PM

Refer to the QC Summary report and sample login checklist for flagged QC data and preservation information.

Qualifiers:

- Value exceeds Maximum Contaminant Level.
- D Sample Diluted Due to Matrix
- H Holding times for preparation or analysis exceeded
- ND Not Detected at the Reporting Limit
- PQL Practical Quanitative Limit
- S % Recovery outside of range due to dilution or matrix

- B Analyte detected in the associated Method Blank
- E Value above quantitation range
- J Analyte detected below quantitation limits
- P Sample pH Not In Range
- RL Reporting Limit

Page 5 of 37

Date Reported: 9/11/2020

Hall Environmental Analysis Laboratory, Inc.

CLIENT: LTE Client Sample ID: SW Area SW06

Project: Chaco 2308 3L 405H **Collection Date:** 9/3/2020 10:46:00 AM

Lab ID: 2009304-006 **Matrix:** MEOH (SOIL) **Received Date:** 9/4/2020 8:00:00 AM

Analyses	Result	RL Qu	al Units	DF	Date Analyzed
EPA METHOD 8015M/D: DIESEL RANGE ORG	Analyst: mb				
Diesel Range Organics (DRO)	ND	9.8	mg/Kg	1	9/6/2020 9:43:07 AM
Motor Oil Range Organics (MRO)	ND	49	mg/Kg	1	9/6/2020 9:43:07 AM
Surr: DNOP	68.1	30.4-154	%Rec	1	9/6/2020 9:43:07 AM
EPA METHOD 8015D: GASOLINE RANGE					Analyst: NSB
Gasoline Range Organics (GRO)	ND	3.6	mg/Kg	1	9/6/2020 3:46:04 AM
Surr: BFB	95.2	75.3-105	%Rec	1	9/6/2020 3:46:04 AM
EPA METHOD 8021B: VOLATILES					Analyst: NSB
Benzene	ND	0.018	mg/Kg	1	9/6/2020 3:46:04 AM
Toluene	ND	0.036	mg/Kg	1	9/6/2020 3:46:04 AM
Ethylbenzene	ND	0.036	mg/Kg	1	9/6/2020 3:46:04 AM
Xylenes, Total	ND	0.071	mg/Kg	1	9/6/2020 3:46:04 AM
Surr: 4-Bromofluorobenzene	99.3	80-120	%Rec	1	9/6/2020 3:46:04 AM
EPA METHOD 300.0: ANIONS					Analyst: CAS
Chloride	ND	60	mg/Kg	20	9/6/2020 1:51:06 PM

Refer to the QC Summary report and sample login checklist for flagged QC data and preservation information.

Qualifiers:

- Value exceeds Maximum Contaminant Level.
- D Sample Diluted Due to Matrix
- H Holding times for preparation or analysis exceeded
- ND Not Detected at the Reporting Limit
- PQL Practical Quanitative Limit
- S % Recovery outside of range due to dilution or matrix

- B Analyte detected in the associated Method Blank
- E Value above quantitation range
- J Analyte detected below quantitation limits
- P Sample pH Not In Range
- RL Reporting Limit

Page 6 of 37

Date Reported: 9/11/2020

Hall Environmental Analysis Laboratory, Inc.

CLIENT: LTE Client Sample ID: SW Area SW07

 Project:
 Chaco 2308 3L 405H
 Collection Date: 9/3/2020 10:50:00 AM

 Lab ID:
 2009304-007
 Matrix: MEOH (SOIL)
 Received Date: 9/4/2020 8:00:00 AM

Result **RL Qual Units** DF **Date Analyzed** Analyses **EPA METHOD 8015M/D: DIESEL RANGE ORGANICS** Analyst: mb Diesel Range Organics (DRO) ND 9.8 mg/Kg 1 9/6/2020 10:07:32 AM Motor Oil Range Organics (MRO) ND 49 mg/Kg 1 9/6/2020 10:07:32 AM Surr: DNOP 63.9 30.4-154 %Rec 1 9/6/2020 10:07:32 AM **EPA METHOD 8015D: GASOLINE RANGE** Analyst: NSB Gasoline Range Organics (GRO) ND 9/6/2020 4:09:26 AM 3.8 mg/Kg 1 Surr: BFB 92.0 75.3-105 %Rec 1 9/6/2020 4:09:26 AM **EPA METHOD 8021B: VOLATILES** Analyst: NSB Benzene ND 0.019 mg/Kg 9/6/2020 4:09:26 AM 1 Toluene ND 0.038 mg/Kg 1 9/6/2020 4:09:26 AM Ethylbenzene ND 0.038 mg/Kg 1 9/6/2020 4:09:26 AM Xylenes, Total ND 0.077 mg/Kg 1 9/6/2020 4:09:26 AM Surr: 4-Bromofluorobenzene 97.2 80-120 %Rec 1 9/6/2020 4:09:26 AM Analyst: CAS **EPA METHOD 300.0: ANIONS** Chloride ND 60 9/6/2020 2:03:30 PM ma/Ka 20

Refer to the QC Summary report and sample login checklist for flagged QC data and preservation information.

Qualifiers:

- Value exceeds Maximum Contaminant Level.
- D Sample Diluted Due to Matrix
- H Holding times for preparation or analysis exceeded
- ND Not Detected at the Reporting Limit
- PQL Practical Quanitative Limit
- S % Recovery outside of range due to dilution or matrix

- B Analyte detected in the associated Method Blank
- E Value above quantitation range
- J Analyte detected below quantitation limits
- P Sample pH Not In Range
- RL Reporting Limit

Page 7 of 37

Date Reported: 9/11/2020

Hall Environmental Analysis Laboratory, Inc.

CLIENT: LTE Client Sample ID: SW Area SW08

Project: Chaco 2308 3L 405H **Collection Date:** 9/3/2020 10:53:00 AM

Lab ID: 2009304-008 **Matrix:** MEOH (SOIL) **Received Date:** 9/4/2020 8:00:00 AM

Analyses	Result	RL Qu	al Units	DF	Date Analyzed
EPA METHOD 8015M/D: DIESEL RANGE ORG	ANICS				Analyst: mb
Diesel Range Organics (DRO)	ND	9.6	mg/Kg	1	9/6/2020 10:31:48 AM
Motor Oil Range Organics (MRO)	ND	48	mg/Kg	1	9/6/2020 10:31:48 AM
Surr: DNOP	97.3	30.4-154	%Rec	1	9/6/2020 10:31:48 AM
EPA METHOD 8015D: GASOLINE RANGE					Analyst: NSB
Gasoline Range Organics (GRO)	ND	5.0	mg/Kg	1	9/6/2020 4:32:50 AM
Surr: BFB	96.1	75.3-105	%Rec	1	9/6/2020 4:32:50 AM
EPA METHOD 8021B: VOLATILES					Analyst: NSB
Benzene	ND	0.025	mg/Kg	1	9/6/2020 4:32:50 AM
Toluene	ND	0.050	mg/Kg	1	9/6/2020 4:32:50 AM
Ethylbenzene	ND	0.050	mg/Kg	1	9/6/2020 4:32:50 AM
Xylenes, Total	ND	0.10	mg/Kg	1	9/6/2020 4:32:50 AM
Surr: 4-Bromofluorobenzene	98.8	80-120	%Rec	1	9/6/2020 4:32:50 AM
EPA METHOD 300.0: ANIONS					Analyst: CAS
Chloride	ND	60	mg/Kg	20	9/6/2020 2:15:55 PM

Refer to the QC Summary report and sample login checklist for flagged QC data and preservation information.

Qualifiers:

- Value exceeds Maximum Contaminant Level.
- D Sample Diluted Due to Matrix
- H Holding times for preparation or analysis exceeded
- ND Not Detected at the Reporting Limit
- PQL Practical Quanitative Limit
- S % Recovery outside of range due to dilution or matrix

- B Analyte detected in the associated Method Blank
- E Value above quantitation range
- J Analyte detected below quantitation limits
- P Sample pH Not In Range
- RL Reporting Limit

Page 8 of 37

2009304-009

Lab ID:

Toluene

Chloride

Ethylbenzene

Xylenes, Total

Surr: 4-Bromofluorobenzene

EPA METHOD 300.0: ANIONS

Analytical Report Lab Order 2009304

Received Date: 9/4/2020 8:00:00 AM

Date Reported: 9/11/2020

9/6/2020 4:56:12 AM

9/6/2020 4:56:12 AM

9/6/2020 4:56:12 AM

9/6/2020 4:56:12 AM

9/6/2020 2:28:19 PM

Analyst: CAS

Hall Environmental Analysis Laboratory, Inc.

CLIENT: LTE Client Sample ID: SW Area SW09

Project: Chaco 2308 3L 405H Collection Date: 9/3/2020 10:56:00 AM Matrix: MEOH (SOIL)

Result **RL Qual Units** DF **Date Analyzed** Analyses **EPA METHOD 8015M/D: DIESEL RANGE ORGANICS** Analyst: mb Diesel Range Organics (DRO) ND 9.4 mg/Kg 1 9/6/2020 10:56:24 AM Motor Oil Range Organics (MRO) ND 47 mg/Kg 1 9/6/2020 10:56:24 AM Surr: DNOP 77.3 30.4-154 %Rec 1 9/6/2020 10:56:24 AM **EPA METHOD 8015D: GASOLINE RANGE** Analyst: NSB Gasoline Range Organics (GRO) ND 9/6/2020 4:56:12 AM 3.5 mg/Kg 1 Surr: BFB 95.5 75.3-105 %Rec 1 9/6/2020 4:56:12 AM **EPA METHOD 8021B: VOLATILES** Analyst: NSB Benzene ND 0.017 mg/Kg 9/6/2020 4:56:12 AM 1

ND

ND

ND

100

270

0.035

0.035

0.070

80-120

60

mg/Kg

mg/Kg

mg/Kg

%Rec

ma/Ka

1

1

1

1

20

Refer to the QC Summary report and sample login checklist for flagged QC data and preservation information.

Qualifiers:

- Value exceeds Maximum Contaminant Level.
- D Sample Diluted Due to Matrix
- Н Holding times for preparation or analysis exceeded
- ND Not Detected at the Reporting Limit
- Practical Quanitative Limit
- % Recovery outside of range due to dilution or matrix

- Analyte detected in the associated Method Blank
- E Value above quantitation range
- J Analyte detected below quantitation limits
- Sample pH Not In Range
- Reporting Limit RL

Page 9 of 37

Date Reported: 9/11/2020

Hall Environmental Analysis Laboratory, Inc.

CLIENT: LTE Client Sample ID: SW Area FS01

 Project:
 Chaco 2308 3L 405H
 Collection Date: 9/3/2020 11:20:00 AM

 Lab ID:
 2009304-010
 Matrix: MEOH (SOIL)
 Received Date: 9/4/2020 8:00:00 AM

Analyses	Result	RL Qu	al Units	DF	Date Analyzed
EPA METHOD 8015M/D: DIESEL RANGE ORG				Analyst: mb	
Diesel Range Organics (DRO)	ND	9.2	mg/Kg	1	9/6/2020 11:20:40 AM
Motor Oil Range Organics (MRO)	ND	46	mg/Kg	1	9/6/2020 11:20:40 AM
Surr: DNOP	73.8	30.4-154	%Rec	1	9/6/2020 11:20:40 AM
EPA METHOD 8015D: GASOLINE RANGE					Analyst: NSB
Gasoline Range Organics (GRO)	ND	4.3	mg/Kg	1	9/6/2020 5:20:04 AM
Surr: BFB	98.7	75.3-105	%Rec	1	9/6/2020 5:20:04 AM
EPA METHOD 8021B: VOLATILES					Analyst: NSB
Benzene	ND	0.021	mg/Kg	1	9/6/2020 5:20:04 AM
Toluene	ND	0.043	mg/Kg	1	9/6/2020 5:20:04 AM
Ethylbenzene	ND	0.043	mg/Kg	1	9/6/2020 5:20:04 AM
Xylenes, Total	ND	0.085	mg/Kg	1	9/6/2020 5:20:04 AM
Surr: 4-Bromofluorobenzene	100	80-120	%Rec	1	9/6/2020 5:20:04 AM
EPA METHOD 300.0: ANIONS					Analyst: CAS
Chloride	220	60	mg/Kg	20	9/6/2020 2:40:43 PM

Refer to the QC Summary report and sample login checklist for flagged QC data and preservation information.

Qualifiers:

- Value exceeds Maximum Contaminant Level.
- D Sample Diluted Due to Matrix
- H Holding times for preparation or analysis exceeded
- ND Not Detected at the Reporting Limit
- PQL Practical Quanitative Limit
- S % Recovery outside of range due to dilution or matrix

- B Analyte detected in the associated Method Blank
- E Value above quantitation range
- J Analyte detected below quantitation limits
- P Sample pH Not In Range
- RL Reporting Limit

Page 10 of 37

Xylenes, Total

Chloride

Surr: 4-Bromofluorobenzene

EPA METHOD 300.0: ANIONS

Analytical Report Lab Order 2009304

Date Reported: 9/11/2020

Hall Environmental Analysis Laboratory, Inc.

CLIENT: LTE Client Sample ID: SW Area FS02

 Project:
 Chaco 2308 3L 405H
 Collection Date: 9/3/2020 11:23:00 AM

 Lab ID:
 2009304-011
 Matrix: MEOH (SOIL)
 Received Date: 9/4/2020 8:00:00 AM

Result **RL Qual Units** DF **Date Analyzed** Analyses **EPA METHOD 8015M/D: DIESEL RANGE ORGANICS** Analyst: mb Diesel Range Organics (DRO) ND 9.3 mg/Kg 1 9/6/2020 11:45:05 AM Motor Oil Range Organics (MRO) ND 46 mg/Kg 1 9/6/2020 11:45:05 AM Surr: DNOP 75.3 30.4-154 %Rec 1 9/6/2020 11:45:05 AM **EPA METHOD 8015D: GASOLINE RANGE** Analyst: NSB Gasoline Range Organics (GRO) ND 9/6/2020 5:44:05 AM 5.1 mg/Kg 1 Surr: BFB 98.1 75.3-105 %Rec 1 9/6/2020 5:44:05 AM **EPA METHOD 8021B: VOLATILES** Analyst: NSB Benzene ND 0.025 mg/Kg 9/6/2020 5:44:05 AM 1 Toluene ND 0.051 mg/Kg 1 9/6/2020 5:44:05 AM Ethylbenzene ND 0.051 mg/Kg 1 9/6/2020 5:44:05 AM

ND

103

540

0.10

60

80-120

mg/Kg

%Rec

ma/Ka

1

1

20

9/6/2020 5:44:05 AM

9/6/2020 5:44:05 AM

9/6/2020 2:53:08 PM

Analyst: CAS

Refer to the QC Summary report and sample login checklist for flagged QC data and preservation information.

Qualifiers:

- Value exceeds Maximum Contaminant Level.
- D Sample Diluted Due to Matrix
- H Holding times for preparation or analysis exceeded
- ND Not Detected at the Reporting Limit
- PQL Practical Quanitative Limit
- S % Recovery outside of range due to dilution or matrix

- B Analyte detected in the associated Method Blank
- E Value above quantitation range
- J Analyte detected below quantitation limits
- P Sample pH Not In Range
- RL Reporting Limit

Page 11 of 37

Date Reported: 9/11/2020

Hall Environmental Analysis Laboratory, Inc.

CLIENT: LTE Client Sample ID: SW Area FS03

 Project:
 Chaco 2308 3L 405H
 Collection Date: 9/3/2020 11:26:00 AM

 Lab ID:
 2009304-012
 Matrix: MEOH (SOIL)
 Received Date: 9/4/2020 8:00:00 AM

Result **RL Qual Units** DF **Date Analyzed** Analyses **EPA METHOD 8015M/D: DIESEL RANGE ORGANICS** Analyst: mb Diesel Range Organics (DRO) ND 9.1 mg/Kg 1 9/6/2020 12:09:21 PM Motor Oil Range Organics (MRO) ND 46 mg/Kg 1 9/6/2020 12:09:21 PM Surr: DNOP 74.1 30.4-154 %Rec 1 9/6/2020 12:09:21 PM **EPA METHOD 300.0: ANIONS** Analyst: CAS Chloride 460 9/6/2020 3:05:32 PM 60 mg/Kg 20 **EPA METHOD 8260B: VOLATILES SHORT LIST** Analyst: **DJF** ND 0.023 mg/Kg 9/5/2020 5:47:37 AM 1 Toluene ND 0.046 mg/Kg 9/5/2020 5:47:37 AM 1 Ethylbenzene ND 0.046 mg/Kg 1 9/5/2020 5:47:37 AM Xylenes, Total ND 0.093 mg/Kg 1 9/5/2020 5:47:37 AM Surr: 1.2-Dichloroethane-d4 92.9 70-130 %Rec 1 9/5/2020 5:47:37 AM Surr: 4-Bromofluorobenzene 100 70-130 %Rec 1 9/5/2020 5:47:37 AM Surr: Dibromofluoromethane 109 70-130 %Rec 1 9/5/2020 5:47:37 AM Surr: Toluene-d8 95.9 70-130 %Rec 1 9/5/2020 5:47:37 AM **EPA METHOD 8015D MOD: GASOLINE RANGE** Analyst: DJF Gasoline Range Organics (GRO) ND 9/5/2020 5:47:37 AM 4.6 mg/Kg 1 Surr: BFB 103 70-130 %Rec 1 9/5/2020 5:47:37 AM

Refer to the QC Summary report and sample login checklist for flagged QC data and preservation information.

Qualifiers:

- Value exceeds Maximum Contaminant Level.
- D Sample Diluted Due to Matrix
- H Holding times for preparation or analysis exceeded
- ND Not Detected at the Reporting Limit
- PQL Practical Quanitative Limit
- S % Recovery outside of range due to dilution or matrix

- B Analyte detected in the associated Method Blank
- E Value above quantitation range
- J Analyte detected below quantitation limits
- P Sample pH Not In Range
- RL Reporting Limit

Page 12 of 37

Hall Environmental Analysis Laboratory, Inc.

Date Reported: 9/11/2020

CLIENT: LTE Client Sample ID: SW Area FS04

 Project:
 Chaco 2308 3L 405H
 Collection Date: 9/3/2020 11:29:00 AM

 Lab ID:
 2009304-013
 Matrix: MEOH (SOIL)
 Received Date: 9/4/2020 8:00:00 AM

Analyses	Result	RL Qual	Units	DF	Date Analyzed	
EPA METHOD 8015M/D: DIESEL RANGE ORGAN	EPA METHOD 8015M/D: DIESEL RANGE ORGANICS					
Diesel Range Organics (DRO)	ND	9.1	mg/Kg	1	9/6/2020 12:33:44 PM	
Motor Oil Range Organics (MRO)	ND	46	mg/Kg	1	9/6/2020 12:33:44 PM	
Surr: DNOP	71.6	30.4-154	%Rec	1	9/6/2020 12:33:44 PM	
EPA METHOD 300.0: ANIONS					Analyst: CAS	
Chloride	230	60	mg/Kg	20	9/6/2020 3:17:57 PM	
EPA METHOD 8260B: VOLATILES SHORT LIST					Analyst: DJF	
Benzene	ND	0.025	mg/Kg	1	9/5/2020 6:16:05 AM	
Toluene	ND	0.050	mg/Kg	1	9/5/2020 6:16:05 AM	
Ethylbenzene	ND	0.050	mg/Kg	1	9/5/2020 6:16:05 AM	
Xylenes, Total	ND	0.10	mg/Kg	1	9/5/2020 6:16:05 AM	
Surr: 1,2-Dichloroethane-d4	96.1	70-130	%Rec	1	9/5/2020 6:16:05 AM	
Surr: 4-Bromofluorobenzene	102	70-130	%Rec	1	9/5/2020 6:16:05 AM	
Surr: Dibromofluoromethane	114	70-130	%Rec	1	9/5/2020 6:16:05 AM	
Surr: Toluene-d8	97.2	70-130	%Rec	1	9/5/2020 6:16:05 AM	
EPA METHOD 8015D MOD: GASOLINE RANGE					Analyst: DJF	
Gasoline Range Organics (GRO)	ND	5.0	mg/Kg	1	9/5/2020 6:16:05 AM	
Surr: BFB	107	70-130	%Rec	1	9/5/2020 6:16:05 AM	

Refer to the QC Summary report and sample login checklist for flagged QC data and preservation information.

Qualifiers:

- Value exceeds Maximum Contaminant Level.
- D Sample Diluted Due to Matrix
- H Holding times for preparation or analysis exceeded
- ND Not Detected at the Reporting Limit
- PQL Practical Quanitative Limit
- S % Recovery outside of range due to dilution or matrix

- B Analyte detected in the associated Method Blank
- E Value above quantitation range
- J Analyte detected below quantitation limits
- P Sample pH Not In Range
- RL Reporting Limit

ting Limit Page 13 of 37

CLIENT: LTE

Analytical ReportLab Order **2009304**

Date Reported: 9/11/2020

Hall Environmental Analysis Laboratory, Inc.

Client Sample ID: SW Area FS05

Project: Chaco 2308 3L 405H **Collection Date:** 9/3/2020 11:32:00 AM

Lab ID: 2009304-014 **Matrix:** MEOH (SOIL) **Received Date:** 9/4/2020 8:00:00 AM

Analyses	Result	RL Qu	al Units	DF	Date Analyzed
EPA METHOD 8015M/D: DIESEL RANGE O				Analyst: mb	
Diesel Range Organics (DRO)	ND	9.1	mg/Kg	1	9/6/2020 12:58:05 PM
Motor Oil Range Organics (MRO)	ND	46	mg/Kg	1	9/6/2020 12:58:05 PM
Surr: DNOP	53.6	30.4-154	%Rec	1	9/6/2020 12:58:05 PM
EPA METHOD 300.0: ANIONS					Analyst: CAS
Chloride	490	60	mg/Kg	20	9/6/2020 3:30:21 PM
EPA METHOD 8260B: VOLATILES SHORT	LIST				Analyst: DJF
Benzene	ND	0.025	mg/Kg	1	9/5/2020 6:44:33 AM
Toluene	ND	0.050	mg/Kg	1	9/5/2020 6:44:33 AM
Ethylbenzene	ND	0.050	mg/Kg	1	9/5/2020 6:44:33 AM
Xylenes, Total	ND	0.10	mg/Kg	1	9/5/2020 6:44:33 AM
Surr: 1,2-Dichloroethane-d4	94.3	70-130	%Rec	1	9/5/2020 6:44:33 AM
Surr: 4-Bromofluorobenzene	104	70-130	%Rec	1	9/5/2020 6:44:33 AM
Surr: Dibromofluoromethane	109	70-130	%Rec	1	9/5/2020 6:44:33 AM
Surr: Toluene-d8	95.3	70-130	%Rec	1	9/5/2020 6:44:33 AM
EPA METHOD 8015D MOD: GASOLINE RA	ANGE				Analyst: DJF
Gasoline Range Organics (GRO)	ND	5.0	mg/Kg	1	9/5/2020 6:44:33 AM
Surr: BFB	107	70-130	%Rec	1	9/5/2020 6:44:33 AM

Refer to the QC Summary report and sample login checklist for flagged QC data and preservation information.

Qualifiers:

- Value exceeds Maximum Contaminant Level.
- D Sample Diluted Due to Matrix
- H Holding times for preparation or analysis exceeded
- ND Not Detected at the Reporting Limit
- PQL Practical Quanitative Limit
- S % Recovery outside of range due to dilution or matrix

- B Analyte detected in the associated Method Blank
- E Value above quantitation range
- J Analyte detected below quantitation limits
- P Sample pH Not In Range
- RL Reporting Limit

Page 14 of 37

Date Reported: 9/11/2020

Hall Environmental Analysis Laboratory, Inc.

CLIENT: LTE Client Sample ID: SW Area FS06

 Project:
 Chaco 2308 3L 405H
 Collection Date: 9/3/2020 11:35:00 AM

 Lab ID:
 2009304-015
 Matrix: MEOH (SOIL)
 Received Date: 9/4/2020 8:00:00 AM

Analyses	Result	RL Q	ual Units	DF	Date Analyzed
EPA METHOD 8015M/D: DIESEL RANGE ORGAN	NICS				Analyst: mb
Diesel Range Organics (DRO)	ND	9.9	mg/Kg	1	9/6/2020 1:22:33 PM
Motor Oil Range Organics (MRO)	ND	49	mg/Kg	1	9/6/2020 1:22:33 PM
Surr: DNOP	65.7	30.4-154	%Rec	1	9/6/2020 1:22:33 PM
EPA METHOD 300.0: ANIONS					Analyst: CAS
Chloride	ND	59	mg/Kg	20	9/6/2020 3:42:46 PM
EPA METHOD 8260B: VOLATILES SHORT LIST					Analyst: DJF
Benzene	ND	0.026	mg/Kg	1	9/5/2020 7:13:13 AM
Toluene	ND	0.052	mg/Kg	1	9/5/2020 7:13:13 AM
Ethylbenzene	ND	0.052	mg/Kg	1	9/5/2020 7:13:13 AM
Xylenes, Total	ND	0.10	mg/Kg	1	9/5/2020 7:13:13 AM
Surr: 1,2-Dichloroethane-d4	99.2	70-130	%Rec	1	9/5/2020 7:13:13 AM
Surr: 4-Bromofluorobenzene	102	70-130	%Rec	1	9/5/2020 7:13:13 AM
Surr: Dibromofluoromethane	115	70-130	%Rec	1	9/5/2020 7:13:13 AM
Surr: Toluene-d8	96.4	70-130	%Rec	1	9/5/2020 7:13:13 AM
EPA METHOD 8015D MOD: GASOLINE RANGE					Analyst: DJF
Gasoline Range Organics (GRO)	ND	5.2	mg/Kg	1	9/5/2020 7:13:13 AM
Surr: BFB	106	70-130	%Rec	1	9/5/2020 7:13:13 AM

Refer to the QC Summary report and sample login checklist for flagged QC data and preservation information.

Qualifiers:

- Value exceeds Maximum Contaminant Level.
- D Sample Diluted Due to Matrix
- H Holding times for preparation or analysis exceeded
- ND Not Detected at the Reporting Limit
- PQL Practical Quanitative Limit
- S % Recovery outside of range due to dilution or matrix

- B Analyte detected in the associated Method Blank
- E Value above quantitation range
- J Analyte detected below quantitation limits
- P Sample pH Not In Range
- RL Reporting Limit

Page 15 of 37

Date Reported: 9/11/2020

Hall Environmental Analysis Laboratory, Inc.

CLIENT: LTE Client Sample ID: SW Area FS07

 Project:
 Chaco 2308 3L 405H
 Collection Date: 9/3/2020 11:38:00 AM

 Lab ID:
 2009304-016
 Matrix: MEOH (SOIL)
 Received Date: 9/4/2020 8:00:00 AM

Result **RL Qual Units** DF Analyses **Date Analyzed EPA METHOD 8015M/D: DIESEL RANGE ORGANICS** Analyst: mb Diesel Range Organics (DRO) ND 9.6 mg/Kg 1 9/6/2020 1:46:59 PM Motor Oil Range Organics (MRO) ND 48 mg/Kg 1 9/6/2020 1:46:59 PM Surr: DNOP 85.9 30.4-154 %Rec 1 9/6/2020 1:46:59 PM **EPA METHOD 300.0: ANIONS** Analyst: CAS Chloride ND 9/6/2020 4:20:00 PM 60 mg/Kg 20 **EPA METHOD 8260B: VOLATILES SHORT LIST** Analyst: **DJF** ND 0.023 mg/Kg 9/5/2020 7:41:52 AM 1 Toluene ND 0.045 mg/Kg 9/5/2020 7:41:52 AM 1 Ethylbenzene ND 0.045 mg/Kg 1 9/5/2020 7:41:52 AM Xylenes, Total ND 0.090 mg/Kg 1 9/5/2020 7:41:52 AM Surr: 1.2-Dichloroethane-d4 95.3 70-130 %Rec 1 9/5/2020 7:41:52 AM Surr: 4-Bromofluorobenzene 103 70-130 %Rec 1 9/5/2020 7:41:52 AM Surr: Dibromofluoromethane 70-130 %Rec 1 9/5/2020 7:41:52 AM 112 Surr: Toluene-d8 97.1 70-130 %Rec 1 9/5/2020 7:41:52 AM **EPA METHOD 8015D MOD: GASOLINE RANGE** Analyst: DJF Gasoline Range Organics (GRO) ND 9/5/2020 7:41:52 AM 4.5 mg/Kg 1 Surr: BFB 110 70-130 %Rec 1 9/5/2020 7:41:52 AM

Refer to the QC Summary report and sample login checklist for flagged QC data and preservation information.

Qualifiers:

- Value exceeds Maximum Contaminant Level.
- D Sample Diluted Due to Matrix
- H Holding times for preparation or analysis exceeded
- ND Not Detected at the Reporting Limit
- PQL Practical Quanitative Limit
- S % Recovery outside of range due to dilution or matrix

- B Analyte detected in the associated Method Blank
- E Value above quantitation range
- J Analyte detected below quantitation limits
- P Sample pH Not In Range
- RL Reporting Limit

Page 16 of 37

Date Reported: 9/11/2020

Hall Environmental Analysis Laboratory, Inc.

CLIENT: LTE Client Sample ID: SW Area FS08

 Project:
 Chaco 2308 3L 405H
 Collection Date: 9/3/2020 11:41:00 AM

 Lab ID:
 2009304-017
 Matrix: MEOH (SOIL)
 Received Date: 9/4/2020 8:00:00 AM

Analyses	Result	RL Qu	al Units	DF	Date Analyzed
EPA METHOD 8015M/D: DIESEL RANGE ORG	ANICS				Analyst: mb
Diesel Range Organics (DRO)	ND	9.9	mg/Kg	1	9/6/2020 2:11:28 PM
Motor Oil Range Organics (MRO)	ND	49	mg/Kg	1	9/6/2020 2:11:28 PM
Surr: DNOP	60.6	30.4-154	%Rec	1	9/6/2020 2:11:28 PM
EPA METHOD 300.0: ANIONS					Analyst: CAS
Chloride	ND	61	mg/Kg	20	9/6/2020 4:32:24 PM
EPA METHOD 8260B: VOLATILES SHORT LIS	ST				Analyst: DJF
Benzene	ND	0.023	mg/Kg	1	9/5/2020 8:10:22 AM
Toluene	ND	0.046	mg/Kg	1	9/5/2020 8:10:22 AM
Ethylbenzene	ND	0.046	mg/Kg	1	9/5/2020 8:10:22 AM
Xylenes, Total	ND	0.093	mg/Kg	1	9/5/2020 8:10:22 AM
Surr: 1,2-Dichloroethane-d4	96.8	70-130	%Rec	1	9/5/2020 8:10:22 AM
Surr: 4-Bromofluorobenzene	104	70-130	%Rec	1	9/5/2020 8:10:22 AM
Surr: Dibromofluoromethane	111	70-130	%Rec	1	9/5/2020 8:10:22 AM
Surr: Toluene-d8	94.5	70-130	%Rec	1	9/5/2020 8:10:22 AM
EPA METHOD 8015D MOD: GASOLINE RANG	E				Analyst: DJF
Gasoline Range Organics (GRO)	ND	4.6	mg/Kg	1	9/5/2020 8:10:22 AM
Surr: BFB	105	70-130	%Rec	1	9/5/2020 8:10:22 AM

Refer to the QC Summary report and sample login checklist for flagged QC data and preservation information.

Qualifiers:

- Value exceeds Maximum Contaminant Level.
- D Sample Diluted Due to Matrix
- H Holding times for preparation or analysis exceeded
- ND Not Detected at the Reporting Limit
- PQL Practical Quanitative Limit
- S % Recovery outside of range due to dilution or matrix

- B Analyte detected in the associated Method Blank
- E Value above quantitation range
- J Analyte detected below quantitation limits
- P Sample pH Not In Range
- RL Reporting Limit

Page 17 of 37

Date Reported: 9/11/2020

Hall Environmental Analysis Laboratory, Inc.

CLIENT: LTE Client Sample ID: SW Area FS09

 Project:
 Chaco 2308 3L 405H
 Collection Date: 9/3/2020 11:44:00 AM

 Lab ID:
 2009304-018
 Matrix: MEOH (SOIL)
 Received Date: 9/4/2020 8:00:00 AM

Analyses	Result	RL Qu	al Units	DF	Date Analyzed
EPA METHOD 8015M/D: DIESEL RANGE ORG	ANICS				Analyst: mb
Diesel Range Organics (DRO)	ND	9.4	mg/Kg	1	9/6/2020 2:35:48 PM
Motor Oil Range Organics (MRO)	ND	47	mg/Kg	1	9/6/2020 2:35:48 PM
Surr: DNOP	68.2	30.4-154	%Rec	1	9/6/2020 2:35:48 PM
EPA METHOD 300.0: ANIONS					Analyst: CAS
Chloride	ND	61	mg/Kg	20	9/6/2020 4:44:48 PM
EPA METHOD 8260B: VOLATILES SHORT LIS	Т				Analyst: DJF
Benzene	ND	0.019	mg/Kg	1	9/5/2020 8:38:50 AM
Toluene	ND	0.037	mg/Kg	1	9/5/2020 8:38:50 AM
Ethylbenzene	ND	0.037	mg/Kg	1	9/5/2020 8:38:50 AM
Xylenes, Total	ND	0.074	mg/Kg	1	9/5/2020 8:38:50 AM
Surr: 1,2-Dichloroethane-d4	94.3	70-130	%Rec	1	9/5/2020 8:38:50 AM
Surr: 4-Bromofluorobenzene	105	70-130	%Rec	1	9/5/2020 8:38:50 AM
Surr: Dibromofluoromethane	110	70-130	%Rec	1	9/5/2020 8:38:50 AM
Surr: Toluene-d8	96.1	70-130	%Rec	1	9/5/2020 8:38:50 AM
EPA METHOD 8015D MOD: GASOLINE RANGI	E				Analyst: DJF
Gasoline Range Organics (GRO)	ND	3.7	mg/Kg	1	9/5/2020 8:38:50 AM
Surr: BFB	112	70-130	%Rec	1	9/5/2020 8:38:50 AM

Refer to the QC Summary report and sample login checklist for flagged QC data and preservation information.

Qualifiers:

- Value exceeds Maximum Contaminant Level.
- D Sample Diluted Due to Matrix
- H Holding times for preparation or analysis exceeded
- ND Not Detected at the Reporting Limit
- PQL Practical Quanitative Limit
- S % Recovery outside of range due to dilution or matrix

- B Analyte detected in the associated Method Blank
- E Value above quantitation range
- J Analyte detected below quantitation limits
- P Sample pH Not In Range
- RL Reporting Limit

Page 18 of 37

CLIENT: LTE

Analytical ReportLab Order **2009304**

Date Reported: 9/11/2020

Hall Environmental Analysis Laboratory, Inc.

Client Sample ID: SW Area FS10

Project: Chaco 2308 3L 405H **Collection Date:** 9/3/2020 11:47:00 AM

Lab ID: 2009304-019 **Matrix:** MEOH (SOIL) **Received Date:** 9/4/2020 8:00:00 AM

Analyses	Result	RL Qua	al Units	DF	Date Analyzed
EPA METHOD 8015M/D: DIESEL RANGE ORGAI	NICS				Analyst: mb
Diesel Range Organics (DRO)	ND	9.4	mg/Kg	1	9/6/2020 3:00:22 PM
Motor Oil Range Organics (MRO)	ND	47	mg/Kg	1	9/6/2020 3:00:22 PM
Surr: DNOP	78.5	30.4-154	%Rec	1	9/6/2020 3:00:22 PM
EPA METHOD 300.0: ANIONS					Analyst: CAS
Chloride	ND	60	mg/Kg	20	9/6/2020 4:57:13 PM
EPA METHOD 8260B: VOLATILES SHORT LIST					Analyst: DJF
Benzene	ND	0.021	mg/Kg	1	9/5/2020 9:07:20 AM
Toluene	ND	0.042	mg/Kg	1	9/5/2020 9:07:20 AM
Ethylbenzene	ND	0.042	mg/Kg	1	9/5/2020 9:07:20 AM
Xylenes, Total	ND	0.083	mg/Kg	1	9/5/2020 9:07:20 AM
Surr: 1,2-Dichloroethane-d4	94.4	70-130	%Rec	1	9/5/2020 9:07:20 AM
Surr: 4-Bromofluorobenzene	102	70-130	%Rec	1	9/5/2020 9:07:20 AM
Surr: Dibromofluoromethane	109	70-130	%Rec	1	9/5/2020 9:07:20 AM
Surr: Toluene-d8	94.4	70-130	%Rec	1	9/5/2020 9:07:20 AM
EPA METHOD 8015D MOD: GASOLINE RANGE					Analyst: DJF
Gasoline Range Organics (GRO)	ND	4.2	mg/Kg	1	9/5/2020 9:07:20 AM
Surr: BFB	107	70-130	%Rec	1	9/5/2020 9:07:20 AM

Refer to the QC Summary report and sample login checklist for flagged QC data and preservation information.

Qualifiers:

- Value exceeds Maximum Contaminant Level.
- D Sample Diluted Due to Matrix
- H Holding times for preparation or analysis exceeded
- ND Not Detected at the Reporting Limit
- PQL Practical Quanitative Limit
- S % Recovery outside of range due to dilution or matrix

- B Analyte detected in the associated Method Blank
- E Value above quantitation range
- J Analyte detected below quantitation limits
- P Sample pH Not In Range
- RL Reporting Limit

Page 19 of 37

CLIENT: LTE

Analytical ReportLab Order **2009304**

Date Reported: 9/11/2020

Hall Environmental Analysis Laboratory, Inc.

Client Sample ID: SW Area FS11

Project: Chaco 2308 3L 405H **Collection Date:** 9/3/2020 11:50:00 AM

Lab ID: 2009304-020 **Matrix:** MEOH (SOIL) **Received Date:** 9/4/2020 8:00:00 AM

Analyses	Result	RL Qu	al Units	DF	Date Analyzed
EPA METHOD 8015M/D: DIESEL RANGE OR	GANICS				Analyst: mb
Diesel Range Organics (DRO)	ND	9.3	mg/Kg	1	9/6/2020 3:24:53 PM
Motor Oil Range Organics (MRO)	ND	47	mg/Kg	1	9/6/2020 3:24:53 PM
Surr: DNOP	81.7	30.4-154	%Rec	1	9/6/2020 3:24:53 PM
EPA METHOD 300.0: ANIONS					Analyst: CAS
Chloride	ND	60	mg/Kg	20	9/6/2020 5:09:37 PM
EPA METHOD 8260B: VOLATILES SHORT LI	IST				Analyst: DJF
Benzene	ND	0.021	mg/Kg	1	9/5/2020 9:36:03 AM
Toluene	ND	0.041	mg/Kg	1	9/5/2020 9:36:03 AM
Ethylbenzene	ND	0.041	mg/Kg	1	9/5/2020 9:36:03 AM
Xylenes, Total	ND	0.082	mg/Kg	1	9/5/2020 9:36:03 AM
Surr: 1,2-Dichloroethane-d4	92.9	70-130	%Rec	1	9/5/2020 9:36:03 AM
Surr: 4-Bromofluorobenzene	102	70-130	%Rec	1	9/5/2020 9:36:03 AM
Surr: Dibromofluoromethane	109	70-130	%Rec	1	9/5/2020 9:36:03 AM
Surr: Toluene-d8	95.3	70-130	%Rec	1	9/5/2020 9:36:03 AM
EPA METHOD 8015D MOD: GASOLINE RANG	GE				Analyst: DJF
Gasoline Range Organics (GRO)	ND	4.1	mg/Kg	1	9/5/2020 9:36:03 AM
Surr: BFB	106	70-130	%Rec	1	9/5/2020 9:36:03 AM

Refer to the QC Summary report and sample login checklist for flagged QC data and preservation information.

Qualifiers:

- Value exceeds Maximum Contaminant Level.
- D Sample Diluted Due to Matrix
- H Holding times for preparation or analysis exceeded
- ND Not Detected at the Reporting Limit
- PQL Practical Quanitative Limit
- S % Recovery outside of range due to dilution or matrix

- B Analyte detected in the associated Method Blank
- E Value above quantitation range
- J Analyte detected below quantitation limits
- P Sample pH Not In Range
- RL Reporting Limit

Page 20 of 37

CLIENT: LTE

Analytical ReportLab Order **2009304**

Date Reported: 9/11/2020

Hall Environmental Analysis Laboratory, Inc.

Client Sample ID: SW Area FS12

Project: Chaco 2308 3L 405H **Collection Date:** 9/3/2020 11:53:00 AM

Lab ID: 2009304-021 **Matrix:** MEOH (SOIL) **Received Date:** 9/4/2020 8:00:00 AM

Analyses	Result	RL Qu	al Units	DF	Date Analyzed
EPA METHOD 8015M/D: DIESEL RANGE C	RGANICS				Analyst: mb
Diesel Range Organics (DRO)	ND	9.4	mg/Kg	1	9/6/2020 5:02:28 PM
Motor Oil Range Organics (MRO)	ND	47	mg/Kg	1	9/6/2020 5:02:28 PM
Surr: DNOP	82.0	30.4-154	%Rec	1	9/6/2020 5:02:28 PM
EPA METHOD 300.0: ANIONS					Analyst: CAS
Chloride	ND	60	mg/Kg	20	9/6/2020 5:22:01 PM
EPA METHOD 8260B: VOLATILES SHORT	LIST				Analyst: DJF
Benzene	ND	0.020	mg/Kg	1	9/5/2020 4:29:46 AM
Toluene	ND	0.039	mg/Kg	1	9/5/2020 4:29:46 AM
Ethylbenzene	ND	0.039	mg/Kg	1	9/5/2020 4:29:46 AM
Xylenes, Total	ND	0.078	mg/Kg	1	9/5/2020 4:29:46 AM
Surr: 1,2-Dichloroethane-d4	101	70-130	%Rec	1	9/5/2020 4:29:46 AM
Surr: 4-Bromofluorobenzene	96.5	70-130	%Rec	1	9/5/2020 4:29:46 AM
Surr: Dibromofluoromethane	101	70-130	%Rec	1	9/5/2020 4:29:46 AM
Surr: Toluene-d8	102	70-130	%Rec	1	9/5/2020 4:29:46 AM
EPA METHOD 8015D MOD: GASOLINE RA	NGE				Analyst: DJF
Gasoline Range Organics (GRO)	ND	3.9	mg/Kg	1	9/5/2020 4:29:46 AM
Surr: BFB	96.7	70-130	%Rec	1	9/5/2020 4:29:46 AM

Refer to the QC Summary report and sample login checklist for flagged QC data and preservation information.

Qualifiers:

- Value exceeds Maximum Contaminant Level.
- D Sample Diluted Due to Matrix
- H Holding times for preparation or analysis exceeded
- ND Not Detected at the Reporting Limit
- PQL Practical Quanitative Limit
- S % Recovery outside of range due to dilution or matrix

- B Analyte detected in the associated Method Blank
- E Value above quantitation range
- J Analyte detected below quantitation limits
- P Sample pH Not In Range
- RL Reporting Limit

Page 21 of 37

Date Reported: 9/11/2020

Hall Environmental Analysis Laboratory, Inc.

CLIENT: LTE Client Sample ID: SW Area FS13

 Project:
 Chaco 2308 3L 405H
 Collection Date: 9/3/2020 11:56:00 AM

 Lab ID:
 2009304-022
 Matrix: MEOH (SOIL)
 Received Date: 9/4/2020 8:00:00 AM

Analyses	Result	RL Qu	al Units	DF	Date Analyzed
EPA METHOD 8015M/D: DIESEL RANGE ORGA	ANICS				Analyst: mb
Diesel Range Organics (DRO)	ND	9.6	mg/Kg	1	9/6/2020 6:15:59 PM
Motor Oil Range Organics (MRO)	ND	48	mg/Kg	1	9/6/2020 6:15:59 PM
Surr: DNOP	65.2	30.4-154	%Rec	1	9/6/2020 6:15:59 PM
EPA METHOD 300.0: ANIONS					Analyst: CJS
Chloride	ND	60	mg/Kg	20	9/8/2020 9:59:23 PM
EPA METHOD 8260B: VOLATILES SHORT LIST	Γ				Analyst: DJF
Benzene	ND	0.024	mg/Kg	1	9/5/2020 5:59:03 AM
Toluene	ND	0.048	mg/Kg	1	9/5/2020 5:59:03 AM
Ethylbenzene	ND	0.048	mg/Kg	1	9/5/2020 5:59:03 AM
Xylenes, Total	ND	0.096	mg/Kg	1	9/5/2020 5:59:03 AM
Surr: 1,2-Dichloroethane-d4	98.1	70-130	%Rec	1	9/5/2020 5:59:03 AM
Surr: 4-Bromofluorobenzene	95.5	70-130	%Rec	1	9/5/2020 5:59:03 AM
Surr: Dibromofluoromethane	94.4	70-130	%Rec	1	9/5/2020 5:59:03 AM
Surr: Toluene-d8	106	70-130	%Rec	1	9/5/2020 5:59:03 AM
EPA METHOD 8015D MOD: GASOLINE RANGE	į				Analyst: DJF
Gasoline Range Organics (GRO)	ND	4.8	mg/Kg	1	9/5/2020 5:59:03 AM
Surr: BFB	95.8	70-130	%Rec	1	9/5/2020 5:59:03 AM

Refer to the QC Summary report and sample login checklist for flagged QC data and preservation information.

Qualifiers:

- Value exceeds Maximum Contaminant Level.
- D Sample Diluted Due to Matrix
- H Holding times for preparation or analysis exceeded
- ND Not Detected at the Reporting Limit
- PQL Practical Quanitative Limit
- S % Recovery outside of range due to dilution or matrix

- B Analyte detected in the associated Method Blank
- E Value above quantitation range
- J Analyte detected below quantitation limits
- P Sample pH Not In Range
- RL Reporting Limit

Page 22 of 37

Hall Environmental Analysis Laboratory, Inc.

Date Reported: 9/11/2020

CLIENT: LTE Client Sample ID: SW Area FS14

 Project:
 Chaco 2308 3L 405H
 Collection Date: 9/3/2020 11:59:00 AM

 Lab ID:
 2009304-023
 Matrix: MEOH (SOIL)
 Received Date: 9/4/2020 8:00:00 AM

Analyses	Result	RL Q	Qual Units	DF	Date Analyzed
EPA METHOD 8015M/D: DIESEL RANGE ORGA	NICS				Analyst: mb
Diesel Range Organics (DRO)	ND	9.5	mg/Kg	1	9/6/2020 6:40:26 PM
Motor Oil Range Organics (MRO)	ND	48	mg/Kg	1	9/6/2020 6:40:26 PM
Surr: DNOP	76.4	30.4-154	%Rec	1	9/6/2020 6:40:26 PM
EPA METHOD 300.0: ANIONS					Analyst: CJS
Chloride	150	60	mg/Kg	20	9/8/2020 10:36:27 PM
EPA METHOD 8260B: VOLATILES SHORT LIST					Analyst: DJF
Benzene	ND	0.026	mg/Kg	1	9/5/2020 7:27:30 AM
Toluene	ND	0.052	mg/Kg	1	9/5/2020 7:27:30 AM
Ethylbenzene	ND	0.052	mg/Kg	1	9/5/2020 7:27:30 AM
Xylenes, Total	ND	0.10	mg/Kg	1	9/5/2020 7:27:30 AM
Surr: 1,2-Dichloroethane-d4	102	70-130	%Rec	1	9/5/2020 7:27:30 AM
Surr: 4-Bromofluorobenzene	96.3	70-130	%Rec	1	9/5/2020 7:27:30 AM
Surr: Dibromofluoromethane	98.7	70-130	%Rec	1	9/5/2020 7:27:30 AM
Surr: Toluene-d8	104	70-130	%Rec	1	9/5/2020 7:27:30 AM
EPA METHOD 8015D MOD: GASOLINE RANGE					Analyst: DJF
Gasoline Range Organics (GRO)	ND	5.2	mg/Kg	1	9/5/2020 7:27:30 AM
Surr: BFB	94.7	70-130	%Rec	1	9/5/2020 7:27:30 AM

Refer to the QC Summary report and sample login checklist for flagged QC data and preservation information.

Qualifiers:

- Value exceeds Maximum Contaminant Level.
- D Sample Diluted Due to Matrix
- H Holding times for preparation or analysis exceeded
- ND Not Detected at the Reporting Limit
- PQL Practical Quanitative Limit
- S % Recovery outside of range due to dilution or matrix

- B Analyte detected in the associated Method Blank
- E Value above quantitation range
- J Analyte detected below quantitation limits
- P Sample pH Not In Range
- RL Reporting Limit

Page 23 of 37

Date Reported: 9/11/2020

Hall Environmental Analysis Laboratory, Inc.

CLIENT: LTE Client Sample ID: Wash SW08-B

 Project:
 Chaco 2308 3L 405H
 Collection Date: 9/3/2020 12:25:00 PM

 Lab ID:
 2009304-024
 Matrix: MEOH (SOIL)
 Received Date: 9/4/2020 8:00:00 AM

Analyses	Result	RL Qu	al Units	DF	Date Analyzed
EPA METHOD 8015M/D: DIESEL RANGE ORGA	NICS				Analyst: mb
Diesel Range Organics (DRO)	ND	9.4	mg/Kg	1	9/6/2020 7:04:56 PM
Motor Oil Range Organics (MRO)	ND	47	mg/Kg	1	9/6/2020 7:04:56 PM
Surr: DNOP	57.6	30.4-154	%Rec	1	9/6/2020 7:04:56 PM
EPA METHOD 300.0: ANIONS					Analyst: CJS
Chloride	ND	60	mg/Kg	20	9/8/2020 11:13:28 PM
EPA METHOD 8260B: VOLATILES SHORT LIST					Analyst: DJF
Benzene	ND	0.018	mg/Kg	1	9/5/2020 7:57:04 AM
Toluene	ND	0.036	mg/Kg	1	9/5/2020 7:57:04 AM
Ethylbenzene	ND	0.036	mg/Kg	1	9/5/2020 7:57:04 AM
Xylenes, Total	ND	0.072	mg/Kg	1	9/5/2020 7:57:04 AM
Surr: 1,2-Dichloroethane-d4	97.2	70-130	%Rec	1	9/5/2020 7:57:04 AM
Surr: 4-Bromofluorobenzene	96.4	70-130	%Rec	1	9/5/2020 7:57:04 AM
Surr: Dibromofluoromethane	95.8	70-130	%Rec	1	9/5/2020 7:57:04 AM
Surr: Toluene-d8	103	70-130	%Rec	1	9/5/2020 7:57:04 AM
EPA METHOD 8015D MOD: GASOLINE RANGE					Analyst: DJF
Gasoline Range Organics (GRO)	ND	3.6	mg/Kg	1	9/5/2020 7:57:04 AM
Surr: BFB	93.4	70-130	%Rec	1	9/5/2020 7:57:04 AM

Refer to the QC Summary report and sample login checklist for flagged QC data and preservation information.

Qualifiers:

- Value exceeds Maximum Contaminant Level.
- D Sample Diluted Due to Matrix
- H Holding times for preparation or analysis exceeded
- ND Not Detected at the Reporting Limit
- PQL Practical Quanitative Limit
- S % Recovery outside of range due to dilution or matrix

- B Analyte detected in the associated Method Blank
- E Value above quantitation range
- J Analyte detected below quantitation limits
- P Sample pH Not In Range
- RL Reporting Limit

Page 24 of 37

Date Reported: 9/11/2020

Hall Environmental Analysis Laboratory, Inc.

CLIENT: LTE Client Sample ID: Wash SW10-B

 Project:
 Chaco 2308 3L 405H
 Collection Date: 9/3/2020 12:30:00 PM

 Lab ID:
 2009304-025
 Matrix: MEOH (SOIL)
 Received Date: 9/4/2020 8:00:00 AM

Result **RL Qual Units** DF Analyses **Date Analyzed EPA METHOD 8015M/D: DIESEL RANGE ORGANICS** Analyst: mb Diesel Range Organics (DRO) ND 9.7 mg/Kg 1 9/6/2020 7:29:30 PM Motor Oil Range Organics (MRO) ND 48 mg/Kg 1 9/6/2020 7:29:30 PM Surr: DNOP 73.6 30.4-154 %Rec 1 9/6/2020 7:29:30 PM **EPA METHOD 300.0: ANIONS** Analyst: CJS Chloride ND 9/8/2020 11:25:49 PM 60 mg/Kg 20 **EPA METHOD 8260B: VOLATILES SHORT LIST** Analyst: **DJF** ND 0.018 mg/Kg 9/5/2020 8:27:10 AM 1 Toluene ND 0.036 mg/Kg 9/5/2020 8:27:10 AM 1 Ethylbenzene ND 0.036 mg/Kg 1 9/5/2020 8:27:10 AM Xylenes, Total ND 0.073 mg/Kg 1 9/5/2020 8:27:10 AM Surr: 1.2-Dichloroethane-d4 99.4 70-130 %Rec 1 9/5/2020 8:27:10 AM Surr: 4-Bromofluorobenzene 94.2 70-130 %Rec 1 9/5/2020 8:27:10 AM Surr: Dibromofluoromethane 70-130 %Rec 1 9/5/2020 8:27:10 AM 96.7 Surr: Toluene-d8 103 70-130 %Rec 1 9/5/2020 8:27:10 AM **EPA METHOD 8015D MOD: GASOLINE RANGE** Analyst: DJF Gasoline Range Organics (GRO) ND 9/5/2020 8:27:10 AM 3.6 mg/Kg 1 Surr: BFB 93.5 70-130 %Rec 1 9/5/2020 8:27:10 AM

Refer to the QC Summary report and sample login checklist for flagged QC data and preservation information.

Qualifiers:

- Value exceeds Maximum Contaminant Level.
- D Sample Diluted Due to Matrix
- H Holding times for preparation or analysis exceeded
- ND Not Detected at the Reporting Limit
- PQL Practical Quanitative Limit
- S % Recovery outside of range due to dilution or matrix

- B Analyte detected in the associated Method Blank
- E Value above quantitation range
- J Analyte detected below quantitation limits
- P Sample pH Not In Range
- RL Reporting Limit

Page 25 of 37

Hall Environmental Analysis Laboratory, Inc.

WO#: **2009304**

11-Sep-20

Client: LTE

Project: Chaco 2308 3L 405H

Sample ID: MB-54979 SampType: mblk TestCode: EPA Method 300.0: Anions

Client ID: **PBS** Batch ID: **54979** RunNo: **71656**

Prep Date: 9/5/2020 Analysis Date: 9/5/2020 SeqNo: 2505307 Units: mg/Kg

Analyte Result PQL SPK value SPK Ref Val %REC LowLimit HighLimit %RPD RPDLimit Qual

Chloride ND 1.5

Sample ID: LCS-54979 SampType: Ics TestCode: EPA Method 300.0: Anions

Client ID: LCSS Batch ID: 54979 RunNo: 71656

Prep Date: 9/5/2020 Analysis Date: 9/5/2020 SeqNo: 2505308 Units: mg/Kg

Analyte Result PQL SPK value SPK Ref Val %REC LowLimit HighLimit %RPD RPDLimit Qual

Chloride 14 1.5 15.00 0 95.9 90 110

Sample ID: MB-54983 SampType: mblk TestCode: EPA Method 300.0: Anions

Client ID: PBS Batch ID: 54983 RunNo: 71671

Prep Date: 9/5/2020 Analysis Date: 9/6/2020 SeqNo: 2506197 Units: mg/Kg

Analyte Result PQL SPK value SPK Ref Val %REC LowLimit HighLimit %RPD RPDLimit Qual

Chloride ND 1.5

Sample ID: LCS-54983 SampType: Ics TestCode: EPA Method 300.0: Anions

Client ID: LCSS Batch ID: 54983 RunNo: 71671

Prep Date: 9/5/2020 Analysis Date: 9/6/2020 SeqNo: 2506198 Units: mg/Kg

Analyte Result PQL SPK value SPK Ref Val %REC LowLimit HighLimit %RPD RPDLimit Qual

Chloride 14 1.5 15.00 0 95.5 90 110

Sample ID: MB-55006 SampType: mblk TestCode: EPA Method 300.0: Anions

Client ID: **PBS** Batch ID: **55006** RunNo: **71685**

Prep Date: 9/8/2020 Analysis Date: 9/8/2020 SeqNo: 2506856 Units: mg/Kg

Analyte Result PQL SPK value SPK Ref Val %REC LowLimit HighLimit %RPD RPDLimit Qual

Chloride ND 1.5

Sample ID: LCS-55006 SampType: Ics TestCode: EPA Method 300.0: Anions

Client ID: LCSS Batch ID: 55006 RunNo: 71685

Prep Date: 9/8/2020 Analysis Date: 9/8/2020 SeqNo: 2506857 Units: mg/Kg

Analyte Result PQL SPK value SPK Ref Val %REC LowLimit HighLimit %RPD RPDLimit Qual

Chloride 14 1.5 15.00 0 96.6 90 110

Qualifiers:

Value exceeds Maximum Contaminant Level

D Sample Diluted Due to Matrix

H Holding times for preparation or analysis exceeded

ND Not Detected at the Reporting Limit

PQL Practical Quanitative Limit

S % Recovery outside of range due to dilution or matrix

B Analyte detected in the associated Method Blank

E Value above quantitation range

J Analyte detected below quantitation limits

P Sample pH Not In Range

RL Reporting Limit

Page 26 of 37

Hall Environmental Analysis Laboratory, Inc.

WO#: 2009304

11-Sep-20

Client: LTE

Project: Chaco 2308 3L 405H

Sample ID: LCS-54951 SampType: LCS TestCode: EPA Method 8015M/D: Diesel Range Organics

Client ID: LCSS Batch ID: 54951 RunNo: 71657

Prep Date: Analysis Date: 9/5/2020 SeqNo: 2505398 9/4/2020 Units: %Rec

SPK value SPK Ref Val %REC %RPD **RPDLimit** Analyte Result LowLimit HighLimit Qual

Surr: DNOP 4.0 5.000 79.7 30.4 154

Sample ID: LCS-54955 SampType: LCS TestCode: EPA Method 8015M/D: Diesel Range Organics

Client ID: LCSS Batch ID: 54955 RunNo: 71657

Prep Date: 9/4/2020 Analysis Date: 9/5/2020 SeqNo: 2505399 Units: %Rec

SPK value SPK Ref Val %REC %RPD **RPDLimit** Analyte Result PQL LowLimit HighLimit Qual

Surr: DNOP 3.9 5.000 77.3 30.4

Sample ID: LCS-54958 SampType: LCS TestCode: EPA Method 8015M/D: Diesel Range Organics Client ID: LCSS Batch ID: 54958 RunNo: 71657 Prep Date: 9/4/2020 Analysis Date: 9/6/2020 SeqNo: 2505400 Units: mg/Kg Result **PQL** SPK value SPK Ref Val %REC LowLimit HighLimit %RPD **RPDLimit** Analyte Qual

Diesel Range Organics (DRO) 48 10 50.00 0 96.2 70 130 Surr: DNOP 2.2 5.000 43.5 30.4 154

Sample ID: LCS-54959 SampType: LCS TestCode: EPA Method 8015M/D: Diesel Range Organics Client ID: LCSS Batch ID: 54959 RunNo: 71657 Prep Date: 9/4/2020 Analysis Date: 9/6/2020 SeqNo: 2505401 Units: mg/Kg

PQL SPK value SPK Ref Val %REC HighLimit %RPD **RPDLimit** Analyte Result LowLimit Qual Diesel Range Organics (DRO) 49 10 50.00 0 99.0 70 130

Surr: DNOP 3.6 5.000 71.3 30.4 154

Sample ID: MB-54951 SampType: MBLK TestCode: EPA Method 8015M/D: Diesel Range Organics Client ID: PRS Batch ID: 54951 RunNo: 71657

Prep Date: 9/4/2020 Analysis Date: 9/5/2020 SeqNo: 2505403 Units: %Rec

SPK value SPK Ref Val %REC HighLimit %RPD **RPDLimit** Analyte Result LowLimit Qual Surr: DNOP 10.00 30.4 8.4 84.3 154

Sample ID: MB-54955 TestCode: EPA Method 8015M/D: Diesel Range Organics SampType: MBLK

Batch ID: 54955 Client ID: PBS RunNo: 71657

Prep Date: 9/4/2020 Analysis Date: 9/5/2020 SeqNo: 2505404 Units: %Rec

Result PQL SPK value SPK Ref Val %REC %RPD **RPDLimit** Analyte LowLimit HighLimit Qual

Surr: DNOP 10.00 8.3 82.6 30.4 154

Qualifiers:

- Value exceeds Maximum Contaminant Level
- D Sample Diluted Due to Matrix
- Holding times for preparation or analysis exceeded
- Not Detected at the Reporting Limit
- PQL Practical Quanitative Limit
- % Recovery outside of range due to dilution or matrix

- Analyte detected in the associated Method Blank
- Value above quantitation range
- Analyte detected below quantitation limits
- Sample pH Not In Range
- RL Reporting Limit

Page 27 of 37

Hall Environmental Analysis Laboratory, Inc.

WO#: **2009304** *11-Sep-20*

Client: LTE

Project: Chaco 2308 3L 405H

Sample ID: MB-54958	SampT	SampType: MBLK TestCode: EPA Method 8015M/D: Diesel Range Organics						e Organics				
Client ID: PBS	Batch	ID: 54 9	958	F	RunNo: 7	1657						
Prep Date: 9/4/2020	Analysis D	ate: 9/	6/2020	\$	SeqNo: 2505405			Units: mg/Kg				
Analyte	Result	PQL	SPK value	SPK Ref Val	%REC	LowLimit	HighLimit	%RPD	RPDLimit	Qual		
Diesel Range Organics (DRO)	ND	10										
Motor Oil Range Organics (MRO)	ND	50										
Surr: DNOP	5.6		10.00		56.0	30.4	154					
Sample ID: MB-54959	SampT	уре: МЕ	BLK	Tes	tCode: El	PA Method	od 8015M/D: Diesel Range Organics					
Client ID: PBS	Batch	Batch ID: 54959			RunNo: 71657							
Prep Date: 9/4/2020	Analysis Date: 9/6/2020			8	SeqNo: 2505406 Units: m				g/Kg			
Analyte	Result	PQL	SPK value	SPK Ref Val	%REC	LowLimit	HighLimit	%RPD	RPDLimit	Qual		
Diesel Range Organics (DRO)	ND	10										
Motor Oil Range Organics (MRO)	ND	50										
Surr: DNOP	7.9		10.00		79.3	30.4	154					
Sample ID: 2009304-001AMS	SampT	уре: М \$	3	Tes	tCode: El	PA Method	8015M/D: Die	esel Rang	e Organics			
Client ID: SW Area SW01	Batch	ID: 54 9	958	F	RunNo: 7	1657						
Prep Date: 9/4/2020	Analysis D	ate: 9/	6/2020	\$	SeqNo: 2505513		Units: mg/Kg					
Analyte	Result	PQL	SPK value	SPK Ref Val	%REC	LowLimit	HighLimit	%RPD	RPDLimit	Qual		
Diesel Range Organics (DRO)	57	9.9	49.50	0	115	47.4	136					
Surr: DNOP	3.4		4.950		69.6	30.4	154					
Sample ID: 2009304-021AMS	SampType: MS TestCode: EPA Method 8015M/D: Diesel Range Organics									•		

Sample ID. 2009304-021AWS	Sampi	Samp Type: MS TestCode:					EPA Method 8015M/D: Diesei Range Organics						
Client ID: SW Area FS12	Batch	ID: 54 9	959	F	RunNo: 7	1657							
Prep Date: 9/4/2020	Analysis D	ate: 9/	6/2020	S	SeqNo: 2	505515	Units: mg/K	(g					
Analyte	Result	PQL	SPK value	SPK Ref Val	%REC	LowLimit	HighLimit	%RPD	RPDLimit	Qual			
Diesel Range Organics (DRO)	43	9.3	46.51	0	92.0	47.4	136						
Surr: DNOP	3.0		4.651		65.1	30.4	154						

Sample ID: 2009304-001AMSE	SampT	ype: MS	SD	Tes	TestCode: EPA Method 8015M/D: Diesel Range Organics					
Client ID: SW Area SW01	Batch	ID: 54 9	958	R	RunNo: 7	1657				
Prep Date: 9/4/2020	Analysis D	ate: 9/	6/2020	S	SeqNo: 2	505521	Units: mg/K	(g		
Analyte	Result	PQL	SPK value	SPK Ref Val	%REC	LowLimit	HighLimit	%RPD	RPDLimit	Qual
Diesel Range Organics (DRO)	61	9.9	49.31	0	123	47.4	136	6.14	43.4	
Surr: DNOP	3.8		4.931		77.9	30.4	154	0	0	

Qualifiers:

- Value exceeds Maximum Contaminant Level.
- D Sample Diluted Due to Matrix
- H Holding times for preparation or analysis exceeded
- ND Not Detected at the Reporting Limit
- PQL Practical Quanitative Limit
- S % Recovery outside of range due to dilution or matrix

- B Analyte detected in the associated Method Blank
- E Value above quantitation range
- J Analyte detected below quantitation limits
- P Sample pH Not In Range
- RL Reporting Limit

Page 28 of 37

Hall Environmental Analysis Laboratory, Inc.

WO#: **2009304** *11-Sep-20*

Client: LTE

Project: Chaco 2308 3L 405H

Sample ID: 2009304-021AMSD SampType: MSD TestCode: EPA Method 8015M/D: Diesel Range Organics

Client ID: SW Area FS12 Batch ID: 54959 RunNo: 71657

Prep Date: 9/4/2020 Analysis Date: 9/6/2020 SeqNo: 2505522 Units: mg/Kg

Analyte Result PQL SPK value SPK Ref Val %REC LowLimit HighLimit %RPD **RPDLimit** Qual Diesel Range Organics (DRO) 0 47.4 12.7 38 9.1 45.58 82.7 136 43.4 Surr: DNOP 2.7 4.558 58.9 30.4 154 0 0

Qualifiers:

- Value exceeds Maximum Contaminant Level.
- D Sample Diluted Due to Matrix
- H Holding times for preparation or analysis exceeded
- ND Not Detected at the Reporting Limit
- PQL Practical Quanitative Limit
- S % Recovery outside of range due to dilution or matrix

- B Analyte detected in the associated Method Blank
- E Value above quantitation range
- J Analyte detected below quantitation limits
- P Sample pH Not In Range
- RL Reporting Limit

Page 29 of 37

Hall Environmental Analysis Laboratory, Inc.

SampType: LCS

WO#: **2009304**

11-Sep-20

Client: LTE

Sample ID: Ics-54867

Project: Chaco 2308 3L 405H

Client ID: LCSS	Batch	ID: 54	867	F	unNo: 7	1646				
Prep Date: 9/1/2020	Analysis D	ate: 9/	4/2020	S	eqNo: 2	504664	Units: mg/k	(g		
Analyte	Result	PQL	SPK value	SPK Ref Val	%REC	LowLimit	HighLimit	%RPD	RPDLimit	Qual
Gasoline Range Organics (GRO)	22	5.0	25.00	0	87.3	72.5	106			
Surr: BFB	1100		1000		109	75.3	105			S
Sample ID: mb-54867	SampT	уре: МЕ	BLK	Tes	Code: El	PA Method	8015D: Gaso	oline Rang	е	
Client ID: PBS	Batch	ID: 54	867	F	RunNo: 71646					
Prep Date: 9/1/2020	Analysis D	ate: 9/	4/2020	SeqNo: 2504666			Units: mg/k	(g		
Analyte	Result	PQL	SPK value	SPK Ref Val	%REC	LowLimit	HighLimit	%RPD	RPDLimit	Qual
Gasoline Range Organics (GRO)	ND	5.0								
Surr: BFB	960		1000		95.8	75.3	105			
Sample ID: mb-54909	SampT	уре: МЕ	BLK	Tes	tCode: El	PA Method	8015D: Gaso	line Rang	е	
Client ID: PBS	Batch	ID: 54	909	F	unNo: 7	1654				
Prep Date: 9/2/2020	Analysis D	ate: 9/	5/2020	S	eqNo: 2	505130	Units: mg/k	(g		
Analyte	Result	PQL	SPK value	SPK Ref Val	%REC	LowLimit	HighLimit	%RPD	RPDLimit	Qual
Gasoline Range Organics (GRO)	ND	5.0						•		
Surr: BFB	960		1000		96.3	75.3	105			
Sample ID: Ics-54909	SampT	SampType: LCS TestCode: EPA Method 8015D: Gasoline Range								

TestCode: EPA Method 8015D: Gasoline Range

								_		
Client ID: LCSS	Batch ID: 54909		F	RunNo: 71654						
Prep Date: 9/2/2020	Analysis D	ate: 9/	5/2020	8	SeqNo: 2	505131	Units: mg/K	g		
Analyte	Result	PQL	SPK value	SPK Ref Val	%REC	LowLimit	HighLimit	%RPD	RPDLimit	Qual
Gasoline Range Organics (GRO)	23	5.0	25.00	0	90.2	72.5	106			
Surr: BFB	1100		1000		108	75.3	105			S

Sample ID: mb-54964	SampT	ype: ME	BLK	Tes	tCode: El	PA Method	8015D: Gaso	line Rang	е	
Client ID: PBS	Batch	ID: 54 9	964	R	tunNo: 7	1681				
Prep Date: 9/4/2020	Analysis D	ate: 9/	8/2020	S	SeqNo: 2	506602	Units: %Rec	:		
Analyte	Result	PQL	SPK value	SPK Ref Val	%REC	LowLimit	HighLimit	%RPD	RPDLimit	Qual
Surr: BFB	940		1000		94.0	75.3	105			

Sample ID: Ics-54964	SampType: LCS	TestCode: EPA Method	8015D: Gasoline Rang	je	
Client ID: LCSS	Batch ID: 54964	RunNo: 71681			
Prep Date: 9/4/2020	Analysis Date: 9/8/2020	SeqNo: 2506603	Units: %Rec		
Analyte	Result PQL SPK value	SPK Ref Val %REC LowLimit	HighLimit %RPD	RPDLimit	Qual
Surr: BFB	1100 1000	108 75.3	105		S

Qualifiers:

Value exceeds Maximum Contaminant Level.

D Sample Diluted Due to Matrix

H Holding times for preparation or analysis exceeded

ND Not Detected at the Reporting Limit

PQL Practical Quanitative Limit

S % Recovery outside of range due to dilution or matrix

B Analyte detected in the associated Method Blank

E Value above quantitation range

J Analyte detected below quantitation limits

P Sample pH Not In Range

RL Reporting Limit

Page 30 of 37

Hall Environmental Analysis Laboratory, Inc.

WO#: **2009304** *11-Sep-20*

Client: LTE

Project: Chaco 2308 3L 405H

Sample ID: LCS-54867	SampT	SampType: LCS			tCode: El	tiles				
Client ID: LCSS	Batcl	Batch ID: 54867			RunNo: 71646					
Prep Date: 9/1/2020	Analysis D	Analysis Date: 9/4/2020			SeqNo: 2504717			(g		
Analyte	Result	PQL	SPK value	SPK Ref Val	%REC	LowLimit	HighLimit	%RPD	RPDLimit	Qual
Benzene	0.91	0.025	1.000	0	90.6	80	120			
Toluene	0.93	0.050	1.000	0	92.8	80	120			
Ethylbenzene	0.94	0.050	1.000	0	94.3	80	120			
Xylenes, Total	2.8	0.10	3.000	0	94.8	80	120			
Surr: 4-Bromofluorobenzene	1.0		1.000		101	80	120			

Sample ID: mb-54867 Client ID: PBS	SampType: MBLK Batch ID: 54867		TestCode: EPA Method RunNo: 71646			8021B: Volat	iles			
Prep Date: 9/1/2020	Analysis D	ate: 9/	4/2020	S	eqNo: 2	504719	Units: mg/K	g		
Analyte	Result	PQL	SPK value	SPK Ref Val	%REC	LowLimit	HighLimit	%RPD	RPDLimit	Qual
Benzene	ND	0.025								
Toluene	ND	0.050								
Ethylbenzene	ND	0.050								
Xylenes, Total	ND	0.10								
Surr: 4-Bromofluorobenzene	1.0		1.000		100	80	120			

Sample ID: mb-54909	SampT	SampType: MBLK			tCode: El					
Client ID: PBS	Batch	Batch ID: 54909			RunNo: 7					
Prep Date: 9/2/2020	Analysis D	ate: 9/	8/2020	S	SeqNo: 2	506639	Units: mg/K	(g		
Analyte	Result	PQL	SPK value	SPK Ref Val	%REC	LowLimit	HighLimit	%RPD	RPDLimit	Qual
Benzene	ND	0.025								
Toluene	ND	0.050								
Ethylbenzene	ND	0.050								
Xylenes, Total	ND	0.10								
Surr: 4-Bromofluorobenzene	1.0		1.000		101	80	120			

Sample ID: Ics-54909	Sampl	SampType: LCS			tCode: El					
Client ID: LCSS	Batc	Batch ID: 54909			RunNo: 7					
Prep Date: 9/2/2020	Analysis [Date: 9/	8/2020	9	SeqNo: 2	506640	Units: mg/K	ζg		
Analyte	Result	PQL	SPK value	SPK Ref Val	%REC	LowLimit	HighLimit	%RPD	RPDLimit	Qual
Benzene	0.82	0.025	1.000	0	81.5	80	120			
Toluene	0.86	0.050	1.000	0	85.9	80	120			
Ethylbenzene	0.87	0.050	1.000	0	87.1	80	120			
Xylenes, Total	2.6	0.10	3.000	0	87.2	80	120			
Surr: 4-Bromofluorobenzene	1.0		1.000		100	80	120			

Qualifiers:

- Value exceeds Maximum Contaminant Level.
- D Sample Diluted Due to Matrix
- H Holding times for preparation or analysis exceeded
- ND Not Detected at the Reporting Limit
- PQL Practical Quanitative Limit
- S % Recovery outside of range due to dilution or matrix

- B Analyte detected in the associated Method Blank
- E Value above quantitation range
- J Analyte detected below quantitation limits
- P Sample pH Not In Range
- RL Reporting Limit

Page 31 of 37

Hall Environmental Analysis Laboratory, Inc.

WO#: **2009304**

11-Sep-20

Client: LTE

Project: Chaco 2308 3L 405H

Sample ID: mb-54964 SampType: MBLK TestCode: EPA Method 8021B: Volatiles

Client ID: PBS Batch ID: 54964 RunNo: 71681

Prep Date: 9/4/2020 Analysis Date: 9/8/2020 SeqNo: 2506653 Units: %Rec

Analyte Result PQL SPK value SPK Ref Val %REC LowLimit HighLimit %RPD RPDLimit Qual

Surr: 4-Bromofluorobenzene 0.98 1.000 97.8 80 120

Sample ID: LCS-54964 SampType: LCS TestCode: EPA Method 8021B: Volatiles

Client ID: LCSS Batch ID: 54964 RunNo: 71681

Prep Date: 9/4/2020 Analysis Date: 9/8/2020 SeqNo: 2506654 Units: %Rec

Analyte Result PQL SPK value SPK Ref Val %REC LowLimit HighLimit %RPD RPDLimit Qual

Surr: 4-Bromofluorobenzene 0.98 1.000 98.1 80 120

Qualifiers:

Value exceeds Maximum Contaminant Level

D Sample Diluted Due to Matrix

H Holding times for preparation or analysis exceeded

ND Not Detected at the Reporting Limit

PQL Practical Quanitative Limit

S % Recovery outside of range due to dilution or matrix

B Analyte detected in the associated Method Blank

E Value above quantitation range

J Analyte detected below quantitation limits

P Sample pH Not In Range

RL Reporting Limit

Page 32 of 37

Hall Environmental Analysis Laboratory, Inc.

WO#: 2009304

11-Sep-20

Client: LTE

Project: Chaco 2308 3L 405H

Sample ID: mb1 SampType: MBLK TestCode: EPA Method 8260B: Volatiles Short List Client ID: PBS Batch ID: **\$71640** RunNo: 71640

Prep Date: Analysis Date: 9/4/2020 SeqNo: 2504224

Units: mq/Kq SPK value SPK Ref Val %REC %RPD **RPDLimit** Analyte Result PQL LowLimit HighLimit Qual Benzene ND 0.025 Toluene ND 0.050 0.050 Ethylbenzene ND Xylenes, Total ND 0.10 Surr: 1,2-Dichloroethane-d4 0.51 0.5000 103 70 130 Surr: 4-Bromofluorobenzene 0.49 0.5000 97.4 70 130 Surr: Dibromofluoromethane 0.48 0.5000 95.2 70 130 Surr: Toluene-d8 0.51 0.5000 102 70 130

Sample ID: 100ng lcs SampType: LCS TestCode: EPA Method 8260B: Volatiles Short List Client ID: LCSS Batch ID: **\$71640** RunNo: 71640 Prep Date: Analysis Date: 9/4/2020 SeqNo: 2504225 Units: mg/Kg SPK value SPK Ref Val %REC LowLimit %RPD **RPDLimit** Analyte Result PQL HighLimit Qual 0.92 0.025 1.000 91.6 70 Benzene 0 130 0 130 Toluene 1.0 0.050 1.000 105 70 Surr: 1,2-Dichloroethane-d4 0.46 0.5000 93.0 70 130 Surr: 4-Bromofluorobenzene 0.48 0.5000 96.1 70 130 Surr: Dibromofluoromethane 0.47 94.7 0.5000 70 130 Surr: Toluene-d8 0.5000 103 70 130 0.51

Sample ID: 2009304-021ams	Samp ⁻	SampType: MS TestCode: EPA Method 8260B: Volatiles Short List								
Client ID: SW Area FS12	Batc	h ID: S7	1640	F	RunNo: 71640					
Prep Date:	Analysis [Date: 9/	5/2020	5	SeqNo: 2	504227	Units: mg/K	(g		
Analyte	Result	PQL	SPK value	SPK Ref Val	%REC	LowLimit	HighLimit	%RPD	RPDLimit	Qual
Benzene	0.72	0.020	0.7843	0	92.3	67.9	137			
Toluene	0.83	0.039	0.7843	0	105	70	130			
Surr: 1,2-Dichloroethane-d4	0.36		0.3922		92.8	70	130			
Surr: 4-Bromofluorobenzene	0.37		0.3922		94.0	70	130			
Surr: Dibromofluoromethane	0.38		0.3922		96.4	70	130			
Surr: Toluene-d8	0.41		0.3922		104	70	130			

Sample ID: 2009304-021amsd SampType: MSD TestCode: EPA Method 8260B: Volatiles Short List Client ID: SW Area FS12 Batch ID: **\$71640** RunNo: 71640 Prep Date: Analysis Date: 9/5/2020 SeqNo: 2504228 Units: mg/Kg SPK value SPK Ref Val HighLimit %RPD %REC **RPDLimit** Qual Analyte Result PQL LowLimit Benzene 0.68 0.020 0.7843 86.8 67.9 137 6.14 20 Toluene 0.79 0.039 0.7843 0 100 70 130 4.62 20

Qualifiers:

- Value exceeds Maximum Contaminant Level
- D Sample Diluted Due to Matrix
- Holding times for preparation or analysis exceeded Н
- Not Detected at the Reporting Limit
- PQL Practical Quanitative Limit
- % Recovery outside of range due to dilution or matrix

- Analyte detected in the associated Method Blank
- Value above quantitation range
- Analyte detected below quantitation limits
- Sample pH Not In Range
- RL Reporting Limit

Page 33 of 37

Hall Environmental Analysis Laboratory, Inc.

WO#: **2009304**

11-Sep-20

Client: LTE

Project: Chaco 2308 3L 405H

Sample ID: 2009304-021amsd	SampT	SampType: MSD TestCode: EPA Method 8260B: Volatiles Short List								
Client ID: SW Area FS12	Batch	n ID: S7	1640	F	tunNo: 7	1640				
Prep Date:	Analysis D	ate: 9/	5/2020	S	SeqNo: 2	504228	Units: mg/K	ζg		
Analyte	Result	PQL	SPK value	SPK Ref Val	%REC	LowLimit	HighLimit	%RPD	RPDLimit	Qual
Surr: 1,2-Dichloroethane-d4	0.37		0.3922		94.4	70	130	0	0	
Surr: 4-Bromofluorobenzene	0.36		0.3922		91.9	70	130	0	0	
Surr: Dibromofluoromethane	0.37		0.3922		94.7	70	130	0	0	
Surr: Toluene-d8	0.40		0.3922		101	70	130	0	0	
Sample ID: mb-54944	SampT	уре: МЕ	BLK	Tes	tCode: El	PA Method	8260B: Volat	iles Short	List	
Client ID: PBS	Batch	n ID: 54 9	944	F	tunNo: 7	1645				
Prep Date: 9/3/2020	Analysis D	oate: 9/	5/2020	S	SeqNo: 2	504612	Units: mg/K	(g		
Analyte	Result	PQL	SPK value	SPK Ref Val	%REC	LowLimit	HighLimit	%RPD	RPDLimit	Qual
Benzene	ND	0.025								
Toluene	ND	0.050								
Ethylbenzene	ND	0.050								
Xylenes, Total	ND	0.10								
Surr: 1,2-Dichloroethane-d4	0.48		0.5000		97.0	70	130			
Surr: 4-Bromofluorobenzene	0.49		0.5000		98.5	70	130			
Surr: Dibromofluoromethane	0.56		0.5000		112	70	130			
Surr: Toluene-d8	0.46		0.5000		91.8	70	130			
Sample ID: Ics-54944	SampT	ype: LC	S4	Tes	tCode: El	PA Method	8260B: Volat	iles Short	List	
Client ID: BatchQC	Batch	n ID: 54 9	944	F	tunNo: 7	1645				
Prep Date: 9/3/2020	Analysis D	ate: 9/ 9	5/2020	S	SeqNo: 2	504722	Units: mg/K	(g		
Analyte	Result	PQL	SPK value	SPK Ref Val	%REC	LowLimit	HighLimit	%RPD	RPDLimit	Qual
Benzene	0.95	0.025	1.000	0	95.3	80	120			
Toluene	0.96	0.050	1.000	0	96.1	80	120			
Ethylbenzene	0.97	0.050	1.000	0	96.8	80	120			
Xylenes, Total	3.1	0.10	3.000	0	102	80	120			
Surr: 1,2-Dichloroethane-d4	0.49		0.5000		97.8	70	130			
Surr: 4-Bromofluorobenzene	0.50		0.5000		101	70	130			
Surr: Dibromofluoromethane	0.55		0.5000		110	70	130			
Surr: Toluene-d8	0.47		0.5000		93.6	70	130			
Sample ID: mb-54900	SampT	уре: МЕ	BLK	Tes	tCode: El	PA Method	8260B: Volat	iles Short	List	

Qualifiers:

Client ID: PBS

Prep Date: 9/2/2020

Surr: 1,2-Dichloroethane-d4

Surr: 4-Bromofluorobenzene

- Value exceeds Maximum Contaminant Level.
- D Sample Diluted Due to Matrix
- H Holding times for preparation or analysis exceeded
- ND Not Detected at the Reporting Limit
- PQL Practical Quanitative Limit

B Analyte detected in the associated Method Blank

96.2

96.4

RunNo: 71651

SeqNo: **2504912**

LowLimit

70

70

Units: %Rec

HighLimit

130

130

%RPD

- E Value above quantitation range
- J Analyte detected below quantitation limits
- P Sample pH Not In Range
- RL Reporting Limit

SPK value SPK Ref Val %REC

0.5000

0.5000

Page 34 of 37

RPDLimit

Qual

Batch ID: 54900

Analysis Date: 9/5/2020

PQL

Result

0.48

0.48

Hall Environmental Analysis Laboratory, Inc.

WO#: **2009304**

11-Sep-20

Client: LTE

Project: Chaco 2308 3L 405H

Sample ID: mb-54900 SampType: MBLK TestCode: EPA Method 8260B: Volatiles Short List

Client ID: PBS Batch ID: 54900 RunNo: 71651

Prep Date: 9/2/2020 Analysis Date: 9/5/2020 SeqNo: 2504912 Units: %Rec

Analyte PQL SPK value SPK Ref Val %REC HighLimit %RPD **RPDLimit** Qual Result LowLimit Surr: Dibromofluoromethane 0.56 0.5000 112 70 130

Surr: Toluene-d8 0.48 0.5000 96.6 70 130

Sample ID: Ics-54900 SampType: LCS4 TestCode: EPA Method 8260B: Volatiles Short List

Client ID: BatchQC Batch ID: 54900 RunNo: 71651

Prep Date: 9/2/2020 Analysis Date: 9/5/2020 SeqNo: 2504913 Units: %Rec

1 10p Bate. 3/2/2020	7 thaiyolo D	ato. 3/3/2020	Ü	cq: 10. 2.	304313	Office. /orce	•			
Analyte	Result	PQL SPK value	SPK Ref Val	%REC	LowLimit	HighLimit	%RPD	RPDLimit	Qual	
Surr: 1,2-Dichloroethane-d4	0.47	0.5000	1	93.0	70	130	-	_	-	
Surr: 4-Bromofluorobenzene	0.51	0.5000	١	102	70	130				
Surr: Dibromofluoromethane	0.54	0.5000	١	107	70	130				
Surr: Toluene-d8	0.48	0.5000	1	95.1	70	130				

Qualifiers:

- Value exceeds Maximum Contaminant Level.
- D Sample Diluted Due to Matrix
- H Holding times for preparation or analysis exceeded
- ND Not Detected at the Reporting Limit
- PQL Practical Quanitative Limit
- S % Recovery outside of range due to dilution or matrix

- B Analyte detected in the associated Method Blank
- Value above quantitation range
- J Analyte detected below quantitation limits
- P Sample pH Not In Range
- RL Reporting Limit

Page 35 of 37

Hall Environmental Analysis Laboratory, Inc.

WO#: **2009304** 11-Sep-20

Client: LTE

Project: Chaco 2308 3L 405H

Sample ID: mb1 SampType: MBLK TestCode: EPA Method 8015D Mod: Gasoline Range

Client ID: PBS Batch ID: G71640 RunNo: 71640

Prep Date: Analysis Date: 9/4/2020 SeqNo: 2504255 Units: mg/Kg

Analyte Result PQL SPK value SPK Ref Val %REC LowLimit HighLimit %RPD RPDLimit Qual

Gasoline Range Organics (GRO) ND 5.0

Surr: BFB 470 500.0 94.4 70 130

Sample ID: 2.5ug gro Ics SampType: LCS TestCode: EPA Method 8015D Mod: Gasoline Range

Client ID: LCSS Batch ID: G71640 RunNo: 71640

Prep Date: Analysis Date: 9/4/2020 SeqNo: 2504256 Units: mg/Kg

HighLimit Analyte Result PQL SPK value SPK Ref Val %REC LowLimit %RPD **RPDLimit** Qual Gasoline Range Organics (GRO) 5.0 25.00 O 92.9 70 130

Surr: BFB 470 500.0 94.0 70 130

Sample ID: 2009304-022ams SampType: MS TestCode: EPA Method 8015D Mod: Gasoline Range

Client ID: SW Area FS13 Batch ID: G71640 RunNo: 71640

Prep Date: Analysis Date: 9/5/2020 SeqNo: 2504259 Units: mg/Kg

HighLimit SPK value SPK Ref Val %REC %RPD **RPDLimit** Analyte Result PQL LowLimit Qual Gasoline Range Organics (GRO) 21 4.8 24.02 0 85.6 49.2 122 Surr: BFB 440 70 480.3 92.0 130

Sample ID: 2009304-022amsd SampType: MSD TestCode: EPA Method 8015D Mod: Gasoline Range

Client ID: SW Area FS13 Batch ID: G71640 RunNo: 71640

Prep Date: Analysis Date: 9/5/2020 SeqNo: 2504260 Units: mg/Kg

SPK value SPK Ref Val %REC HighLimit %RPD **RPDLimit** Result PQL LowLimit Qual Gasoline Range Organics (GRO) 20 4.8 83.6 49.2 20 24.02 122 2 41 Surr: BFB 440 480.3 92.2 70 130 0 0

Sample ID: mb-54944 SampType: MBLK TestCode: EPA Method 8015D Mod: Gasoline Range

Client ID: PBS Batch ID: 54944 RunNo: 71645

Prep Date: 9/3/2020 Analysis Date: 9/5/2020 SeqNo: 2504782 Units: mg/Kg

Analyte Result PQL SPK value SPK Ref Val %REC LowLimit HighLimit %RPD RPDLimit Qual

Gasoline Range Organics (GRO) ND 5.0

Surr: BFB 510 500.0 103 70

Sample ID: Ics-54944 SampType: LCS TestCode: EPA Method 8015D Mod: Gasoline Range

Client ID: LCSS Batch ID: 54944 RunNo: 71645

Prep Date: 9/3/2020 Analysis Date: 9/5/2020 SeqNo: 2504783 Units: mg/Kg

Analyte Result PQL SPK value SPK Ref Val %REC LowLimit HighLimit %RPD RPDLimit Qual

Qualifiers:

* Value exceeds Maximum Contaminant Level

D Sample Diluted Due to Matrix

H Holding times for preparation or analysis exceeded

ND Not Detected at the Reporting Limit

PQL Practical Quanitative Limit

S % Recovery outside of range due to dilution or matrix

B Analyte detected in the associated Method Blank

130

E Value above quantitation range

J Analyte detected below quantitation limits

P Sample pH Not In Range

RL Reporting Limit

Page 36 of 37

Hall Environmental Analysis Laboratory, Inc.

WO#: **2009304** 11-Sep-20

Client: LTE

Project: Chaco 2308 3L 405H

Sample ID: Ics-54944 SampType: LCS TestCode: EPA Method 8015D Mod: Gasoline Range

Client ID: LCSS Batch ID: 54944 RunNo: 71645

Prep Date: 9/3/2020 Analysis Date: 9/5/2020 SeqNo: 2504783 Units: mg/Kg

PQL SPK value SPK Ref Val %REC HighLimit %RPD **RPDLimit** Analyte Result LowLimit Qual 0 Gasoline Range Organics (GRO) 23 5.0 25.00 90.6 70 130

Surr: BFB 530 500.0 107 70 130

Sample ID: mb-54900 SampType: MBLK TestCode: EPA Method 8015D Mod: Gasoline Range

Client ID: **PBS** Batch ID: **54900** RunNo: **71651**

Prep Date: 9/2/2020 Analysis Date: 9/5/2020 SeqNo: 2504946 Units: %Rec

Analyte Result PQL SPK value SPK Ref Val %REC LowLimit HighLimit %RPD RPDLimit Qual Surr: BFB 520 500.0 105 70 130

Sample ID: Ics-54900 SampType: LCS TestCode: EPA Method 8015D Mod: Gasoline Range

Client ID: LCSS Batch ID: 54900 RunNo: 71651

Prep Date: 9/2/2020 Analysis Date: 9/5/2020 SeqNo: 2504947 Units: %Rec

Analyte Result PQL SPK value SPK Ref Val %REC LowLimit HighLimit %RPD RPDLimit Qual Surr: BFB 540 500.0 107 70 130

Qualifiers:

Value exceeds Maximum Contaminant Level

D Sample Diluted Due to Matrix

H Holding times for preparation or analysis exceeded

ND Not Detected at the Reporting Limit

PQL Practical Quanitative Limit

S % Recovery outside of range due to dilution or matrix

B Analyte detected in the associated Method Blank

E Value above quantitation range

J Analyte detected below quantitation limits

P Sample pH Not In Range

RL Reporting Limit

Page 37 of 37



Hall Environmental Analysis Laboratory 4901 Hawkins NE Albuquerque, NM 87109

TEL: 505-345-3975 FAX: 505-345-4107 Website: clients.hallenvironmental.com

Sample Log-In Check List

Client Name: LTE	Work Order Number:	2009	304			RcptNo: 1
Received By: Cheyenne Cason	9/4/2020 8:00:00 AM					
Completed By: Isaiah Ortiz	9/4/2020 8:34:01 AM			7	~ C	2-4
Reviewed By:	9/4/20				,	
Chain of Custody						
1. Is Chain of Custody complete?		Yes	V	No		Not Present
2. How was the sample delivered?		Cour	ier			
Log In						
Was an attempt made to cool the samp	oles?	Yes	V	No		NA 🗆
4. Were all samples received at a tempera	ature of >0° C to 6.0°C	Yes	V	No		NA 🗆
5. Sample(s) in proper container(s)?		Yes	V	No		
6. Sufficient sample volume for indicated to	est(s)?	Yes	✓	No		
7. Are samples (except VOA and ONG) pro	operly preserved?	Yes	~	No		
8. Was preservative added to bottles?		Yes		No	V	NA 🗌
9. Received at least 1 vial with headspace	<1/4" for AQ VOA?	Yes		No		NA 🗹
10. Were any sample containers received b	proken?	Yes		No	V	# of preserved bottles checked
11. Does paperwork match bottle labels? (Note discrepancies on chain of custody		Yes	~	No		for pH: (<2 or>12 unless noted)
12. Are matrices correctly identified on Chai		Yes	V	No		Adjusted?
3. Is it clear what analyses were requested		Yes		No		
14. Were all holding times able to be met? (If no, notify customer for authorization.)		Yes	~	No		Checked by: CM 9/4/20
Special Handling (if applicable)						
15. Was client notified of all discrepancies	with this order?	Yes		No		NA 🗹
Person Notified:	Date:				*******	
By Whom:	Via:	eMa	il 🗆 P	hone	Fax	☐ In Person
Regarding:			A PHONE STAN		or the State of St	
Client Instructions:	The State of the S		-		************	teres and the terminal and the second
16. Additional remarks:						
17. Cooler Information						
Cooler No Temp °C Condition		eal Da	te	Signed E	Зу	
1 1.8 Good	Yes					
2 1.1 Good	Yes					

h	
p	₹
	6
. 6	-
ė	0
8	5
	7
ò	2
8	2.
- 2	
- 5	*
٦,	3
b	-
3	
	-2
ŝ	5
Πè	7
٠,	4
ä	3.
Or	9
٠.	٦.
	•
	ند
8	
t	3
3	
3	~
Ì	V
٩	0
ъ	3
ĸ	0
P	
×	-
٠	
1	-
	N.
•	•
×	•
ъ	S
h	
)	
1	_
27.4	_
27.4	_
27.4	_
27.4	_

CI	hain-	of-Cu	stody F	Record	Turn-Around	Time:		1				LE			ا معاد						Recei
Client:			Environme		☐ Standard	d	Next Day		78										1EN		-
-					Project Nam		· Wext bug	1	1	E11									RAT	O	0
Mailing Ac	dress:		848 E. 2r	nd Ave.		Chaco 2308	3L 405H		49	01 H				llenv - Alb				om M 87	109		CD: 4
	100	Durango,	CO 81301		Project #:			1				45-3						-4107			/13/
Phone #:			970-385	-1096		995200	004	1-		JI. 00		10 0		naly					*		202
email or F	ax#:		shyde@lte	env.com	Project Mana			_	6					SO 4						T	9:1
QA/QC Pad			□ Level 4	(Full Validation)		Stuart H	yde	MTBE / TMB's (8021)) / MR	CB's		8270SIMS		NO2, PO4, S			Coliform (Present/Absent)				9:10:25 AM
Accreditat		□ Az Co	mpliance	(i dii vandation)	Sampler:	F	Eric Carroll	1 1 1	PRC	82 F	=	270		27.7			sent				N
□ NELAC		□ Other			On Ice:	☑ Yes	□ No	17	0	s/80	.04	ō	"	1 61		(A)	Pre				11
□ EDD (T	ype)	_			# of Coolers:			出出	(GR	side	od 5	310	Metals	🕺	_	i-VC	E.				
					Cooler Temp	(including CF): Sz	a Smy perio		15D	estic	1eth	y 8;	00	Br, NO.	10A	yem	olifo				
Date	Time	Matrix	Sampl	e Name	Container Type and #	Preservative Type	HEAL No. 2009304	BTEX /	TPH:8015D(GRO / DRO / MRO)	8081 Pesticides/8082 PCB's	EDB (Method 504.1)	PAHs by 8310	RCRA	CI,EL	8260 (VOA)	8270 (Semi-VOA)	Total C				
9/3/2020	1030	Soil	SW Area	SWOI	1 4 oz.	Cool	100	х	x					x							\Box
9/3/2020	1033	Soil	SW Area	6W02	1 4 oz.	Cool	002	x	x					x							\sqcap
9/3/2020	i036	Soil	SW Area	5w03	1 4 oz.	Cool	003	x	x					х							
9/3/2020	1040	Soil	SW Area	SW04	1 4 oz.	Cool	004	x	x					х							
9/3/2020	1043	Soil	SW Area	SWOS	1 4 oz.	Cool	005	х	x					x						T	
9/3/2020	1046	Soil	SW Area	SWOG	1 4 oz.	Cool	006	x	x					x							
9/3/2020	1050	Soil	SW Area	SWOT	1 4 oz.	Cool	007	x	x			IT		x							
9/3/2020	1053	Soil	SW Area	5W08	1 4 oz.	Cool	008	x	x					х							
9/3/2020	1056	Soil	SW Area	SW09	1 4 oz.	Cool	009	х	х					х							\Box
9/3/2020	1120	Soil	SW Area	FS01	1 4 oz.	Cool	016	x	х					x							
9/3/2020			SW Area	F507	1 4 oz.	Cool	011	x	х					х							\Box
		Soil	SW Area	F503	1 4 oz.	Cool	017	x	х					х							
9/3/20	Time: 1340	Relinquish	i par	col	Received by:	Via: Wat	9/3/2020 1340	Rer	narks	S:					Τ	1					Pag
Date:	Time:	Relinquish	ed by:	\	Received by:	Via:	Date Time														Page 16

	_
	≈
	6
	-
	0
	8
	2
	0
	2
	1
	9
	_
	-
	The same of
	62
ı	8
C	10
1	Ξ.
	Trans.
Ç	70
	•7
	C
	<-
	E1
	28/
	E1
	28/2
	28/
	28/202
	28/2
	28/202
	28/202
	28/202
	/28/2022 11
	28/2022 11:
	28/2022 11.
	28/2022 11:1:
	28/2022 11:
	28/2022 11:13:
	28/2022 11:1:
	/28/2022 11:13:I
	28/2022 11:13:
	28/2022 11:13:12
	/28/2022
	/28/2022 11:13:12 A
	/28/2022
	/28/2022 11:13:12 A
	/28/2022

CI	nain-	of-Cu	stody F	Record	Turn-Around	Time:								-			•		4 E B		ecei
Client:		LT	Environmer	ntal	☐ Standard	⊠ Rush	Next Day												1EN RAT		2
					Project Nam	e:				N	1						tal.co				0
Mailing Ad	ldress:		848 E. 2r	nd Ave	1	Chaco 2308	3I 405H		49	01 -	ławk							м 87	100		D: 4
		Durango	CO 81301		Project #:	011000 2000	OL 40011					45-3						-4107			1/13/
Phone #:		_ a. a	970-385	-1096		995200	004			JI. 00		10 0		1	and the same		uest	_			292
email or F	ax#:		shyde@lte		Project Mana			_	<u>(</u>)		11			\$0 ₄							9:1
QA/QC Pad	kage:					Stuart H	yde	3021	/ MRO)	B's		NS		4, 8			bser				0:2:
☐ Standa	rd		□ Level 4	(Full Validation)				TMB's (8021)	100	PCB's		8270SIMS		NO ₂ , PO ₄ ,			nt/A			4	9:10:25 AM
Accreditat			ompliance		Sampler:		Eric Carroll	TAE .	/DF	3082	1.1			NO ₂			ese				
□ NELAC		□ Other	r		On Ice: # of Coolers:	Ø Yes	□ No	1	SRO	les/8	1 20	0 or	als			10A	P (P				
	ype)				The second designation of the residence of the second of t	O(including CF): Ox	u Bener	/-MTBE	5D(C	sticic	thoc	831	Met	Br, NO ₃ ,	(AC	(Semi-VOA)	Coliform (Present/Absent)				11
Date	Time	Matrix	Sample	e Name	Container Type and #	Preservative Type		BTEX /-	TPH:8015D(GRO / DRO	8081 Pesticides/8082	EDB (Method 504.1)	PAHs by 8310	RCRA 8 Metals	CI, F. Br	8260 (VOA)	8270 (Se	Total Co				
9/3/2020	1129	Soil	SW Area	FS04	1 4 oz.	Cool	013 +1	X	x	~	Ī			X		~				1	П
9/3/2020	1132	Soil	SW Area	F505	1 4 oz.	Cool	014 17	_	x					х							П
9/3/2020		Soil	SW Area	F506	1 4 oz.	Cool	015 +3=		x					х							
9/3/2020	1138	Soil	SW Area	F507	1 4 oz.	Cool	016 +4	x	х					x							
9/3/2020	1141	Soil	SW Area	F508	1 4 oz.	Cool	017 +53	х	х					x							
9/3/2020	1144	Soil	SW Area	F509	1 4 oz.	Cool	018 16	х	х					x							
9/3/2020	1147	Soil	SW Area	F510	1 4 oz.	Cool	019 +72	x	x					x							
9/3/2020	1150	Soil	SW Area	FSII	1 4 oz.	Cool		x	x					x							
9/3/2020	1153	Soil	SW Area	FS12	1 4 oz.	Cool	021 +930	х	х					x							
9/3/2020	1156	Soil	SW Area	F513	1 4 oz.	Cool	027 70°	х	x					х							
9/3/2020	1159	Soil	SW Area	FSILI	1 4 oz.	Cool	023 21 2	х	x					х							
9/3/2020	1275	Soil		wash swo8-B	1 4 oz.	Cool	024 22	х	x					х							
Date:	Time: 1340	Relinquish	ied by:	col	Received by:	Via:	Date Time 9/3/2=20 1340	2,0	nark	6.	2 =	1.8									Pa
Date:	Time:	Relinquish	ned by:		Received by:	Via:	Date Time	1.	1-	0.	20	-0.	9								Page 169 o
9/3/202	1910	111	Mothers	John	che	Cum "	914/20 0800)									69 0

426

	\approx
	\sim
	Control of the last
	0
	8
	3
	6
	2
	_
	9
	6
	-
	3
	<u>~</u>
	2
'n	-
٩	
	-
	(may
Ĝ	10
	ces
	~~
	S
	90
	\sim
	13
	9
	~
	1
	N
	-
	L.
	-
	Ç.
	-
	2
	N.
	1
	-

	hain-	of-Cu	stody Record	Turn-Around Time: HALL ENVIRONMENTAL													Recein				
Client:		LT	Environmental	☐ Standard	⊠ Rush	Next Day			H								NM 301				-
				Project Nam	e:	-		3		-			llenv					R.A		JK	00
Mailing Ad	ddress:		848 E. 2nd Ave.		Chaco 2308	3L 405H		49	01 ⊢	lawk							om M 87	100			`D: 4
		Durango,	CO 81301	Project #:	0.1000 2000	02 10011					45-3						-4107				1/13/
Phone #:			970-385-1096		995200	04			51. 00		10 0		naly								2021
email or F	ax#:		shyde@ltenv.com	Project Mana	ager:		_	6					SO 4							T	9:1
QA/QC Pa			☐ Level 4 (Full Validation)		Stuart H	yde	TMB's (8021)	O/MR	PCB's		8270SIMS		PO4,			t/Abser					9:10:25 AM
Accreditat	ion:		mpliance	Sampler:	· E	ric Carroll	7	DR	382	1.	3270		NO ₂ ,			sen					
□ NELAC		□ Other		On Ice:	☑ Yes	□ No	1+	30/)8/se	504	5	S			(AC	(Pre					
□ EDD (1	ype)			# of Coolers:	Vindudas OFV: Ga	in Frot paige	MTBE	D(G	icide	pou	3310	Metals	NO ₃ ,	4)√-ir	orm					
Date	Time	Matrix	Sample Name	Container Type and #	Preservative Type		BTEX/ M	TPH:8015D(GRO / DRO / MRO)	8081 Pesticides/8082 PCB's	EDB (Method 504.1)	PAHs by 8310	RCRA 8 N	Cl, F, Br,	8260 (VOA)	8270 (Semi-VOA)	Total Coliform (Present/Absent)					
9/3/2020	1230	Soil	SW Area Wosh Swlo-R	1 4 oz.	Cool	075	x	х					x								
9/3/2020		Soil	SW Area	1 4 oz.	Cool		x	х					x					\neg			٦
9/3/2020		Soil	SW Area	1 4 oz.	Cool		x	х					x					\exists			
9/3/2020		Soil	SW Area	1 4 oz.	Cool		x	х			17		x								
9/3/2020		Soil	SW Area	14 oz.	Cool		x	х					x								
9/3/2020		Soil	SW Area	1 4 oz.	Cool		x	х					x				1		\exists		
9/3/2020		Soil	\$W Area	1 4 oz.	Cool		x	х					x							1	٦
9/3/2020		Soil	SW-Area	1 4 oz.	Cool		x	х					x					1		\top	٦
9/3/2020		Soil	SW Area	1 4 oz.	Cool		×	х					x					1		1	
9/3/2020		Soil	SW Area	1 4 oz.	Cool		x	х					x						1	-	
9/3/2020		Soil	SW Area	1 4 oz.	Cool		x	х					x								
913/2020			SW Area	1 4 oz.	Cool		х	х					x								
Date: 9/3	Time: 1340		à carros	Received by:	Via:	Date Time 9/3/2020 1340	Rer	narks	S:							T					Pag
Date:	Time: 1910	Relinquishe		Received by:	Via:	Date Time															Page 170



Hall Environmental Analysis Laboratory 4901 Hawkins NE Albuquerque, NM 87109 TEL: 505-345-3975 FAX: 505-345-4107 Website: clients.hallenvironmental.com

January 14, 2021

Stuart Hyde Enduring Resources 332 Road 3100 Aztec, NM 87140 TEL: FAX:

RE: Chaco 404H OrderNo.: 2101385

Dear Stuart Hyde:

Hall Environmental Analysis Laboratory received 12 sample(s) on 1/12/2021 for the analyses presented in the following report.

These were analyzed according to EPA procedures or equivalent. To access our accredited tests please go to www.hallenvironmental.com or the state specific web sites. In order to properly interpret your results, it is imperative that you review this report in its entirety. See the sample checklist and/or the Chain of Custody for information regarding the sample receipt temperature and preservation. Data qualifiers or a narrative will be provided if the sample analysis or analytical quality control parameters require a flag. When necessary, data qualifiers are provided on both the sample analysis report and the QC summary report, both sections should be reviewed. All samples are reported, as received, unless otherwise indicated. Lab measurement of analytes considered field parameters that require analysis within 15 minutes of sampling such as pH and residual chlorine are qualified as being analyzed outside of the recommended holding time.

Please don't hesitate to contact HEAL for any additional information or clarifications.

ADHS Cert #AZ0682 -- NMED-DWB Cert #NM9425 -- NMED-Micro Cert #NM0901

Sincerely,

Andy Freeman

Laboratory Manager

andyl

4901 Hawkins NE

Albuquerque, NM 87109

Lab Order **2101385**Date Reported: **1/14/2021**

Hall Environmental Analysis Laboratory, Inc.

CLIENT: Enduring Resources Client Sample ID: FS03-B

 Project:
 Chaco 404H
 Collection Date: 1/11/2021 12:56:00 PM

 Lab ID:
 2101385-001
 Matrix: MEOH (SOIL)
 Received Date: 1/12/2021 7:50:00 AM

Analyses	Result	RL	Qual Units	DF	Date Analyzed	Batch
EPA METHOD 300.0: ANIONS					Analyst	: VP
Chloride	570	60	mg/Kg	20	1/12/2021 4:16:27 PM	57497
EPA METHOD 8015M/D: DIESEL RANGE ORG	ANICS				Analyst	: BRM
Diesel Range Organics (DRO)	ND	9.7	mg/Kg	1	1/12/2021 10:41:44 AM	57477
Motor Oil Range Organics (MRO)	ND	49	mg/Kg	1	1/12/2021 10:41:44 AM	57477
Surr: DNOP	98.0	30.4-154	%Rec	1	1/12/2021 10:41:44 AM	57477
EPA METHOD 8015D: GASOLINE RANGE					Analyst	: NSB
Gasoline Range Organics (GRO)	ND	5.1	mg/Kg	1	1/12/2021 12:16:21 PM	G74578
Surr: BFB	103	75.3-105	%Rec	1	1/12/2021 12:16:21 PM	G74578
EPA METHOD 8021B: VOLATILES					Analyst	: NSB
Benzene	ND	0.025	mg/Kg	1	1/12/2021 12:16:21 PM	B74578
Toluene	ND	0.051	mg/Kg	1	1/12/2021 12:16:21 PM	B74578
Ethylbenzene	ND	0.051	mg/Kg	1	1/12/2021 12:16:21 PM	B74578
Xylenes, Total	ND	0.10	mg/Kg	1	1/12/2021 12:16:21 PM	B74578
Surr: 4-Bromofluorobenzene	103	80-120	%Rec	1	1/12/2021 12:16:21 PM	B74578

Refer to the QC Summary report and sample login checklist for flagged QC data and preservation information.

Qualifiers:

- Value exceeds Maximum Contaminant Level.
- D Sample Diluted Due to Matrix
- H Holding times for preparation or analysis exceeded
- ND Not Detected at the Reporting Limit
- PQL Practical Quanitative Limit
- S % Recovery outside of range due to dilution or matrix

- B Analyte detected in the associated Method Blank
- E Value above quantitation range
- J Analyte detected below quantitation limits
- P Sample pH Not In Range
- RL Reporting Limit

Page 1 of 18

Lab Order **2101385**Date Reported: **1/14/2021**

Hall Environmental Analysis Laboratory, Inc.

CLIENT: Enduring Resources Client Sample ID: FS04-B

 Project:
 Chaco 404H
 Collection Date: 1/11/2021 1:04:00 PM

 Lab ID:
 2101385-002
 Matrix: MEOH (SOIL)
 Received Date: 1/12/2021 7:50:00 AM

Analyses	Result	RL	Qual Units	DF	Date Analyzed	Batch
EPA METHOD 300.0: ANIONS					Analyst	:: VP
Chloride	430	60	mg/Kg	20	1/12/2021 4:53:41 PM	57497
EPA METHOD 8015M/D: DIESEL RANGE ORG	ANICS				Analyst	:: BRM
Diesel Range Organics (DRO)	ND	9.9	mg/Kg	1	1/12/2021 11:05:41 AM	1 57477
Motor Oil Range Organics (MRO)	ND	49	mg/Kg	1	1/12/2021 11:05:41 AM	1 57477
Surr: DNOP	98.7	30.4-154	%Rec	1	1/12/2021 11:05:41 AM	1 57477
EPA METHOD 8015D: GASOLINE RANGE					Analyst	: NSB
Gasoline Range Organics (GRO)	ND	5.0	mg/Kg	1	1/12/2021 1:27:06 PM	G74578
Surr: BFB	103	75.3-105	%Rec	1	1/12/2021 1:27:06 PM	G74578
EPA METHOD 8021B: VOLATILES					Analyst	: NSB
Benzene	ND	0.025	mg/Kg	1	1/12/2021 1:27:06 PM	B74578
Toluene	ND	0.050	mg/Kg	1	1/12/2021 1:27:06 PM	B74578
Ethylbenzene	ND	0.050	mg/Kg	1	1/12/2021 1:27:06 PM	B74578
Xylenes, Total	ND	0.099	mg/Kg	1	1/12/2021 1:27:06 PM	B74578
Surr: 4-Bromofluorobenzene	102	80-120	%Rec	1	1/12/2021 1:27:06 PM	B74578

Refer to the QC Summary report and sample login checklist for flagged QC data and preservation information.

Qualifiers:

- * Value exceeds Maximum Contaminant Level.
- D Sample Diluted Due to Matrix
- H Holding times for preparation or analysis exceeded
- ND Not Detected at the Reporting Limit
- PQL Practical Quanitative Limit
- S % Recovery outside of range due to dilution or matrix

- B Analyte detected in the associated Method Blank
- E Value above quantitation range
- J Analyte detected below quantitation limits
- P Sample pH Not In Range
- RL Reporting Limit

Page 2 of 18

Lab Order **2101385**Date Reported: **1/14/2021**

Hall Environmental Analysis Laboratory, Inc.

CLIENT: Enduring Resources Client Sample ID: FS05

 Project:
 Chaco 404H
 Collection Date: 1/11/2021 1:11:00 PM

 Lab ID:
 2101385-003
 Matrix: MEOH (SOIL)
 Received Date: 1/12/2021 7:50:00 AM

Result **RL Oual Units DF** Date Analyzed **Batch Analyses EPA METHOD 300.0: ANIONS** Analyst: VP Chloride 550 59 mg/Kg 20 1/12/2021 5:06:05 PM 57497 **EPA METHOD 8015M/D: DIESEL RANGE ORGANICS** Analyst: BRM Diesel Range Organics (DRO) ND 8.8 mg/Kg 1/12/2021 11:29:49 AM 57477 ND Motor Oil Range Organics (MRO) mg/Kg 1 1/12/2021 11:29:49 AM 57477 44 Surr: DNOP 1/12/2021 11:29:49 AM 57477 101 30.4-154 %Rec **EPA METHOD 8015D: GASOLINE RANGE** Analyst: NSB 1/12/2021 2:38:08 PM Gasoline Range Organics (GRO) ND G74578 5.0 mg/Kg Surr: BFB 106 75.3-105 S %Rec 1/12/2021 2:38:08 PM G74578 **EPA METHOD 8021B: VOLATILES** Analyst: NSB ND 1/12/2021 2:38:08 PM B74578 Benzene 0.025 mg/Kg Toluene ND 0.050 mg/Kg 1/12/2021 2:38:08 PM B74578 Ethylbenzene ND 0.050 mg/Kg 1 1/12/2021 2:38:08 PM B74578 Xylenes, Total ND 0.10 mg/Kg 1/12/2021 2:38:08 PM B74578 Surr: 4-Bromofluorobenzene 104 80-120 %Rec 1/12/2021 2:38:08 PM B74578

Refer to the QC Summary report and sample login checklist for flagged QC data and preservation information.

Qualifiers:

- Value exceeds Maximum Contaminant Level.
- D Sample Diluted Due to Matrix
- H Holding times for preparation or analysis exceeded
- ND Not Detected at the Reporting Limit
- PQL Practical Quanitative Limit
- S % Recovery outside of range due to dilution or matrix

- B Analyte detected in the associated Method Blank
- E Value above quantitation range
- J Analyte detected below quantitation limits
- P Sample pH Not In Range
- RL Reporting Limit

Page 3 of 18

Lab Order **2101385**

Hall Environmental Analysis Laboratory, Inc. Date Reported: 1/14/2021

CLIENT: Enduring Resources Client Sample ID: FS06

 Project:
 Chaco 404H
 Collection Date: 1/11/2021 1:15:00 PM

 Lab ID:
 2101385-004
 Matrix: MEOH (SOIL)
 Received Date: 1/12/2021 7:50:00 AM

Analyses	Result	RL	Qual Units	DF	Date Analyzed	Batch
EPA METHOD 300.0: ANIONS					Analyst	: VP
Chloride	900	60	mg/Kg	20	1/12/2021 5:18:30 PM	57497
EPA METHOD 8015M/D: DIESEL RANGE ORG	ANICS				Analyst	BRM
Diesel Range Organics (DRO)	ND	9.1	mg/Kg	1	1/12/2021 11:53:47 AM	57477
Motor Oil Range Organics (MRO)	ND	45	mg/Kg	1	1/12/2021 11:53:47 AM	57477
Surr: DNOP	101	30.4-154	%Rec	1	1/12/2021 11:53:47 AM	57477
EPA METHOD 8015D: GASOLINE RANGE					Analyst	: NSB
Gasoline Range Organics (GRO)	ND	4.4	mg/Kg	1	1/12/2021 3:48:43 PM	G74578
Surr: BFB	99.3	75.3-105	%Rec	1	1/12/2021 3:48:43 PM	G74578
EPA METHOD 8021B: VOLATILES					Analyst	: NSB
Benzene	ND	0.022	mg/Kg	1	1/12/2021 3:48:43 PM	B74578
Toluene	ND	0.044	mg/Kg	1	1/12/2021 3:48:43 PM	B74578
Ethylbenzene	ND	0.044	mg/Kg	1	1/12/2021 3:48:43 PM	B74578
Xylenes, Total	ND	0.089	mg/Kg	1	1/12/2021 3:48:43 PM	B74578
Surr: 4-Bromofluorobenzene	97.6	80-120	%Rec	1	1/12/2021 3:48:43 PM	B74578

Refer to the QC Summary report and sample login checklist for flagged QC data and preservation information.

Qualifiers:

- Value exceeds Maximum Contaminant Level.
- D Sample Diluted Due to Matrix
- H Holding times for preparation or analysis exceeded
- ND Not Detected at the Reporting Limit
- PQL Practical Quanitative Limit

- B Analyte detected in the associated Method Blank
- E Value above quantitation range
- J Analyte detected below quantitation limits
- P Sample pH Not In Range
- RL Reporting Limit

Page 4 of 18

CLIENT: Enduring Resources

Analytical Report

Lab Order **2101385**Date Reported: **1/14/2021**

Hall Environmental Analysis Laboratory, Inc.

Client Sample ID: FS07

Project: Chaco 404H **Collection Date:** 1/11/2021 1:27:00 PM

Lab ID: 2101385-005 **Matrix:** MEOH (SOIL) **Received Date:** 1/12/2021 7:50:00 AM

Analyses	Result	RL	Qual Units	DF	Date Analyzed	Batch
EPA METHOD 300.0: ANIONS					Analyst	: VP
Chloride	560	60	mg/Kg	20	1/12/2021 5:30:55 PM	57497
EPA METHOD 8015M/D: DIESEL RANGE ORG	ANICS				Analyst	BRM
Diesel Range Organics (DRO)	ND	9.6	mg/Kg	1	1/12/2021 12:17:40 PM	57477
Motor Oil Range Organics (MRO)	ND	48	mg/Kg	1	1/12/2021 12:17:40 PM	57477
Surr: DNOP	98.4	30.4-154	%Rec	1	1/12/2021 12:17:40 PM	57477
EPA METHOD 8015D: GASOLINE RANGE					Analyst	: NSB
Gasoline Range Organics (GRO)	ND	4.9	mg/Kg	1	1/12/2021 4:12:09 PM	G74578
Surr: BFB	102	75.3-105	%Rec	1	1/12/2021 4:12:09 PM	G74578
EPA METHOD 8021B: VOLATILES					Analyst	: NSB
Benzene	ND	0.024	mg/Kg	1	1/12/2021 4:12:09 PM	B74578
Toluene	ND	0.049	mg/Kg	1	1/12/2021 4:12:09 PM	B74578
Ethylbenzene	ND	0.049	mg/Kg	1	1/12/2021 4:12:09 PM	B74578
Xylenes, Total	ND	0.098	mg/Kg	1	1/12/2021 4:12:09 PM	B74578
Surr: 4-Bromofluorobenzene	101	80-120	%Rec	1	1/12/2021 4:12:09 PM	B74578

Refer to the QC Summary report and sample login checklist for flagged QC data and preservation information.

Qualifiers:

- Value exceeds Maximum Contaminant Level.
- D Sample Diluted Due to Matrix
- H Holding times for preparation or analysis exceeded
- ND Not Detected at the Reporting Limit
- PQL Practical Quanitative Limit
- S % Recovery outside of range due to dilution or matrix

- B Analyte detected in the associated Method Blank
- E Value above quantitation range
- J Analyte detected below quantitation limits
- P Sample pH Not In Range
- RL Reporting Limit

Page 5 of 18

Date Reported: 1/14/2021

Hall Environmental Analysis Laboratory, Inc.

CLIENT: Enduring Resources **Client Sample ID:** FS08

Project: Chaco 404H Collection Date: 1/11/2021 1:36:00 PM Lab ID:

2101385-006 Matrix: MEOH (SOIL) Received Date: 1/12/2021 7:50:00 AM

Analyses	Result	RL	Qual Units	DF	Date Analyzed	Batch
EPA METHOD 300.0: ANIONS					Analyst	: VP
Chloride	280	60	mg/Kg	20	1/12/2021 5:43:20 PM	57497
EPA METHOD 8015M/D: DIESEL RANGE ORG	SANICS				Analyst	: BRM
Diesel Range Organics (DRO)	ND	9.5	mg/Kg	1	1/12/2021 12:41:35 PM	57477
Motor Oil Range Organics (MRO)	ND	48	mg/Kg	1	1/12/2021 12:41:35 PM	57477
Surr: DNOP	100	30.4-154	%Rec	1	1/12/2021 12:41:35 PM	57477
EPA METHOD 8015D: GASOLINE RANGE					Analyst	: NSB
Gasoline Range Organics (GRO)	ND	5.3	mg/Kg	1	1/12/2021 4:35:49 PM	G74578
Surr: BFB	104	75.3-105	%Rec	1	1/12/2021 4:35:49 PM	G74578
EPA METHOD 8021B: VOLATILES					Analyst	: NSB
Benzene	ND	0.026	mg/Kg	1	1/12/2021 4:35:49 PM	B74578
Toluene	ND	0.053	mg/Kg	1	1/12/2021 4:35:49 PM	B74578
Ethylbenzene	ND	0.053	mg/Kg	1	1/12/2021 4:35:49 PM	B74578
Xylenes, Total	ND	0.11	mg/Kg	1	1/12/2021 4:35:49 PM	B74578
Surr: 4-Bromofluorobenzene	103	80-120	%Rec	1	1/12/2021 4:35:49 PM	B74578

Refer to the QC Summary report and sample login checklist for flagged QC data and preservation information.

Qualifiers:

- Value exceeds Maximum Contaminant Level.
- D Sample Diluted Due to Matrix
- H Holding times for preparation or analysis exceeded
- ND Not Detected at the Reporting Limit
- PQL Practical Quanitative Limit
- % Recovery outside of range due to dilution or matrix

- Analyte detected in the associated Method Blank
- Е Value above quantitation range
- Analyte detected below quantitation limits
- Sample pH Not In Range
- RL Reporting Limit

Page 6 of 18

Lab Order **2101385**

Hall Environmental Analysis Laboratory, Inc. Date Reported: 1/14/2021

CLIENT: Enduring Resources Client Sample ID: FS09

 Project:
 Chaco 404H
 Collection Date: 1/11/2021 1:42:00 PM

 Lab ID:
 2101385-007
 Matrix: MEOH (SOIL)
 Received Date: 1/12/2021 7:50:00 AM

Analyses	Result	RL	Qual Units	DF	Date Analyzed	Batch
EPA METHOD 300.0: ANIONS					Analyst	: VP
Chloride	480	59	mg/Kg	20	1/12/2021 5:55:45 PM	57497
EPA METHOD 8015M/D: DIESEL RANGE ORG	ANICS				Analyst	: BRM
Diesel Range Organics (DRO)	ND	9.6	mg/Kg	1	1/12/2021 1:05:37 PM	57477
Motor Oil Range Organics (MRO)	ND	48	mg/Kg	1	1/12/2021 1:05:37 PM	57477
Surr: DNOP	101	30.4-154	%Rec	1	1/12/2021 1:05:37 PM	57477
EPA METHOD 8015D: GASOLINE RANGE					Analyst	: NSB
Gasoline Range Organics (GRO)	ND	3.6	mg/Kg	1	1/12/2021 4:59:19 PM	G74578
Surr: BFB	101	75.3-105	%Rec	1	1/12/2021 4:59:19 PM	G74578
EPA METHOD 8021B: VOLATILES					Analyst	: NSB
Benzene	ND	0.018	mg/Kg	1	1/12/2021 4:59:19 PM	B74578
Toluene	ND	0.036	mg/Kg	1	1/12/2021 4:59:19 PM	B74578
Ethylbenzene	ND	0.036	mg/Kg	1	1/12/2021 4:59:19 PM	B74578
Xylenes, Total	ND	0.073	mg/Kg	1	1/12/2021 4:59:19 PM	B74578
Surr: 4-Bromofluorobenzene	99.1	80-120	%Rec	1	1/12/2021 4:59:19 PM	B74578

Refer to the QC Summary report and sample login checklist for flagged QC data and preservation information.

Qualifiers:

- Value exceeds Maximum Contaminant Level.
- D Sample Diluted Due to Matrix
- H Holding times for preparation or analysis exceeded
- ND Not Detected at the Reporting Limit
- PQL Practical Quanitative Limit

- B Analyte detected in the associated Method Blank
- E Value above quantitation range
- J Analyte detected below quantitation limits
- P Sample pH Not In Range
- RL Reporting Limit

Page 7 of 18

Date Reported: 1/14/2021

Hall Environmental Analysis Laboratory, Inc.

CLIENT: Enduring Resources Client Sample ID: SW04

 Project:
 Chaco 404H
 Collection Date: 1/11/2021 1:45:00 PM

 Lab ID:
 2101385-008
 Matrix: MEOH (SOIL)
 Received Date: 1/12/2021 7:50:00 AM

Analyses	Result	RL	Qual Units	DF	Date Analyzed	Batch
EPA METHOD 300.0: ANIONS					Analyst	: VP
Chloride	77	60	mg/Kg	20	1/12/2021 6:08:09 PM	57497
EPA METHOD 8015M/D: DIESEL RANGE ORG	ANICS				Analyst	: BRM
Diesel Range Organics (DRO)	ND	9.4	mg/Kg	1	1/12/2021 1:29:32 PM	57477
Motor Oil Range Organics (MRO)	ND	47	mg/Kg	1	1/12/2021 1:29:32 PM	57477
Surr: DNOP	86.2	30.4-154	%Rec	1	1/12/2021 1:29:32 PM	57477
EPA METHOD 8015D: GASOLINE RANGE					Analyst	: NSB
Gasoline Range Organics (GRO)	ND	4.5	mg/Kg	1	1/12/2021 5:22:55 PM	G74578
Surr: BFB	103	75.3-105	%Rec	1	1/12/2021 5:22:55 PM	G74578
EPA METHOD 8021B: VOLATILES					Analyst	: NSB
Benzene	ND	0.022	mg/Kg	1	1/12/2021 5:22:55 PM	B74578
Toluene	ND	0.045	mg/Kg	1	1/12/2021 5:22:55 PM	B74578
Ethylbenzene	ND	0.045	mg/Kg	1	1/12/2021 5:22:55 PM	B74578
Xylenes, Total	ND	0.089	mg/Kg	1	1/12/2021 5:22:55 PM	B74578
Surr: 4-Bromofluorobenzene	102	80-120	%Rec	1	1/12/2021 5:22:55 PM	B74578

Refer to the QC Summary report and sample login checklist for flagged QC data and preservation information.

Qualifiers:

- Value exceeds Maximum Contaminant Level.
- D Sample Diluted Due to Matrix
- H Holding times for preparation or analysis exceeded
- ND Not Detected at the Reporting Limit
- PQL Practical Quanitative Limit
- S % Recovery outside of range due to dilution or matrix

- B Analyte detected in the associated Method Blank
- E Value above quantitation range
- J Analyte detected below quantitation limits
- P Sample pH Not In Range
- RL Reporting Limit

Page 8 of 18

Lab Order **2101385**Date Reported: **1/14/2021**

Hall Environmental Analysis Laboratory, Inc.

CLIENT: Enduring Resources Client Sample ID: FS10

 Project:
 Chaco 404H
 Collection Date: 1/11/2021 2:57:00 PM

 Lab ID:
 2101385-009
 Matrix: MEOH (SOIL)
 Received Date: 1/12/2021 7:50:00 AM

Result **RL Oual Units DF** Date Analyzed **Batch Analyses EPA METHOD 300.0: ANIONS** Analyst: VP Chloride 160 61 mg/Kg 20 1/12/2021 6:20:34 PM 57497 **EPA METHOD 8015M/D: DIESEL RANGE ORGANICS** Analyst: BRM Diesel Range Organics (DRO) ND 9.9 mg/Kg 1/12/2021 1:53:36 PM 57477 ND Motor Oil Range Organics (MRO) 49 mg/Kg 1 1/12/2021 1:53:36 PM 57477 Surr: DNOP 93.2 30.4-154 %Rec 1/12/2021 1:53:36 PM 57477 **EPA METHOD 8015D: GASOLINE RANGE** Analyst: NSB 1/12/2021 5:46:20 PM Gasoline Range Organics (GRO) ND G74578 3.9 mg/Kg Surr: BFB 101 %Rec 1/12/2021 5:46:20 PM G74578 75.3-105 **EPA METHOD 8021B: VOLATILES** Analyst: NSB ND 1/12/2021 5:46:20 PM B74578 Benzene 0.020 mg/Kg Toluene ND 0.039 mg/Kg 1/12/2021 5:46:20 PM B74578 Ethylbenzene ND 0.039 mg/Kg 1/12/2021 5:46:20 PM B74578 Xylenes, Total ND 0.078 mg/Kg 1/12/2021 5:46:20 PM B74578 Surr: 4-Bromofluorobenzene 100 80-120 %Rec 1/12/2021 5:46:20 PM B74578

Refer to the QC Summary report and sample login checklist for flagged QC data and preservation information.

Qualifiers:

- Value exceeds Maximum Contaminant Level.
- D Sample Diluted Due to Matrix
- H Holding times for preparation or analysis exceeded
- ND Not Detected at the Reporting Limit
- PQL Practical Quanitative Limit

- B Analyte detected in the associated Method Blank
- E Value above quantitation range
- J Analyte detected below quantitation limits
- P Sample pH Not In Range
- RL Reporting Limit

Page 9 of 18

Analytical Report

Lab Order **2101385**Date Reported: **1/14/2021**

Hall Environmental Analysis Laboratory, Inc.

CLIENT: Enduring Resources Client Sample ID: FS11

 Project:
 Chaco 404H
 Collection Date: 1/11/2021 3:01:00 PM

 Lab ID:
 2101385-010
 Matrix: MEOH (SOIL)
 Received Date: 1/12/2021 7:50:00 AM

Analyses	Result	RL	Qual Units	DF	Date Analyzed	Batch
EPA METHOD 300.0: ANIONS					Analyst	: VP
Chloride	480	60	mg/Kg	20	1/12/2021 6:32:58 PM	57497
EPA METHOD 8015M/D: DIESEL RANGE ORG	ANICS				Analyst	BRM
Diesel Range Organics (DRO)	22	9.1	mg/Kg	1	1/12/2021 2:17:33 PM	57477
Motor Oil Range Organics (MRO)	ND	45	mg/Kg	1	1/12/2021 2:17:33 PM	57477
Surr: DNOP	98.3	30.4-154	%Rec	1	1/12/2021 2:17:33 PM	57477
EPA METHOD 8015D: GASOLINE RANGE					Analyst	: NSB
Gasoline Range Organics (GRO)	ND	3.8	mg/Kg	1	1/12/2021 6:09:49 PM	G74578
Surr: BFB	103	75.3-105	%Rec	1	1/12/2021 6:09:49 PM	G74578
EPA METHOD 8021B: VOLATILES					Analyst	: NSB
Benzene	ND	0.019	mg/Kg	1	1/12/2021 6:09:49 PM	B74578
Toluene	ND	0.038	mg/Kg	1	1/12/2021 6:09:49 PM	B74578
Ethylbenzene	ND	0.038	mg/Kg	1	1/12/2021 6:09:49 PM	B74578
Xylenes, Total	ND	0.076	mg/Kg	1	1/12/2021 6:09:49 PM	B74578
Surr: 4-Bromofluorobenzene	100	80-120	%Rec	1	1/12/2021 6:09:49 PM	B74578

Refer to the QC Summary report and sample login checklist for flagged QC data and preservation information.

Qualifiers:

- Value exceeds Maximum Contaminant Level.
- D Sample Diluted Due to Matrix
- H Holding times for preparation or analysis exceeded
- ND Not Detected at the Reporting Limit
- PQL Practical Quanitative Limit
- S % Recovery outside of range due to dilution or matrix

- B Analyte detected in the associated Method Blank
- E Value above quantitation range
- J Analyte detected below quantitation limits
- P Sample pH Not In Range
- RL Reporting Limit

Page 10 of 18

Analytical Report

Lab Order **2101385**

Hall Environmental Analysis Laboratory, Inc.

Date Reported: 1/14/2021

CLIENT: Enduring Resources Client Sample ID: FS15

 Project:
 Chaco 404H
 Collection Date: 1/11/2021 4:45:00 PM

 Lab ID:
 2101385-011
 Matrix: MEOH (SOIL)
 Received Date: 1/12/2021 7:50:00 AM

Result **RL Oual Units DF** Date Analyzed **Batch Analyses EPA METHOD 300.0: ANIONS** Analyst: VP Chloride ND 60 mg/Kg 20 1/12/2021 6:45:23 PM 57497 **EPA METHOD 8015M/D: DIESEL RANGE ORGANICS** Analyst: BRM Diesel Range Organics (DRO) ND 9.5 mg/Kg 1/12/2021 2:41:37 PM 57477 Motor Oil Range Organics (MRO) ND 47 mg/Kg 1 1/12/2021 2:41:37 PM 57477 Surr: DNOP 98.1 30.4-154 %Rec 1/12/2021 2:41:37 PM 57477 **EPA METHOD 8015D: GASOLINE RANGE** Analyst: NSB 1/12/2021 6:33:19 PM Gasoline Range Organics (GRO) ND G74578 3.9 mg/Kg Surr: BFB 102 %Rec 1/12/2021 6:33:19 PM G74578 75.3-105 **EPA METHOD 8021B: VOLATILES** Analyst: NSB B74578 ND 1/12/2021 6:33:19 PM Benzene 0.019 mg/Kg Toluene ND 0.039 mg/Kg 1/12/2021 6:33:19 PM B74578 Ethylbenzene ND 0.039 mg/Kg 1/12/2021 6:33:19 PM B74578 Xylenes, Total ND 0.077 mg/Kg 1/12/2021 6:33:19 PM B74578 Surr: 4-Bromofluorobenzene 102 B74578 80-120 %Rec 1/12/2021 6:33:19 PM

Refer to the QC Summary report and sample login checklist for flagged QC data and preservation information.

Qualifiers:

- Value exceeds Maximum Contaminant Level.
- D Sample Diluted Due to Matrix
- H Holding times for preparation or analysis exceeded
- ND Not Detected at the Reporting Limit
- PQL Practical Quanitative Limit
- S % Recovery outside of range due to dilution or matrix

- B Analyte detected in the associated Method Blank
- E Value above quantitation range
- J Analyte detected below quantitation limits
- P Sample pH Not In Range
- RL Reporting Limit

Page 11 of 18

Analytical Report

Lab Order **2101385**

Hall Environmental Analysis Laboratory, Inc.

Date Reported: 1/14/2021

CLIENT: Enduring Resources Client Sample ID: SW06

 Project:
 Chaco 404H
 Collection Date: 1/11/2021 4:49:00 PM

 Lab ID:
 2101385-012
 Matrix: MEOH (SOIL)
 Received Date: 1/12/2021 7:50:00 AM

Analyses	Result	RL	Qual Units	DF	Date Analyzed	Batch
EPA METHOD 300.0: ANIONS					Analyst	: VP
Chloride	ND	60	mg/Kg	20	1/12/2021 7:22:36 PM	57497
EPA METHOD 8015M/D: DIESEL RANGE ORG	ANICS				Analyst	BRM
Diesel Range Organics (DRO)	ND	9.1	mg/Kg	1	1/12/2021 3:05:41 PM	57477
Motor Oil Range Organics (MRO)	ND	45	mg/Kg	1	1/12/2021 3:05:41 PM	57477
Surr: DNOP	93.4	30.4-154	%Rec	1	1/12/2021 3:05:41 PM	57477
EPA METHOD 8015D: GASOLINE RANGE					Analyst	: NSB
Gasoline Range Organics (GRO)	ND	3.5	mg/Kg	1	1/12/2021 6:56:46 PM	G74578
Surr: BFB	101	75.3-105	%Rec	1	1/12/2021 6:56:46 PM	G74578
EPA METHOD 8021B: VOLATILES					Analyst	: NSB
Benzene	ND	0.017	mg/Kg	1	1/12/2021 6:56:46 PM	B74578
Toluene	ND	0.035	mg/Kg	1	1/12/2021 6:56:46 PM	B74578
Ethylbenzene	ND	0.035	mg/Kg	1	1/12/2021 6:56:46 PM	B74578
Xylenes, Total	ND	0.070	mg/Kg	1	1/12/2021 6:56:46 PM	B74578
Surr: 4-Bromofluorobenzene	101	80-120	%Rec	1	1/12/2021 6:56:46 PM	B74578

Refer to the QC Summary report and sample login checklist for flagged QC data and preservation information.

Qualifiers:

- Value exceeds Maximum Contaminant Level.
- D Sample Diluted Due to Matrix
- H Holding times for preparation or analysis exceeded
- ND Not Detected at the Reporting Limit
- PQL Practical Quanitative Limit
- S % Recovery outside of range due to dilution or matrix

- B Analyte detected in the associated Method Blank
- E Value above quantitation range
- J Analyte detected below quantitation limits
- P Sample pH Not In Range
- RL Reporting Limit

Page 12 of 18

Hall Environmental Analysis Laboratory, Inc.

WO#: **2101385**

14-Jan-21

Client: Enduring Resources

Project: Chaco 404H

Sample ID: MB-57497 SampType: MBLK TestCode: EPA Method 300.0: Anions

Client ID: PBS Batch ID: 57497 RunNo: 74580

Prep Date: 1/12/2021 Analysis Date: 1/12/2021 SeqNo: 2632348 Units: mg/Kg

Analyte Result PQL SPK value SPK Ref Val %REC LowLimit HighLimit %RPD RPDLimit Qual

Chloride ND 1.5

Sample ID: LCS-57497 SampType: LCS TestCode: EPA Method 300.0: Anions

Client ID: LCSS Batch ID: 57497 RunNo: 74580

Prep Date: 1/12/2021 Analysis Date: 1/12/2021 SeqNo: 2632349 Units: mg/Kg

Analyte Result PQL SPK value SPK Ref Val %REC LowLimit HighLimit %RPD RPDLimit Qual

Chloride 14 1.5 15.00 0 92.5 90 110

Qualifiers:

- Value exceeds Maximum Contaminant Level.
- D Sample Diluted Due to Matrix
- H Holding times for preparation or analysis exceeded
- ND Not Detected at the Reporting Limit
- PQL Practical Quantitative Limit
- S % Recovery outside of range due to dilution or matrix

- B Analyte detected in the associated Method Blank
- E Value above quantitation range
- J Analyte detected below quantitation limits
- P Sample pH Not In Range
- RL Reporting Limit

Page 13 of 18

Hall Environmental Analysis Laboratory, Inc.

WO#: **2101385**

14-Jan-21

Client: Enduring Resources

Project: Chaco 404H

Sample ID: LCS-57448 SampType: LCS TestCode: EPA Method 8015M/D: Diesel Range Organics

Client ID: LCSS Batch ID: 57448 RunNo: 74564

Prep Date: 1/11/2021 Analysis Date: 1/12/2021 SeqNo: 2631924 Units: %Rec

Analyte Result PQL SPK value SPK Ref Val %REC LowLimit HighLimit %RPD RPDLimit Qual

Surr: DNOP 5.9 5.000 117 30.4 154

Sample ID: LCS-57477 SampType: LCS TestCode: EPA Method 8015M/D: Diesel Range Organics

Client ID: LCSS Batch ID: 57477 RunNo: 74564

Prep Date: 1/12/2021 Analysis Date: 1/12/2021 SeqNo: 2631925 Units: mg/Kg

%REC %RPD Result PQL SPK value SPK Ref Val LowLimit HighLimit **RPDLimit** Qual Diesel Range Organics (DRO) 49 10 50.00 0 98.6 68.9 141

Diesel Range Organics (DRO) 49 10 50.00 0 98.6 68.9 141 Surr: DNOP 4.7 5.000 94.2 30.4 154

Sample ID: MB-57448 SampType: MBLK TestCode: EPA Method 8015M/D: Diesel Range Organics

Client ID: PBS Batch ID: 57448 RunNo: 74564

Prep Date: 1/11/2021 Analysis Date: 1/12/2021 SeqNo: 2631926 Units: %Rec

Analyte Result PQL SPK value SPK Ref Val %REC LowLimit HighLimit %RPD RPDLimit Qual

Surr: DNOP 13 10.00 125 30.4 154

Sample ID: MB-57477 SampType: MBLK TestCode: EPA Method 8015M/D: Diesel Range Organics

Client ID: PBS Batch ID: 57477 RunNo: 74564

Prep Date: 1/12/2021 Analysis Date: 1/12/2021 SeqNo: 2631927 Units: mq/Kq

Analyte Result PQL SPK value SPK Ref Val %REC LowLimit HighLimit %RPD RPDLimit Qual

Diesel Range Organics (DRO) ND 10
Motor Oil Range Organics (MRO) ND 50

Surr: DNOP 9.7 10.00 97.3 30.4 154

Sample ID: 2101385-001AMS SampType: MS TestCode: EPA Method 8015M/D: Diesel Range Organics

Client ID: **FS03-B** Batch ID: **57477** RunNo: **74564**

Prep Date: 1/12/2021 Analysis Date: 1/12/2021 SeqNo: 2633013 Units: mg/Kg

SPK value SPK Ref Val %REC %RPD **RPDLimit** Analyte Result PQL LowLimit HighLimit Qual Diesel Range Organics (DRO) 50 9.7 48.31 n 103 15 184

Surr: DNOP 4.6 4.831 96.0 30.4 154

Sample ID: 2101385-001AMSD SampType: MSD TestCode: EPA Method 8015M/D: Diesel Range Organics

Client ID: FS03-B Batch ID: 57477 RunNo: 74564

Prep Date: 1/12/2021 Analysis Date: 1/12/2021 SeqNo: 2633014 Units: mg/Kg

Analyte Result PQL SPK value SPK Ref Val %REC LowLimit HighLimit %RPD RPDLimit Qual

Diesel Range Organics (DRO) 49 9.7 48.64 0 101 15 184 0.749 23.9

Qualifiers:

Value exceeds Maximum Contaminant Level

D Sample Diluted Due to Matrix

H Holding times for preparation or analysis exceeded

ND Not Detected at the Reporting Limit

PQL Practical Quanitative Limit
S Recovery outside of range due to dilution or matrix

B Analyte detected in the associated Method Blank

E Value above quantitation range

J Analyte detected below quantitation limits

P Sample pH Not In Range

RL Reporting Limit

Page 14 of 18

Hall Environmental Analysis Laboratory, Inc.

WO#: **2101385**

14-Jan-21

Client: Enduring Resources

Project: Chaco 404H

Sample ID: 2101385-001AMSD SampType: MSD TestCode: EPA Method 8015M/D: Diesel Range Organics

Client ID: **FS03-B** Batch ID: **57477** RunNo: **74564**

Prep Date: 1/12/2021 Analysis Date: 1/12/2021 SeqNo: 2633014 Units: mg/Kg

SPK value SPK Ref Val %REC HighLimit %RPD **RPDLimit** Analyte Result LowLimit Qual Surr: DNOP 4.6 4.864 94.7 30.4 154 Λ Λ

Sample ID: LCS-57446 SampType: LCS TestCode: EPA Method 8015M/D: Diesel Range Organics

Client ID: LCSS Batch ID: 57446 RunNo: 74564

Prep Date: 1/11/2021 Analysis Date: 1/12/2021 SegNo: 2633015 Units: %Rec

Analyte Result PQL SPK value SPK Ref Val %REC LowLimit HighLimit %RPD RPDLimit Qual

Surr: DNOP 5.5 5.000 110 30.4 154

Sample ID: MB-57446 SampType: MBLK TestCode: EPA Method 8015M/D: Diesel Range Organics

Client ID: PBS Batch ID: 57446 RunNo: 74564

Prep Date: 1/11/2021 Analysis Date: 1/12/2021 SeqNo: 2633016 Units: %Rec

Analyte Result PQL SPK value SPK Ref Val %REC LowLimit HighLimit %RPD RPDLimit Qual

Surr: DNOP 12 10.00 116 30.4 154

Qualifiers:

- Value exceeds Maximum Contaminant Level
- D Sample Diluted Due to Matrix
- H Holding times for preparation or analysis exceeded
- ND Not Detected at the Reporting Limit
- PQL Practical Quanitative Limit
- S % Recovery outside of range due to dilution or matrix

- B Analyte detected in the associated Method Blank
- E Value above quantitation range
- J Analyte detected below quantitation limits
- P Sample pH Not In Range
- RL Reporting Limit

Page 15 of 18

Hall Environmental Analysis Laboratory, Inc.

WO#: **2101385**

14-Jan-21

Client: Enduring Resources

Project: Chaco 404H

Sample ID: mb1 SampType: MBLK TestCode: EPA Method 8015D: Gasoline Range

Client ID: PBS Batch ID: G74578 RunNo: 74578

Prep Date: Analysis Date: 1/12/2021 SeqNo: 2632222 Units: mg/Kg

Analyte Result PQL SPK value SPK Ref Val %REC LowLimit HighLimit %RPD RPDLimit Qual

Gasoline Range Organics (GRO) ND 5.0

Surr: BFB 1000 1000 102 75.3 105

Sample ID: 2.5UG GRO LCS SampType: LCS TestCode: EPA Method 8015D: Gasoline Range

Client ID: LCSS Batch ID: G74578 RunNo: 74578

Prep Date: Analysis Date: 1/12/2021 SeqNo: 2632223 Units: mg/Kg

HighLimit Analyte Result PQL SPK value SPK Ref Val %REC LowLimit %RPD **RPDLimit** Qual Gasoline Range Organics (GRO) 26 5.0 25.00 O 103 72.5 106 Surr: BFB S 1200 1000 119 75.3 105

Sample ID: 2101385-001AMS SampType: MS TestCode: EPA Method 8015D: Gasoline Range

Client ID: FS03-B Batch ID: G74578 RunNo: 74578

Prep Date: Analysis Date: 1/12/2021 SeqNo: 2632243 Units: mg/Kg

SPK value SPK Ref Val %REC %RPD **RPDLimit** Analyte Result PQL LowLimit HighLimit Qual Gasoline Range Organics (GRO) 24 5.1 25.28 0 95.0 61.3 114 Surr: BFB S 1200 1011 115 75.3 105

Sample ID: 2101385-001AMSD SampType: MSD TestCode: EPA Method 8015D: Gasoline Range
Client ID: FS03-B Batch ID: G74578 RunNo: 74578

Prep Date: Analysis Date: 1/12/2021 SeqNo: 2632244 Units: mq/Kq

SPK value SPK Ref Val %REC HighLimit %RPD **RPDLimit** Result PQL LowLimit Qual Gasoline Range Organics (GRO) 26 102 61.3 6.91 20 5.1 25.28 114 Surr: BFB 1200 1011 118 75.3 105 0 S

Sample ID: mb-57440 SampType: MBLK TestCode: EPA Method 8015D: Gasoline Range

Client ID: PBS Batch ID: 57440 RunNo: 74578

Prep Date: 1/10/2021 Analysis Date: 1/12/2021 SeqNo: 2632245 Units: %Rec

Analyte Result PQL SPK value SPK Ref Val %REC LowLimit HighLimit %RPD RPDLimit Qual

 Surr: BFB
 1000
 1000
 105
 75.3
 105

Sample ID: Ics-57440 SampType: LCS TestCode: EPA Method 8015D: Gasoline Range

Client ID: LCSS Batch ID: 57440 RunNo: 74578

Prep Date: 1/10/2021 Analysis Date: 1/12/2021 SeqNo: 2632246 Units: %Rec

Analyte Result PQL SPK value SPK Ref Val %REC LowLimit HighLimit %RPD RPDLimit Qual

 Surr: BFB
 1100
 1000
 112
 75.3
 105
 S

Qualifiers:

- Value exceeds Maximum Contaminant Level
- D Sample Diluted Due to Matrix
- H Holding times for preparation or analysis exceeded
- ND Not Detected at the Reporting Limit
- PQL Practical Quanitative Limit
- S % Recovery outside of range due to dilution or matrix

- B Analyte detected in the associated Method Blank
- E Value above quantitation range
- J Analyte detected below quantitation limits
- P Sample pH Not In Range
- RL Reporting Limit

Page 16 of 18

Hall Environmental Analysis Laboratory, Inc.

WO#: **2101385** *14-Jan-21*

Client: Enduring Resources

Project: Chaco 404H

Sample ID: mb1 SampType: MBLK TestCode: EPA Method 8021B: Volatiles

Client ID: PBS Batch ID: B74578 RunNo: 74578

Prep Date: Analysis Date: 1/12/2021 SeqNo: 2632269 Units: mg/Kg

Analyte Result PQL SPK value SPK Ref Val %REC LowLimit HighLimit %RPD RPDLimit Qual

 Benzene
 ND
 0.025

 Toluene
 ND
 0.050

 Ethylbenzene
 ND
 0.050

 Xylenes, Total
 ND
 0.10

 Surr: 4-Bromofluorobenzene
 0.99
 1.000
 98.8
 80
 120

Sample ID: 100ng btex Ics SampType: LCS TestCode: EPA Method 8021B: Volatiles

Client ID: LCSS Batch ID: B74578 RunNo: 74578

Prep Date: Analysis Date: 1/12/2021 SeqNo: 2632270 Units: mg/Kg

Frep Date.	Arialysis I	Jaie. 17	12/2021		begino. Zi	032270	Office. Ing/R	.g		
Analyte	Result	PQL	SPK value	SPK Ref Val	%REC	LowLimit	HighLimit	%RPD	RPDLimit	Qual
Benzene	0.96	0.025	1.000	0	96.2	80	120			
Toluene	0.99	0.050	1.000	0	99.0	80	120			
Ethylbenzene	0.98	0.050	1.000	0	98.1	80	120			
Xylenes, Total	2.9	0.10	3.000	0	97.7	80	120			
Surr: 4-Bromofluorobenzene	1.0		1.000		102	80	120			

Sample ID: 2101385-002AMS	SampT	уре: МS	;	Tes	tCode: El	PA Method	8021B: Volat	iles		
Client ID: FS04-B	Batcl	n ID: B7	4578	F	RunNo: 7	4578				
Prep Date:	Analysis D	Date: 1/	12/2021	S	SeqNo: 2	632290	Units: mg/K	(g		
Analyte	Result	PQL	SPK value	SPK Ref Val	%REC	LowLimit	HighLimit	%RPD	RPDLimit	Qual
Benzene	0.95	0.025	0.9911	0	96.0	76.3	120			
Toluene	0.96	0.050	0.9911	0	96.5	78.5	120			
Ethylbenzene	0.96	0.050	0.9911	0	96.4	78.1	124			
Xylenes, Total	2.9	0.099	2.973	0	97.0	79.3	125			
Surr: 4-Bromofluorobenzene	1.0		0.9911		105	80	120			

Sample ID: 2101385-002AM	SampT	уре: МS	SD	Tes	tCode: El	PA Method	8021B: Volat	tiles		
Client ID: FS04-B	Batch	n ID: B7	4578	F	RunNo: 7	4578				
Prep Date:	Analysis D	oate: 1/	12/2021	S	SeqNo: 20	632291	Units: mg/K	(g		
Analyte	Result	PQL	SPK value	SPK Ref Val	%REC	LowLimit	HighLimit	%RPD	RPDLimit	Qual
Benzene	0.95	0.025	0.9911	0	95.6	76.3	120	0.407	20	
Toluene	0.96	0.050	0.9911	0	97.0	78.5	120	0.486	20	
Ethylbenzene	0.96	0.050	0.9911	0	97.0	78.1	124	0.621	20	
Xylenes, Total	2.9	0.099	2.973	0	96.9	79.3	125	0.0722	20	
Surr: 4-Bromofluorobenzene	1.1		0.9911		107	80	120	0	0	

Qualifiers:

Value exceeds Maximum Contaminant Level.

D Sample Diluted Due to Matrix

H Holding times for preparation or analysis exceeded

ND Not Detected at the Reporting Limit

PQL Practical Quanitative Limit

B Analyte detected in the associated Method Blank

E Value above quantitation range

J Analyte detected below quantitation limits

P Sample pH Not In Range

RL Reporting Limit

Page 17 of 18

Hall Environmental Analysis Laboratory, Inc.

WO#: **2101385**

14-Jan-21

Client: Enduring Resources

Project: Chaco 404H

Sample ID: mb-57440 SampType: MBLK TestCode: EPA Method 8021B: Volatiles

Client ID: PBS Batch ID: 57440 RunNo: 74578

Prep Date: 1/10/2021 Analysis Date: 1/12/2021 SeqNo: 2632292 Units: %Rec

Analyte Result PQL SPK value SPK Ref Val %REC LowLimit HighLimit %RPD RPDLimit Qual

Surr: 4-Bromofluorobenzene 1.0 1.000 104 80 120

Sample ID: LCS-57440 SampType: LCS TestCode: EPA Method 8021B: Volatiles

Client ID: LCSS Batch ID: 57440 RunNo: 74578

Prep Date: 1/10/2021 Analysis Date: 1/12/2021 SeqNo: 2632293 Units: %Rec

Analyte Result PQL SPK value SPK Ref Val %REC LowLimit HighLimit %RPD RPDLimit Qual

Surr: 4-Bromofluorobenzene 1.1 1.000 105 80 120

Qualifiers:

Value exceeds Maximum Contaminant Level

D Sample Diluted Due to Matrix

H Holding times for preparation or analysis exceeded

ND Not Detected at the Reporting Limit

PQL Practical Quanitative Limit

S % Recovery outside of range due to dilution or matrix

B Analyte detected in the associated Method Blank

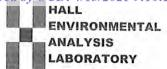
E Value above quantitation range

J Analyte detected below quantitation limits

P Sample pH Not In Range

RL Reporting Limit

Page 18 of 18



Hall Environmental Analysis Laboratory 4901 Hawkins NE Albuquerque, NM 87109 TEL: 505-345-3975 FAX: 505-345-4107

Website: clients.hallenvironmental.com

Sample Log-In Check List

Client Name: **Enduring Resources** Work Order Number: 2101385 RcptNo: 1 Received By: Isaiah Ortiz 1/12/2021 7:50:00 AM Completed By: Isaiah Ortiz 1/12/2021 8:09:04 AM Reviewed By: JR 1/12/21 Chain of Custody 1. Is Chain of Custody complete? Yes 🗸 No 🗌 Not Present 2. How was the sample delivered? Courier Log In 3. Was an attempt made to cool the samples? NA 🗌 Yes 🗸 No 4. Were all samples received at a temperature of >0° C to 6.0°C No 🗌 Yes 🗸 NA 🗌 5. Sample(s) in proper container(s)? Yes V No 6. Sufficient sample volume for indicated test(s)? Yes V No 🗌 7. Are samples (except VOA and ONG) properly preserved? No 🗌 Yes 8. Was preservative added to bottles? Yes No V NA 🗌 9. Received at least 1 vial with headspace <1/4" for AQ VOA? Yes No 🗌 NA V Yes 10. Were any sample containers received broken? No V # of preserved bottles checked Yes V 11. Does paperwork match bottle labels? for pH: No 🔲 (Note discrepancies on chain of custody) (<2 or >12 unless noted) Adjusted? 12. Are matrices correctly identified on Chain of Custody? Yes V No 🗌 13. Is it clear what analyses were requested? Yes V No 🗌 14. Were all holding times able to be met? Yes 🗸 No 🗌 (If no, notify customer for authorization.) Special Handling (if applicable) 15. Was client notified of all discrepancies with this order? No 🗌 Yes NA V Person Notified: Date: By Whom: Via: eMail Phone Fax Regarding: Client Instructions: 16. Additional remarks: 17. Cooler Information Cooler No Temp °C Condition Seal Intact Seal No. Seal Date Signed By 0.8 Good Yes

Released to Imaging: 3/28/2022 11:13:12

If necessary, samples submitted to Hall Environmental may be subcontracted to other accredited laboratories. This serves as notice of this possibility. Any sub-contracted data will be clearly notated on the analytical report.



Hall Environmental Analysis Laboratory
4901 Hawkins NE
Albuquerque, NM 87109
TEL: 505-345-3975 FAX: 505-345-4107
Website: clients.hallenvironmental.com

January 18, 2021

Stuart Hyde Enduring Resources 332 Road 3100 Aztec, NM 87140 TEL: FAX:

RE: Chaco 404 H OrderNo.: 2101587

Dear Stuart Hyde:

Hall Environmental Analysis Laboratory received 1 sample(s) on 1/15/2021 for the analyses presented in the following report.

These were analyzed according to EPA procedures or equivalent. To access our accredited tests please go to www.hallenvironmental.com or the state specific web sites. In order to properly interpret your results, it is imperative that you review this report in its entirety. See the sample checklist and/or the Chain of Custody for information regarding the sample receipt temperature and preservation. Data qualifiers or a narrative will be provided if the sample analysis or analytical quality control parameters require a flag. When necessary, data qualifiers are provided on both the sample analysis report and the QC summary report, both sections should be reviewed. All samples are reported, as received, unless otherwise indicated. Lab measurement of analytes considered field parameters that require analysis within 15 minutes of sampling such as pH and residual chlorine are qualified as being analyzed outside of the recommended holding time.

Please don't hesitate to contact HEAL for any additional information or clarifications.

ADHS Cert #AZ0682 -- NMED-DWB Cert #NM9425 -- NMED-Micro Cert #NM0901

Sincerely,

Andy Freeman

Laboratory Manager

andyl

4901 Hawkins NE

Albuquerque, NM 87109

Date Reported: 1/18/2021

Hall Environmental Analysis Laboratory, Inc.

CLIENT: Enduring Resources Client Sample ID: FS06-B

 Project:
 Chaco 404 H
 Collection Date: 1/14/2021 11:58:00 AM

 Lab ID:
 2101587-001
 Matrix: SOIL
 Received Date: 1/15/2021 7:52:00 AM

Analyses	Result	RL Q	ual Units	DF	Date Analyzed	Batch
EPA METHOD 300.0: ANIONS					Analy	st: VP
Chloride	440	61	mg/Kg	20	1/15/2021 12:09:43 P	M 57558

Refer to the QC Summary report and sample login checklist for flagged QC data and preservation information.

Qualifiers:

- * Value exceeds Maximum Contaminant Level.
- D Sample Diluted Due to Matrix
- H Holding times for preparation or analysis exceeded
- ND Not Detected at the Reporting Limit
- PQL Practical Quanitative Limit
- S % Recovery outside of range due to dilution or matrix

- B Analyte detected in the associated Method Blank
- E Value above quantitation range
- J Analyte detected below quantitation limits
- P Sample pH Not In Range
- RL Reporting Limit

Page 1 of 2

Hall Environmental Analysis Laboratory, Inc.

WO#: **2101587**

18-Jan-21

Client: Enduring Resources
Project: Chaco 404 H

Sample ID: MB-57558 SampType: MBLK TestCode: EPA Method 300.0: Anions

Client ID: PBS Batch ID: 57558 RunNo: 74648

Prep Date: 1/15/2021 Analysis Date: 1/15/2021 SeqNo: 2635328 Units: mg/Kg

Analyte Result PQL SPK value SPK Ref Val %REC LowLimit HighLimit %RPD RPDLimit Qual

Chloride ND 1.5

Sample ID: LCS-57558 SampType: LCS TestCode: EPA Method 300.0: Anions

Client ID: LCSS Batch ID: 57558 RunNo: 74648

Prep Date: 1/15/2021 Analysis Date: 1/15/2021 SeqNo: 2635329 Units: mg/Kg

Analyte Result PQL SPK value SPK Ref Val %REC LowLimit HighLimit %RPD RPDLimit Qual

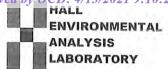
Chloride 14 1.5 15.00 0 93.7 90 110

Qualifiers:

- Value exceeds Maximum Contaminant Level.
- D Sample Diluted Due to Matrix
- H Holding times for preparation or analysis exceeded
- ND Not Detected at the Reporting Limit
- PQL Practical Quantitative Limit
- S % Recovery outside of range due to dilution or matrix

- B Analyte detected in the associated Method Blank
- E Value above quantitation range
- J Analyte detected below quantitation limits
- P Sample pH Not In Range
- RL Reporting Limit

Page 2 of 2



Hall Environmental Analysis Laboratory 4901 Hawkins NE Albuquerque, NM 87109

Sample Log-In Check List

TEL: 505-345-3975 FAX: 505-345-4107
Website: clients.hallenvironmental.com

Client Name: Enduring Resources	Work Order Num	ber: 2101587		RcptNo: 1
Received By: Isaiah Ortiz	1/15/2021 7:52:00	АМ	ILC	4
Completed By: Isaiah Ortiz	1/15/2021 8:01:21	AM	I_0	4
Reviewed By: JR 1/15/21				
Chain of Custody				
1. Is Chain of Custody complete?		Yes 🗸	No 🗆	Not Present
2. How was the sample delivered?		Courier		
Log In				
3. Was an attempt made to cool the samples	5?	Yes 🗸	No 🗌	NA 🗆
4. Were all samples received at a temperature	re of >0° C to 6.0°C	Yes 🗸	No 🗌	NA 🗆
5. Sample(s) in proper container(s)?		Yes 🗸	No 🗌	
6. Sufficient sample volume for indicated test	(s)?	Yes 🗸	No 🗌	
7. Are samples (except VOA and ONG) prope	erly preserved?	Yes 🗸	No 🗌	
8. Was preservative added to bottles?		Yes	No 🗹	NA 🗆
9. Received at least 1 vial with headspace <1	/4" for AQ VOA?	Yes	No 🗆	NA 🗹
10. Were any sample containers received brol	ken?	Yes	No 🗸	# of preserved
11. Does paperwork match bottle labels?		Yes 🗸	No 🗆	bottles checked for pH:
(Note discrepancies on chain of custody)				(<2 or >12 unless noted)
12. Are matrices correctly identified on Chain of	f Custody?	Yes 🔽	No 🗌	Adjusted?
13. Is it clear what analyses were requested?		Yes 🗸	No 🗌	4
14. Were all holding times able to be met? (If no, notify customer for authorization.)		Yes 🗸	No 🗌	Checked by: SEL IISZI
Special Handling (if applicable)				
15. Was client notified of all discrepancies with	this order?	Yes 🗌	No 🗌	NA 🔽
Person Notified:	Date			
By Whom:	Via:	14 Mars 12 M	hone Fax	In Person
Regarding:				
Client Instructions:				
16. Additional remarks:				
17. Cooler Information				
	Seal Intact Seal No	Seal Date	Signed By	
1 2.3 Good Y	es			

Released to
Im
aging:
3/2
<u>%</u> -
92
2 11:13
:13:1
:12
2
1
<u>1</u>
T
ı

Client:	Chain Endu	ring	Resources	Turn-Around □ Standard Project Nam	HALL ENVIRONMENT ANALYSIS LABORA Www.hallenvironmental.com														
Mailing	Address	3:		Chaco	404 H	ř.		49	01 H							e, NM)	
				Project #:						5-34						-345-4			
Phone	#:							Analysis Request											
email o	or Fax#:			Project Mana	ager:		1)	(0)	[A				00€			nt)			П
QA/QC	Package:		☐ Level 4 (Full Validation)	Stuar	+ Hyd	e	TMB's (8021)	O/MR	PCB's		8270SIMS		PO4, S			t/Abse			
Accred	litation: _AC	☐ Az Co	ompliance r	Sampler: (. McGii	∩∩ □ No		O/DR	s/8082	04.1)	or 827(, NO ₂ ,		(A)	Preser			Ш
⊠ EDE	(Type)	PDF		# of Coolers:		and the second	TBE	(GF	cide	od 5	310	etals	No	~	i-VC	m.			
Date	Time	Matrix	Sample Name	Container	Preservative Type		BTEX / MTBE /	TPH:8015D(GRO / DRO / MRO)	8081 Pesticides/8082	EDB (Method 504.1)	PAHs by 8310 or	RCRA 8 Metals	Cl) F, Br, NO ₃ , NO ₂ , PO ₄ , SO ₄	8260 (VOA)	8270 (Semi-VOA)	Total Coliform (Present/Absent)			
1-14.21	1158	Soil	FS06-B	1402 jur	cool	- 001							X						
												1							
								Ш											
												Ц			4				
										4	4		-		-		-		-
									4	\dashv	-	-	4	-4					++
										\dashv	-	-	-	-	-	-			+
											+								++
											7								
								M											
Date:	Time: 1460	Relinquish	tumes.	Received by:	Via:	Date Time		narks		art	t. r	14d	eé	w	sp.	com			
Date:	Time:	Relinquish	ed by:	Received by:	Via:	Date Time		(cay	+11	n.	m	cg	in	ne	wsf	1.00	n	



Hall Environmental Analysis Laboratory 4901 Hawkins NE Albuquerque, NM 87109 TEL: 505-345-3975 FAX: 505-345-4107 Website: clients.hallenvironmental.com

January 28, 2021

Stuart Hyde Enduring Resources 332 Road 3100 Aztec, NM 87140 TEL: FAX:

RE: Chaco 404H OrderNo.: 2101830

Dear Stuart Hyde:

Hall Environmental Analysis Laboratory received 13 sample(s) on 1/22/2021 for the analyses presented in the following report.

These were analyzed according to EPA procedures or equivalent. To access our accredited tests please go to www.hallenvironmental.com or the state specific web sites. In order to properly interpret your results, it is imperative that you review this report in its entirety. See the sample checklist and/or the Chain of Custody for information regarding the sample receipt temperature and preservation. Data qualifiers or a narrative will be provided if the sample analysis or analytical quality control parameters require a flag. When necessary, data qualifiers are provided on both the sample analysis report and the QC summary report, both sections should be reviewed. All samples are reported, as received, unless otherwise indicated. Lab measurement of analytes considered field parameters that require analysis within 15 minutes of sampling such as pH and residual chlorine are qualified as being analyzed outside of the recommended holding time.

Please don't hesitate to contact HEAL for any additional information or clarifications.

ADHS Cert #AZ0682 -- NMED-DWB Cert #NM9425 -- NMED-Micro Cert #NM0901

Sincerely,

Andy Freeman

Laboratory Manager

andyl

4901 Hawkins NE

Albuquerque, NM 87109

Date Reported: 1/28/2021

Hall Environmental Analysis Laboratory, Inc.

CLIENT: Enduring Resources Client Sample ID: FS12

Project: Chaco 404H
 Collection Date: 1/21/2021 3:43:00 PM

 Lab ID: 2101830-001
 Matrix: SOIL
 Received Date: 1/22/2021 8:23:00 AM

Analyses	Result	RL	Qual Units	DF	Date Analyzed	Batch
EPA METHOD 300.0: ANIONS					Analyst	: VP
Chloride	310	60	mg/Kg	20	1/22/2021 7:55:14 PM	57697
EPA METHOD 8015M/D: DIESEL RANGE ORG	ANICS				Analyst	:: mb
Diesel Range Organics (DRO)	ND	9.9	mg/Kg	1	1/25/2021 9:38:37 AM	57700
Motor Oil Range Organics (MRO)	ND	49	mg/Kg	1	1/25/2021 9:38:37 AM	57700
Surr: DNOP	84.9	30.4-154	%Rec	1	1/25/2021 9:38:37 AM	57700
EPA METHOD 8015D: GASOLINE RANGE					Analyst	: NSB
Gasoline Range Organics (GRO)	ND	5.0	mg/Kg	1	1/24/2021 2:13:19 AM	57694
Surr: BFB	95.5	75.3-105	%Rec	1	1/24/2021 2:13:19 AM	57694
EPA METHOD 8021B: VOLATILES					Analyst	: NSB
Benzene	ND	0.025	mg/Kg	1	1/24/2021 2:13:19 AM	57694
Toluene	ND	0.050	mg/Kg	1	1/24/2021 2:13:19 AM	57694
Ethylbenzene	ND	0.050	mg/Kg	1	1/24/2021 2:13:19 AM	57694
Xylenes, Total	ND	0.099	mg/Kg	1	1/24/2021 2:13:19 AM	57694
Surr: 4-Bromofluorobenzene	99.2	80-120	%Rec	1	1/24/2021 2:13:19 AM	57694

Refer to the QC Summary report and sample login checklist for flagged QC data and preservation information.

Qualifiers:

- Value exceeds Maximum Contaminant Level.
- D Sample Diluted Due to Matrix
- H Holding times for preparation or analysis exceeded
- ND Not Detected at the Reporting Limit
- PQL Practical Quanitative Limit
- S % Recovery outside of range due to dilution or matrix

- B Analyte detected in the associated Method Blank
- E Value above quantitation range
- J Analyte detected below quantitation limits
- P Sample pH Not In Range
- RL Reporting Limit

Page 1 of 18

Date Reported: 1/28/2021

Hall Environmental Analysis Laboratory, Inc.

CLIENT: Enduring Resources Client Sample ID: FS13

 Project:
 Chaco 404H
 Collection Date: 1/21/2021 3:44:00 PM

 Lab ID:
 2101830-002
 Matrix: SOIL
 Received Date: 1/22/2021 8:23:00 AM

Analyses	Result	RL	Qual Units	DF	Date Analyzed	Batch
EPA METHOD 300.0: ANIONS					Analyst	: VP
Chloride	82	60	mg/Kg	20	1/22/2021 8:07:38 PM	57697
EPA METHOD 8015M/D: DIESEL RANGE ORG	ANICS				Analyst	:: mb
Diesel Range Organics (DRO)	ND	9.9	mg/Kg	1	1/25/2021 11:13:12 AM	57700
Motor Oil Range Organics (MRO)	ND	49	mg/Kg	1	1/25/2021 11:13:12 AM	57700
Surr: DNOP	92.4	30.4-154	%Rec	1	1/25/2021 11:13:12 AM	57700
EPA METHOD 8015D: GASOLINE RANGE					Analyst	: NSB
Gasoline Range Organics (GRO)	ND	4.9	mg/Kg	1	1/24/2021 3:24:04 AM	57694
Surr: BFB	97.0	75.3-105	%Rec	1	1/24/2021 3:24:04 AM	57694
EPA METHOD 8021B: VOLATILES					Analyst	: NSB
Benzene	ND	0.024	mg/Kg	1	1/24/2021 3:24:04 AM	57694
Toluene	ND	0.049	mg/Kg	1	1/24/2021 3:24:04 AM	57694
Ethylbenzene	ND	0.049	mg/Kg	1	1/24/2021 3:24:04 AM	57694
Xylenes, Total	ND	0.098	mg/Kg	1	1/24/2021 3:24:04 AM	57694
Surr: 4-Bromofluorobenzene	99.0	80-120	%Rec	1	1/24/2021 3:24:04 AM	57694

Refer to the QC Summary report and sample login checklist for flagged QC data and preservation information.

Qualifiers:

- Value exceeds Maximum Contaminant Level.
- D Sample Diluted Due to Matrix
- H Holding times for preparation or analysis exceeded
- ND Not Detected at the Reporting Limit
- PQL Practical Quanitative Limit

- B Analyte detected in the associated Method Blank
- E Value above quantitation range
- J Analyte detected below quantitation limits
- P Sample pH Not In Range
- RL Reporting Limit

Page 2 of 18

Date Reported: 1/28/2021

Hall Environmental Analysis Laboratory, Inc.

CLIENT: Enduring Resources Client Sample ID: FS14

Project: Chaco 404H
 Collection Date: 1/21/2021 3:45:00 PM

 Lab ID: 2101830-003
 Matrix: SOIL
 Received Date: 1/22/2021 8:23:00 AM

Analyses	Result	RL	Qual Units	DF	Date Analyzed	Batch
EPA METHOD 300.0: ANIONS					Analyst	: VP
Chloride	ND	60	mg/Kg	20	1/22/2021 8:20:03 PM	57697
EPA METHOD 8015M/D: DIESEL RANGE ORG	ANICS				Analyst	: mb
Diesel Range Organics (DRO)	ND	9.5	mg/Kg	1	1/25/2021 11:36:50 AM	57700
Motor Oil Range Organics (MRO)	ND	48	mg/Kg	1	1/25/2021 11:36:50 AM	57700
Surr: DNOP	92.8	30.4-154	%Rec	1	1/25/2021 11:36:50 AM	57700
EPA METHOD 8015D: GASOLINE RANGE					Analyst	: NSB
Gasoline Range Organics (GRO)	ND	4.9	mg/Kg	1	1/24/2021 4:34:58 AM	57694
Surr: BFB	96.9	75.3-105	%Rec	1	1/24/2021 4:34:58 AM	57694
EPA METHOD 8021B: VOLATILES					Analyst	: NSB
Benzene	ND	0.025	mg/Kg	1	1/24/2021 4:34:58 AM	57694
Toluene	ND	0.049	mg/Kg	1	1/24/2021 4:34:58 AM	57694
Ethylbenzene	ND	0.049	mg/Kg	1	1/24/2021 4:34:58 AM	57694
Xylenes, Total	ND	0.098	mg/Kg	1	1/24/2021 4:34:58 AM	57694
Surr: 4-Bromofluorobenzene	99.0	80-120	%Rec	1	1/24/2021 4:34:58 AM	57694

Refer to the QC Summary report and sample login checklist for flagged QC data and preservation information.

Qualifiers:

- Value exceeds Maximum Contaminant Level.
- D Sample Diluted Due to Matrix
- H Holding times for preparation or analysis exceeded
- ND Not Detected at the Reporting Limit
- PQL Practical Quanitative Limit

- B Analyte detected in the associated Method Blank
- E Value above quantitation range
- J Analyte detected below quantitation limits
- P Sample pH Not In Range
- RL Reporting Limit

Page 3 of 18

Date Reported: 1/28/2021

Hall Environmental Analysis Laboratory, Inc.

CLIENT: Enduring Resources Client Sample ID: FS16

 Project:
 Chaco 404H
 Collection Date: 1/21/2021 3:46:00 PM

 Lab ID:
 2101830-004
 Matrix: SOIL
 Received Date: 1/22/2021 8:23:00 AM

Analyses	Result	RL	Qual Units	DF	Date Analyzed	Batch
EPA METHOD 300.0: ANIONS					Analyst	: VP
Chloride	ND	60	mg/Kg	20	1/22/2021 8:32:28 PM	57697
EPA METHOD 8015M/D: DIESEL RANGE ORG	ANICS				Analyst	: mb
Diesel Range Organics (DRO)	ND	9.6	mg/Kg	1	1/25/2021 12:00:28 PM	57700
Motor Oil Range Organics (MRO)	ND	48	mg/Kg	1	1/25/2021 12:00:28 PM	57700
Surr: DNOP	93.2	30.4-154	%Rec	1	1/25/2021 12:00:28 PM	57700
EPA METHOD 8015D: GASOLINE RANGE					Analyst	: NSB
Gasoline Range Organics (GRO)	ND	4.9	mg/Kg	1	1/24/2021 4:58:45 AM	57694
Surr: BFB	97.4	75.3-105	%Rec	1	1/24/2021 4:58:45 AM	57694
EPA METHOD 8021B: VOLATILES					Analyst	: NSB
Benzene	ND	0.025	mg/Kg	1	1/24/2021 4:58:45 AM	57694
Toluene	ND	0.049	mg/Kg	1	1/24/2021 4:58:45 AM	57694
Ethylbenzene	ND	0.049	mg/Kg	1	1/24/2021 4:58:45 AM	57694
Xylenes, Total	ND	0.099	mg/Kg	1	1/24/2021 4:58:45 AM	57694
Surr: 4-Bromofluorobenzene	99.7	80-120	%Rec	1	1/24/2021 4:58:45 AM	57694

Refer to the QC Summary report and sample login checklist for flagged QC data and preservation information.

Qualifiers:

- Value exceeds Maximum Contaminant Level.
- D Sample Diluted Due to Matrix
- H Holding times for preparation or analysis exceeded
- ND Not Detected at the Reporting Limit
- PQL Practical Quanitative Limit
- S % Recovery outside of range due to dilution or matrix

- B Analyte detected in the associated Method Blank
- E Value above quantitation range
- J Analyte detected below quantitation limits
- P Sample pH Not In Range
- RL Reporting Limit

Page 4 of 18

Date Reported: 1/28/2021

Hall Environmental Analysis Laboratory, Inc.

CLIENT: Enduring Resources Client Sample ID: FS17

Project: Chaco 404H
 Collection Date: 1/21/2021 3:49:00 PM

 Lab ID: 2101830-005
 Matrix: SOIL
 Received Date: 1/22/2021 8:23:00 AM

Analyses	Result	RL	Qual Units	DF	Date Analyzed	Batch
EPA METHOD 300.0: ANIONS					Analyst	: VP
Chloride	ND	60	mg/Kg	20	1/22/2021 8:44:53 PM	57697
EPA METHOD 8015M/D: DIESEL RANGE ORG	ANICS				Analyst	:: mb
Diesel Range Organics (DRO)	ND	9.8	mg/Kg	1	1/25/2021 12:24:10 PM	57700
Motor Oil Range Organics (MRO)	ND	49	mg/Kg	1	1/25/2021 12:24:10 PM	57700
Surr: DNOP	93.6	30.4-154	%Rec	1	1/25/2021 12:24:10 PM	57700
EPA METHOD 8015D: GASOLINE RANGE					Analyst	: NSB
Gasoline Range Organics (GRO)	ND	5.0	mg/Kg	1	1/24/2021 5:22:21 AM	57694
Surr: BFB	96.7	75.3-105	%Rec	1	1/24/2021 5:22:21 AM	57694
EPA METHOD 8021B: VOLATILES					Analyst	: NSB
Benzene	ND	0.025	mg/Kg	1	1/24/2021 5:22:21 AM	57694
Toluene	ND	0.050	mg/Kg	1	1/24/2021 5:22:21 AM	57694
Ethylbenzene	ND	0.050	mg/Kg	1	1/24/2021 5:22:21 AM	57694
Xylenes, Total	ND	0.10	mg/Kg	1	1/24/2021 5:22:21 AM	57694
Surr: 4-Bromofluorobenzene	99.5	80-120	%Rec	1	1/24/2021 5:22:21 AM	57694

Refer to the QC Summary report and sample login checklist for flagged QC data and preservation information.

Qualifiers:

- Value exceeds Maximum Contaminant Level.
- D Sample Diluted Due to Matrix
- H Holding times for preparation or analysis exceeded
- ND Not Detected at the Reporting Limit
- PQL Practical Quanitative Limit
- S % Recovery outside of range due to dilution or matrix

- B Analyte detected in the associated Method Blank
- E Value above quantitation range
- J Analyte detected below quantitation limits
- P Sample pH Not In Range
- RL Reporting Limit

Page 5 of 18

Date Reported: 1/28/2021

Hall Environmental Analysis Laboratory, Inc.

CLIENT: Enduring Resources Client Sample ID: FS18

 Project:
 Chaco 404H
 Collection Date: 1/21/2021 3:50:00 PM

 Lab ID:
 2101830-006
 Matrix: SOIL
 Received Date: 1/22/2021 8:23:00 AM

Analyses	Result	RL	Qual Units	DF	Date Analyzed	Batch
EPA METHOD 300.0: ANIONS					Analyst	: VP
Chloride	230	60	mg/Kg	20	1/22/2021 8:57:17 PM	57697
EPA METHOD 8015M/D: DIESEL RANGE ORG	ANICS				Analyst	:: mb
Diesel Range Organics (DRO)	ND	9.4	mg/Kg	1	1/25/2021 12:47:49 PM	57700
Motor Oil Range Organics (MRO)	ND	47	mg/Kg	1	1/25/2021 12:47:49 PM	57700
Surr: DNOP	95.9	30.4-154	%Rec	1	1/25/2021 12:47:49 PM	57700
EPA METHOD 8015D: GASOLINE RANGE					Analyst	: NSB
Gasoline Range Organics (GRO)	ND	5.0	mg/Kg	1	1/24/2021 5:45:51 AM	57694
Surr: BFB	93.8	75.3-105	%Rec	1	1/24/2021 5:45:51 AM	57694
EPA METHOD 8021B: VOLATILES					Analyst	: NSB
Benzene	ND	0.025	mg/Kg	1	1/24/2021 5:45:51 AM	57694
Toluene	ND	0.050	mg/Kg	1	1/24/2021 5:45:51 AM	57694
Ethylbenzene	ND	0.050	mg/Kg	1	1/24/2021 5:45:51 AM	57694
Xylenes, Total	ND	0.10	mg/Kg	1	1/24/2021 5:45:51 AM	57694
Surr: 4-Bromofluorobenzene	96.6	80-120	%Rec	1	1/24/2021 5:45:51 AM	57694

Refer to the QC Summary report and sample login checklist for flagged QC data and preservation information.

Qualifiers:

- * Value exceeds Maximum Contaminant Level.
- D Sample Diluted Due to Matrix
- H Holding times for preparation or analysis exceeded
- ND Not Detected at the Reporting Limit
- PQL Practical Quanitative Limit

- B Analyte detected in the associated Method Blank
- E Value above quantitation range
- J Analyte detected below quantitation limits
- P Sample pH Not In Range
- RL Reporting Limit

Page 6 of 18

Date Reported: 1/28/2021

Hall Environmental Analysis Laboratory, Inc.

CLIENT: Enduring Resources Client Sample ID: FS19

Project: Chaco 404H
 Collection Date: 1/21/2021 3:52:00 PM

 Lab ID: 2101830-007
 Matrix: SOIL
 Received Date: 1/22/2021 8:23:00 AM

Analyses	Result	RL	Qual Units	DF	Date Analyzed	Batch
EPA METHOD 300.0: ANIONS					Analyst	: VP
Chloride	84	61	mg/Kg	20	1/22/2021 9:09:41 PM	57697
EPA METHOD 8015M/D: DIESEL RANGE ORG	ANICS				Analyst	:: mb
Diesel Range Organics (DRO)	ND	9.9	mg/Kg	1	1/25/2021 1:11:29 PM	57700
Motor Oil Range Organics (MRO)	ND	49	mg/Kg	1	1/25/2021 1:11:29 PM	57700
Surr: DNOP	95.3	30.4-154	%Rec	1	1/25/2021 1:11:29 PM	57700
EPA METHOD 8015D: GASOLINE RANGE					Analyst	: NSB
Gasoline Range Organics (GRO)	ND	5.0	mg/Kg	1	1/24/2021 6:09:35 AM	57694
Surr: BFB	96.1	75.3-105	%Rec	1	1/24/2021 6:09:35 AM	57694
EPA METHOD 8021B: VOLATILES					Analyst	: NSB
Benzene	ND	0.025	mg/Kg	1	1/24/2021 6:09:35 AM	57694
Toluene	ND	0.050	mg/Kg	1	1/24/2021 6:09:35 AM	57694
Ethylbenzene	ND	0.050	mg/Kg	1	1/24/2021 6:09:35 AM	57694
Xylenes, Total	ND	0.099	mg/Kg	1	1/24/2021 6:09:35 AM	57694
Surr: 4-Bromofluorobenzene	99.2	80-120	%Rec	1	1/24/2021 6:09:35 AM	57694

Refer to the QC Summary report and sample login checklist for flagged QC data and preservation information.

Qualifiers:

- Value exceeds Maximum Contaminant Level.
- D Sample Diluted Due to Matrix
- H Holding times for preparation or analysis exceeded
- ND Not Detected at the Reporting Limit
- PQL Practical Quanitative Limit

- B Analyte detected in the associated Method Blank
- E Value above quantitation range
- J Analyte detected below quantitation limits
- P Sample pH Not In Range
- RL Reporting Limit

Page 7 of 18

Date Reported: 1/28/2021

Hall Environmental Analysis Laboratory, Inc.

CLIENT: Enduring Resources Client Sample ID: FS20

 Project:
 Chaco 404H
 Collection Date: 1/21/2021 3:54:00 PM

 Lab ID:
 2101830-008
 Matrix: SOIL
 Received Date: 1/22/2021 8:23:00 AM

Analyses	Result	RL	Qual Units	DF	Date Analyzed	Batch
EPA METHOD 300.0: ANIONS					Analyst	: VP
Chloride	200	60	mg/Kg	20	1/22/2021 9:22:07 PM	57697
EPA METHOD 8015M/D: DIESEL RANGE ORG	ANICS				Analyst	: mb
Diesel Range Organics (DRO)	ND	9.9	mg/Kg	1	1/25/2021 1:35:13 PM	57700
Motor Oil Range Organics (MRO)	ND	50	mg/Kg	1	1/25/2021 1:35:13 PM	57700
Surr: DNOP	95.0	30.4-154	%Rec	1	1/25/2021 1:35:13 PM	57700
EPA METHOD 8015D: GASOLINE RANGE					Analyst	: NSB
Gasoline Range Organics (GRO)	ND	4.9	mg/Kg	1	1/24/2021 6:33:04 AM	57694
Surr: BFB	94.7	75.3-105	%Rec	1	1/24/2021 6:33:04 AM	57694
EPA METHOD 8021B: VOLATILES					Analyst	: NSB
Benzene	ND	0.024	mg/Kg	1	1/24/2021 6:33:04 AM	57694
Toluene	ND	0.049	mg/Kg	1	1/24/2021 6:33:04 AM	57694
Ethylbenzene	ND	0.049	mg/Kg	1	1/24/2021 6:33:04 AM	57694
Xylenes, Total	ND	0.098	mg/Kg	1	1/24/2021 6:33:04 AM	57694
Surr: 4-Bromofluorobenzene	96.7	80-120	%Rec	1	1/24/2021 6:33:04 AM	57694

Refer to the QC Summary report and sample login checklist for flagged QC data and preservation information.

Qualifiers:

- Value exceeds Maximum Contaminant Level.
- D Sample Diluted Due to Matrix
- H Holding times for preparation or analysis exceeded
- ND Not Detected at the Reporting Limit
- PQL Practical Quanitative Limit
- S % Recovery outside of range due to dilution or matrix

- B Analyte detected in the associated Method Blank
- E Value above quantitation range
- J Analyte detected below quantitation limits
- P Sample pH Not In Range
- RL Reporting Limit

Page 8 of 18

Date Reported: 1/28/2021

Hall Environmental Analysis Laboratory, Inc.

CLIENT: Enduring Resources Client Sample ID: FS21

 Project:
 Chaco 404H
 Collection Date: 1/21/2021 3:56:00 PM

 Lab ID:
 2101830-009
 Matrix: SOIL
 Received Date: 1/22/2021 8:23:00 AM

Analyses	Result	RL	Qual Units	DF	Date Analyzed	Batch
EPA METHOD 300.0: ANIONS					Analyst	: VP
Chloride	ND	60	mg/Kg	20	1/22/2021 9:59:20 PM	57697
EPA METHOD 8015M/D: DIESEL RANGE ORG	ANICS				Analyst	:: mb
Diesel Range Organics (DRO)	ND	9.6	mg/Kg	1	1/25/2021 1:58:55 PM	57700
Motor Oil Range Organics (MRO)	ND	48	mg/Kg	1	1/25/2021 1:58:55 PM	57700
Surr: DNOP	96.1	30.4-154	%Rec	1	1/25/2021 1:58:55 PM	57700
EPA METHOD 8015D: GASOLINE RANGE					Analyst	: NSB
Gasoline Range Organics (GRO)	ND	5.0	mg/Kg	1	1/24/2021 6:57:13 AM	57694
Surr: BFB	94.2	75.3-105	%Rec	1	1/24/2021 6:57:13 AM	57694
EPA METHOD 8021B: VOLATILES					Analyst	: NSB
Benzene	ND	0.025	mg/Kg	1	1/24/2021 6:57:13 AM	57694
Toluene	ND	0.050	mg/Kg	1	1/24/2021 6:57:13 AM	57694
Ethylbenzene	ND	0.050	mg/Kg	1	1/24/2021 6:57:13 AM	57694
Xylenes, Total	ND	0.10	mg/Kg	1	1/24/2021 6:57:13 AM	57694
Surr: 4-Bromofluorobenzene	96.4	80-120	%Rec	1	1/24/2021 6:57:13 AM	57694

Refer to the QC Summary report and sample login checklist for flagged QC data and preservation information.

Qualifiers:

- Value exceeds Maximum Contaminant Level.
- D Sample Diluted Due to Matrix
- H Holding times for preparation or analysis exceeded
- ND Not Detected at the Reporting Limit
- PQL Practical Quanitative Limit
- S % Recovery outside of range due to dilution or matrix

- B Analyte detected in the associated Method Blank
- E Value above quantitation range
- J Analyte detected below quantitation limits
- P Sample pH Not In Range
- RL Reporting Limit

Page 9 of 18

Date Reported: 1/28/2021

Hall Environmental Analysis Laboratory, Inc.

CLIENT: Enduring Resources Client Sample ID: FS22

 Project:
 Chaco 404H
 Collection Date: 1/21/2021 3:58:00 PM

 Lab ID:
 2101830-010
 Matrix: SOIL
 Received Date: 1/22/2021 8:23:00 AM

Analyses	Result	RL	Qual Units	DF	Date Analyzed	Batch
EPA METHOD 300.0: ANIONS					Analyst	: VP
Chloride	ND	60	mg/Kg	20	1/22/2021 10:11:44 PM	57697
EPA METHOD 8015M/D: DIESEL RANGE ORG	ANICS				Analyst	:: mb
Diesel Range Organics (DRO)	ND	9.3	mg/Kg	1	1/25/2021 2:22:34 PM	57700
Motor Oil Range Organics (MRO)	ND	46	mg/Kg	1	1/25/2021 2:22:34 PM	57700
Surr: DNOP	96.1	30.4-154	%Rec	1	1/25/2021 2:22:34 PM	57700
EPA METHOD 8015D: GASOLINE RANGE					Analyst	: NSB
Gasoline Range Organics (GRO)	ND	5.0	mg/Kg	1	1/24/2021 7:20:47 AM	57694
Surr: BFB	96.4	75.3-105	%Rec	1	1/24/2021 7:20:47 AM	57694
EPA METHOD 8021B: VOLATILES					Analyst	: NSB
Benzene	ND	0.025	mg/Kg	1	1/24/2021 7:20:47 AM	57694
Toluene	ND	0.050	mg/Kg	1	1/24/2021 7:20:47 AM	57694
Ethylbenzene	ND	0.050	mg/Kg	1	1/24/2021 7:20:47 AM	57694
Xylenes, Total	ND	0.10	mg/Kg	1	1/24/2021 7:20:47 AM	57694
Surr: 4-Bromofluorobenzene	98.4	80-120	%Rec	1	1/24/2021 7:20:47 AM	57694

Refer to the QC Summary report and sample login checklist for flagged QC data and preservation information.

Qualifiers:

- Value exceeds Maximum Contaminant Level.
- D Sample Diluted Due to Matrix
- H Holding times for preparation or analysis exceeded
- ND Not Detected at the Reporting Limit
- PQL Practical Quanitative Limit

- B Analyte detected in the associated Method Blank
- E Value above quantitation range
- J Analyte detected below quantitation limits
- P Sample pH Not In Range
- RL Reporting Limit

Page 10 of 18

Date Reported: 1/28/2021

Hall Environmental Analysis Laboratory, Inc.

CLIENT: Enduring Resources Client Sample ID: FS23

 Project:
 Chaco 404H
 Collection Date: 1/21/2021 4:01:00 PM

 Lab ID:
 2101830-011
 Matrix: SOIL
 Received Date: 1/22/2021 8:23:00 AM

Analyses	Result	RL	Qual Units	DF	Date Analyzed	Batch
EPA METHOD 300.0: ANIONS					Analyst	: VP
Chloride	ND	60	mg/Kg	20	1/22/2021 10:24:08 PM	57697
EPA METHOD 8015M/D: DIESEL RANGE ORG	ANICS				Analyst	:: mb
Diesel Range Organics (DRO)	25	9.6	mg/Kg	1	1/25/2021 2:46:16 PM	57700
Motor Oil Range Organics (MRO)	ND	48	mg/Kg	1	1/25/2021 2:46:16 PM	57700
Surr: DNOP	95.2	30.4-154	%Rec	1	1/25/2021 2:46:16 PM	57700
EPA METHOD 8015D: GASOLINE RANGE					Analyst	: NSB
Gasoline Range Organics (GRO)	ND	5.0	mg/Kg	1	1/24/2021 8:31:32 AM	57694
Surr: BFB	95.6	75.3-105	%Rec	1	1/24/2021 8:31:32 AM	57694
EPA METHOD 8021B: VOLATILES					Analyst	: NSB
Benzene	ND	0.025	mg/Kg	1	1/24/2021 8:31:32 AM	57694
Toluene	ND	0.050	mg/Kg	1	1/24/2021 8:31:32 AM	57694
Ethylbenzene	ND	0.050	mg/Kg	1	1/24/2021 8:31:32 AM	57694
Xylenes, Total	ND	0.099	mg/Kg	1	1/24/2021 8:31:32 AM	57694
Surr: 4-Bromofluorobenzene	97.4	80-120	%Rec	1	1/24/2021 8:31:32 AM	57694

Refer to the QC Summary report and sample login checklist for flagged QC data and preservation information.

Qualifiers:

- Value exceeds Maximum Contaminant Level.
- D Sample Diluted Due to Matrix
- H Holding times for preparation or analysis exceeded
- ND Not Detected at the Reporting Limit
- PQL Practical Quanitative Limit
- S % Recovery outside of range due to dilution or matrix

- B Analyte detected in the associated Method Blank
- E Value above quantitation range
- J Analyte detected below quantitation limits
- P Sample pH Not In Range
- RL Reporting Limit

Page 11 of 18

Date Reported: 1/28/2021

Hall Environmental Analysis Laboratory, Inc.

CLIENT: Enduring Resources Client Sample ID: FS24

 Project:
 Chaco 404H
 Collection Date: 1/21/2021 4:03:00 PM

 Lab ID:
 2101830-012
 Matrix: SOIL
 Received Date: 1/22/2021 8:23:00 AM

Analyses	Result	RL (Qual Units	DF	Date Analyzed	Batch
EPA METHOD 300.0: ANIONS					Analyst	: VP
Chloride	ND	60	mg/Kg	20	1/22/2021 10:36:33 PM	57697
EPA METHOD 8015M/D: DIESEL RANGE ORG	ANICS				Analyst	: mb
Diesel Range Organics (DRO)	ND	9.3	mg/Kg	1	1/25/2021 3:10:01 PM	57700
Motor Oil Range Organics (MRO)	ND	46	mg/Kg	1	1/25/2021 3:10:01 PM	57700
Surr: DNOP	97.4	30.4-154	%Rec	1	1/25/2021 3:10:01 PM	57700
EPA METHOD 8015D: GASOLINE RANGE					Analyst	: NSB
Gasoline Range Organics (GRO)	ND	4.9	mg/Kg	1	1/24/2021 8:55:32 AM	57694
Surr: BFB	94.6	75.3-105	%Rec	1	1/24/2021 8:55:32 AM	57694
EPA METHOD 8021B: VOLATILES					Analyst	: NSB
Benzene	ND	0.025	mg/Kg	1	1/24/2021 8:55:32 AM	57694
Toluene	ND	0.049	mg/Kg	1	1/24/2021 8:55:32 AM	57694
Ethylbenzene	ND	0.049	mg/Kg	1	1/24/2021 8:55:32 AM	57694
Xylenes, Total	ND	0.098	mg/Kg	1	1/24/2021 8:55:32 AM	57694
Surr: 4-Bromofluorobenzene	96.6	80-120	%Rec	1	1/24/2021 8:55:32 AM	57694

Refer to the QC Summary report and sample login checklist for flagged QC data and preservation information.

Qualifiers:

- Value exceeds Maximum Contaminant Level.
- D Sample Diluted Due to Matrix
- H Holding times for preparation or analysis exceeded
- ND Not Detected at the Reporting Limit
- PQL Practical Quanitative Limit
- S % Recovery outside of range due to dilution or matrix

- B Analyte detected in the associated Method Blank
- E Value above quantitation range
- J Analyte detected below quantitation limits
- P Sample pH Not In Range
- RL Reporting Limit

Page 12 of 18

Date Reported: 1/28/2021

Hall Environmental Analysis Laboratory, Inc.

CLIENT: Enduring Resources Client Sample ID: SW07

 Project:
 Chaco 404H
 Collection Date: 1/21/2021 4:04:00 PM

 Lab ID:
 2101830-013
 Matrix: SOIL
 Received Date: 1/22/2021 8:23:00 AM

Analyses	Result	RL (Qual Units	DF	Date Analyzed	Batch
EPA METHOD 300.0: ANIONS					Analyst	: VP
Chloride	ND	60	mg/Kg	20	1/22/2021 10:48:58 PM	57697
EPA METHOD 8015M/D: DIESEL RANGE ORG	ANICS				Analyst	: mb
Diesel Range Organics (DRO)	ND	9.6	mg/Kg	1	1/25/2021 3:33:41 PM	57700
Motor Oil Range Organics (MRO)	ND	48	mg/Kg	1	1/25/2021 3:33:41 PM	57700
Surr: DNOP	95.5	30.4-154	%Rec	1	1/25/2021 3:33:41 PM	57700
EPA METHOD 8015D: GASOLINE RANGE					Analyst	: NSB
Gasoline Range Organics (GRO)	ND	4.9	mg/Kg	1	1/24/2021 9:19:05 AM	57694
Surr: BFB	95.5	75.3-105	%Rec	1	1/24/2021 9:19:05 AM	57694
EPA METHOD 8021B: VOLATILES					Analyst	: NSB
Benzene	ND	0.025	mg/Kg	1	1/24/2021 9:19:05 AM	57694
Toluene	ND	0.049	mg/Kg	1	1/24/2021 9:19:05 AM	57694
Ethylbenzene	ND	0.049	mg/Kg	1	1/24/2021 9:19:05 AM	57694
Xylenes, Total	ND	0.098	mg/Kg	1	1/24/2021 9:19:05 AM	57694
Surr: 4-Bromofluorobenzene	98.6	80-120	%Rec	1	1/24/2021 9:19:05 AM	57694

Refer to the QC Summary report and sample login checklist for flagged QC data and preservation information.

Qualifiers:

- Value exceeds Maximum Contaminant Level.
- D Sample Diluted Due to Matrix
- H Holding times for preparation or analysis exceeded
- ND Not Detected at the Reporting Limit
- PQL Practical Quanitative Limit
- S % Recovery outside of range due to dilution or matrix

- B Analyte detected in the associated Method Blank
- E Value above quantitation range
- J Analyte detected below quantitation limits
- P Sample pH Not In Range
- RL Reporting Limit

Page 13 of 18

Hall Environmental Analysis Laboratory, Inc.

WO#: **2101830**

28-Jan-21

Client: Enduring Resources

Project: Chaco 404H

Sample ID: MB-57697 SampType: MBLK TestCode: EPA Method 300.0: Anions

Client ID: PBS Batch ID: 57697 RunNo: 74811

Prep Date: 1/22/2021 Analysis Date: 1/22/2021 SeqNo: 2640290 Units: mg/Kg

Analyte Result PQL SPK value SPK Ref Val %REC LowLimit HighLimit %RPD RPDLimit Qual

Chloride ND 1.5

Sample ID: LCS-57697 SampType: LCS TestCode: EPA Method 300.0: Anions

Client ID: LCSS Batch ID: 57697 RunNo: 74811

Prep Date: 1/22/2021 Analysis Date: 1/22/2021 SeqNo: 2640291 Units: mg/Kg

Analyte Result PQL SPK value SPK Ref Val %REC LowLimit HighLimit %RPD RPDLimit Qual

Chloride 14 1.5 15.00 0 91.8 90 110

Qualifiers:

Value exceeds Maximum Contaminant Level.

D Sample Diluted Due to Matrix

H Holding times for preparation or analysis exceeded

ND Not Detected at the Reporting Limit

PQL Practical Quanitative Limit

S % Recovery outside of range due to dilution or matrix

B Analyte detected in the associated Method Blank

E Value above quantitation range

J Analyte detected below quantitation limits

P Sample pH Not In Range

RL Reporting Limit

Page 14 of 18

Hall Environmental Analysis Laboratory, Inc.

WO#: **2101830** 28-Jan-21

Client: Enduring Resources
Project: Chaco 404H

Sample ID: MB-57700 SampType: MBLK TestCode: EPA Method 8015M/D: Diesel Range Organics

Client ID: PBS Batch ID: 57700 RunNo: 74844

Prep Date: 1/23/2021 Analysis Date: 1/25/2021 SeqNo: 2641559 Units: mg/Kg

Analyte Result PQL SPK value SPK Ref Val %REC LowLimit HighLimit %RPD RPDLimit Qual
Diesel Range Organics (DRO) ND 10

Diesel Range Organics (DRO) ND 10

Motor Oil Range Organics (MRO) ND 50

Surr: DNOP 10 10.00 101 30.4 154

Sample ID: LCS-57700 SampType: LCS TestCode: EPA Method 8015M/D: Diesel Range Organics

Client ID: LCSS Batch ID: 57700 RunNo: 74844

Prep Date: 1/23/2021 Analysis Date: 1/25/2021 SeqNo: 2641560 Units: mg/Kg

Analyte PQL SPK value SPK Ref Val %REC LowLimit HighLimit %RPD **RPDLimit** Qual Diesel Range Organics (DRO) 10 46 50.00 91.6 68.9 141 Surr: DNOP 4.4 5.000 88.4 30.4 154

Sample ID: 2101830-001AMS SampType: MS TestCode: EPA Method 8015M/D: Diesel Range Organics

Client ID: FS12 Batch ID: 57700 RunNo: 74844

Prep Date: 1/23/2021 Analysis Date: 1/25/2021 SeqNo: 2641561 Units: mg/Kg

Result PQL SPK value SPK Ref Val %REC LowLimit HighLimit %RPD **RPDLimit** Qual Diesel Range Organics (DRO) 48 47.76 0 100 15 9.6 184

Surr: DNOP 4.5 4.776 93.6 30.4 154

Sample ID: 2101830-001AMSD SampType: MSD TestCode: EPA Method 8015M/D: Diesel Range Organics

Client ID: **FS12** Batch ID: **57700** RunNo: **74844**

Prep Date: 1/23/2021 Analysis Date: 1/25/2021 SeqNo: 2641562 Units: mg/Kg

Result SPK value SPK Ref Val %REC LowLimit HighLimit %RPD **RPDLimit** Qual Analyte POI Diesel Range Organics (DRO) 49 9.7 48.50 0 100 15 184 1.59 23.9 Surr: DNOP 4.6 4.850 94.9 30.4 154 0 0

Sample ID: LCS-57717 SampType: LCS TestCode: EPA Method 8015M/D: Diesel Range Organics

Client ID: LCSS Batch ID: 57717 RunNo: 74840

Prep Date: 1/25/2021 Analysis Date: 1/26/2021 SeqNo: 2641647 Units: %Rec

Analyte Result PQL SPK value SPK Ref Val %REC LowLimit HighLimit %RPD RPDLimit Qual Surr: DNOP 5.0 5.000 101 30.4 154

Sample ID: MB-57717 SampType: MBLK TestCode: EPA Method 8015M/D: Diesel Range Organics

Client ID: PBS Batch ID: 57717 RunNo: 74840

Prep Date: 1/25/2021 Analysis Date: 1/26/2021 SeqNo: 2641649 Units: %Rec

Analyte Result PQL SPK value SPK Ref Val %REC LowLimit HighLimit %RPD RPDLimit Qual

Qualifiers:

- * Value exceeds Maximum Contaminant Level
- D Sample Diluted Due to Matrix
- H Holding times for preparation or analysis exceeded
- ND Not Detected at the Reporting Limit
- PQL Practical Quanitative Limit
- S % Recovery outside of range due to dilution or matrix

- B Analyte detected in the associated Method Blank
- E Value above quantitation range
- J Analyte detected below quantitation limits
- P Sample pH Not In Range
- RL Reporting Limit

Page 15 of 18

Hall Environmental Analysis Laboratory, Inc.

WO#: **2101830 28-Jan-21**

Client: Enduring Resources

Project: Chaco 404H

Sample ID: MB-57717 SampType: MBLK TestCode: EPA Method 8015M/D: Diesel Range Organics

Client ID: PBS Batch ID: 57717 RunNo: 74840

Prep Date: 1/25/2021 Analysis Date: 1/26/2021 SeqNo: 2641649 Units: %Rec

Analyte Result PQL SPK value SPK Ref Val %REC LowLimit HighLimit %RPD RPDLimit Qual

Surr: DNOP 11 10.00 110 30.4 154

Qualifiers:

Value exceeds Maximum Contaminant Level.

D Sample Diluted Due to Matrix

H Holding times for preparation or analysis exceeded

ND Not Detected at the Reporting Limit

PQL Practical Quanitative Limit

S % Recovery outside of range due to dilution or matrix

B Analyte detected in the associated Method Blank

E Value above quantitation range

J Analyte detected below quantitation limits

P Sample pH Not In Range

RL Reporting Limit

Page 16 of 18

Hall Environmental Analysis Laboratory, Inc.

WO#: **2101830** 28-Jan-21

Client: Enduring Resources

Project: Chaco 404H

Sample ID: mb-57694 SampType: MBLK TestCode: EPA Method 8015D: Gasoline Range

Client ID: **PBS** Batch ID: **57694** RunNo: **74814**

Prep Date: 1/22/2021 Analysis Date: 1/24/2021 SeqNo: 2640378 Units: mg/Kg

Analyte Result PQL SPK value SPK Ref Val %REC LowLimit HighLimit %RPD RPDLimit Qual

Gasoline Range Organics (GRO) ND 5.0

Surr: BFB 940 1000 94.5 75.3 105

Sample ID: Ics-57694 SampType: LCS TestCode: EPA Method 8015D: Gasoline Range

Client ID: LCSS Batch ID: 57694 RunNo: 74814

Prep Date: 1/22/2021 Analysis Date: 1/24/2021 SeqNo: 2640379 Units: mg/Kg

Analyte Result PQL SPK value SPK Ref Val %REC LowLimit HighLimit %RPD **RPDLimit** Qual Gasoline Range Organics (GRO) 5.0 25.00 O 92.7 80 120 Surr: BFB 1100 S 1000 107 75.3 105

Sample ID: 2101830-002ams SampType: MS TestCode: EPA Method 8015D: Gasoline Range

Client ID: FS13 Batch ID: 57694 RunNo: 74814

Prep Date: 1/22/2021 Analysis Date: 1/24/2021 SeqNo: 2640382 Units: mg/Kg

Result PQL SPK value SPK Ref Val %REC HighLimit %RPD **RPDLimit** Analyte LowLimit Qual Gasoline Range Organics (GRO) 23 5.0 24.93 0 92.4 61.3 114 Surr: BFB S 997.0 1100 106 75.3 105

Sample ID: 2101830-002amsd SampType: MSD TestCode: EPA Method 8015D: Gasoline Range

Client ID: FS13 Batch ID: 57694 RunNo: 74814

Prep Date: 1/22/2021 Analysis Date: 1/24/2021 SegNo: 2640383 Units: mg/Kg

SPK value SPK Ref Val %REC HighLimit %RPD **RPDLimit** Result PQL LowLimit Qual Gasoline Range Organics (GRO) 23 5.0 24.85 93.8 61.3 1.16 114 20 Surr: BFB 1100 994.0 107 75.3 105 0 0 S

Qualifiers:

Value exceeds Maximum Contaminant Level

D Sample Diluted Due to Matrix

H Holding times for preparation or analysis exceeded

ND Not Detected at the Reporting Limit

PQL Practical Quanitative Limit

S % Recovery outside of range due to dilution or matrix

B Analyte detected in the associated Method Blank

E Value above quantitation range

J Analyte detected below quantitation limits

P Sample pH Not In Range

RL Reporting Limit

Page 17 of 18

Hall Environmental Analysis Laboratory, Inc.

WO#: **2101830 28-Jan-21**

Client: Enduring Resources

Project: Chaco 404H

Sample ID: mb-57694 SampType: MBLK TestCode: EPA Method 8021B: Volatiles

Client ID: PBS Batch ID: 57694 RunNo: 74814

Prep Date: 1/22/2021 Analysis Date: 1/24/2021 SeqNo: 2640429 Units: mg/Kg

Analyte Result PQL SPK value SPK Ref Val %REC LowLimit HighLimit %RPD RPDLimit Qual

 Benzene
 ND
 0.025

 Toluene
 ND
 0.050

 Ethylbenzene
 ND
 0.050

 Xylenes, Total
 ND
 0.10

Surr: 4-Bromofluorobenzene 0.97 1.000 97.1 80 120

Sample ID: LCS-57694 SampType: LCS TestCode: EPA Method 8021B: Volatiles

Client ID: LCSS Batch ID: 57694 RunNo: 74814

Prep Date: 1/22/2021	Analysis D	Date: 1/3	24/2021	\$	SeqNo: 20	640430	Units: mg/K	(g		
Analyte	Result	PQL	SPK value	SPK Ref Val	%REC	LowLimit	HighLimit	%RPD	RPDLimit	Qual
Benzene	0.94	0.025	1.000	0	94.0	80	120			
Toluene	0.96	0.050	1.000	0	95.6	80	120			
Ethylbenzene	0.95	0.050	1.000	0	94.6	80	120			
Xylenes, Total	2.8	0.10	3.000	0	93.8	80	120			
Surr: 4-Bromofluorobenzene	1.0		1.000		100	80	120			

Sample ID: 2101830-001ams	SampType: MS	TestCode: EPA Method 8021B: Volatiles
		_

Client ID: **FS12** Batch ID: **57694** RunNo: **74814**

Prep Date: 1/22/2021	Analysis Date: 1/24/2021			SeqNo: 2640432			Units: mg/Kg			
Analyte	Result	PQL	SPK value	SPK Ref Val	%REC	LowLimit	HighLimit	%RPD	RPDLimit	Qual
Benzene	0.91	0.024	0.9747	0	93.2	76.3	120			
Toluene	0.93	0.049	0.9747	0	95.6	78.5	120			
Ethylbenzene	0.93	0.049	0.9747	0	95.4	78.1	124			
Xylenes, Total	2.8	0.097	2.924	0	94.9	79.3	125			
Surr: 4-Bromofluorobenzene	0.98		0.9747		100	80	120			

Sample ID: 2101830-001amsd SampType: MSD TestCode: EPA Method 8021B: Volatiles

Client ID: **FS12** Batch ID: **57694** RunNo: **74814**

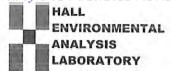
Prep Date: 1/22/2021	Analysis Date: 1/24/2021			SeqNo: 2640433			Units: mg/K	(g		
Analyte	Result	PQL	SPK value	SPK Ref Val	%REC	LowLimit	HighLimit	%RPD	RPDLimit	Qual
Benzene	0.94	0.025	0.9852	0	95.7	76.3	120	3.80	20	
Toluene	0.96	0.049	0.9852	0	97.8	78.5	120	3.29	20	
Ethylbenzene	0.96	0.049	0.9852	0	97.3	78.1	124	2.99	20	
Xylenes, Total	2.9	0.099	2.956	0	97.2	79.3	125	3.52	20	
Surr: 4-Bromofluorobenzene	0.97		0.9852		98.3	80	120	0	0	

Qualifiers:

- * Value exceeds Maximum Contaminant Level
- D Sample Diluted Due to Matrix
- H Holding times for preparation or analysis exceeded
- ND Not Detected at the Reporting Limit
- PQL Practical Quanitative Limit
- S % Recovery outside of range due to dilution or matrix

- B Analyte detected in the associated Method Blank
- E Value above quantitation range
- J Analyte detected below quantitation limits
- P Sample pH Not In Range
- RL Reporting Limit

Page 18 of 18



Hall Environmental Analysis Laboratory 4901 Hawkins NE Albuquerque. NM 87109 TEL: 505-345-3975 FAX: 505-345-4107

Website: clients.hallenvironmental.com

Sample Log-In Check List

Client Name: **Enduring Resources** Work Order Number: 2101830 RcptNo: 1 Received By: Cheyenne Cason 1/22/2021 8:23:00 AM Completed By: Erin Melendrez 1/22/2021 8:56:59 AM Reviewed By: JR 122/2/ Chain of Custody 1. Is Chain of Custody complete? Yes V No L Not Present 2. How was the sample delivered? Courier Log In 3. Was an attempt made to cool the samples? No 🗌 NA 🗌 Yes V No 🗌 Were all samples received at a temperature of >0° C to 6.0°C Yes V NA 🗌 Sample(s) in proper container(s)? Yes 🗸 No 🗌 Yes 🗸 Sufficient sample volume for indicated test(s)? No 🗌 7. Are samples (except VOA and ONG) properly preserved? Yes 🗸 No 🗌 8. Was preservative added to bottles? No V Yes NA 🗌 9. Received at least 1 vial with headspace <1/4" for AQ VOA? No 🗌 NA V Yes Yes 10. Were any sample containers received broken? No V # of preserved bottles checked 11. Does paperwork match bottle labels? Yes V No 🗌 for pH: (Note discrepancies on chain of custody) (<2 or >12 unless noted) Adjusted? 12. Are matrices correctly identified on Chain of Custody? No 🗌 Yes V 13. Is it clear what analyses were requested? No 🗌 Yes V 14. Were all holding times able to be met? Yes 🗸 No 🗌 (If no, notify customer for authorization.) Special Handling (if applicable) 15. Was client notified of all discrepancies with this order? Yes No 🗌 NA V Person Notified: Date: By Whom: Via: eMail Phone Fax In Person Regarding: Client Instructions: 16. Additional remarks: 17. Cooler Information Temp °C Cooler No Condition Seal Intact Seal No Seal Date Signed By 0.1 Good Yes

Released to
Imaging:
3/28/202
22 11:13
3:12 4
ŕ
Da

Client:	Endi	vring	Resources	□ Standard 🗷 Rush 1/20121 Project Name:				HALL ENVIRONMENTAL ANALYSIS LABORATOR www.hallenvironmental.com											
Mailing	Address	:		Cho	100 4C	14+		490)1 Ha							 /1 8710	9		:
				Project #:						5-345				35.5	-345-4				
Phone :	#:											Anal	ysis	Req	uest		T. A		
email o				Project Mana	ager:		‡	ô				96			ent)				
QA/QC	Package: dard		☐ Level 4 (Full Validation)	Stud	urt H	yde	3's (802	/ DRO / MRO)	PCB's	(1.1)		PO4, 9			nt/Abse				
Accreditation: Az Compliance Discrete Discret			Sampler: C. McGinn On Ice: Yes No			-/ TME	RO / DF	es/8082	504.1)	8	3, NO2		(AC	(Prese					
Ø EDD	(Type)	PDF		# of Coolers:		110, 2=0.1 (°C)		D(G	ticide	hod	Aeta	18	F	ni-V	form				
Date	Time	Matrix	Sample Name	Container Type and #	Preservative		BTEX /- MTBE / TMB's (8021)	TPH:8015D(GRO	8081 Pesticides/8082	EDB (Method 504.1)	RCRA 8 Metals	CI, F, Br, NO3, NO2, PO4, SO4	8260 (VOA)	8270 (Semi-VOA)	Total Coliform (Present/Absent)				
1.21.21	1543	Soil	FSI2	1402 jar	(20)	-001	X	X				X							
1	1544	1	FS13	1	1	-002	X	X				X							
	1545		FS14			-003	X	X				X							
-	1546		FSILe			-004	X	X			-	X							
	1549		F517			-005	X	X				X							
	1550		FS18			-006	X	X				X							
	1652		FS19			-007	X	X				X							
	1554		FS20			-008	X	X				X							
	1556		FS21			-009	X	X				X							
	1558		FS22			-010	X	X				X	TEL						
	1001		FS23			-011	×	X				X							
V	1403	V	FS24	V	J	-012	X	X				X							
Date:	Time:	Relinquish	A Mes	Received by:	Via: Wald	Date Time	Ren	narks	C	C.	Stu	uar Itli	+.	H	yde	-OU	OSP	هن. ده،	200
Date: 1/21/21	1810	Relinquish	Vistre Werter	Received by:	Via:	Date Time													CIV

Chain-of-Custody Record Client: Enduring Resources Mailing Address: Phone #:	Turn-Around Time: Need verbal Standard Rush by 1/26/21 Project Name: Chaco 4044 Project #:	HALL ENVIRONMENTAL ANALYSIS LABORATORY www.hallenvironmental.com 4901 Hawkins NE - Albuquerque, NM 87109 Tel. 505-345-3975 Fax 505-345-4107 Analysis Request
email or Fax#: QA/QC Package: Accreditation: Accreditation: NELAC Other	Project Manager: Stuart Hyde Sampler: C McClind On Ice: A Yes D No	7 TMB's (8021) D / DRO / MRO) /8082 PCB's D4.1) or 8270SIMS NO ₂ , PO ₄ , SO ₄ A) Present/Absent)
Date Time Matrix Sample Name	# of Coolers: Cooler Temp(including cF):- 6.1 t 0.2 = 0.1 Container Type and # Type HEAL No. 710 1830	BTEX / MTBE / TMB's (80 TPH:8015D(GRO / DRO / M 8081 Pesticides/8082 PCB' EDB (Method 504.1) PAHs by 8310 or 8270SIMs RCRA 8 Metals CI) F, Br, NO3, NO2, PO4, 8260 (VOA) Total Coliform (Present/Abs
1-21-21 SOIL-1604 SWO7	4 ozjar (201 -013	XX
Date: Relinquished by:		Remarks:
Date: Time: Relinquished by:	Received by: Via: Date Time Com 1/22/21 0823	cc. stuart. hyde Owsp. com Caitlin. meginnowsp. com



Hall Environmental Analysis Laboratory 4901 Hawkins NE Albuquerque, NM 87109 TEL: 505-345-3975 FAX: 505-345-4107 Website: clients.hallenvironmental.com

February 12, 2021

Stuart Hyde Enduring Resources 332 Road 3100 Aztec, NM 87140 TEL: FAX:

RE: Chaco 404 H OrderNo.: 2102429

Dear Stuart Hyde:

Hall Environmental Analysis Laboratory received 13 sample(s) on 2/9/2021 for the analyses presented in the following report.

These were analyzed according to EPA procedures or equivalent. To access our accredited tests please go to www.hallenvironmental.com or the state specific web sites. In order to properly interpret your results, it is imperative that you review this report in its entirety. See the sample checklist and/or the Chain of Custody for information regarding the sample receipt temperature and preservation. Data qualifiers or a narrative will be provided if the sample analysis or analytical quality control parameters require a flag. When necessary, data qualifiers are provided on both the sample analysis report and the QC summary report, both sections should be reviewed. All samples are reported, as received, unless otherwise indicated. Lab measurement of analytes considered field parameters that require analysis within 15 minutes of sampling such as pH and residual chlorine are qualified as being analyzed outside of the recommended holding time.

Please don't hesitate to contact HEAL for any additional information or clarifications.

ADHS Cert #AZ0682 -- NMED-DWB Cert #NM9425 -- NMED-Micro Cert #NM0901

Sincerely,

Andy Freeman

Laboratory Manager

andyl

4901 Hawkins NE

Albuquerque, NM 87109

Date Reported: 2/12/2021

Hall Environmental Analysis Laboratory, Inc.

CLIENT: Enduring Resources Client Sample ID: FS38

 Project:
 Chaco 404 H
 Collection Date: 2/8/2021 1:12:00 PM

 Lab ID:
 2102429-001
 Matrix: MEOH (SOIL)
 Received Date: 2/9/2021 7:50:00 AM

Result **RL Oual Units DF** Date Analyzed **Batch Analyses EPA METHOD 300.0: ANIONS** Analyst: VP Chloride 69 60 mg/Kg 20 2/9/2021 10:58:38 AM 57997 **EPA METHOD 8015M/D: DIESEL RANGE ORGANICS** Analyst: mb Diesel Range Organics (DRO) ND 9.4 mg/Kg 2/9/2021 9:54:04 AM 57995 ND Motor Oil Range Organics (MRO) 47 mg/Kg 1 2/9/2021 9:54:04 AM 57995 Surr: DNOP 106 70-130 %Rec 2/9/2021 9:54:04 AM 57995 **EPA METHOD 8015D: GASOLINE RANGE** Analyst: NSB G75165 Gasoline Range Organics (GRO) ND 2/9/2021 9:36:25 AM 4.4 mg/Kg Surr: BFB 106 75.3-105 S %Rec 2/9/2021 9:36:25 AM G75165 **EPA METHOD 8021B: VOLATILES** Analyst: NSB ND 2/9/2021 9:36:25 AM B75165 Benzene 0.022 mg/Kg Toluene ND 0.044 mg/Kg 2/9/2021 9:36:25 AM B75165 Ethylbenzene ND 0.044 mg/Kg 2/9/2021 9:36:25 AM B75165 Xylenes, Total ND 0.088 mg/Kg 2/9/2021 9:36:25 AM B75165 Surr: 4-Bromofluorobenzene 103 80-120 %Rec 2/9/2021 9:36:25 AM B75165

Refer to the QC Summary report and sample login checklist for flagged QC data and preservation information.

Qualifiers:

- Value exceeds Maximum Contaminant Level.
- D Sample Diluted Due to Matrix
- H Holding times for preparation or analysis exceeded
- ND Not Detected at the Reporting Limit
- PQL Practical Quanitative Limit
- S % Recovery outside of range due to dilution or matrix

- B Analyte detected in the associated Method Blank
- E Value above quantitation range
- J Analyte detected below quantitation limits
- P Sample pH Not In Range
- RL Reporting Limit

Page 1 of 17

Date Reported: 2/12/2021

Hall Environmental Analysis Laboratory, Inc.

CLIENT: Enduring Resources Client Sample ID: FS39

Project: Chaco 404 H **Collection Date:** 2/8/2021 1:14:00 PM

Lab ID: 2102429-002 **Matrix:** MEOH (SOIL) **Received Date:** 2/9/2021 7:50:00 AM

Analyses	Result	RL	Qual Units	DF	Date Analyzed	Batch
EPA METHOD 300.0: ANIONS					Analyst	: VP
Chloride	85	60	mg/Kg	20	2/9/2021 11:11:03 AM	57997
EPA METHOD 8015M/D: DIESEL RANGE ORGA	ANICS				Analyst	: mb
Diesel Range Organics (DRO)	11	9.7	mg/Kg	1	2/9/2021 10:03:34 AM	57995
Motor Oil Range Organics (MRO)	ND	49	mg/Kg	1	2/9/2021 10:03:34 AM	57995
Surr: DNOP	121	70-130	%Rec	1	2/9/2021 10:03:34 AM	57995
EPA METHOD 8015D: GASOLINE RANGE					Analyst	: NSB
Gasoline Range Organics (GRO)	ND	3.7	mg/Kg	1	2/9/2021 10:00:03 AM	G75165
Surr: BFB	104	75.3-105	%Rec	1	2/9/2021 10:00:03 AM	G75165
EPA METHOD 8021B: VOLATILES					Analyst	: NSB
Benzene	ND	0.018	mg/Kg	1	2/9/2021 10:00:03 AM	B75165
Toluene	ND	0.037	mg/Kg	1	2/9/2021 10:00:03 AM	B75165
Ethylbenzene	ND	0.037	mg/Kg	1	2/9/2021 10:00:03 AM	B75165
Xylenes, Total	ND	0.074	mg/Kg	1	2/9/2021 10:00:03 AM	B75165
Surr: 4-Bromofluorobenzene	101	80-120	%Rec	1	2/9/2021 10:00:03 AM	B75165

Refer to the QC Summary report and sample login checklist for flagged QC data and preservation information.

Qualifiers:

- * Value exceeds Maximum Contaminant Level.
- D Sample Diluted Due to Matrix
- H Holding times for preparation or analysis exceeded
- ND Not Detected at the Reporting Limit
- PQL Practical Quanitative Limit
- S % Recovery outside of range due to dilution or matrix

- B Analyte detected in the associated Method Blank
- E Value above quantitation range
- J Analyte detected below quantitation limits
- P Sample pH Not In Range
- RL Reporting Limit

Page 2 of 17

Date Reported: 2/12/2021

Hall Environmental Analysis Laboratory, Inc.

CLIENT: Enduring Resources Client Sample ID: FS40

 Project:
 Chaco 404 H
 Collection Date: 2/8/2021 1:25:00 PM

 Lab ID:
 2102429-003
 Matrix: MEOH (SOIL)
 Received Date: 2/9/2021 7:50:00 AM

Result **RL Oual Units DF** Date Analyzed **Batch Analyses EPA METHOD 300.0: ANIONS** Analyst: VP Chloride 150 60 mg/Kg 20 2/9/2021 11:23:28 AM 57997 **EPA METHOD 8015M/D: DIESEL RANGE ORGANICS** Analyst: mb Diesel Range Organics (DRO) 110 9.3 mg/Kg 2/9/2021 10:13:07 AM 57995 77 Motor Oil Range Organics (MRO) 47 mg/Kg 1 2/9/2021 10:13:07 AM 57995 Surr: DNOP 110 70-130 %Rec 2/9/2021 10:13:07 AM 57995 **EPA METHOD 8015D: GASOLINE RANGE** Analyst: NSB Gasoline Range Organics (GRO) ND 5 2/9/2021 10:23:38 AM G75165 18 mg/Kg Surr: BFB 103 75.3-105 %Rec 2/9/2021 10:23:38 AM G75165 **EPA METHOD 8021B: VOLATILES** Analyst: NSB ND 0.088 mg/Kg 2/9/2021 10:23:38 AM B75165 Benzene 5 Toluene ND 0.18 mg/Kg 2/9/2021 10:23:38 AM B75165 Ethylbenzene ND 0.18 mg/Kg 5 2/9/2021 10:23:38 AM B75165 Xylenes, Total ND 0.35 mg/Kg 2/9/2021 10:23:38 AM B75165 Surr: 4-Bromofluorobenzene 101 80-120 %Rec 2/9/2021 10:23:38 AM B75165

Refer to the QC Summary report and sample login checklist for flagged QC data and preservation information.

Qualifiers:

- Value exceeds Maximum Contaminant Level.
- D Sample Diluted Due to Matrix
- H Holding times for preparation or analysis exceeded
- ND Not Detected at the Reporting Limit
- PQL Practical Quanitative Limit
- S % Recovery outside of range due to dilution or matrix

- B Analyte detected in the associated Method Blank
- E Value above quantitation range
- J Analyte detected below quantitation limits
- P Sample pH Not In Range
- RL Reporting Limit

Page 3 of 17

Date Reported: 2/12/2021

Hall Environmental Analysis Laboratory, Inc.

CLIENT: Enduring Resources Client Sample ID: FS41

 Project:
 Chaco 404 H
 Collection Date: 2/8/2021 1:27:00 PM

 Lab ID:
 2102429-004
 Matrix: MEOH (SOIL)
 Received Date: 2/9/2021 7:50:00 AM

Analyses	Result	RL	Qual	Units	DF	Date Analyzed	Batch
EPA METHOD 300.0: ANIONS						Analyst	: VP
Chloride	ND	60		mg/Kg	20	2/9/2021 11:35:52 AM	57997
EPA METHOD 8015M/D: DIESEL RANGE ORG	ANICS					Analyst	: mb
Diesel Range Organics (DRO)	ND	8.8		mg/Kg	1	2/9/2021 10:22:40 AM	57995
Motor Oil Range Organics (MRO)	ND	44		mg/Kg	1	2/9/2021 10:22:40 AM	57995
Surr: DNOP	113	70-130		%Rec	1	2/9/2021 10:22:40 AM	57995
EPA METHOD 8015D: GASOLINE RANGE						Analyst	: NSB
Gasoline Range Organics (GRO)	ND	4.1		mg/Kg	1	2/9/2021 10:47:03 AM	G75165
Surr: BFB	107	75.3-105	S	%Rec	1	2/9/2021 10:47:03 AM	G75165
EPA METHOD 8021B: VOLATILES						Analyst	: NSB
Benzene	ND	0.021		mg/Kg	1	2/9/2021 10:47:03 AM	B75165
Toluene	ND	0.041		mg/Kg	1	2/9/2021 10:47:03 AM	B75165
Ethylbenzene	ND	0.041		mg/Kg	1	2/9/2021 10:47:03 AM	B75165
Xylenes, Total	ND	0.083		mg/Kg	1	2/9/2021 10:47:03 AM	B75165
Surr: 4-Bromofluorobenzene	105	80-120		%Rec	1	2/9/2021 10:47:03 AM	B75165

Refer to the QC Summary report and sample login checklist for flagged QC data and preservation information.

Qualifiers:

- Value exceeds Maximum Contaminant Level.
- D Sample Diluted Due to Matrix
- H Holding times for preparation or analysis exceeded
- ND Not Detected at the Reporting Limit
- PQL Practical Quanitative Limit
- S % Recovery outside of range due to dilution or matrix

- B Analyte detected in the associated Method Blank
- E Value above quantitation range
- J Analyte detected below quantitation limits
- P Sample pH Not In Range
- RL Reporting Limit

Page 4 of 17

Date Reported: 2/12/2021

Hall Environmental Analysis Laboratory, Inc.

CLIENT: Enduring Resources Client Sample ID: FS42

 Project:
 Chaco 404 H
 Collection Date: 2/8/2021 1:36:00 PM

 Lab ID:
 2102429-005
 Matrix: MEOH (SOIL)
 Received Date: 2/9/2021 7:50:00 AM

Result **RL Oual Units DF** Date Analyzed **Batch Analyses EPA METHOD 300.0: ANIONS** Analyst: VP Chloride 70 60 mg/Kg 20 2/9/2021 11:48:16 AM 57997 **EPA METHOD 8015M/D: DIESEL RANGE ORGANICS** Analyst: mb Diesel Range Organics (DRO) ND 9.9 mg/Kg 2/9/2021 10:32:20 AM 57995 ND Motor Oil Range Organics (MRO) 50 mg/Kg 1 2/9/2021 10:32:20 AM 57995 Surr: DNOP 109 70-130 %Rec 2/9/2021 10:32:20 AM 57995 **EPA METHOD 8015D: GASOLINE RANGE** Analyst: NSB Gasoline Range Organics (GRO) ND 2/9/2021 11:10:36 AM G75165 3.8 mg/Kg Surr: BFB 109 75.3-105 S %Rec 2/9/2021 11:10:36 AM G75165 **EPA METHOD 8021B: VOLATILES** Analyst: NSB ND 2/9/2021 11:10:36 AM B75165 Benzene 0.019 mg/Kg Toluene ND 0.038 mg/Kg 2/9/2021 11:10:36 AM B75165 Ethylbenzene ND 0.038 mg/Kg 2/9/2021 11:10:36 AM B75165 Xylenes, Total ND 0.076 mg/Kg 2/9/2021 11:10:36 AM B75165 Surr: 4-Bromofluorobenzene B75165 105 80-120 %Rec 2/9/2021 11:10:36 AM

Refer to the QC Summary report and sample login checklist for flagged QC data and preservation information.

Qualifiers:

- Value exceeds Maximum Contaminant Level.
- D Sample Diluted Due to Matrix
- H Holding times for preparation or analysis exceeded
- ND Not Detected at the Reporting Limit
- PQL Practical Quanitative Limit
- S % Recovery outside of range due to dilution or matrix

- B Analyte detected in the associated Method Blank
- E Value above quantitation range
- J Analyte detected below quantitation limits
- P Sample pH Not In Range
- RL Reporting Limit

Page 5 of 17

Date Reported: 2/12/2021

Hall Environmental Analysis Laboratory, Inc.

CLIENT: Enduring Resources Client Sample ID: FS43

Project: Chaco 404 H **Collection Date:** 2/8/2021 1:38:00 PM

Lab ID: 2102429-006 **Matrix:** MEOH (SOIL) **Received Date:** 2/9/2021 7:50:00 AM

Analyses	Result	RL	Qual	Units	DF	Date Analyzed	Batch
EPA METHOD 300.0: ANIONS						Analyst	: VP
Chloride	63	60		mg/Kg	20	2/9/2021 12:00:41 PM	57997
EPA METHOD 8015M/D: DIESEL RANGE ORG	ANICS					Analyst	: mb
Diesel Range Organics (DRO)	ND	9.5		mg/Kg	1	2/9/2021 10:42:01 AM	57995
Motor Oil Range Organics (MRO)	ND	48		mg/Kg	1	2/9/2021 10:42:01 AM	57995
Surr: DNOP	110	70-130		%Rec	1	2/9/2021 10:42:01 AM	57995
EPA METHOD 8015D: GASOLINE RANGE						Analyst	: NSB
Gasoline Range Organics (GRO)	ND	3.5		mg/Kg	1	2/9/2021 11:34:05 AM	G75165
Surr: BFB	107	75.3-105	S	%Rec	1	2/9/2021 11:34:05 AM	G75165
EPA METHOD 8021B: VOLATILES						Analyst	: NSB
Benzene	ND	0.018		mg/Kg	1	2/9/2021 11:34:05 AM	B75165
Toluene	ND	0.035		mg/Kg	1	2/9/2021 11:34:05 AM	B75165
Ethylbenzene	ND	0.035		mg/Kg	1	2/9/2021 11:34:05 AM	B75165
Xylenes, Total	ND	0.071		mg/Kg	1	2/9/2021 11:34:05 AM	B75165
Surr: 4-Bromofluorobenzene	104	80-120		%Rec	1	2/9/2021 11:34:05 AM	B75165

Refer to the QC Summary report and sample login checklist for flagged QC data and preservation information.

Qualifiers:

- * Value exceeds Maximum Contaminant Level.
- D Sample Diluted Due to Matrix
- H Holding times for preparation or analysis exceeded
- ND Not Detected at the Reporting Limit
- PQL Practical Quanitative Limit

- B Analyte detected in the associated Method Blank
- E Value above quantitation range
- J Analyte detected below quantitation limits
- P Sample pH Not In Range
- RL Reporting Limit

Page 6 of 17

Date Reported: 2/12/2021

Hall Environmental Analysis Laboratory, Inc.

CLIENT: Enduring Resources Client Sample ID: FS44

 Project:
 Chaco 404 H
 Collection Date: 2/8/2021 1:48:00 PM

 Lab ID:
 2102429-007
 Matrix: MEOH (SOIL)
 Received Date: 2/9/2021 7:50:00 AM

Analyses	Result	RL	Qual	Units	DF	Date Analyzed	Batch
EPA METHOD 300.0: ANIONS						Analyst	: VP
Chloride	88	60		mg/Kg	20	2/9/2021 12:13:06 PM	57997
EPA METHOD 8015M/D: DIESEL RANGE ORG	SANICS					Analyst	: mb
Diesel Range Organics (DRO)	ND	9.0		mg/Kg	1	2/9/2021 10:51:43 AM	57995
Motor Oil Range Organics (MRO)	ND	45		mg/Kg	1	2/9/2021 10:51:43 AM	57995
Surr: DNOP	109	70-130		%Rec	1	2/9/2021 10:51:43 AM	57995
EPA METHOD 8015D: GASOLINE RANGE						Analyst	: NSB
Gasoline Range Organics (GRO)	ND	3.7		mg/Kg	1	2/9/2021 11:57:32 AM	G75165
Surr: BFB	108	75.3-105	S	%Rec	1	2/9/2021 11:57:32 AM	G75165
EPA METHOD 8021B: VOLATILES						Analyst	: NSB
Benzene	ND	0.019		mg/Kg	1	2/9/2021 11:57:32 AM	B75165
Toluene	ND	0.037		mg/Kg	1	2/9/2021 11:57:32 AM	B75165
Ethylbenzene	ND	0.037		mg/Kg	1	2/9/2021 11:57:32 AM	B75165
Xylenes, Total	ND	0.075		mg/Kg	1	2/9/2021 11:57:32 AM	B75165
Surr: 4-Bromofluorobenzene	106	80-120		%Rec	1	2/9/2021 11:57:32 AM	B75165

Refer to the QC Summary report and sample login checklist for flagged QC data and preservation information.

Qualifiers:

- Value exceeds Maximum Contaminant Level.
- D Sample Diluted Due to Matrix
- H Holding times for preparation or analysis exceeded
- ND Not Detected at the Reporting Limit
- PQL Practical Quanitative Limit

- B Analyte detected in the associated Method Blank
- E Value above quantitation range
- J Analyte detected below quantitation limits
- P Sample pH Not In Range
- RL Reporting Limit

Page 7 of 17

Date Reported: 2/12/2021

Hall Environmental Analysis Laboratory, Inc.

CLIENT: Enduring Resources Client Sample ID: SW14

 Project:
 Chaco 404 H
 Collection Date: 2/8/2021 1:50:00 PM

 Lab ID:
 2102429-008
 Matrix: MEOH (SOIL)
 Received Date: 2/9/2021 7:50:00 AM

Analyses	Result	RL	Qual	Units	DF	Date Analyzed	Batch
EPA METHOD 300.0: ANIONS						Analyst	: VP
Chloride	160	60		mg/Kg	20	2/9/2021 12:25:31 PM	57997
EPA METHOD 8015M/D: DIESEL RANGE ORG	ANICS					Analyst	: mb
Diesel Range Organics (DRO)	17	9.2		mg/Kg	1	2/9/2021 11:01:25 AM	57995
Motor Oil Range Organics (MRO)	ND	46		mg/Kg	1	2/9/2021 11:01:25 AM	57995
Surr: DNOP	114	70-130		%Rec	1	2/9/2021 11:01:25 AM	57995
EPA METHOD 8015D: GASOLINE RANGE						Analyst	: NSB
Gasoline Range Organics (GRO)	ND	4.1		mg/Kg	1	2/9/2021 12:20:56 PM	G75165
Surr: BFB	108	75.3-105	S	%Rec	1	2/9/2021 12:20:56 PM	G75165
EPA METHOD 8021B: VOLATILES						Analyst	: NSB
Benzene	ND	0.020		mg/Kg	1	2/9/2021 12:20:56 PM	B75165
Toluene	ND	0.041		mg/Kg	1	2/9/2021 12:20:56 PM	B75165
Ethylbenzene	ND	0.041		mg/Kg	1	2/9/2021 12:20:56 PM	B75165
Xylenes, Total	ND	0.081		mg/Kg	1	2/9/2021 12:20:56 PM	B75165
Surr: 4-Bromofluorobenzene	105	80-120		%Rec	1	2/9/2021 12:20:56 PM	B75165

Refer to the QC Summary report and sample login checklist for flagged QC data and preservation information.

Qualifiers:

- Value exceeds Maximum Contaminant Level.
- D Sample Diluted Due to Matrix
- H Holding times for preparation or analysis exceeded
- ND Not Detected at the Reporting Limit
- PQL Practical Quanitative Limit
- S % Recovery outside of range due to dilution or matrix

- B Analyte detected in the associated Method Blank
- E Value above quantitation range
- J Analyte detected below quantitation limits
- P Sample pH Not In Range
- RL Reporting Limit

Page 8 of 17

Date Reported: 2/12/2021

Hall Environmental Analysis Laboratory, Inc.

CLIENT: Enduring Resources Client Sample ID: SW15

 Project:
 Chaco 404 H
 Collection Date: 2/8/2021 1:58:00 PM

 Lab ID:
 2102429-009
 Matrix: MEOH (SOIL)
 Received Date: 2/9/2021 7:50:00 AM

Analyses	Result	RL	Qual	Units	DF	Date Analyzed	Batch
EPA METHOD 300.0: ANIONS						Analyst	:: VP
Chloride	140	60		mg/Kg	20	2/9/2021 1:02:43 PM	57997
EPA METHOD 8015M/D: DIESEL RANGE ORG	ANICS					Analyst	:: mb
Diesel Range Organics (DRO)	ND	9.7		mg/Kg	1	2/9/2021 11:11:08 AM	57995
Motor Oil Range Organics (MRO)	ND	49		mg/Kg	1	2/9/2021 11:11:08 AM	57995
Surr: DNOP	115	70-130		%Rec	1	2/9/2021 11:11:08 AM	57995
EPA METHOD 8015D: GASOLINE RANGE						Analyst	: NSB
Gasoline Range Organics (GRO)	ND	3.9		mg/Kg	1	2/9/2021 12:44:22 PM	G75165
Surr: BFB	105	75.3-105	S	%Rec	1	2/9/2021 12:44:22 PM	G75165
EPA METHOD 8021B: VOLATILES						Analyst	: NSB
Benzene	ND	0.020		mg/Kg	1	2/9/2021 12:44:22 PM	B75165
Toluene	ND	0.039		mg/Kg	1	2/9/2021 12:44:22 PM	B75165
Ethylbenzene	ND	0.039		mg/Kg	1	2/9/2021 12:44:22 PM	B75165
Xylenes, Total	ND	0.078		mg/Kg	1	2/9/2021 12:44:22 PM	B75165
Surr: 4-Bromofluorobenzene	103	80-120		%Rec	1	2/9/2021 12:44:22 PM	B75165

Refer to the QC Summary report and sample login checklist for flagged QC data and preservation information.

Qualifiers:

- Value exceeds Maximum Contaminant Level.
- D Sample Diluted Due to Matrix
- H Holding times for preparation or analysis exceeded
- ND Not Detected at the Reporting Limit
- PQL Practical Quanitative Limit
- S % Recovery outside of range due to dilution or matrix

- B Analyte detected in the associated Method Blank
- E Value above quantitation range
- J Analyte detected below quantitation limits
- P Sample pH Not In Range
- RL Reporting Limit

of In Range Page 9 of 17

Date Reported: 2/12/2021

Hall Environmental Analysis Laboratory, Inc.

CLIENT: Enduring Resources Client Sample ID: SW16

 Project:
 Chaco 404 H
 Collection Date: 2/8/2021 2:01:00 PM

 Lab ID:
 2102429-010
 Matrix: MEOH (SOIL)
 Received Date: 2/9/2021 7:50:00 AM

Analyses	Result	RL	Qual	Units	DF	Date Analyzed	Batch
EPA METHOD 300.0: ANIONS						Analyst	: VP
Chloride	160	61		mg/Kg	20	2/9/2021 1:15:07 PM	57997
EPA METHOD 8015M/D: DIESEL RANGE ORG	GANICS					Analyst	: mb
Diesel Range Organics (DRO)	ND	8.8		mg/Kg	1	2/9/2021 11:20:52 AM	57995
Motor Oil Range Organics (MRO)	ND	44		mg/Kg	1	2/9/2021 11:20:52 AM	57995
Surr: DNOP	115	70-130		%Rec	1	2/9/2021 11:20:52 AM	57995
EPA METHOD 8015D: GASOLINE RANGE						Analyst	: NSB
Gasoline Range Organics (GRO)	ND	4.3		mg/Kg	1	2/9/2021 1:07:42 PM	G75165
Surr: BFB	107	75.3-105	S	%Rec	1	2/9/2021 1:07:42 PM	G75165
EPA METHOD 8021B: VOLATILES						Analyst	: NSB
Benzene	ND	0.021		mg/Kg	1	2/9/2021 1:07:42 PM	B75165
Toluene	ND	0.043		mg/Kg	1	2/9/2021 1:07:42 PM	B75165
Ethylbenzene	ND	0.043		mg/Kg	1	2/9/2021 1:07:42 PM	B75165
Xylenes, Total	ND	0.086		mg/Kg	1	2/9/2021 1:07:42 PM	B75165
Surr: 4-Bromofluorobenzene	105	80-120		%Rec	1	2/9/2021 1:07:42 PM	B75165

Refer to the QC Summary report and sample login checklist for flagged QC data and preservation information.

Qualifiers:

- Value exceeds Maximum Contaminant Level.
- D Sample Diluted Due to Matrix
- H Holding times for preparation or analysis exceeded
- ND Not Detected at the Reporting Limit
- PQL Practical Quanitative Limit
- S % Recovery outside of range due to dilution or matrix

- B Analyte detected in the associated Method Blank
- E Value above quantitation range
- J Analyte detected below quantitation limits
- P Sample pH Not In Range
- RL Reporting Limit

rting Limit Page 10 of 17

Date Reported: 2/12/2021

Hall Environmental Analysis Laboratory, Inc.

CLIENT: Enduring Resources Client Sample ID: SW17

 Project:
 Chaco 404 H
 Collection Date: 2/8/2021 2:09:00 PM

 Lab ID:
 2102429-011
 Matrix: MEOH (SOIL)
 Received Date: 2/9/2021 7:50:00 AM

Analyses	Result	RL	Qual Units	DF	Date Analyzed	Batch
EPA METHOD 300.0: ANIONS					Analyst	: VP
Chloride	76	61	mg/Kg	20	2/9/2021 1:27:31 PM	57997
EPA METHOD 8015M/D: DIESEL RANGE ORG	ANICS				Analyst	mb
Diesel Range Organics (DRO)	ND	9.6	mg/Kg	1	2/9/2021 11:30:36 AM	57995
Motor Oil Range Organics (MRO)	ND	48	mg/Kg	1	2/9/2021 11:30:36 AM	57995
Surr: DNOP	114	70-130	%Rec	1	2/9/2021 11:30:36 AM	57995
EPA METHOD 8015D: GASOLINE RANGE					Analyst	NSB
Gasoline Range Organics (GRO)	ND	3.5	mg/Kg	1	2/9/2021 1:54:30 PM	G75165
Surr: BFB	105	75.3-105	%Rec	1	2/9/2021 1:54:30 PM	G75165
EPA METHOD 8021B: VOLATILES					Analyst	NSB
Benzene	ND	0.018	mg/Kg	1	2/9/2021 1:54:30 PM	B75165
Toluene	ND	0.035	mg/Kg	1	2/9/2021 1:54:30 PM	B75165
Ethylbenzene	ND	0.035	mg/Kg	1	2/9/2021 1:54:30 PM	B75165
Xylenes, Total	ND	0.070	mg/Kg	1	2/9/2021 1:54:30 PM	B75165
Surr: 4-Bromofluorobenzene	102	80-120	%Rec	1	2/9/2021 1:54:30 PM	B75165

Refer to the QC Summary report and sample login checklist for flagged QC data and preservation information.

Qualifiers:

- Value exceeds Maximum Contaminant Level.
- D Sample Diluted Due to Matrix
- H Holding times for preparation or analysis exceeded
- ND Not Detected at the Reporting Limit
- PQL Practical Quanitative Limit

- B Analyte detected in the associated Method Blank
- E Value above quantitation range
- J Analyte detected below quantitation limits
- P Sample pH Not In Range
- RL Reporting Limit

Page 11 of 17

Date Reported: 2/12/2021

Hall Environmental Analysis Laboratory, Inc.

CLIENT: Enduring Resources Client Sample ID: SW18

 Project:
 Chaco 404 H
 Collection Date: 2/8/2021 2:11:00 PM

 Lab ID:
 2102429-012
 Matrix: MEOH (SOIL)
 Received Date: 2/9/2021 7:50:00 AM

Analyses	Result	RL	Qual Units	DF	Date Analyzed	Batch
EPA METHOD 300.0: ANIONS					Analyst	: VP
Chloride	63	60	mg/Kg	20	2/9/2021 1:39:55 PM	57997
EPA METHOD 8015M/D: DIESEL RANGE ORG	ANICS				Analyst	: mb
Diesel Range Organics (DRO)	ND	9.2	mg/Kg	1	2/9/2021 11:40:21 AM	57995
Motor Oil Range Organics (MRO)	ND	46	mg/Kg	1	2/9/2021 11:40:21 AM	57995
Surr: DNOP	115	70-130	%Rec	1	2/9/2021 11:40:21 AM	57995
EPA METHOD 8015D: GASOLINE RANGE					Analyst	: NSB
Gasoline Range Organics (GRO)	ND	3.7	mg/Kg	1	2/9/2021 2:17:57 PM	G75165
Surr: BFB	104	75.3-105	%Rec	1	2/9/2021 2:17:57 PM	G75165
EPA METHOD 8021B: VOLATILES					Analyst	: NSB
Benzene	ND	0.018	mg/Kg	1	2/9/2021 2:17:57 PM	B75165
Toluene	ND	0.037	mg/Kg	1	2/9/2021 2:17:57 PM	B75165
Ethylbenzene	ND	0.037	mg/Kg	1	2/9/2021 2:17:57 PM	B75165
Xylenes, Total	ND	0.073	mg/Kg	1	2/9/2021 2:17:57 PM	B75165
Surr: 4-Bromofluorobenzene	101	80-120	%Rec	1	2/9/2021 2:17:57 PM	B75165

Refer to the QC Summary report and sample login checklist for flagged QC data and preservation information.

Qualifiers:

- * Value exceeds Maximum Contaminant Level.
- D Sample Diluted Due to Matrix
- H Holding times for preparation or analysis exceeded
- ND Not Detected at the Reporting Limit
- PQL Practical Quanitative Limit

- B Analyte detected in the associated Method Blank
- E Value above quantitation range
- J Analyte detected below quantitation limits
- P Sample pH Not In Range
- RL Reporting Limit

Page 12 of 17

Date Reported: 2/12/2021

Hall Environmental Analysis Laboratory, Inc.

CLIENT: Enduring Resources Client Sample ID: SW19

 Project:
 Chaco 404 H
 Collection Date: 2/8/2021 2:13:00 PM

 Lab ID:
 2102429-013
 Matrix: MEOH (SOIL)
 Received Date: 2/9/2021 7:50:00 AM

Analyses	Result	RL	Qual	Units	DF	Date Analyzed	Batch
EPA METHOD 300.0: ANIONS						Analyst	: VP
Chloride	140	60		mg/Kg	20	2/9/2021 1:52:20 PM	57997
EPA METHOD 8015M/D: DIESEL RANGE ORG	SANICS					Analyst	mb
Diesel Range Organics (DRO)	220	8.5		mg/Kg	1	2/9/2021 11:50:09 AM	57995
Motor Oil Range Organics (MRO)	170	43		mg/Kg	1	2/9/2021 11:50:09 AM	57995
Surr: DNOP	114	70-130		%Rec	1	2/9/2021 11:50:09 AM	57995
EPA METHOD 8015D: GASOLINE RANGE						Analyst	NSB
Gasoline Range Organics (GRO)	ND	25		mg/Kg	5	2/9/2021 2:41:43 PM	G75165
Surr: BFB	106	75.3-105	S	%Rec	5	2/9/2021 2:41:43 PM	G75165
EPA METHOD 8021B: VOLATILES						Analyst	NSB
Benzene	ND	0.13		mg/Kg	5	2/9/2021 2:41:43 PM	B75165
Toluene	ND	0.25		mg/Kg	5	2/9/2021 2:41:43 PM	B75165
Ethylbenzene	ND	0.25		mg/Kg	5	2/9/2021 2:41:43 PM	B75165
Xylenes, Total	ND	0.50		mg/Kg	5	2/9/2021 2:41:43 PM	B75165
Surr: 4-Bromofluorobenzene	103	80-120		%Rec	5	2/9/2021 2:41:43 PM	B75165

Refer to the QC Summary report and sample login checklist for flagged QC data and preservation information.

Qualifiers:

- Value exceeds Maximum Contaminant Level.
- D Sample Diluted Due to Matrix
- H Holding times for preparation or analysis exceeded
- ND Not Detected at the Reporting Limit
- PQL Practical Quanitative Limit

- B Analyte detected in the associated Method Blank
- E Value above quantitation range
- J Analyte detected below quantitation limits
- P Sample pH Not In Range
- RL Reporting Limit

Page 13 of 17

Hall Environmental Analysis Laboratory, Inc.

2102429

WO#:

12-Feb-21

Client: Enduring Resources
Project: Chaco 404 H

Sample ID: MB-57997 SampType: MBLK TestCode: EPA Method 300.0: Anions

Client ID: **PBS** Batch ID: **57997** RunNo: **75154**

Prep Date: 2/9/2021 Analysis Date: 2/9/2021 SeqNo: 2654410 Units: mg/Kg

Analyte Result PQL SPK value SPK Ref Val %REC LowLimit HighLimit %RPD RPDLimit Qual

Chloride ND 1.5

Sample ID: LCS-57997 SampType: LCS TestCode: EPA Method 300.0: Anions

Client ID: LCSS Batch ID: 57997 RunNo: 75154

Prep Date: 2/9/2021 Analysis Date: 2/9/2021 SeqNo: 2654411 Units: mg/Kg

Analyte Result PQL SPK value SPK Ref Val %REC LowLimit HighLimit %RPD RPDLimit Qual

Chloride 15 1.5 15.00 0 97.0 90 110

Qualifiers:

Value exceeds Maximum Contaminant Level.

D Sample Diluted Due to Matrix

H Holding times for preparation or analysis exceeded

ND Not Detected at the Reporting Limit

PQL Practical Quanitative Limit

S % Recovery outside of range due to dilution or matrix

B Analyte detected in the associated Method Blank

E Value above quantitation range

J Analyte detected below quantitation limits

P Sample pH Not In Range

RL Reporting Limit

Page 14 of 17

Hall Environmental Analysis Laboratory, Inc.

2102429 12-Feb-21

WO#:

Client: Enduring Resources Project: Chaco 404 H

Sample ID: MB-57995	SampT	уре: МЕ	BLK	TestCode: EPA Method 8015M/D: Diesel Range Organics									
Client ID: PBS	Batch	n ID: 57 9	995	F	RunNo: 7	5160							
Prep Date: 2/9/2021	Analysis D	oate: 2/ 9	9/2021	9	SeqNo: 20	653624	Units: mg/Kg						
Analyte	Result	PQL	SPK value	SPK Ref Val	%REC	LowLimit	HighLimit	%RPD	RPDLimit	Qual			
Diesel Range Organics (DRO)	ND	10											
Motor Oil Range Organics (MRO)	ND	50											
Surr: DNOP	11		10.00		110	70	130						

Sample ID: LCS-57995	SampT	ype: LC	s	TestCode: EPA Method 8015M/D: Diesel Range Organics									
Client ID: LCSS	Client ID: LCSS Batch ID: 57995												
Prep Date: 2/9/2021	Analysis Date: 2/9/2021			S	SeqNo: 20	653626	Units: mg/Kg						
Analyte	Result	PQL	SPK value	SPK Ref Val	%REC	LowLimit	HighLimit	%RPD	RPDLimit	Qual			
Diesel Range Organics (DRO)	52	10	50.00	0	104	68.9	141						
Surr: DNOP	5.2		5.000		104	70	130						

Sample ID: 2102429-001AMS	SampT	ype: MS	5	TestCode: EPA Method 8015M/D: Diesel Range Organics								
Client ID: FS38	Batch	1D: 57 9	995	R	unNo: 7	5160						
Prep Date: 2/9/2021	Analysis D	ate: 2/	9/2021	S	eqNo: 20	654919	Units: mg/K	(g				
Analyte	Result	PQL	SPK value	SPK Ref Val	%REC	LowLimit	HighLimit	%RPD	RPDLimit	Qual		
Diesel Range Organics (DRO)	51	9.8	49.12	5.912	91.4	15	184					
Surr: DNOP	4.9		4.912		99.1	70	130					

Sample ID: 2102429-001AMSD	SampT	уре: М \$	SD	TestCode: EPA Method 8015M/D: Diesel Range Organics									
Client ID: FS38	Client ID: FS38 Batch ID: 57995												
Prep Date: 2/9/2021	Analysis D	ate: 2/	9/2021	8	SeqNo: 20	654920	Units: mg/K	(g					
Analyte	Result	PQL	SPK value	SPK Ref Val	%REC	LowLimit	HighLimit	%RPD	RPDLimit	Qual			
Diesel Range Organics (DRO)	51	9.7	48.26	5.912	93.2	15	184	0.162	23.9				
Surr: DNOP	4.8		4.826		98.9	70	130	0	0				

Qualifiers:

- Value exceeds Maximum Contaminant Level.
- D Sample Diluted Due to Matrix
- Н Holding times for preparation or analysis exceeded
- Not Detected at the Reporting Limit
- PQL Practical Quanitative Limit
- % Recovery outside of range due to dilution or matrix

- Analyte detected in the associated Method Blank
- Value above quantitation range
- Analyte detected below quantitation limits
- Sample pH Not In Range
- RL Reporting Limit

Page 15 of 17

Hall Environmental Analysis Laboratory, Inc.

WO#: **2102429** *12-Feb-21*

Client: Enduring Resources

Project: Chaco 404 H

Sample ID: mb1 SampType: MBLK TestCode: EPA Method 8015D: Gasoline Range

Client ID: PBS Batch ID: G75165 RunNo: 75165

Prep Date: Analysis Date: 2/9/2021 SeqNo: 2654236 Units: mg/Kg

Analyte Result PQL SPK value SPK Ref Val %REC LowLimit HighLimit %RPD RPDLimit Qual

Gasoline Range Organics (GRO) ND 5.0

Surr: BFB 1000 1000 103 75.3 105

Sample ID: 2.5ug gro Ics SampType: LCS TestCode: EPA Method 8015D: Gasoline Range

Client ID: LCSS Batch ID: G75165 RunNo: 75165

Prep Date: Analysis Date: 2/9/2021 SeqNo: 2654237 Units: mg/Kg

Analyte Result PQL SPK value SPK Ref Val %REC LowLimit HighLimit %RPD **RPDLimit** Qual Gasoline Range Organics (GRO) 5.0 25.00 O 107 80 120 Surr: BFB 1200 S 1000 117 75.3 105

Sample ID: 2102429-001ams SampType: MS TestCode: EPA Method 8015D: Gasoline Range

Client ID: **FS38** Batch ID: **G75165** RunNo: **75165**

Prep Date: Analysis Date: 2/9/2021 SeqNo: 2654238 Units: mg/Kg

Result SPK value SPK Ref Val %REC HighLimit %RPD **RPDLimit** Analyte PQL LowLimit Qual Gasoline Range Organics (GRO) 22 4.4 22.03 0 101 61.3 114 Surr: BFB S 1000 881.1 119 75.3 105

Sample ID: 2102429-001amsd SampType: MSD TestCode: EPA Method 8015D: Gasoline Range

Client ID: **FS38** Batch ID: **G75165** RunNo: **75165**

Prep Date: Analysis Date: 2/9/2021 SeqNo: 2654239 Units: mq/Kq

Result SPK value SPK Ref Val %REC HighLimit %RPD **RPDLimit** Analyte PQL LowLimit Qual Gasoline Range Organics (GRO) 22 4.4 22.03 101 61.3 0.0790 114 20 Surr: BFB 1100 881.1 120 75.3 105 0 S

Qualifiers:

- Value exceeds Maximum Contaminant Level
- D Sample Diluted Due to Matrix
- H Holding times for preparation or analysis exceeded
- ND Not Detected at the Reporting Limit
- PQL Practical Quanitative Limit
- S % Recovery outside of range due to dilution or matrix

- B Analyte detected in the associated Method Blank
- E Value above quantitation range
- J Analyte detected below quantitation limits
- P Sample pH Not In Range
- RL Reporting Limit

Page 16 of 17

Hall Environmental Analysis Laboratory, Inc.

WO#: 2102429

12-Feb-21

Client: Enduring Resources Project: Chaco 404 H

Sample ID: mb1 SampType: MBLK TestCode: EPA Method 8021B: Volatiles

Client ID: PBS Batch ID: **B75165** RunNo: 75165

Prep Date: Analysis Date: 2/9/2021 SeqNo: 2654292 Units: mq/Kq

SPK value SPK Ref Val %REC %RPD **RPDLimit** Analyte PQL LowLimit HighLimit Qual Benzene ND 0.025

Toluene ND 0.050 ND 0.050 Ethylbenzene Xylenes, Total ND 0.10

Surr: 4-Bromofluorobenzene 1.0 1.000 102 80 120

Sample ID: 100ng btex Ics SampType: LCS TestCode: EPA Method 8021B: Volatiles Client ID: LCSS Batch ID: **B75165** RunNo: 75165 Prep Date: Analysis Date: 2/9/2021 SeqNo: 2654293 Units: mg/Kg Analyte PQL SPK value SPK Ref Val %REC LowLimit HighLimit %RPD **RPDLimit** Qual 1.000 94.1 0.94 0.025 0 80 120 Benzene Toluene 0.96 0.050 1.000 0 96.1 80 120

0 96.6 80 Ethylbenzene 0.97 0.050 1.000 120 0 96.5 Xylenes, Total 2.9 0.10 3.000 80 120 Surr: 4-Bromofluorobenzene 1.0 1.000 104 80 120

Sample ID: 2102429-002ams SampType: MS TestCode: EPA Method 8021B: Volatiles Client ID: FS39 Batch ID: **B75165** RunNo: 75165

Prep Date: Analysis Date: 2/9/2021 SeqNo: 2654294 Units: mg/Kg Analyte Result PQL SPK value SPK Ref Val %REC LowLimit HighLimit %RPD **RPDLimit** Qual 0.7375 94.8 76.3 0.70 0.018 120 Benzene n Toluene 0.72 0.037 0.7375 0.008113 95.9 78.5 120 78.1 Ethylbenzene 0.70 0.037 0.7375 n 95.5 124 Xylenes, Total 2.1 0.074 2.213 0.01291 95.2 79.3 125 Surr: 4-Bromofluorobenzene 0.79 0.7375 107 80 120

TestCode: EPA Method 8021B: Volatiles Sample ID: 2102429-002amsd SampType: MSD

Client ID: FS39 Batch ID: **B75165** RunNo: 75165

Prep Date:	Analysis [Date: 2/	9/2021	S	SeqNo: 20	654295	Units: mg/K	(g		
Analyte	Result PQL SPK value SPK Re		SPK Ref Val	/al %REC LowLimit		: HighLimit %R		RPDLimit	Qual	
Benzene	0.69	0.018	0.7375	0	93.4	76.3	120	1.48	20	
Toluene	0.71	0.037	0.7375	0.008113	94.6	78.5	120	1.37	20	
Ethylbenzene	0.70	0.037	0.7375	0	94.6	78.1	124	0.936	20	
Xylenes, Total	2.1	0.074	2.213	0.01291	93.4	79.3	125	1.94	20	
Surr: 4-Bromofluorobenzene	0.80		0.7375		109	80	120	0	0	

Qualifiers:

Value exceeds Maximum Contaminant Level

D Sample Diluted Due to Matrix

Holding times for preparation or analysis exceeded Н

Not Detected at the Reporting Limit

PQL Practical Quanitative Limit

% Recovery outside of range due to dilution or matrix

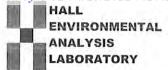
Analyte detected in the associated Method Blank

Value above quantitation range

Analyte detected below quantitation limits

Sample pH Not In Range

RL Reporting Limit Page 17 of 17



Hall Environmental Analysis Laboratory 4901 Hawkins NE Albuquerque, NM 87109 TEL: 505-345-3975 FAX: 505-345-4107

Sample Log-In Check List

Website: clients.hallenvironmental.com Client Name: **Enduring Resources** Work Order Number: 2102429 RcptNo: 1 Received By: **Desiree Dominguez** 2/9/2021 7:50:00 AM Completed By: 2/9/2021 7:54:39 AM Cheyenne Cason Reviewed By: TO 02/09/21 Chain of Custody Yes 🗸 1. Is Chain of Custody complete? No 🗌 Not Present 2 How was the sample delivered? Client Log In 3. Was an attempt made to cool the samples? No [Yes 🗸 NA 🗌 No 🗌 4. Were all samples received at a temperature of >0° C to 6.0°C Yes V NA 🗌 5. Sample(s) in proper container(s)? Yes V No 🗌 6. Sufficient sample volume for indicated test(s)? No 🗌 Yes V 7. Are samples (except VOA and ONG) properly preserved? No 🗌 Yes V No V 8. Was preservative added to bottles? Yes NA 🗌 NA V 9. Received at least 1 vial with headspace <1/4" for AQ VOA? Yes No 🗌 Yes 🗌 10. Were any sample containers received broken? No V # of preserved bottles checked for pH: 11. Does paperwork match bottle labels? No 🔲 (<2 or >12 unless noted) (Note discrepancies on chain of custody) No 🗌 Adjusted? 12. Are matrices correctly identified on Chain of Custody? Yes 🗸 No 🗌 13. Is it clear what analyses were requested? Yes V Checked by: DAD Yes V 14. Were all holding times able to be met? No 🗌 (If no, notify customer for authorization.)

Special Handling (if applicable)

5. Was client notified of all discrepancies with this order?		Yes	□ No □	NA 🗸
Person Notified: By Whom:	Date: Via:	□ eMail	Phone Fax	In Person
Regarding: Client Instructions:	Vid.			

16. Additional remarks:

1

17. Cooler Information

Cooler No	Temp °C	Condition	Seal Intact	Seal No	Seal Date	Signed By
1	3.5	Good	Yes			

Released	
to	
Imaging:	
3	
28/	
2	
2	
1	
-	
S	
-	
1	
A	

C	hain	of-Cu	ustody Record	Turn-Around Time:					100						-					eive
Client:	Endu	ring	Resources	□ Standard	l	same day			H								OR			
)		Project Nam	e:											al.co				OCI
Mailing	Address			Chaco	404	++		49	01 H								// // 8710	10): 4/1
				Project #:						5-34						345-4		3		13/20
Phone	#:											-		-	-	uest				219
email o	r Fax#:			Project Mana	ager:		7	ô					Ф			nt)				10:
QA/QC Star	Package: ndard		☐ Level 4 (Full Validation)	stua	rt H	yde	TMB's (8021)	TPH:8015D(GRO / DRO / MRO)	PCB's		8270SIMS		(CI)-F, Br, NO ₃ , NO ₂ , PO ₄ , SO ₄			Total Coliform (Present/Absent)				10:25 AM
Accred	itation:	□ Az Co	ompliance	Sampler: C	McGi	nn	NA NA	DR	382	=	3270		02			esen				
□ NEL		□ Other		IOn Ice: MY Yes □ No				30/	8/8	90	5	S	4		(A)	(Pre	- 1			
(SEDE	(Type)	PDF		# of Coolers: \ Cooler Temp(including CF): 3.3 +0.2 = 3.5 (°C)			/-WTBE	D(G	icide	poq	3310	letal	₽	8	ni-V	orm		1		
			1)	Cooler Terrip	(including CF). 3	510,2-3,5 (0)	BTEX FA	015	Pest	Met	by 8	8 8	4	9	Sen	Solif				
Date	Time	Matrix	Sample Name	Container Preservative HEAL No.				TPH:8	8081 Pesticides/8082	EDB (Method	PAHs by 8310	RCRA 8 Metals	(C) - -	8260 (VOA)	8270 (Semi-VOA)	Total (
3.831	1312	Soil	F538	1402 jas	(00)	001	×	X					×							
	1314	1	FS39	1	1	007	X	X					X							
	1325		FS40			003	×	X					X				9			
	1327		FS41			004	X	X					X							
	1336		FS42			005	X	\times					X							
	1338		FS 43			006	X	×					X							
	1348		FS44			007	X	X					X							
	1350		SW14			COS	X	X					X					TE		
	1358		SW 15			009	X	X					X							
	1401		swile			010	X	Y					X					13		
	1409		SWIT			OII	X	Y				,	X							
V	1411	V	SWI8	1	↓	012	7	X				3	\times							
Date:		Relinquish	ed by:	Received by:	Via:	Date Time	Ren	narks	3: (C.	Ca	1+1	in.	3	700	aini	neu	USP.	LON	γ
Date:	1545	lau	thylon	1 MA	Vas	2/8/21 1545					St	WO	int	- 1	าน	do	Coll	150	10	Page 2
78/21		Relinquish	sty ballen	Received by: Via: Date Time Courier 2/9/20 7:50											, ~		_	701		238 oJ

Released to	_
Im	_
aging:	1
3	-
28/	
2022	F
11	е
.13	C
12	P
M	Α
	E
	D
	D

Client:	Chain End	-of-Ci	g Resources	Turn-Around Standard Project Name	l ⊈∖Rush e:	Same day				A	N	AL	YS	SIS	S L	RON AB	OR/			
Mailing	Address	S:			404 #			49	01 H	lawki	ns N	IE -	Alb	uqu	erqu	e, NM	87109	(-		4/10
				Project #:				Te	el. 50	5-34	5-39		_			345-4	107			4/13/2021/#
Phone							(C.					_		sis	Req	uest			la d	_
	or Fax#:			Project Mana	ager:		#	RO)	v)				304			ent)				10.4.
QA/QC Star	Package: ndard		☐ Level 4 (Full Validation)	Stuci	ut Hyo	de	18 (80	NO/W	PCB's		8270SIMS		PO4,			nt/Abs				MIV C7:01
Accred	itation: AC	☐ Az Co ☐ Othe	ompliance r	Sampler: C	McGif ▼ Yes	∩∩ □ No	TIME	O / DF	s/8082	504.1)	5		, NO ₂ ,		(A)	Prese				
Ø\EDE	(Type)		PDF	# of Coolers:				GF	cide	pol 5	310	etals	Se l	~	i-VC	m)	1			
Date	Time	Matrix	Sample Name	Container	Preservative Type	3+0.2=3.5 (°C) HEAL No. 202429	BTEX) MIBE/IMB's (8021)	TPH:8015D(GRO / DRO / MRO)	8081 Pesticides/8082	EDB (Method	PAHs by 8310 or	RCRA 8 Metals	CIJF, Br, NO3, NO2, PO4, SO4	8260 (VOA)	8270 (Semi-VOA)	Total Coliform (Present/Absent)				
2831	1413	Soil	SWI9	1 402 jav	1001	013	X	X					X							
Date:	Time:	Relinquish Relinquish	themas	Received by:	Via: Via:	Date Time 2/8/21 1545 Date Time	Rer	narks	s: C	C: 5	Str	nav	ut	.h	yc nc	le a)U (6)	5p.c	or P. U	
2/8/21	1803	M	Atra Waltara bmitted to Hall Environmental may be sub	D	Courur	29/21 7:50														707 420



Hall Environmental Analysis Laboratory
4901 Hawkins NE
Albuquerque, NM 87109
TEL: 505-345-3975 FAX: 505-345-4107
Website: clients.hallenvironmental.com

February 15, 2021

Stuart Hyde Enduring Resources 332 Road 3100 Aztec, NM 87140 TEL: FAX:

RE: Chaco 404 H OrderNo.: 2102648

Dear Stuart Hyde:

Hall Environmental Analysis Laboratory received 2 sample(s) on 2/12/2021 for the analyses presented in the following report.

These were analyzed according to EPA procedures or equivalent. To access our accredited tests please go to www.hallenvironmental.com or the state specific web sites. In order to properly interpret your results, it is imperative that you review this report in its entirety. See the sample checklist and/or the Chain of Custody for information regarding the sample receipt temperature and preservation. Data qualifiers or a narrative will be provided if the sample analysis or analytical quality control parameters require a flag. When necessary, data qualifiers are provided on both the sample analysis report and the QC summary report, both sections should be reviewed. All samples are reported, as received, unless otherwise indicated. Lab measurement of analytes considered field parameters that require analysis within 15 minutes of sampling such as pH and residual chlorine are qualified as being analyzed outside of the recommended holding time.

Please don't hesitate to contact HEAL for any additional information or clarifications.

ADHS Cert #AZ0682 -- NMED-DWB Cert #NM9425 -- NMED-Micro Cert #NM0901

Sincerely,

Andy Freeman

Laboratory Manager

andyl

4901 Hawkins NE

Albuquerque, NM 87109

Date Reported: 2/15/2021

Hall Environmental Analysis Laboratory, Inc.

CLIENT: Enduring Resources Client Sample ID: SW19-B

 Project:
 Chaco 404 H
 Collection Date: 2/11/2021 10:49:00 AM

 Lab ID:
 2102648-001
 Matrix: MEOH (SOIL)
 Received Date: 2/12/2021 7:30:00 AM

Analyses	Result	RL	Qual Units	DF	Date Analyzed	Batch
EPA METHOD 8015M/D: DIESEL RANGE OR	GANICS				Analys	t: mb
Diesel Range Organics (DRO)	ND	8.9	mg/Kg	1	2/12/2021 9:14:02 AM	58079
Motor Oil Range Organics (MRO)	ND	44	mg/Kg	1	2/12/2021 9:14:02 AM	58079
Surr: DNOP	126	70-130	%Rec	1	2/12/2021 9:14:02 AM	58079
EPA METHOD 8015D: GASOLINE RANGE					Analys	t: NSB
Gasoline Range Organics (GRO)	ND	3.5	mg/Kg	1	2/12/2021 9:42:13 AM	58071
Surr: BFB	99.0	75.3-105	%Rec	1	2/12/2021 9:42:13 AM	58071
EPA METHOD 8021B: VOLATILES					Analys	t: NSB
Benzene	ND	0.018	mg/Kg	1	2/12/2021 9:42:13 AM	58071
Toluene	ND	0.035	mg/Kg	1	2/12/2021 9:42:13 AM	58071
Ethylbenzene	ND	0.035	mg/Kg	1	2/12/2021 9:42:13 AM	58071
Xylenes, Total	ND	0.070	mg/Kg	1	2/12/2021 9:42:13 AM	58071
Surr: 4-Bromofluorobenzene	95.3	80-120	%Rec	1	2/12/2021 9:42:13 AM	58071

Refer to the QC Summary report and sample login checklist for flagged QC data and preservation information.

Qualifiers:

- * Value exceeds Maximum Contaminant Level.
- D Sample Diluted Due to Matrix
- H Holding times for preparation or analysis exceeded
- ND Not Detected at the Reporting Limit
- PQL Practical Quanitative Limit
- S % Recovery outside of range due to dilution or matrix

- B Analyte detected in the associated Method Blank
- E Value above quantitation range
- J Analyte detected below quantitation limits
- P Sample pH Not In Range
- RL Reporting Limit

Page 1 of 6

Date Reported: 2/15/2021

Hall Environmental Analysis Laboratory, Inc.

CLIENT: Enduring Resources Client Sample ID: SW40-B

Project: Chaco 404 H **Collection Date:** 2/11/2021 10:50:00 AM

Lab ID: 2102648-002 **Matrix:** MEOH (SOIL) **Received Date:** 2/12/2021 7:30:00 AM

Analyses	Result	RL	Qual Units	DF	Date Analyzed Batch
EPA METHOD 8015M/D: DIESEL RANGE ORGA	ANICS				Analyst: mb
Diesel Range Organics (DRO)	ND	10	mg/Kg	1	2/12/2021 9:23:28 AM 58079
Motor Oil Range Organics (MRO)	ND	50	mg/Kg	1	2/12/2021 9:23:28 AM 58079
Surr: DNOP	120	70-130	%Rec	1	2/12/2021 9:23:28 AM 58079
EPA METHOD 8015D: GASOLINE RANGE					Analyst: NSB
Gasoline Range Organics (GRO)	ND	18	mg/Kg	5	2/12/2021 10:05:54 AM 58071
Surr: BFB	96.9	75.3-105	%Rec	5	2/12/2021 10:05:54 AM 58071
EPA METHOD 8021B: VOLATILES					Analyst: NSB
Benzene	ND	0.091	mg/Kg	5	2/12/2021 10:05:54 AM 58071
Toluene	ND	0.18	mg/Kg	5	2/12/2021 10:05:54 AM 58071
Ethylbenzene	ND	0.18	mg/Kg	5	2/12/2021 10:05:54 AM 58071
Xylenes, Total	ND	0.37	mg/Kg	5	2/12/2021 10:05:54 AM 58071
Surr: 4-Bromofluorobenzene	92.8	80-120	%Rec	5	2/12/2021 10:05:54 AM 58071

Refer to the QC Summary report and sample login checklist for flagged QC data and preservation information.

Qualifiers:

- * Value exceeds Maximum Contaminant Level.
- D Sample Diluted Due to Matrix
- H Holding times for preparation or analysis exceeded
- ND Not Detected at the Reporting Limit
- PQL Practical Quanitative Limit

- B Analyte detected in the associated Method Blank
- E Value above quantitation range
- J Analyte detected below quantitation limits
- P Sample pH Not In Range
- RL Reporting Limit

Page 2 of 6

Hall Environmental Analysis Laboratory, Inc.

WO#: **2102648**

15-Feb-21

Client: Enduring Resources
Project: Chaco 404 H

Sample ID: MB-58079	SampTy	SampType: MBLK TestCode: EPA Method 8015M/D: Diesel Range Organics								
Client ID: PBS	Batch	ID: 58 0	079	F	RunNo: 7	5248				
Prep Date: 2/12/2021	Analysis Da	ate: 2/	12/2021	5	SeqNo: 2	657628	Units: mg/K	(g		
Analyte	Result	PQL	SPK value	SPK Ref Val	%REC	LowLimit	HighLimit	%RPD	RPDLimit	Qual
Diesel Range Organics (DRO)	ND	10								
Motor Oil Range Organics (MRO)	ND	50								
Surr: DNOP	13		10.00		133	70	130			S
Sample ID: LCS-58079	SampTy	/pe: LC	s	Tes	tCode: El	PA Method	8015M/D: Die	esel Rang	e Organics	
Client ID: LCSS	Batch	ID: 58 0	079	F	RunNo: 7	5248				
Prep Date: 2/12/2021	Analysis Da	ate: 2/	12/2021	8	SeqNo: 2	657629	Units: mg/K	(g		
Analyte	Result	PQL	SPK value	SPK Ref Val	%REC	LowLimit	HighLimit	%RPD	RPDLimit	Qual
Diesel Range Organics (DRO)	47	10	50.00	0	94.8	68.9	141			
Surr: DNOP	5.4		5.000		109	70	130			
Sample ID: 2102648-001AMS	SampTy	/pe: MS	5	Tes	tCode: El	PA Method	8015M/D: Die	esel Rang	e Organics	
Client ID: SW19-B	Batch	ID: 58 0	079	F	RunNo: 7	5248				
Prep Date: 2/12/2021	Analysis Da	ate: 2/	12/2021	\$	SeqNo: 2	658162	Units: mg/K	(g		
Analyte	Result	PQL	SPK value	SPK Ref Val	%REC	LowLimit	HighLimit	%RPD	RPDLimit	Qual
Diesel Range Organics (DRO)	50	9.8	48.92	4.672	93.1	15	184			
Surr: DNOP	7.1		4.892		144	70	130			S

Sample ID: 2102648-001AMSD	SampT	SampType: MSD TestCode: EPA Method 8015M/D: Diesel Range Organics								
Client ID: SW19-B	Batch	Batch ID: 58079 RunNo: 75248								
Prep Date: 2/12/2021	Analysis D	ate: 2/	12/2021	S	SeqNo: 20	658163	Units: mg/K	(g		
Analyte	Result	PQL	SPK value	SPK Ref Val	%REC	LowLimit	HighLimit	%RPD	RPDLimit	Qual
Diesel Range Organics (DRO)	48	9.7	48.50	4.672	89.6	15	184	4.26	23.9	
Surr: DNOP	5.5		4.850		114	70	130	0	0	

Sample ID: MB-58085	SampType: WBLK	res	StCode: EPA Method	8015M/D: Dies	ei Range	Organics	
Client ID: PBS	Batch ID: 58085	I	RunNo: 75248				
Prep Date: 2/12/2021	Analysis Date: 2/12/2	021	SeqNo: 2658759	Units: %Rec			
Analyte	Result PQL SF	K value SPK Ref Val	%REC LowLimit	HighLimit	%RPD	RPDLimit	Qual
Surr: DNOP	13	10.00	132 70	130			S

Sample ID: LCS-58085	SampType: LCS	TestCode: EPA Method 8015M/D: Diesel Range Organics
Client ID: LCSS	Batch ID: 58085	RunNo: 75248
Prep Date: 2/12/2021	Analysis Date: 2/12/2021	SeqNo: 2658760 Units: %Rec
Analyte	Result PQL SPK value S	SPK Ref Val %REC LowLimit HighLimit %RPD RPDLimit Qual

Qualifiers:

- Value exceeds Maximum Contaminant Level.
- D Sample Diluted Due to Matrix
- H Holding times for preparation or analysis exceeded
- ND Not Detected at the Reporting Limit
- PQL Practical Quanitative Limit

- B Analyte detected in the associated Method Blank
- E Value above quantitation range
- J Analyte detected below quantitation limits
- P Sample pH Not In Range
- RL Reporting Limit

Page 3 of 6

Hall Environmental Analysis Laboratory, Inc.

WO#: **2102648** *15-Feb-21*

Client: Enduring Resources
Project: Chaco 404 H

Sample ID: LCS-58085 SampType: LCS TestCode: EPA Method 8015M/D: Diesel Range Organics

Client ID: LCSS Batch ID: 58085 RunNo: 75248

Prep Date: 2/12/2021 Analysis Date: 2/12/2021 SeqNo: 2658760 Units: %Rec

Analyte Result PQL SPK value SPK Ref Val %REC LowLimit HighLimit %RPD RPDLimit Qual

Surr: DNOP 6.1 5.000 123 70 130

Qualifiers:

Value exceeds Maximum Contaminant Level.

D Sample Diluted Due to Matrix

H Holding times for preparation or analysis exceeded

ND Not Detected at the Reporting Limit

PQL Practical Quanitative Limit

S % Recovery outside of range due to dilution or matrix

B Analyte detected in the associated Method Blank

E Value above quantitation range

J Analyte detected below quantitation limits

P Sample pH Not In Range

RL Reporting Limit

Page 4 of 6

Hall Environmental Analysis Laboratory, Inc.

WO#: **2102648** *15-Feb-21*

Client: Enduring Resources
Project: Chaco 404 H

Sample ID: mb-58071 SampType: MBLK TestCode: EPA Method 8015D: Gasoline Range

Client ID: PBS Batch ID: 58071 RunNo: 75265

Prep Date: 2/11/2021 Analysis Date: 2/12/2021 SeqNo: 2658579 Units: mq/Kq

Analyte Result PQL SPK value SPK Ref Val %REC LowLimit HighLimit %RPD RPDLimit Qual

Gasoline Range Organics (GRO) ND 5.0

Surr: BFB 1000 1000 100 75.3 105

Sample ID: Ics-58071 SampType: LCS TestCode: EPA Method 8015D: Gasoline Range

Client ID: LCSS Batch ID: 58071 RunNo: 75265

Prep Date: 2/11/2021 Analysis Date: 2/12/2021 SeqNo: 2658580 Units: mg/Kg

Analyte Result PQL SPK value SPK Ref Val %REC LowLimit HighLimit %RPD **RPDLimit** Qual Gasoline Range Organics (GRO) 5.0 25.00 O 109 80 120 Surr: BFB 1100 S 1000 111 75.3 105

Sample ID: mb-58061 SampType: MBLK TestCode: EPA Method 8015D: Gasoline Range

Client ID: PBS Batch ID: 58061 RunNo: 75265

Prep Date: 2/11/2021 Analysis Date: 2/13/2021 SeqNo: 2658603 Units: %Rec

Analyte Result PQL SPK value SPK Ref Val %REC LowLimit HighLimit %RPD RPDLimit Qual

Surr: BFB 990 1000 99.3 75.3 105

Sample ID: Ics-58061 SampType: LCS TestCode: EPA Method 8015D: Gasoline Range

Client ID: LCSS Batch ID: 58061 RunNo: 75265

Prep Date: 2/11/2021 Analysis Date: 2/12/2021 SegNo: 2658604 Units: %Rec

Analyte Result SPK value SPK Ref Val %REC LowLimit HighLimit %RPD **RPDLimit** Qual 1100 1000 75.3 Surr: BFB 113 105 S

Qualifiers:

Value exceeds Maximum Contaminant Level

D Sample Diluted Due to Matrix

H Holding times for preparation or analysis exceeded

ND Not Detected at the Reporting Limit

PQL Practical Quanitative Limit

S % Recovery outside of range due to dilution or matrix

B Analyte detected in the associated Method Blank

E Value above quantitation range

J Analyte detected below quantitation limits

P Sample pH Not In Range

RL Reporting Limit

Page 5 of 6

Hall Environmental Analysis Laboratory, Inc.

WO#: **2102648**

15-Feb-21

Client: Enduring Resources
Project: Chaco 404 H

Sample ID: mb-58071	Sampl	уре: МЕ	TestCode: EPA Method 80					iles		
Client ID: PBS	Batc	h ID: 58 0	071	F	RunNo: 7	5265				
Prep Date: 2/11/2021	Analysis D	Date: 2/	12/2021	5	SeqNo: 2	658632	Units: mg/K	g		
Analyte	Result	PQL	SPK value	SPK Ref Val	%REC	LowLimit	HighLimit	%RPD	RPDLimit	Qual
Benzene	ND	0.025								
Toluene	ND	0.050								
Ethylbenzene	ND	0.050								
Xylenes, Total	ND	0.10								
Surr: 4-Bromofluorobenzene	0.97		1.000		97.0	80	120			
Sample ID: LCS-58071	Sampl	Type: LC	s	Tes	tCode: F I	PA Method	8021B: Volat	iles		

Sample ID: LCS-380/1	Samp	ype. LC	·S	res	icode. Ei	A Wethod	8021B: Volat	iles		
Client ID: LCSS	Batc	h ID: 58 0	071	F	RunNo: 7	5265				
Prep Date: 2/11/2021	Analysis D	Date: 2/	12/2021	9	SeqNo: 20	658633	Units: mg/K	(g		
Analyte	Result	PQL	SPK value	SPK Ref Val	%REC	LowLimit	HighLimit	%RPD	RPDLimit	Qual
Benzene	0.94	0.025	1.000	0	93.9	80	120			
Toluene	0.96	0.050	1.000	0	96.5	80	120			
Ethylbenzene	0.97	0.050	1.000	0	96.6	80	120			
Xylenes, Total	2.9	0.10	3.000	0	95.6	80	120			
Surr: 4-Bromofluorobenzene	0.97		1.000		97.1	80	120			

Sample ID: mb-58061	SampT	уре: МЕ	BLK	Tes	tCode: El	PA Method	8021B: Volat	iles		
Client ID: PBS	Batch	ID: 58	061	F	RunNo: 7	5265				
Prep Date: 2/11/2021	Analysis D	ate: 2/	13/2021	\$	SeqNo: 2	658656	Units: %Rec	;		
Analyte	Result	PQL	SPK value	SPK Ref Val	%REC	LowLimit	HighLimit	%RPD	RPDLimit	Qual
Surr: 4-Bromofluorobenzene	0.95		1.000		95.4	80	120			

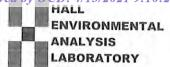
Sample ID: LCS-58061	SampT	ype: LC	s	Tes	tCode: El	PA Method	8021B: Volat	iles		
Client ID: LCSS	Batch	n ID: 58	061	F	RunNo: 7	5265				
Prep Date: 2/11/2021	Analysis D	ate: 2/	12/2021	SeqNo: 2658657 Units: %Rec						
Analyte	Result	PQL	SPK value	SPK Ref Val	%REC	LowLimit	HighLimit	%RPD	RPDLimit	Qual
Surr: 4-Bromofluorobenzene	0.99		1.000		98.7	80	120			

Qualifiers:

- Value exceeds Maximum Contaminant Level.
- D Sample Diluted Due to Matrix
- H Holding times for preparation or analysis exceeded
- ND Not Detected at the Reporting Limit
- PQL Practical Quanitative Limit
- S % Recovery outside of range due to dilution or matrix

- B Analyte detected in the associated Method Blank
- E Value above quantitation range
- J Analyte detected below quantitation limits
- P Sample pH Not In Range
- RL Reporting Limit

Page 6 of 6



Hall Environmental Analysis Laboratory 4901 Hawkins NE Albuquerque, NM 87109

Sample Log-In Check List

LABORATORY

TEL: 505-345-3975 FAX: 505-345-4107

Website: clients.hallenvironmental.com

Client Name: Enduring Resources	Work Order N	Number: 210264	8	RcptNo: 1
Received By: Desiree Dominguez	2/12/2021 7:30	:00 AM	Da	
Completed By: Cheyenne Cason	2/12/2021 7:47	:27 AM		
Reviewed By: SPA 21				
Chain of Custody				
1. Is Chain of Custody complete?		Yes V	No 🗆	Not Present
2. How was the sample delivered?		Courier		
Log In				
3. Was an attempt made to cool the sam	ples?	Yes 🗸	No 🗆	NA 🗌
4. Were all samples received at a temper	ature of >0° C to 6.0°C	Yes 🗸	No 🗆	NA 🗆
5. Sample(s) in proper container(s)?		Yes 🗸	No 🗆	
6. Sufficient sample volume for indicated	test(s)?	Yes 🗸	No 🗌	
7. Are samples (except VOA and ONG) po	roperly preserved?	Yes 🗸	No 🗌	
8. Was preservative added to bottles?		Yes 🗌	No 🗸	NA 🗌
9. Received at least 1 vial with headspace	<1/4" for AQ VOA?	Yes 🗌	No 🗌	NA 🗸
10. Were any sample containers received l	broken?	Yes	No 🗸	
11. Does paperwork match bottle labels?		Yes 🗸	No 🗆	# of preserved bottles checked for pH:
(Note discrepancies on chain of custody 2. Are matrices correctly identified on Cha		V	w. 🗆	(<2 or >12 unless noted) Adjusted?
3. Is it clear what analyses were requested	the state of the s	Yes V	No 🗌	, ajasto.
14. Were all holding times able to be met? (If no, notify customer for authorization.		Yes 🗸	No 🗆	Checked by: Chr Zliz/2
Special Handling (if applicable)				
15. Was client notified of all discrepancies	with this order?	Yes 🗌	No 🗌	NA 🗹
Person Notified:	D	ate:		
By Whom:		a: eMail	☐ Phone ☐ Fax	In Person
Regarding:				
Client Instructions:				
16. Additional remarks:				
17. <u>Cooler Information</u> Cooler No Temp °C Condition	Seal Intact Seal N	til 2. ma	Signed By	

1.8

Good

Yes

Chain-of-Custody Record Turn-Around Time: HALL ENVIRONMENTAL Client: Enduring Resources X Rush Same day Standard ANALYSIS LABORATORY Project Name: www.hallenvironmental.com Mailing Address: Chaco 404 H 4901 Hawkins NE - Albuquerque, NM 87109 Tel. 505-345-3975 Fax 505-345-4107 Phone #: **Analysis Request** email or Fax#: Project Manager: SO4 TPH:8015D(GRO / DRO / MRO) Coliform (Present/Absent) BTEX /-MTBE/_TMB's (8021) QA/QC Package: 8081 Pesticides/8082 PCB's or 8270SIMS PO4, Stuart Hyde ☐ Level 4 (Full Validation) Br, NO₃, NO₂, ☐ Az Compliance Accreditation: EDB (Method 504.1) Sampler: □ NELAC □ Other 8270 (Semi-VOA) On Ice: Ø Yes □ No RCRA 8 Metals PAHs by 8310 ☑ EDD (Type) POF # of Coolers: 8260 (VOA) Cooler Temp(including CF): 1.8-0.0:1.8 CI, F, Total (Container Preservative HEAL No. Sample Name 2102648 Date Time Matrix Type and # Type 501 SW19-B 001 1 402 JOUR COO! SW40-B 200

Date:

Date:

2/11



Hall Environmental Analysis Laboratory 4901 Hawkins NE Albuquerque, NM 87109 TEL: 505-345-3975 FAX: 505-345-4107 Website: clients.hallenvironmental.com

February 26, 2021

Stuart Hyde Whiptail 332 Road 3100 Aztec, NM 87140 TEL: FAX

RE: Chaco 404 H OrderNo.: 2102862

Dear Stuart Hyde:

Hall Environmental Analysis Laboratory received 16 sample(s) on 2/19/2021 for the analyses presented in the following report.

These were analyzed according to EPA procedures or equivalent. To access our accredited tests please go to www.hallenvironmental.com or the state specific web sites. In order to properly interpret your results, it is imperative that you review this report in its entirety. See the sample checklist and/or the Chain of Custody for information regarding the sample receipt temperature and preservation. Data qualifiers or a narrative will be provided if the sample analysis or analytical quality control parameters require a flag. When necessary, data qualifiers are provided on both the sample analysis report and the QC summary report, both sections should be reviewed. All samples are reported, as received, unless otherwise indicated. Lab measurement of analytes considered field parameters that require analysis within 15 minutes of sampling such as pH and residual chlorine are qualified as being analyzed outside of the recommended holding time.

Please don't hesitate to contact HEAL for any additional information or clarifications.

ADHS Cert #AZ0682 -- NMED-DWB Cert #NM9425 -- NMED-Micro Cert #NM0901

Sincerely,

Andy Freeman

Laboratory Manager

andyl

4901 Hawkins NE

Albuquerque, NM 87109

Date Reported: 2/26/2021

Hall Environmental Analysis Laboratory, Inc.

CLIENT: Whiptail Client Sample ID: FS45

 Project:
 Chaco 404 H
 Collection Date: 2/18/2021 2:34:00 PM

 Lab ID:
 2102862-001
 Matrix: SOIL
 Received Date: 2/19/2021 8:30:00 AM

Analyses	Result	RL	Qual Units	DF	Date Analyzed	Batch
EPA METHOD 300.0: ANIONS					Analyst	: VP
Chloride	ND	60	mg/Kg	20	2/22/2021 7:05:40 PM	58247
EPA METHOD 8015M/D: DIESEL RANGE ORG	SANICS				Analyst	: mb
Diesel Range Organics (DRO)	ND	9.5	mg/Kg	1	2/22/2021 2:08:44 PM	58217
Motor Oil Range Organics (MRO)	ND	47	mg/Kg	1	2/22/2021 2:08:44 PM	58217
Surr: DNOP	104	70-130	%Rec	1	2/22/2021 2:08:44 PM	58217
EPA METHOD 8015D: GASOLINE RANGE					Analyst	: CCM
Gasoline Range Organics (GRO)	ND	4.9	mg/Kg	1	2/20/2021 6:42:00 PM	58215
Surr: BFB	90.2	75.3-105	%Rec	1	2/20/2021 6:42:00 PM	58215
EPA METHOD 8021B: VOLATILES					Analyst	: CCM
Benzene	ND	0.025	mg/Kg	1	2/20/2021 6:42:00 PM	58215
Toluene	ND	0.049	mg/Kg	1	2/20/2021 6:42:00 PM	58215
Ethylbenzene	ND	0.049	mg/Kg	1	2/20/2021 6:42:00 PM	58215
Xylenes, Total	ND	0.099	mg/Kg	1	2/20/2021 6:42:00 PM	58215
Surr: 4-Bromofluorobenzene	85.8	80-120	%Rec	1	2/20/2021 6:42:00 PM	58215

Refer to the QC Summary report and sample login checklist for flagged QC data and preservation information.

Qualifiers:

- * Value exceeds Maximum Contaminant Level.
- D Sample Diluted Due to Matrix
- H Holding times for preparation or analysis exceeded
- ND Not Detected at the Reporting Limit
- PQL Practical Quanitative Limit
- S % Recovery outside of range due to dilution or matrix

- B Analyte detected in the associated Method Blank
- E Value above quantitation range
- J Analyte detected below quantitation limits
- P Sample pH Not In Range
- RL Reporting Limit

Page 1 of 23

Date Reported: 2/26/2021

Hall Environmental Analysis Laboratory, Inc.

CLIENT: Whiptail Client Sample ID: FS46

 Project:
 Chaco 404 H
 Collection Date: 2/18/2021 1:12:00 PM

 Lab ID:
 2102862-002
 Matrix: SOIL
 Received Date: 2/19/2021 8:30:00 AM

Analyses	Result	RL	Qual Units	DF	Date Analyzed	Batch
EPA METHOD 300.0: ANIONS					Analyst	: VP
Chloride	150	61	mg/Kg	20	2/22/2021 8:07:43 PM	58247
EPA METHOD 8015M/D: DIESEL RANGE ORG	ANICS				Analyst	: mb
Diesel Range Organics (DRO)	ND	9.4	mg/Kg	1	2/22/2021 2:32:32 PM	58217
Motor Oil Range Organics (MRO)	ND	47	mg/Kg	1	2/22/2021 2:32:32 PM	58217
Surr: DNOP	99.6	70-130	%Rec	1	2/22/2021 2:32:32 PM	58217
EPA METHOD 8015D: GASOLINE RANGE					Analyst	: CCM
Gasoline Range Organics (GRO)	ND	4.9	mg/Kg	1	2/20/2021 7:53:00 PM	58215
Surr: BFB	89.7	75.3-105	%Rec	1	2/20/2021 7:53:00 PM	58215
EPA METHOD 8021B: VOLATILES					Analyst	: CCM
Benzene	ND	0.024	mg/Kg	1	2/20/2021 7:53:00 PM	58215
Toluene	ND	0.049	mg/Kg	1	2/20/2021 7:53:00 PM	58215
Ethylbenzene	ND	0.049	mg/Kg	1	2/20/2021 7:53:00 PM	58215
Xylenes, Total	ND	0.097	mg/Kg	1	2/20/2021 7:53:00 PM	58215
Surr: 4-Bromofluorobenzene	84.8	80-120	%Rec	1	2/20/2021 7:53:00 PM	58215

Refer to the QC Summary report and sample login checklist for flagged QC data and preservation information.

Qualifiers:

- Value exceeds Maximum Contaminant Level.
- D Sample Diluted Due to Matrix
- H Holding times for preparation or analysis exceeded
- ND Not Detected at the Reporting Limit
- PQL Practical Quanitative Limit
- S % Recovery outside of range due to dilution or matrix

- B Analyte detected in the associated Method Blank
- E Value above quantitation range
- J Analyte detected below quantitation limits
- P Sample pH Not In Range
- RL Reporting Limit

Page 2 of 23

Date Reported: 2/26/2021

Hall Environmental Analysis Laboratory, Inc.

CLIENT: Whiptail Client Sample ID: SW20

 Project:
 Chaco 404 H
 Collection Date: 2/18/2021 1:14:00 PM

 Lab ID:
 2102862-003
 Matrix: SOIL
 Received Date: 2/19/2021 8:30:00 AM

Analyses	Result	RL	Qual Units	DF	Date Analyzed	Batch
EPA METHOD 300.0: ANIONS					Analys	t: VP
Chloride	84	60	mg/Kg	20	2/22/2021 8:20:08 PM	58247
EPA METHOD 8015M/D: DIESEL RANGE ORG	ANICS				Analys	t: mb
Diesel Range Organics (DRO)	ND	9.8	mg/Kg	1	2/22/2021 2:56:24 PM	58217
Motor Oil Range Organics (MRO)	ND	49	mg/Kg	1	2/22/2021 2:56:24 PM	58217
Surr: DNOP	98.0	70-130	%Rec	1	2/22/2021 2:56:24 PM	58217
EPA METHOD 8015D: GASOLINE RANGE					Analys	t: CCM
Gasoline Range Organics (GRO)	ND	5.0	mg/Kg	1	2/20/2021 8:16:00 PM	58215
Surr: BFB	89.2	75.3-105	%Rec	1	2/20/2021 8:16:00 PM	58215
EPA METHOD 8021B: VOLATILES					Analys	t: CCM
Benzene	ND	0.025	mg/Kg	1	2/20/2021 8:16:00 PM	58215
Toluene	ND	0.050	mg/Kg	1	2/20/2021 8:16:00 PM	58215
Ethylbenzene	ND	0.050	mg/Kg	1	2/20/2021 8:16:00 PM	58215
Xylenes, Total	ND	0.099	mg/Kg	1	2/20/2021 8:16:00 PM	58215
Surr: 4-Bromofluorobenzene	84.6	80-120	%Rec	1	2/20/2021 8:16:00 PM	58215

Refer to the QC Summary report and sample login checklist for flagged QC data and preservation information.

Qualifiers:

- Value exceeds Maximum Contaminant Level.
- D Sample Diluted Due to Matrix
- H Holding times for preparation or analysis exceeded
- ND Not Detected at the Reporting Limit
- PQL Practical Quanitative Limit
- S % Recovery outside of range due to dilution or matrix

- B Analyte detected in the associated Method Blank
- E Value above quantitation range
- J Analyte detected below quantitation limits
- P Sample pH Not In Range
- RL Reporting Limit

Page 3 of 23

Date Reported: 2/26/2021

Hall Environmental Analysis Laboratory, Inc.

CLIENT: Whiptail Client Sample ID: SW21

 Project:
 Chaco 404 H
 Collection Date: 2/18/2021 2:35:00 PM

 Lab ID:
 2102862-004
 Matrix: SOIL
 Received Date: 2/19/2021 8:30:00 AM

Analyses	Result	RL	Qual Units	DF	Date Analyzed	Batch
EPA METHOD 300.0: ANIONS					Analyst	: VP
Chloride	290	60	mg/Kg	20	2/22/2021 8:32:32 PM	58247
EPA METHOD 8015M/D: DIESEL RANGE ORG	ANICS				Analyst	: mb
Diesel Range Organics (DRO)	ND	9.9	mg/Kg	1	2/22/2021 3:20:15 PM	58217
Motor Oil Range Organics (MRO)	ND	50	mg/Kg	1	2/22/2021 3:20:15 PM	58217
Surr: DNOP	104	70-130	%Rec	1	2/22/2021 3:20:15 PM	58217
EPA METHOD 8015D: GASOLINE RANGE					Analyst	: CCM
Gasoline Range Organics (GRO)	ND	4.8	mg/Kg	1	2/20/2021 8:40:00 PM	58215
Surr: BFB	89.3	75.3-105	%Rec	1	2/20/2021 8:40:00 PM	58215
EPA METHOD 8021B: VOLATILES					Analyst	: CCM
Benzene	ND	0.024	mg/Kg	1	2/20/2021 8:40:00 PM	58215
Toluene	ND	0.048	mg/Kg	1	2/20/2021 8:40:00 PM	58215
Ethylbenzene	ND	0.048	mg/Kg	1	2/20/2021 8:40:00 PM	58215
Xylenes, Total	ND	0.096	mg/Kg	1	2/20/2021 8:40:00 PM	58215
Surr: 4-Bromofluorobenzene	83.9	80-120	%Rec	1	2/20/2021 8:40:00 PM	58215

Refer to the QC Summary report and sample login checklist for flagged QC data and preservation information.

Qualifiers:

- Value exceeds Maximum Contaminant Level.
- D Sample Diluted Due to Matrix
- H Holding times for preparation or analysis exceeded
- ND Not Detected at the Reporting Limit
- PQL Practical Quanitative Limit
- S % Recovery outside of range due to dilution or matrix

- B Analyte detected in the associated Method Blank
- E Value above quantitation range
- J Analyte detected below quantitation limits
- P Sample pH Not In Range
- RL Reporting Limit

Page 4 of 23

Date Reported: 2/26/2021

Hall Environmental Analysis Laboratory, Inc.

CLIENT: Whiptail Client Sample ID: SW Area FS15

 Project:
 Chaco 404 H
 Collection Date: 2/18/2021 1:16:00 PM

 Lab ID:
 2102862-005
 Matrix: SOIL
 Received Date: 2/19/2021 8:30:00 AM

Analyses	Result	RL	Qual Units	DF	Date Analyzed	Batch
EPA METHOD 300.0: ANIONS					Analyst	: VP
Chloride	ND	60	mg/Kg	20	2/22/2021 8:44:56 PM	58247
EPA METHOD 8015M/D: DIESEL RANGE ORG	ANICS				Analyst	: mb
Diesel Range Organics (DRO)	ND	9.1	mg/Kg	1	2/22/2021 3:44:09 PM	58217
Motor Oil Range Organics (MRO)	ND	46	mg/Kg	1	2/22/2021 3:44:09 PM	58217
Surr: DNOP	96.7	70-130	%Rec	1	2/22/2021 3:44:09 PM	58217
EPA METHOD 8015D: GASOLINE RANGE					Analyst	: CCM
Gasoline Range Organics (GRO)	ND	4.9	mg/Kg	1	2/20/2021 9:51:00 PM	58215
Surr: BFB	87.9	75.3-105	%Rec	1	2/20/2021 9:51:00 PM	58215
EPA METHOD 8021B: VOLATILES					Analyst	: CCM
Benzene	ND	0.025	mg/Kg	1	2/20/2021 9:51:00 PM	58215
Toluene	ND	0.049	mg/Kg	1	2/20/2021 9:51:00 PM	58215
Ethylbenzene	ND	0.049	mg/Kg	1	2/20/2021 9:51:00 PM	58215
Xylenes, Total	ND	0.098	mg/Kg	1	2/20/2021 9:51:00 PM	58215
Surr: 4-Bromofluorobenzene	83.8	80-120	%Rec	1	2/20/2021 9:51:00 PM	58215

Refer to the QC Summary report and sample login checklist for flagged QC data and preservation information.

Qualifiers:

- Value exceeds Maximum Contaminant Level.
- D Sample Diluted Due to Matrix
- H Holding times for preparation or analysis exceeded
- ND Not Detected at the Reporting Limit
- PQL Practical Quanitative Limit
- S % Recovery outside of range due to dilution or matrix

- B Analyte detected in the associated Method Blank
- E Value above quantitation range
- J Analyte detected below quantitation limits
- P Sample pH Not In Range
- RL Reporting Limit

Page 5 of 23

Date Reported: 2/26/2021

Hall Environmental Analysis Laboratory, Inc.

CLIENT: Whiptail Client Sample ID: SW Area FS16

 Project:
 Chaco 404 H
 Collection Date: 2/18/2021 1:17:00 PM

 Lab ID:
 2102862-006
 Matrix: SOIL
 Received Date: 2/19/2021 8:30:00 AM

Analyses	Result	RL	Qual Units	DF	Date Analyzed	Batch
EPA METHOD 300.0: ANIONS					Analyst	: VP
Chloride	73	60	mg/Kg	20	2/22/2021 8:57:21 PM	58247
EPA METHOD 8015M/D: DIESEL RANGE ORG	ANICS				Analyst	: mb
Diesel Range Organics (DRO)	ND	9.1	mg/Kg	1	2/22/2021 4:08:03 PM	58217
Motor Oil Range Organics (MRO)	ND	46	mg/Kg	1	2/22/2021 4:08:03 PM	58217
Surr: DNOP	97.2	70-130	%Rec	1	2/22/2021 4:08:03 PM	58217
EPA METHOD 8015D: GASOLINE RANGE					Analyst	CCM
Gasoline Range Organics (GRO)	ND	4.6	mg/Kg	1	2/20/2021 10:14:00 PM	58215
Surr: BFB	86.1	75.3-105	%Rec	1	2/20/2021 10:14:00 PM	58215
EPA METHOD 8021B: VOLATILES					Analyst	CCM
Benzene	ND	0.023	mg/Kg	1	2/20/2021 10:14:00 PM	58215
Toluene	ND	0.046	mg/Kg	1	2/20/2021 10:14:00 PM	58215
Ethylbenzene	ND	0.046	mg/Kg	1	2/20/2021 10:14:00 PM	58215
Xylenes, Total	ND	0.092	mg/Kg	1	2/20/2021 10:14:00 PM	58215
Surr: 4-Bromofluorobenzene	81.7	80-120	%Rec	1	2/20/2021 10:14:00 PM	58215

Refer to the QC Summary report and sample login checklist for flagged QC data and preservation information.

Qualifiers:

- Value exceeds Maximum Contaminant Level.
- D Sample Diluted Due to Matrix
- H Holding times for preparation or analysis exceeded
- ND Not Detected at the Reporting Limit
- PQL Practical Quanitative Limit
- S % Recovery outside of range due to dilution or matrix

- B Analyte detected in the associated Method Blank
- E Value above quantitation range
- J Analyte detected below quantitation limits
- P Sample pH Not In Range
- RL Reporting Limit

Page 6 of 23

Date Reported: 2/26/2021

Hall Environmental Analysis Laboratory, Inc.

CLIENT: Whiptail Client Sample ID: SW Area FS17

 Project:
 Chaco 404 H
 Collection Date: 2/18/2021 1:18:00 PM

 Lab ID:
 2102862-007
 Matrix: SOIL
 Received Date: 2/19/2021 8:30:00 AM

Analyses	Result	RL	Qual Units	DF	Date Analyzed	Batch
EPA METHOD 300.0: ANIONS					Analyst	: VP
Chloride	72	60	mg/Kg	20	2/22/2021 9:09:46 PM	58247
EPA METHOD 8015M/D: DIESEL RANGE ORG	ANICS				Analyst	: mb
Diesel Range Organics (DRO)	ND	9.6	mg/Kg	1	2/22/2021 4:31:56 PM	58217
Motor Oil Range Organics (MRO)	ND	48	mg/Kg	1	2/22/2021 4:31:56 PM	58217
Surr: DNOP	99.5	70-130	%Rec	1	2/22/2021 4:31:56 PM	58217
EPA METHOD 8015D: GASOLINE RANGE					Analyst	: CCM
Gasoline Range Organics (GRO)	ND	4.6	mg/Kg	1	2/20/2021 10:38:00 PM	58215
Surr: BFB	86.6	75.3-105	%Rec	1	2/20/2021 10:38:00 PM	58215
EPA METHOD 8021B: VOLATILES					Analyst	: CCM
Benzene	ND	0.023	mg/Kg	1	2/20/2021 10:38:00 PM	58215
Toluene	ND	0.046	mg/Kg	1	2/20/2021 10:38:00 PM	58215
Ethylbenzene	ND	0.046	mg/Kg	1	2/20/2021 10:38:00 PM	58215
Xylenes, Total	ND	0.092	mg/Kg	1	2/20/2021 10:38:00 PM	58215
Surr: 4-Bromofluorobenzene	83.1	80-120	%Rec	1	2/20/2021 10:38:00 PM	58215

Refer to the QC Summary report and sample login checklist for flagged QC data and preservation information.

Qualifiers:

- Value exceeds Maximum Contaminant Level.
- D Sample Diluted Due to Matrix
- H Holding times for preparation or analysis exceeded
- ND Not Detected at the Reporting Limit
- PQL Practical Quanitative Limit
- S % Recovery outside of range due to dilution or matrix

- B Analyte detected in the associated Method Blank
- E Value above quantitation range
- J Analyte detected below quantitation limits
- P Sample pH Not In Range
- RL Reporting Limit

Page 7 of 23

Date Reported: 2/26/2021

Hall Environmental Analysis Laboratory, Inc.

CLIENT: Whiptail Client Sample ID: SW Area FS18

 Project:
 Chaco 404 H
 Collection Date: 2/18/2021 1:39:00 PM

 Lab ID:
 2102862-008
 Matrix: SOIL
 Received Date: 2/19/2021 8:30:00 AM

Analyses	Result	RL	Qual Units	DF	Date Analyzed	Batch
EPA METHOD 300.0: ANIONS					Analyst	: VP
Chloride	ND	59	mg/Kg	20	2/22/2021 9:22:10 PM	58247
EPA METHOD 8015M/D: DIESEL RANGE ORG	ANICS				Analyst	:: mb
Diesel Range Organics (DRO)	ND	8.5	mg/Kg	1	2/22/2021 4:55:52 PM	58217
Motor Oil Range Organics (MRO)	ND	43	mg/Kg	1	2/22/2021 4:55:52 PM	58217
Surr: DNOP	101	70-130	%Rec	1	2/22/2021 4:55:52 PM	58217
EPA METHOD 8015D: GASOLINE RANGE					Analyst	: CCM
Gasoline Range Organics (GRO)	ND	4.9	mg/Kg	1	2/20/2021 11:01:00 PM	l 58215
Surr: BFB	88.4	75.3-105	%Rec	1	2/20/2021 11:01:00 PM	l 58215
EPA METHOD 8021B: VOLATILES					Analyst	: CCM
Benzene	ND	0.025	mg/Kg	1	2/20/2021 11:01:00 PM	l 58215
Toluene	ND	0.049	mg/Kg	1	2/20/2021 11:01:00 PM	58215
Ethylbenzene	ND	0.049	mg/Kg	1	2/20/2021 11:01:00 PM	58215
Xylenes, Total	ND	0.098	mg/Kg	1	2/20/2021 11:01:00 PM	58215
Surr: 4-Bromofluorobenzene	84.5	80-120	%Rec	1	2/20/2021 11:01:00 PM	58215

Refer to the QC Summary report and sample login checklist for flagged QC data and preservation information.

Qualifiers:

- Value exceeds Maximum Contaminant Level.
- D Sample Diluted Due to Matrix
- H Holding times for preparation or analysis exceeded
- ND Not Detected at the Reporting Limit
- PQL Practical Quanitative Limit
- S % Recovery outside of range due to dilution or matrix

- B Analyte detected in the associated Method Blank
- E Value above quantitation range
- J Analyte detected below quantitation limits
- P Sample pH Not In Range
- RL Reporting Limit

Page 8 of 23

Date Reported: 2/26/2021

Hall Environmental Analysis Laboratory, Inc.

CLIENT: Whiptail Client Sample ID: SW Area FS19

 Project:
 Chaco 404 H
 Collection Date: 2/18/2021 1:40:00 PM

 Lab ID:
 2102862-009
 Matrix: SOIL
 Received Date: 2/19/2021 8:30:00 AM

Analyses	Result	RL	Qual Units	DF	Date Analyzed	Batch
EPA METHOD 300.0: ANIONS					Analyst	: VP
Chloride	ND	60	mg/Kg	20	2/22/2021 9:34:34 PM	58247
EPA METHOD 8015M/D: DIESEL RANGE ORG	ANICS				Analyst	: mb
Diesel Range Organics (DRO)	ND	9.6	mg/Kg	1	2/22/2021 2:20:25 PM	58222
Motor Oil Range Organics (MRO)	ND	48	mg/Kg	1	2/22/2021 2:20:25 PM	58222
Surr: DNOP	106	70-130	%Rec	1	2/22/2021 2:20:25 PM	58222
EPA METHOD 8015D: GASOLINE RANGE					Analyst	CCM
Gasoline Range Organics (GRO)	ND	4.8	mg/Kg	1	2/20/2021 11:25:00 PM	58215
Surr: BFB	86.3	75.3-105	%Rec	1	2/20/2021 11:25:00 PM	58215
EPA METHOD 8021B: VOLATILES					Analyst	CCM
Benzene	ND	0.024	mg/Kg	1	2/20/2021 11:25:00 PM	58215
Toluene	ND	0.048	mg/Kg	1	2/20/2021 11:25:00 PM	58215
Ethylbenzene	ND	0.048	mg/Kg	1	2/20/2021 11:25:00 PM	58215
Xylenes, Total	ND	0.097	mg/Kg	1	2/20/2021 11:25:00 PM	58215
Surr: 4-Bromofluorobenzene	84.0	80-120	%Rec	1	2/20/2021 11:25:00 PM	58215

Refer to the QC Summary report and sample login checklist for flagged QC data and preservation information.

Qualifiers:

- Value exceeds Maximum Contaminant Level.
- D Sample Diluted Due to Matrix
- H Holding times for preparation or analysis exceeded
- ND Not Detected at the Reporting Limit
- PQL Practical Quanitative Limit
- S % Recovery outside of range due to dilution or matrix

- B Analyte detected in the associated Method Blank
- E Value above quantitation range
- J Analyte detected below quantitation limits
- P Sample pH Not In Range
- RL Reporting Limit

Page 9 of 23

Date Reported: 2/26/2021

Hall Environmental Analysis Laboratory, Inc.

CLIENT: Whiptail Client Sample ID: SW Area FS20

 Project:
 Chaco 404 H
 Collection Date: 2/18/2021 1:41:00 PM

 Lab ID:
 2102862-010
 Matrix: SOIL
 Received Date: 2/19/2021 8:30:00 AM

Analyses	Result	RL	Qual Units	DF	Date Analyzed	Batch
EPA METHOD 300.0: ANIONS					Analyst	: VP
Chloride	ND	60	mg/Kg	20	2/22/2021 10:11:48 PM	58247
EPA METHOD 8015M/D: DIESEL RANGE ORG	ANICS				Analyst	: mb
Diesel Range Organics (DRO)	ND	9.7	mg/Kg	1	2/22/2021 3:09:33 PM	58222
Motor Oil Range Organics (MRO)	ND	48	mg/Kg	1	2/22/2021 3:09:33 PM	58222
Surr: DNOP	107	70-130	%Rec	1	2/22/2021 3:09:33 PM	58222
EPA METHOD 8015D: GASOLINE RANGE					Analyst	CCM
Gasoline Range Organics (GRO)	ND	4.7	mg/Kg	1	2/20/2021 11:48:00 PM	58215
Surr: BFB	89.0	75.3-105	%Rec	1	2/20/2021 11:48:00 PM	58215
EPA METHOD 8021B: VOLATILES					Analyst	CCM
Benzene	ND	0.024	mg/Kg	1	2/20/2021 11:48:00 PM	58215
Toluene	ND	0.047	mg/Kg	1	2/20/2021 11:48:00 PM	58215
Ethylbenzene	ND	0.047	mg/Kg	1	2/20/2021 11:48:00 PM	58215
Xylenes, Total	ND	0.094	mg/Kg	1	2/20/2021 11:48:00 PM	58215
Surr: 4-Bromofluorobenzene	84.3	80-120	%Rec	1	2/20/2021 11:48:00 PM	58215

Refer to the QC Summary report and sample login checklist for flagged QC data and preservation information.

Qualifiers:

- Value exceeds Maximum Contaminant Level.
- D Sample Diluted Due to Matrix
- H Holding times for preparation or analysis exceeded
- ND Not Detected at the Reporting Limit
- PQL Practical Quanitative Limit

- B Analyte detected in the associated Method Blank
- E Value above quantitation range
- J Analyte detected below quantitation limits
- P Sample pH Not In Range
- RL Reporting Limit

Page 10 of 23

Date Reported: 2/26/2021

Hall Environmental Analysis Laboratory, Inc.

CLIENT: Whiptail Client Sample ID: SW Area SW10

 Project:
 Chaco 404 H
 Collection Date: 2/18/2021 1:57:00 PM

 Lab ID:
 2102862-011
 Matrix: SOIL
 Received Date: 2/19/2021 8:30:00 AM

Analyses	Result	RL	Qual Units	DF	Date Analyzed	Batch
EPA METHOD 300.0: ANIONS					Analyst	: VP
Chloride	280	60	mg/Kg	20	2/22/2021 10:24:13 PM	58247
EPA METHOD 8015M/D: DIESEL RANGE ORG	SANICS				Analyst	: mb
Diesel Range Organics (DRO)	ND	9.5	mg/Kg	1	2/22/2021 3:19:20 PM	58222
Motor Oil Range Organics (MRO)	ND	47	mg/Kg	1	2/22/2021 3:19:20 PM	58222
Surr: DNOP	112	70-130	%Rec	1	2/22/2021 3:19:20 PM	58222
EPA METHOD 8015D: GASOLINE RANGE					Analyst	CCM
Gasoline Range Organics (GRO)	ND	5.0	mg/Kg	1	2/21/2021 12:12:00 AM	58215
Surr: BFB	87.9	75.3-105	%Rec	1	2/21/2021 12:12:00 AM	58215
EPA METHOD 8021B: VOLATILES					Analyst	CCM
Benzene	ND	0.025	mg/Kg	1	2/21/2021 12:12:00 AM	58215
Toluene	ND	0.050	mg/Kg	1	2/21/2021 12:12:00 AM	58215
Ethylbenzene	ND	0.050	mg/Kg	1	2/21/2021 12:12:00 AM	58215
Xylenes, Total	ND	0.099	mg/Kg	1	2/21/2021 12:12:00 AM	58215
Surr: 4-Bromofluorobenzene	83.8	80-120	%Rec	1	2/21/2021 12:12:00 AM	58215

Refer to the QC Summary report and sample login checklist for flagged QC data and preservation information.

Qualifiers:

- Value exceeds Maximum Contaminant Level.
- D Sample Diluted Due to Matrix
- H Holding times for preparation or analysis exceeded
- ND Not Detected at the Reporting Limit
- PQL Practical Quanitative Limit
- S % Recovery outside of range due to dilution or matrix

- B Analyte detected in the associated Method Blank
- E Value above quantitation range
- J Analyte detected below quantitation limits
- P Sample pH Not In Range
- RL Reporting Limit

Page 11 of 23

Date Reported: 2/26/2021

Hall Environmental Analysis Laboratory, Inc.

CLIENT: Whiptail Client Sample ID: SW Area SW11

 Project:
 Chaco 404 H
 Collection Date: 2/18/2021 1:58:00 PM

 Lab ID:
 2102862-012
 Matrix: SOIL
 Received Date: 2/19/2021 8:30:00 AM

Analyses	Result	RL	Qual Units	DF	Date Analyzed	Batch
EPA METHOD 300.0: ANIONS					Analyst	: VP
Chloride	220	61	mg/Kg	20	2/22/2021 10:36:38 PM	58247
EPA METHOD 8015M/D: DIESEL RANGE ORG	SANICS				Analyst	mb
Diesel Range Organics (DRO)	ND	9.8	mg/Kg	1	2/22/2021 3:29:09 PM	58222
Motor Oil Range Organics (MRO)	ND	49	mg/Kg	1	2/22/2021 3:29:09 PM	58222
Surr: DNOP	114	70-130	%Rec	1	2/22/2021 3:29:09 PM	58222
EPA METHOD 8015D: GASOLINE RANGE					Analyst	CCM
Gasoline Range Organics (GRO)	ND	4.9	mg/Kg	1	2/21/2021 12:35:00 AM	58215
Surr: BFB	90.1	75.3-105	%Rec	1	2/21/2021 12:35:00 AM	58215
EPA METHOD 8021B: VOLATILES					Analyst	CCM
Benzene	ND	0.025	mg/Kg	1	2/21/2021 12:35:00 AM	58215
Toluene	ND	0.049	mg/Kg	1	2/21/2021 12:35:00 AM	58215
Ethylbenzene	ND	0.049	mg/Kg	1	2/21/2021 12:35:00 AM	58215
Xylenes, Total	ND	0.099	mg/Kg	1	2/21/2021 12:35:00 AM	58215
Surr: 4-Bromofluorobenzene	85.3	80-120	%Rec	1	2/21/2021 12:35:00 AM	58215

Refer to the QC Summary report and sample login checklist for flagged QC data and preservation information.

Qualifiers:

- Value exceeds Maximum Contaminant Level.
- D Sample Diluted Due to Matrix
- H Holding times for preparation or analysis exceeded
- ND Not Detected at the Reporting Limit
- PQL Practical Quanitative Limit
- S % Recovery outside of range due to dilution or matrix

- B Analyte detected in the associated Method Blank
- E Value above quantitation range
- J Analyte detected below quantitation limits
- P Sample pH Not In Range
- RL Reporting Limit

Page 12 of 23

Date Reported: 2/26/2021

Hall Environmental Analysis Laboratory, Inc.

CLIENT: Whiptail Client Sample ID: SW Area SW12

 Project:
 Chaco 404 H
 Collection Date: 2/18/2021 1:59:00 PM

 Lab ID:
 2102862-013
 Matrix: SOIL
 Received Date: 2/19/2021 8:30:00 AM

Analyses	Result	RL	Qual Units	DF	Date Analyzed	Batch
EPA METHOD 300.0: ANIONS					Analyst	: VP
Chloride	ND	60	mg/Kg	20	2/22/2021 10:49:02 PM	58247
EPA METHOD 8015M/D: DIESEL RANGE ORG	ANICS				Analyst	: mb
Diesel Range Organics (DRO)	ND	9.8	mg/Kg	1	2/22/2021 3:38:57 PM	58222
Motor Oil Range Organics (MRO)	ND	49	mg/Kg	1	2/22/2021 3:38:57 PM	58222
Surr: DNOP	117	70-130	%Rec	1	2/22/2021 3:38:57 PM	58222
EPA METHOD 8015D: GASOLINE RANGE					Analyst	CCM
Gasoline Range Organics (GRO)	ND	4.9	mg/Kg	1	2/21/2021 12:59:00 AM	58215
Surr: BFB	88.0	75.3-105	%Rec	1	2/21/2021 12:59:00 AM	58215
EPA METHOD 8021B: VOLATILES					Analyst	CCM
Benzene	ND	0.025	mg/Kg	1	2/21/2021 12:59:00 AM	58215
Toluene	ND	0.049	mg/Kg	1	2/21/2021 12:59:00 AM	58215
Ethylbenzene	ND	0.049	mg/Kg	1	2/21/2021 12:59:00 AM	58215
Xylenes, Total	ND	0.098	mg/Kg	1	2/21/2021 12:59:00 AM	58215
Surr: 4-Bromofluorobenzene	85.5	80-120	%Rec	1	2/21/2021 12:59:00 AM	58215

Refer to the QC Summary report and sample login checklist for flagged QC data and preservation information.

Qualifiers:

- Value exceeds Maximum Contaminant Level.
- D Sample Diluted Due to Matrix
- H Holding times for preparation or analysis exceeded
- ND Not Detected at the Reporting Limit
- PQL Practical Quanitative Limit

- B Analyte detected in the associated Method Blank
- E Value above quantitation range
- J Analyte detected below quantitation limits
- P Sample pH Not In Range
- RL Reporting Limit

Page 13 of 23

Date Reported: 2/26/2021

Hall Environmental Analysis Laboratory, Inc.

CLIENT: Whiptail Client Sample ID: SW Area SW13

 Project:
 Chaco 404 H
 Collection Date: 2/18/2021 2:30:00 PM

 Lab ID:
 2102862-014
 Matrix: SOIL
 Received Date: 2/19/2021 8:30:00 AM

Analyses	Result	RL	Qual Units	DF	Date Analyzed	Batch
EPA METHOD 300.0: ANIONS					Analyst	: VP
Chloride	100	60	mg/Kg	20	2/22/2021 11:01:27 PM	58247
EPA METHOD 8015M/D: DIESEL RANGE ORG	ANICS				Analyst	: mb
Diesel Range Organics (DRO)	ND	9.7	mg/Kg	1	2/22/2021 3:48:44 PM	58222
Motor Oil Range Organics (MRO)	ND	48	mg/Kg	1	2/22/2021 3:48:44 PM	58222
Surr: DNOP	117	70-130	%Rec	1	2/22/2021 3:48:44 PM	58222
EPA METHOD 8015D: GASOLINE RANGE					Analyst	CCM
Gasoline Range Organics (GRO)	ND	4.9	mg/Kg	1	2/21/2021 1:23:00 AM	58215
Surr: BFB	89.1	75.3-105	%Rec	1	2/21/2021 1:23:00 AM	58215
EPA METHOD 8021B: VOLATILES					Analyst	CCM
Benzene	ND	0.024	mg/Kg	1	2/21/2021 1:23:00 AM	58215
Toluene	ND	0.049	mg/Kg	1	2/21/2021 1:23:00 AM	58215
Ethylbenzene	ND	0.049	mg/Kg	1	2/21/2021 1:23:00 AM	58215
Xylenes, Total	ND	0.098	mg/Kg	1	2/21/2021 1:23:00 AM	58215
Surr: 4-Bromofluorobenzene	85.7	80-120	%Rec	1	2/21/2021 1:23:00 AM	58215

Refer to the QC Summary report and sample login checklist for flagged QC data and preservation information.

Qualifiers:

- Value exceeds Maximum Contaminant Level.
- D Sample Diluted Due to Matrix
- H Holding times for preparation or analysis exceeded
- ND Not Detected at the Reporting Limit
- PQL Practical Quanitative Limit
- S % Recovery outside of range due to dilution or matrix

- B Analyte detected in the associated Method Blank
- E Value above quantitation range
- J Analyte detected below quantitation limits
- P Sample pH Not In Range
- RL Reporting Limit

Page 14 of 23

Date Reported: 2/26/2021

Hall Environmental Analysis Laboratory, Inc.

CLIENT: Whiptail Client Sample ID: SW Area SW14

 Project:
 Chaco 404 H
 Collection Date: 2/18/2021 2:31:00 PM

 Lab ID:
 2102862-015
 Matrix: SOIL
 Received Date: 2/19/2021 8:30:00 AM

Analyses	Result	RL	Qual Units	DF	Date Analyzed	Batch
EPA METHOD 300.0: ANIONS					Analyst	: VP
Chloride	300	60	mg/Kg	20	2/22/2021 5:40:03 PM	58248
EPA METHOD 8015M/D: DIESEL RANGE ORG	SANICS				Analyst	: mb
Diesel Range Organics (DRO)	ND	9.9	mg/Kg	1	2/22/2021 3:58:30 PM	58222
Motor Oil Range Organics (MRO)	ND	49	mg/Kg	1	2/22/2021 3:58:30 PM	58222
Surr: DNOP	119	70-130	%Rec	1	2/22/2021 3:58:30 PM	58222
EPA METHOD 8015D: GASOLINE RANGE					Analyst	CCM
Gasoline Range Organics (GRO)	ND	5.0	mg/Kg	1	2/21/2021 2:09:00 AM	58215
Surr: BFB	88.1	75.3-105	%Rec	1	2/21/2021 2:09:00 AM	58215
EPA METHOD 8021B: VOLATILES					Analyst	: CCM
Benzene	ND	0.025	mg/Kg	1	2/21/2021 2:09:00 AM	58215
Toluene	ND	0.050	mg/Kg	1	2/21/2021 2:09:00 AM	58215
Ethylbenzene	ND	0.050	mg/Kg	1	2/21/2021 2:09:00 AM	58215
Xylenes, Total	ND	0.099	mg/Kg	1	2/21/2021 2:09:00 AM	58215
Surr: 4-Bromofluorobenzene	84.0	80-120	%Rec	1	2/21/2021 2:09:00 AM	58215

Refer to the QC Summary report and sample login checklist for flagged QC data and preservation information.

Qualifiers:

- Value exceeds Maximum Contaminant Level.
- D Sample Diluted Due to Matrix
- H Holding times for preparation or analysis exceeded
- ND Not Detected at the Reporting Limit
- PQL Practical Quanitative Limit
- S % Recovery outside of range due to dilution or matrix

- B Analyte detected in the associated Method Blank
- E Value above quantitation range
- J Analyte detected below quantitation limits
- P Sample pH Not In Range
- RL Reporting Limit

Page 15 of 23

Date Reported: 2/26/2021

Hall Environmental Analysis Laboratory, Inc.

CLIENT: Whiptail Client Sample ID: SW Area SW15

 Project:
 Chaco 404 H
 Collection Date: 2/18/2021 2:32:00 PM

 Lab ID:
 2102862-016
 Matrix: SOIL
 Received Date: 2/19/2021 8:30:00 AM

Analyses	Result	RL	Qual Units	DF	Date Analyzed	Batch
EPA METHOD 300.0: ANIONS					Analyst	: VP
Chloride	ND	60	mg/Kg	20	2/22/2021 6:17:18 PM	58248
EPA METHOD 8015M/D: DIESEL RANGE ORG	SANICS				Analyst	: mb
Diesel Range Organics (DRO)	ND	9.7	mg/Kg	1	2/22/2021 4:08:15 PM	58222
Motor Oil Range Organics (MRO)	ND	49	mg/Kg	1	2/22/2021 4:08:15 PM	58222
Surr: DNOP	116	70-130	%Rec	1	2/22/2021 4:08:15 PM	58222
EPA METHOD 8015D: GASOLINE RANGE					Analyst	: CCM
Gasoline Range Organics (GRO)	ND	5.0	mg/Kg	1	2/21/2021 2:33:00 AM	58215
Surr: BFB	87.2	75.3-105	%Rec	1	2/21/2021 2:33:00 AM	58215
EPA METHOD 8021B: VOLATILES					Analyst	: CCM
Benzene	ND	0.025	mg/Kg	1	2/21/2021 2:33:00 AM	58215
Toluene	ND	0.050	mg/Kg	1	2/21/2021 2:33:00 AM	58215
Ethylbenzene	ND	0.050	mg/Kg	1	2/21/2021 2:33:00 AM	58215
Xylenes, Total	ND	0.099	mg/Kg	1	2/21/2021 2:33:00 AM	58215
Surr: 4-Bromofluorobenzene	84.2	80-120	%Rec	1	2/21/2021 2:33:00 AM	58215

Refer to the QC Summary report and sample login checklist for flagged QC data and preservation information.

Qualifiers:

- Value exceeds Maximum Contaminant Level.
- D Sample Diluted Due to Matrix
- H Holding times for preparation or analysis exceeded
- ND Not Detected at the Reporting Limit
- PQL Practical Quanitative Limit

- B Analyte detected in the associated Method Blank
- E Value above quantitation range
- J Analyte detected below quantitation limits
- P Sample pH Not In Range
- RL Reporting Limit

Page 16 of 23

Hall Environmental Analysis Laboratory, Inc.

26-Feb-21

2102862

WO#:

Client: Whiptail
Project: Chaco 404 H

Sample ID: MB-58247 SampType: MBLK TestCode: EPA Method 300.0: Anions

Client ID: **PBS** Batch ID: **58247** RunNo: **75450**

Prep Date: 2/22/2021 Analysis Date: 2/22/2021 SeqNo: 2666522 Units: mg/Kg

Analyte Result PQL SPK value SPK Ref Val %REC LowLimit HighLimit %RPD RPDLimit Qual

Chloride ND 1.5

Sample ID: LCS-58247 SampType: LCS TestCode: EPA Method 300.0: Anions

Client ID: LCSS Batch ID: 58247 RunNo: 75450

Prep Date: 2/22/2021 Analysis Date: 2/22/2021 SeqNo: 2666523 Units: mg/Kg

Analyte Result PQL SPK value SPK Ref Val %REC LowLimit HighLimit %RPD RPDLimit Qual

Chloride 14 1.5 15.00 0 95.4 90 110

Sample ID: MB-58248 SampType: MBLK TestCode: EPA Method 300.0: Anions

Client ID: PBS Batch ID: 58248 RunNo: 75453

Prep Date: 2/22/2021 Analysis Date: 2/22/2021 SeqNo: 2666592 Units: mg/Kg

Analyte Result PQL SPK value SPK Ref Val %REC LowLimit HighLimit %RPD RPDLimit Qual

Chloride ND 1.5

Sample ID: LCS-58248 SampType: LCS TestCode: EPA Method 300.0: Anions

Client ID: LCSS Batch ID: 58248 RunNo: 75453

Prep Date: 2/22/2021 Analysis Date: 2/22/2021 SeqNo: 2666593 Units: mg/Kg

Analyte Result PQL SPK value SPK Ref Val %REC LowLimit HighLimit %RPD RPDLimit Qual

Chloride 14 1.5 15.00 0 94.4 90 110

Qualifiers:

- Value exceeds Maximum Contaminant Level
- D Sample Diluted Due to Matrix
- H Holding times for preparation or analysis exceeded
- ND Not Detected at the Reporting Limit
- PQL Practical Quantitative Limit
- S % Recovery outside of range due to dilution or matrix

- B Analyte detected in the associated Method Blank
- E Value above quantitation range
- J Analyte detected below quantitation limits
- P Sample pH Not In Range
- RL Reporting Limit

Page 17 of 23

Hall Environmental Analysis Laboratory, Inc.

11

WO#: **2102862**

26-Feb-21

Client: Whiptail
Project: Chaco 404 H

Sample ID: MB-58217	SampType: MBLK TestCode: EPA Method 8015M/D: Diesel Range Organics									
Client ID: PBS	Batch II	D: 58217	Ru	ınNo: 75446						
Prep Date: 2/20/2021	Analysis Date	e: 2/22/2021	Se	eqNo: 2666154	Units: mg/Kg					
Analyte	Result I	PQL SPK value	SPK Ref Val	%REC LowLimit	HighLimit %RPD	RPDLimit	Qual			
Diesel Range Organics (DRO)	ND	10								
Motor Oil Range Organics (MRO)	ND	50								
Surr: DNOP	10	10.00		104 70	130					
Sample ID: LCS-58217	SampTyp	e: LCS	TestC	Code: EPA Method	8015M/D: Diesel Rang	e Organics				
Client ID: LCSS	Batch II	D: 58217	Ru	ınNo: 75446						
Prep Date: 2/20/2021	Analysis Date	e: 2/22/2021	Se	Units: mg/Kg						
Analyte	Result I	PQL SPK value	SPK Ref Val	%REC LowLimit	HighLimit %RPD	RPDLimit	Qual			
Diesel Range Organics (DRO)	50	10 50.00	0	99.1 68.9	141					
Surr: DNOP	5.3	5.000		106 70	130					
Sample ID: MB-58222	SampTyp	e: MBLK	TestC	Code: EPA Method	8015M/D: Diesel Rang	e Organics				
Client ID: PBS	Batch II	D: 58222	Ru	ınNo: 75455						
Prep Date: 2/20/2021	Analysis Date	e: 2/22/2021	Se	eqNo: 2666694	Units: mg/Kg					
Analyte	Result I	PQL SPK value	SPK Ref Val	%REC LowLimit	HighLimit %RPD	RPDLimit	Qual			
Diesel Range Organics (DRO)	ND	10								
Motor Oil Range Organics (MRO)	ND	50								
Surr: DNOP	15	10.00		153 70	130		S			
Sample ID: MB-58224	SampTyp	e: MBLK	TestC	e Organics						
Client ID: PBS	Batch II	D: 58224	Ru	ınNo: 75455						
Prep Date: 2/20/2021	Analysis Date	e: 2/22/2021	Se	eqNo: 2666695	Units: %Rec					

Sample ID:	MB-58226	SampType	MBLK	Test	Organics					
Client ID:	PBS	Batch ID:	58226	R	RunNo: 7	5455				
Prep Date:	2/20/2021	Analysis Date:	2/22/2021	S	SeqNo: 20	666696	Units: %Rec			
Analyte		Result Po	QL SPK value	SPK Ref Val	%REC	LowLimit	HighLimit	%RPD	RPDLimit	Qual
Surr: DNOP		12	10.00		118	70	130			_

SPK value SPK Ref Val %REC

10.00

Sample ID: LCS-58222	SampType: LCS	TestCode: EPA Method 8015M/D: Diesel Range Organics
Client ID: LCSS	Batch ID: 58222	RunNo: 75455
Prep Date: 2/20/2021	Analysis Date: 2/22/2021	SeqNo: 2666697 Units: mg/Kg
Analyte	Result PQL SPK value SPF	Ref Val %REC LowLimit HighLimit %RPD RPDLimit Qual

Qualifiers:

Analyte

Surr: DNOP

- * Value exceeds Maximum Contaminant Level.
- D Sample Diluted Due to Matrix
- H Holding times for preparation or analysis exceeded
- ND Not Detected at the Reporting Limit
- PQL Practical Quanitative Limit
- S % Recovery outside of range due to dilution or matrix

B Analyte detected in the associated Method Blank

LowLimit

70

114

HighLimit

130

%RPD

RPDLimit

- E Value above quantitation range
- J Analyte detected below quantitation limits
- P Sample pH Not In Range
- RL Reporting Limit

Page 18 of 23

Hall Environmental Analysis Laboratory, Inc.

WO#: **2102862**

26-Feb-21

Client:	Whiptail
Project:	Chaco 404 H

Project: Chaco 40	04 H										
Sample ID: LCS-58222	SampTyp	oe: LC	s	Tes	tCode: El	PA Method	8015M/D: Di	esel Range	e Organics		
Client ID: LCSS	Batch I	D: 58	222	F	RunNo: 7	5455					
Prep Date: 2/20/2021	Analysis Dat	e: 2/	22/2021	5	SeqNo: 2	666697	Units: mg/k	(g			
Analyte	Result	PQL	SPK value	SPK Ref Val	%REC	LowLimit	HighLimit	%RPD	RPDLimit	Qual	
Diesel Range Organics (DRO)	52	10	50.00	0	105	68.9	141				
Surr: DNOP	5.3		5.000		107	70	130				
Sample ID: LCS-58224	SampTyp	e: LC	s	Tes	tCode: El	PA Method	8015M/D: Di	esel Range	e Organics		
Client ID: LCSS	Batch I	D: 58	224	F	RunNo: 7	5455					
Prep Date: 2/20/2021	Analysis Dat	ie: 2/	22/2021	9	SeqNo: 2	666698	Units: %Re	С			
Analyte	Result	PQL	SPK value	SPK Ref Val	%REC	LowLimit	HighLimit	%RPD	RPDLimit	Qual	
Surr: DNOP	6.0		5.000		120	70	130				
Sample ID: LCS-58226	SampTyp	e: LC	s	Tes	tCode: El	PA Method	8015M/D: Di	esel Range	e Organics		
Client ID: LCSS	Batch I	D: 58	226	F	RunNo: 7 :	5455					
Prep Date: 2/20/2021	Analysis Dat	ie: 2/	22/2021	5	SeqNo: 2	666699	Units: %Re	С			
Analyte	Result	PQL	SPK value	SPK Ref Val	%REC	LowLimit	HighLimit	%RPD	RPDLimit	Qual	
Surr: DNOP	5.8		5.000		117	70	130				
Sample ID: 2102862-009AMS	SampTyp	oe: M \$	3	Tes	tCode: El	PA Method	8015M/D: Di	esel Range	e Organics		
Client ID: SW Area FS19	Batch I	D: 58	222	RunNo: 75455							
Prep Date: 2/20/2021	Analysis Dat	te: 2/	22/2021	5	SeqNo: 2	666700	Units: mg/h	(g			
Analyte	Result	PQL	SPK value	SPK Ref Val	%REC	LowLimit	HighLimit	%RPD	RPDLimit	Qual	
Diesel Range Organics (DRO)	50	9.7	48.64	5.077	92.8	15	184				
Surr: DNOP	5.1		4.864		104	70	130				
Sample ID: 2102862-009AMS	D SampTyp	e: MS	SD	Tes	tCode: El	PA Method	8015M/D: Di	esel Range	e Organics		
Client ID: SW Area FS19	Batch I	D: 58	222	F	RunNo: 7	5455					
Prep Date: 2/20/2021	Analysis Dat	e: 2/	22/2021	5	SeqNo: 2	666703	Units: mg/k	(g			
Analyte	Result	PQL	SPK value	SPK Ref Val	%REC	LowLimit	HighLimit	%RPD	RPDLimit	Qual	
Diesel Range Organics (DRO)	50	9.7	48.69	5.077	92.9	15	184	0.194	23.9		
Surr: DNOP	5.0		4.869		102	70	130	0	0		
Sample ID: MB-58245	SampTyp	oe: ME	BLK	Tes	tCode: EI	PA Method	8015M/D: Di	esel Range	e Organics		
	Camp i yr										
Client ID: PBS	Batch I			F	RunNo: 7 :	5488					
Client ID: PBS Prep Date: 2/22/2021		D: 58	245		RunNo: 7 : SeqNo: 2 :		Units: %Re	c			

Qualifiers:

Surr: DNOP

- Value exceeds Maximum Contaminant Level.
- D Sample Diluted Due to Matrix
- H Holding times for preparation or analysis exceeded
- ND Not Detected at the Reporting Limit
- PQL Practical Quanitative Limit
- S % Recovery outside of range due to dilution or matrix

B Analyte detected in the associated Method Blank

92.0

70

130

- E Value above quantitation range
- J Analyte detected below quantitation limits
- P Sample pH Not In Range
- RL Reporting Limit

10.00

Page 19 of 23

9.2

Hall Environmental Analysis Laboratory, Inc.

WO#: **2102862 26-Feb-21**

Client: Whiptail
Project: Chaco 404 H

Sample ID: LCS-58209 SampType: LCS TestCode: EPA Method 8015M/D: Diesel Range Organics
Client ID: LCSS Batch ID: 58209 RunNo: 75488

Prop Date: 2/40/2024 Applying Date: 2/23/2024

Prep Date: 2/19/2021 Analysis Date: 2/23/2021 SeqNo: 2667683 Units: %Rec

 Analyte
 Result
 PQL
 SPK value
 SPK Ref Val
 %REC
 LowLimit
 HighLimit
 %RPD
 RPDLimit
 Qual

 Surr: DNOP
 6.1
 5.000
 122
 70
 130

Sample ID: LCS-58245 SampType: LCS TestCode: EPA Method 8015M/D: Diesel Range Organics
Client ID: LCSS Batch ID: 58245 RunNo: 75488

Prep Date: 2/22/2021 Analysis Date: 2/23/2021 SeqNo: 2667684 Units: %Rec

Analyte Result PQL SPK value SPK Ref Val %REC LowLimit HighLimit %RPD RPDLimit Qual

Surr: DNOP 4.7 5.000 94.1 70 130

Sample ID: MB-58209 SampType: MBLK TestCode: EPA Method 8015M/D: Diesel Range Organics Client ID: PBS Batch ID: 58209 RunNo: 75467 Prep Date: 2/19/2021 Analysis Date: 2/23/2021 SeqNo: 2667817 Units: %Rec Analyte Result POI SPK value SPK Ref Val %REC LowLimit HighLimit %RPD **RPDI** imit Qual

Surr: DNOP 12 10.00 122 70 130

Sample ID: MB-58251 SampType: MBLK TestCode: EPA Method 8015M/D: Diesel Range Organics Client ID: PBS Batch ID: 58251 RunNo: 75467 Prep Date: 2/22/2021 Analysis Date: 2/24/2021 SeqNo: 2667821 Units: %Rec Analyte Result SPK value SPK Ref Val %REC LowLimit HighLimit %RPD **RPDLimit** Qual

Surr: DNOP 11 10.00 110 70 130

Sample ID: MB-58252 SampType: MBLK TestCode: EPA Method 8015M/D: Diesel Range Organics

Client ID: **PBS** Batch ID: **58252** RunNo: **75467**

Prep Date: 2/22/2021 Analysis Date: 2/24/2021 SeqNo: 2667822 Units: %Rec

Analyte Result PQL SPK value SPK Ref Val %REC LowLimit HighLimit %RPD RPDLimit Qual

Surr: DNOP 12 10.00 115 70 130

Sample ID: LCS-58251 SampType: LCS TestCode: EPA Method 8015M/D: Diesel Range Organics

Client ID: LCSS Batch ID: 58251 RunNo: 75467

Prep Date: 2/22/2021 Analysis Date: 2/24/2021 SeqNo: 2667827 Units: %Rec

Analyte Result PQL SPK value SPK Ref Val %REC LowLimit HighLimit %RPD RPDLimit Qual

 Surr: DNOP
 5.5
 5.000
 109
 70
 130

Qualifiers:

Value exceeds Maximum Contaminant Level

D Sample Diluted Due to Matrix

H Holding times for preparation or analysis exceeded

ND Not Detected at the Reporting Limit

PQL Practical Quanitative Limit

S % Recovery outside of range due to dilution or matrix

B Analyte detected in the associated Method Blank

E Value above quantitation range

J Analyte detected below quantitation limits

P Sample pH Not In Range

RL Reporting Limit

Page 20 of 23

Hall Environmental Analysis Laboratory, Inc.

6.7

WO#: **2102862**

S

26-Feb-21

Client: Whiptail
Project: Chaco 404 H

Surr: DNOP

Surr: DNOP

Sample ID: LCS-58252 SampType: LCS TestCode: EPA Method 8015M/D: Diesel Range Organics

Client ID: LCSS Batch ID: 58252 RunNo: 75467

Prep Date: 2/22/2021 Analysis Date: 2/24/2021 SeqNo: 2667828 Units: %Rec

SPK value SPK Ref Val %REC %RPD **RPDLimit** Analyte Result LowLimit HighLimit Qual S Surr: DNOP 6.5 5.000 131 70 130

Sample ID: MB-58298 SampType: MBLK TestCode: EPA Method 8015M/D: Diesel Range Organics Client ID: PBS Batch ID: 58298 RunNo: 75467 Prep Date: 2/24/2021 Analysis Date: 2/24/2021 SeqNo: 2668177 Units: %Rec SPK value SPK Ref Val %REC %RPD **RPDLimit** Analyte Result PQL LowLimit HighLimit Qual

112

134

70

130

130

Sample ID: LCS-58298 SampType: LCS TestCode: EPA Method 8015M/D: Diesel Range Organics

Client ID: LCSS Batch ID: 58298 RunNo: 75467

Prep Date: 2/24/2021 Analysis Date: 2/24/2021 SeqNo: 2668178 Units: %Rec

Analyte Result PQL SPK value SPK Ref Val %REC LowLimit HighLimit %RPD RPDLimit Qual Surr: DNOP 6.1 5.000 121 70 130

Sample ID: LCS-58274 SampType: LCS TestCode: EPA Method 8015M/D: Diesel Range Organics Client ID: LCSS Batch ID: 58274 RunNo: 75467 Prep Date: 2/23/2021 Analysis Date: 2/24/2021 SeqNo: 2668555 Units: %Rec Analyte Result SPK value SPK Ref Val %REC LowLimit HighLimit %RPD **RPDLimit** Qual

Sample ID: MB-58274 SampType: MBLK TestCode: EPA Method 8015M/D: Diesel Range Organics
Client ID: PBS Batch ID: 58274 RunNo: 75488

Prep Date: 2/23/2021 Analysis Date: 2/24/2021 SeqNo: 2669100 Units: %Rec

5.000

10.00

Analyte Result PQL SPK value SPK Ref Val %REC LowLimit HighLimit %RPD RPDLimit Qual Surr: DNOP 12 10.00 124 70 130

Qualifiers:

- Value exceeds Maximum Contaminant Level
- D Sample Diluted Due to Matrix
- H Holding times for preparation or analysis exceeded
- ND Not Detected at the Reporting Limit
- PQL Practical Quantitative Limit
- S % Recovery outside of range due to dilution or matrix

- B Analyte detected in the associated Method Blank
- E Value above quantitation range
- J Analyte detected below quantitation limits
- P Sample pH Not In Range
- RL Reporting Limit

Page 21 of 23

Hall Environmental Analysis Laboratory, Inc.

WO#: **2102862 26-Feb-21**

Client: Whiptail
Project: Chaco 404 H

Sample ID: LCS-58215 SampType: LCS TestCode: EPA Method 8015D: Gasoline Range

Client ID: LCSS Batch ID: 58215 RunNo: 75442

Prep Date: 2/19/2021 Analysis Date: 2/20/2021 SeqNo: 2665898 Units: mg/Kg

PQL SPK value SPK Ref Val %REC HighLimit %RPD **RPDLimit** Qual Analyte Result LowLimit 0 22 5.0 25.00 88.6 80 120

 Gasoline Range Organics (GRO)
 22
 5.0
 25.00
 0
 88.6
 80
 120

 Surr: BFB
 980
 1000
 97.9
 75.3
 105

Sample ID: MB-58215 SampType: MBLK TestCode: EPA Method 8015D: Gasoline Range

Client ID: PBS Batch ID: 58215 RunNo: 75442

Prep Date: 2/19/2021 Analysis Date: 2/20/2021 SeqNo: 2665899 Units: mg/Kg

Analyte Result PQL SPK value SPK Ref Val %REC LowLimit HighLimit %RPD RPDLimit Qual

Gasoline Range Organics (GRO) ND 5.0

Surr: BFB 920 1000 91.8 75.3 105

Qualifiers:

- Value exceeds Maximum Contaminant Level.
- D Sample Diluted Due to Matrix
- H Holding times for preparation or analysis exceeded
- ND Not Detected at the Reporting Limit
- PQL Practical Quantitative Limit
- S % Recovery outside of range due to dilution or matrix

- B Analyte detected in the associated Method Blank
- E Value above quantitation range
- J Analyte detected below quantitation limits
- P Sample pH Not In Range
- RL Reporting Limit

Page 22 of 23

Hall Environmental Analysis Laboratory, Inc.

WO#: **2102862**

26-Feb-21

Client: Whiptail Project: Chaco 404 H

Sample ID: LCS-58215 Client ID: LCSS	·	Type: LC h ID: 58 2			tCode: EPA Method 8021B: Volatiles tunNo: 75442								
Prep Date: 2/19/2021	Analysis D	Date: 2/ 2	20/2021	S	665932	Units: mg/k	(g						
Analyte	Result	SPK value	SPK Ref Val	%REC	LowLimit	HighLimit	%RPD	RPDLimit	Qual				
Benzene	0.84	0.025	1.000	0	84.1	80	120						
Toluene	0.83	0.050	1.000	0	82.8	80	120						
Ethylbenzene	0.82	0.050	1.000	0	81.9	80	120						
Xylenes, Total	2.5 0.10 3.000		0	81.9	80	120							
Surr: 4-Bromofluorobenzene	4-Bromofluorobenzene 0.85 1.000			84.7	80	120							

Sample ID: MB-58215	SampT	ype: ME	BLK	Test	PA Method	8021B: Volat	iles					
Client ID: PBS	Batch	n ID: 58 2	215	R	RunNo: 7	5442						
Prep Date: 2/19/2021	Analysis D	Analysis Date: 2/20/2021		SeqNo: 2665933			Units: mg/Kg					
Analyte	Result	PQL	SPK value	SPK Ref Val	%REC	LowLimit	HighLimit %RPD		RPDLimit	Qual		
Benzene	ND	0.025										
Toluene	ND	0.050										
Ethylbenzene	ND	0.050										
Xylenes, Total	ND	0.10										
Surr: 4-Bromofluorobenzene	0.86		1.000		85.7	80	120					

Sample ID: 2102862-001ams	SampT	уре: МS	PA Method	8021B: Volat	iles					
Client ID: FS45	Batch	n ID: 58 2	215	F	RunNo: 7	5442				
Prep Date: 2/19/2021	Analysis D	Date: 2/	20/2021	SeqNo: 2665939 U			Units: mg/K	(g		
Analyte	Result	PQL	SPK value	SPK Ref Val	%REC	LowLimit	HighLimit	%RPD	RPDLimit	Qual
Benzene	0.90	0.025	0.9881	0	91.0	76.3	120			
Toluene	0.89	0.049	0.9881	0	90.0	78.5	120			
Ethylbenzene	0.89	0.049	0.9881	0	90.0	78.1	124			
Xylenes, Total	s, Total 2.7 0.099 2.964 0 90.1 79.				79.3	125				
Surr: 4-Bromofluorobenzene	0.86		0.9881		86.6	80	120			

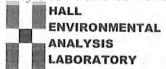
Sample ID: 2102862-001amsd	SampT	SampType: MSD TestCode: EPA Method 8021B: Volatiles												
Client ID: FS45	Batch	n ID: 58 2	215	F	RunNo: 7	5442								
Prep Date: 2/19/2021	Analysis D	ate: 2/ 2	20/2021	8	SeqNo: 20	665940	Units: mg/Kg							
Analyte	Result	PQL	SPK value	SPK Ref Val	%REC	LowLimit	HighLimit	%RPD	RPDLimit	Qual				
Benzene	0.89	0.025	1.000	0	88.9	76.3	120	1.14	20					
Toluene	0.88	0.050	1.000	0	0 88.1 78.5		120	0.870	20					
Ethylbenzene	0.88	0.050	1.000	0 88.0 78.1			124	1.07	20					
Xylenes, Total	2.6	0.10	3.000	0 88.1 79.3			125	1.09	20					
Surr: 4-Bromofluorobenzene	0.86		1.000		86.2	80	120	0	0					

Qualifiers:

- Value exceeds Maximum Contaminant Level.
- D Sample Diluted Due to Matrix
- H Holding times for preparation or analysis exceeded
- ND Not Detected at the Reporting Limit
- PQL Practical Quanitative Limit

- B Analyte detected in the associated Method Blank
- E Value above quantitation range
- J Analyte detected below quantitation limits
- P Sample pH Not In Range
- RL Reporting Limit

Page 23 of 23



Hall Environmental Analysis Laboratory 4901 Hawkins NE Albuquerque, NM 87109

TEL: 505-345-3975 FAX: 505-345-4107 Website: clients.hallenvironmental.com

Sample Log-In Check List

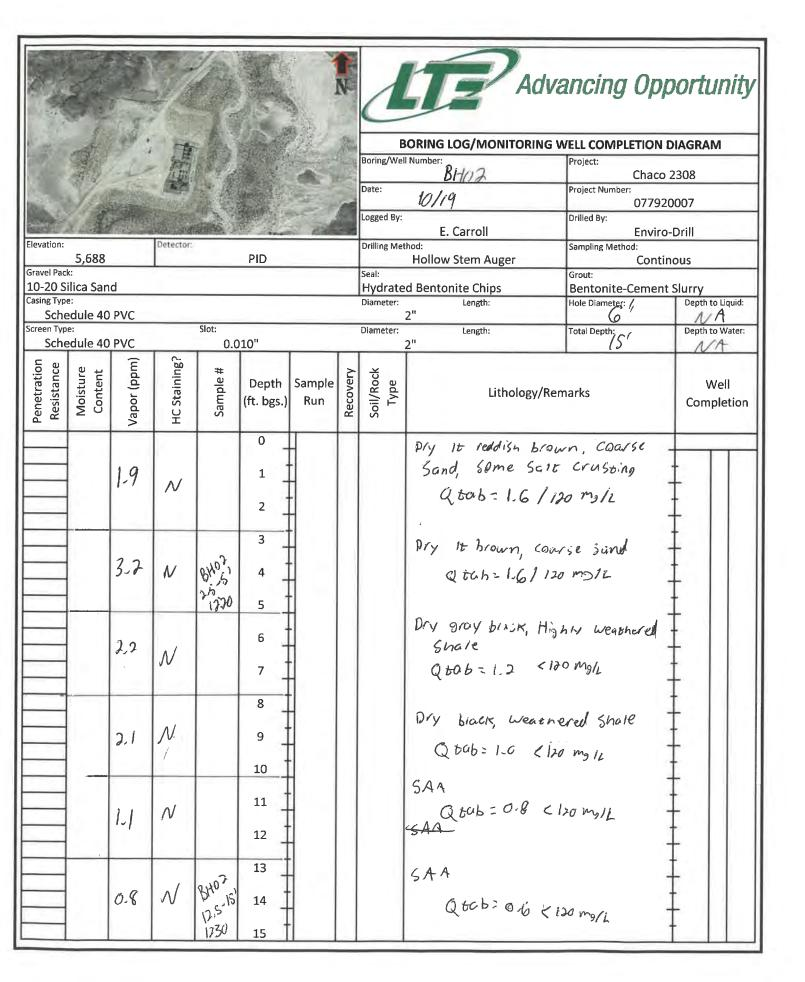
	Enduring Resources	Work Order Num	iber. Zitu	2802			RcptNo: 1
Received By:	Sean Livingston	2/19/2021 8:30:00	АМ		5.		not
Completed By:	Sean Livingston	2/19/2021 9:09:28	АМ		<	/	not
Reviewed By:	ENM	15/19/21			٠,		1700
Chain of Cus	stody						
1. Is Chain of C	ustody complete?		Yes	V	No		Not Present
2. How was the	sample delivered?		Cou	rier			
Log In							
	npt made to cool the sample	es?	Yes	V	No		NA 🗆
4. Were all samp	ples received at a temperat	ure of >0° C to 6.0°C	Yes	V	No		NA 🗆
5. Sample(s) in p	proper container(s)?		Yes	V	No		
6. Sufficient sam	nple volume for indicated te	st(s)?	Yes	V	No		
7. Are samples (except VOA and ONG) prop	perly preserved?	Yes	V	No		
8. Was preserva	tive added to bottles?		Yes		No	V	NA 🗆
9. Received at le	east 1 vial with headspace <	1/4" for AQ VOA?	Yes		No		NA 🗹
10. Were any san	mple containers received br	oken?	Yes		No	V	# of preserved
11. Does paperwo	ork match bottle labels?		Yes	V	No	П	bottles checked for pH:
	ancies on chain of custody)		100		,,,,	_	(<2 or >12 upless noted
	correctly identified on Chain		Yes	V	No		Adjusted?
	t analyses were requested?		Yes	V	No		
	ng times able to be met? ustomer for authorization.)		Yes	V	No		Checked by: DAD 2119/21
pecial Handli	ing (if applicable)						
15. Was client no	tified of all discrepancies w	ith this order?	Yes		No		NA 🗹
Person	Notified:	Date				-	
By Who		Via:	ем	ail 🗌 F	hone [Fax	☐ In Person
Regardi							
Client In	nstructions:						
16. Additional ren	marks:						
17. Cooler Inform		Spel Intent Complete	0. 15	.i	0:		
1	Temp °C Condition 2.0 Good	Seal Intact Seal No	Seal D	ate	Signed	Ву	

Client:	Wh	ptai	1	Standard Project Nam		1000 Verbal 69 2/23/21				A	N	AL	YS	SIS	S L	_	30		TO	AL RY
Mailing	Address	S:		Chaco Project #:	404 H					ławk		IE -	Alb	ouqu	erqu	ie, N	M 87 -4107			
Phone	#:								CI. 30	33-32	- 0-08	_	THE RESERVE	-	_	uest			77	73
email c	r Fax#:			Project Manager:				<u></u>					SO4			-		T	T	T
QA/QC	Package: idard		☐ Level 4 (Full Validation)	Stuart Hydle			's (8021)	O/MRO)	PCB's		8270SIMS		PO4, S(t/Abser				
□ NEL	itation: AC (Type)	□ Othe	ompliance r	On Ice: ☐Yes ☐ No			/-MTBE / TMB's	SRO / DRO	Pesticides/8082	1 504.1)	5	als	CI, F, Br, NO ₃ , NO ₂ , PO ₄ ,		(Semi-VOA)	n (Present/Absent)				
	(.)[-)	T I		Cooler Temp(including CF): 2 0 ±0 = 2.0 (°C)				5D(C	sticic	thoc	831	Met	Ž.	(AC	-imi	Coliform				
Date	Time	Matrix	Sample Name	Cooler Temp(including CF): 2.0 Container Preservative Type and # Type		HEAL No.	BTEX /-	TPH:8015D(GRO	8081 Pe	EDB (Method	PAHs by 8310	RCRA 8 Metals	SIJF, Br	8260 (VOA)	8270 (Se	Total Col				
2-18-21	1434	Soil	F545	1 402 jar	6001	001	X	X					X							
1	1312	- 1	FS 46	1		002	X	X					X					T		
	1314		5W20			003	X	X					X							
	1435		SWZI			004	X	X					X							
	1316		SW Area FS15			005	X	X					X							\top
	1317		SW Area FSILE			000	X	X					X							7
	1318		SW Area FS17			007	X	X					X							
	1339		SW Area FS18			008	X	X					X							
	1340		SW Area FS19			900	X	X					X							
	1341		SW Area FS20			010	×	X					X							
1	1357		SW Area SWID			011	X	X			- 1		X							
V	1358	V	SW Area SWII	4	4	Date Time	×	X					X							
Date: 2 18 21 Date:	1614	Relinquish Card Relinquish	themea:	Received by: Via: Date Time Received by: Via: Date Time Received by: Via: Date Time					s: (C:	sti	IC	rt.	h	ycl ro	Le (au w)5P	LOI	n
418/21	1811	Chr	stin Walle	566	2/19/21 8:30															

Client:		ptai	ustody Record	Stand		Werbal by 2/23	21		66	A	N.	AL	YS	SIS	S L		BOF	RAT		
Mailing A		:		Project #	aco 404	+					ins N	NE - 975	- Alb	ouqu Fax	erqu 505	ue, N -345-	M 871 -4107	09		
Phone #:	- 11 Table 1						ļ.,				Ш	A	-	ysis	Req	uest				
email or l QA/QC Pa Stand	ackage:		☐ Level 4 (Full Validation)	Project M Stu	lanager: M+ Hyd	e	's (8021)	O/MRO)	PCB's		8270SIMS		PO4, SO4			t/Absent)				
Accredita NELA EDD (C	□ Az Co □ Other	ompliance r	Sampler: On Ice: # of Cool	MTBE / TMB	(GRO / DR	sides/8082	od 504.1)	310 or 8270	etals	VO3, NO2,		-VOA)	Coliform (Present/Absent)						
Date T	Γime	Matrix	Sample Name	Cooler To	r Preservative	#EAL No.	BTEX / -MH	TPH:8015D(GRO / DRO / MRO)	8081 Pesticides/8082	EDB (Method 504.1)	PAHs by 8310 or	RCRA 8 Metals	Cl, F, Br, NO ₃ , NO ₂ ,	8260 (VOA)	8270 (Semi-VOA)	Total Colifo				
2-18-21	359	Soil	SW Area SW12	14021	ar (00)	013	X	4					X							
1 1	1430		SW Area SW13	1	1	014	×	X					X						\Box	
	431		SW Area SW14			015	×	1					X							
	432	V	Sw Area SW15	1	4	016	X	X					X							
		D. F.																		
1 18:21	414	Relinquish Relinquish	the mea.	Received by: Via: Date Time About					Remarks: CC, Stuart hydeewsp.com Eric carrollewsp.com											

ENCLOSURE E – SOIL DELINEATION BORING LOGS

occys for		BORING LOG/MONITORING Boring/Well Number: BHO Date: Logged By: E. Carroll Drilling Method: Hollow Stem Auger	Project Number: 077920 Drilled By: Enviro- Sampling Method: Contin	AGRAM 308 007 Drill nous
levation: 5,688	PID	Seal: Hydrated Bentonite Chips	Bentonite-Cement	Depth to Liquid:
Gravel Pack: 10-20 Silica Sand		Diameter: Length:	6 _	Depth to Water:
Casing Type:	lot:	Diameter: Length:	Total Depth: 15	M
Screen Type:	0.010"	2"		Well
Penetration Resistance Moisture Content Vapor (ppm) AA HC Staining?	Depth Sample (ft. bgs.) Run		gy/Remarks	Completion
m 3.5 N m 4.6 N D 3.5 N	9 10 11 12	pry black, co stob= 1.0	316 mg/L ark brown and bio 1my 0/<120 ms/L 1ay, few sand < 120 ms/L slack, weathered a < 120 ms/L	



		4							Adva		
		1	圖					Boring/Wel	Number: 8HO3	Project: Chaco	2308
	1/1						2	Date:	10/19/20	Project Number: 07792	0007
Goothe (m.,				ELEVAN.			1	Logged By:	E. Carroll	Drilled By: Enviro	-Drill
Elevation:	5,688		Detector:		PID			Drilling Met	hod: Hollow Stem Auger	Sampling Method: Contin	nous
	ilica Sand							Seal: Hydrate	d Bentonite Chips	Grout: Bentonite-Cement	Slurry
	edule 40 P	PVC						Diameter:	Length: 2"	Hole Diameter:	Depth to Liquid:
Screen Typ Sche	edule 40 P	PVC		Slot: O.C	10"			Diameter:	Length: 2"	Total Depth:	Depth to Water:
Penetration Resistance	Moisture Content	Vapor (ppm)	HC Staining?	Sample #	Depth (ft. bgs.)	Sample Run	Recovery	Soil/Rock Type	Lithology/Rei	marks	Well Completion
		1,0	N		0 _ 1 _ 2				Dry It brown, coars	e Sond, few silb < 120 mg/2	
		1,7	N	BH03 2.5-3 1310	3 4 5				Gtab= 0.6 < Highly weathered S		
		D. 8	N		6 _				Black Weathered s Qtab = 0.4 x 1:	hale 20 mg/L	<u> </u>
		0.7	N		9				SAA Q tob = 0.4 <	120 .	
		.0	N		11				SAA Qtab= 0-4 <	120	
	() · 8	N	BH13 ロニー 15:35	13 14 15				5AA 2 = 36 = 0- 8 < 1	120 -	

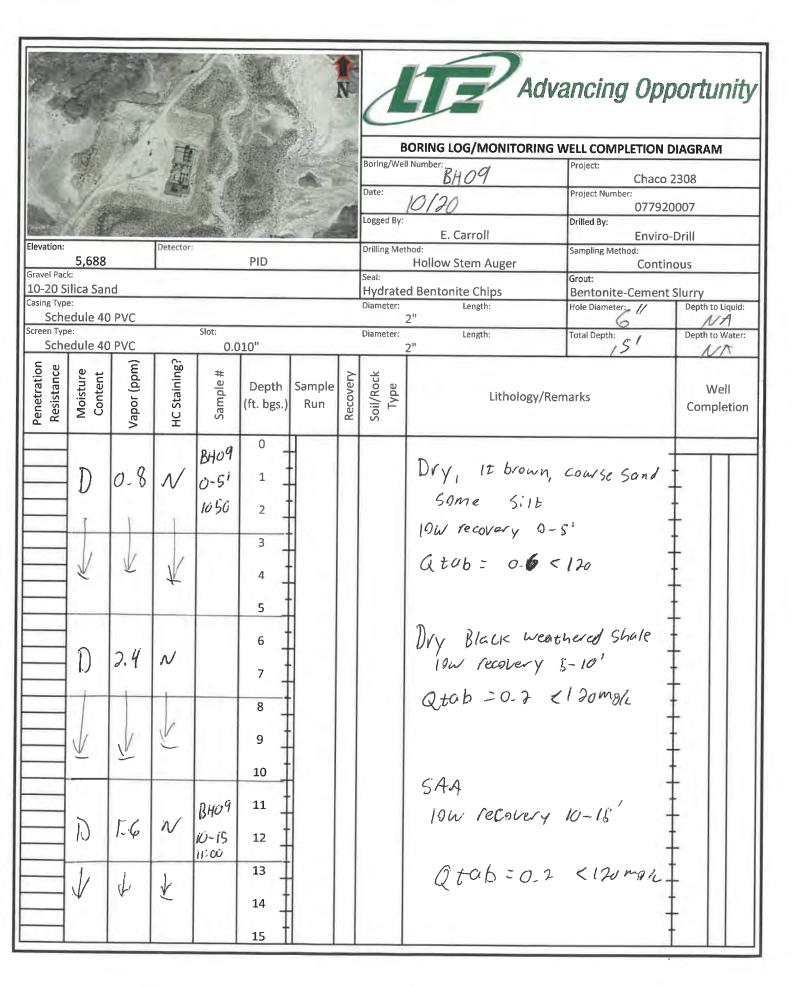
							N	1	Adv. BORING LOG/MONITORING		
7		10	- 200					Boring/W	ell Number: BHO4	Project: Chaco	2308
4	100		- 100					Date:	10/19	Project Number: 07792	
taging the								Logged B	E. Carroll	Drilled By:	
Elevation:	5,688		Detector		PID			Drilling M		Sampling Method:	
Gravel Pack			_		110			Seal:		Grout:	
Casing Type	e:)\/C						Diameter		Bentonite-Cement	Depth to Liquid:
Screen Type				Slot:				Diameter:		Total Depth:	Depth to Water:
	dule 40 P		C)10"		7		2"	Total Depth:	NA
Penetration Resistance	Moisture Content	Vapor (ppm)	HC Staining?	Sample #	Depth (ft. bgs.)	Sample Run	Recovery	Soil/Rock Type	Lithology/Rei	marks	Well Completion
		1.3	N		1 2				Dry, It brown, coar Silt (1 tab = 1.0	se Sand, few <170 mg/2	
	1	1.6	N		3 _ 4 _ 5				Pry 1t brown, Sand, Qtab= 1.0 <	Some 5:16	
	S	1.5	N.		6				SAA abob = 1.0 < 120	7 mg/L	
	4	0,0	N	BH04 7-5-17 134 0	9				SAA weathered &	o mgil	
	C),9	N		11 12				Black Weathers		
	C),9	V	BH04) 12-5-13 1350	13 14 15				5AA 2tah = 1.0 <1	20 Mg/2	

						No.	2	Adv	ancing Op	
		一块					Boring/We	ll Number:	Project:	DIAGRAIVI
	- 155		E. M		4		Date:	BH05	Project Number:	2308
	9			and the		C.	I I D	10/19/20	07792	20007
				3	16		Logged By:	E. Carroll	Drilled By:	o-Drill
Elevation: 5,68	38	Detector	4	PID			Drilling Me	thod: Hollow Stem Auger	Sampling Method:	
Gravel Pack: 10-20 Silica S							Seal:		Grout:	
Casing Type:							Diameter:	d Bentonite Chips	Bentonite-Cemen	t Slurry Depth to Liquid:
Schedule Screen Type:	40 PVC		Slot:				Diameter:	2" Length:	6'	NA
Schedule	40 PVC	_		010"		_		2"	Total Depth:	Depth to Water:
Penetration Resistance Moisture	Content Vapor (ppm)	HC Staining?	Sample #	Depth (ft. bgs.)	Sample Run	Recovery	Soil/Rock Type	Lithology/Rei	marks	Well Completion
	4.0	N		1 2				Dry, it brown san Qtab=0.4 <		
	5_1	N	BH05 2.5-5 1420	3 4 5				SAA Qtab: 0.6	: 126	‡
	1.8	N		6 7				Dry, gray sand, so Gtab: 0.0		
	1.6	N		9				G tob = 00		‡
	1-8	N		11 12				SAA Q tab: 0.0 <	120	
	1,3	N	BHV5 175-15 1426	13 14 15				SAA Qtab=0.g <	íð:	

Elevation: Gravel Pact 10-20 S	ilica Sar	nd	Detector		PID		N	Date: Logged B Drilling M Seal:	Vell Number: P V / 19 / V: Elethod: Hollow	LOG/MONITO		VELL COMPLETION Project: Chaco Project Number: 0779 Drilled By: Envir Sampling Method: Cont Grout: Bentonite-Cemer	o 2308 20007 o-Drill inous
Sche Screen Typ	edule 40	PVC		Slot:				Diameter	2"	Length:		Hole Diameter: //	Depth to Liquid:
Sche	dule 40	PVC)10"			Diameter	2"	cengui.		15'	NA-
Penetration Resistance	Moisture Content	Vapor (ppm)	HC Staining?	Sample #	Depth (ft. bgs.)	Sample Run	Recovery	Soil/Rock Type		Litholo	ogy/Rem	arks	Well Completion
	Ŋ	1.3	N		1 - 2				2116	It brown tab= 0.6		120 mg/2	
	D	33.4	W	8400 2.5-5 1500	3 4 5				SA Qto	A ab = 0.6	₹:13	<i>90</i>	
	D	12.8	N		6 7				Dark	t brown s	iandy,	Some Silt	+
	D	6.7	V		9 10				SAA Qt	ob= 0.4	< 12	o	‡
	D	3_1	N		11 '				Blace Qt	ck weat tab = 0.1	there 4<12	d snau	
	D	1.7	N	BH06 12,5,15 1510	13 14 15				SAA	ip = 0.7	< /	20	†

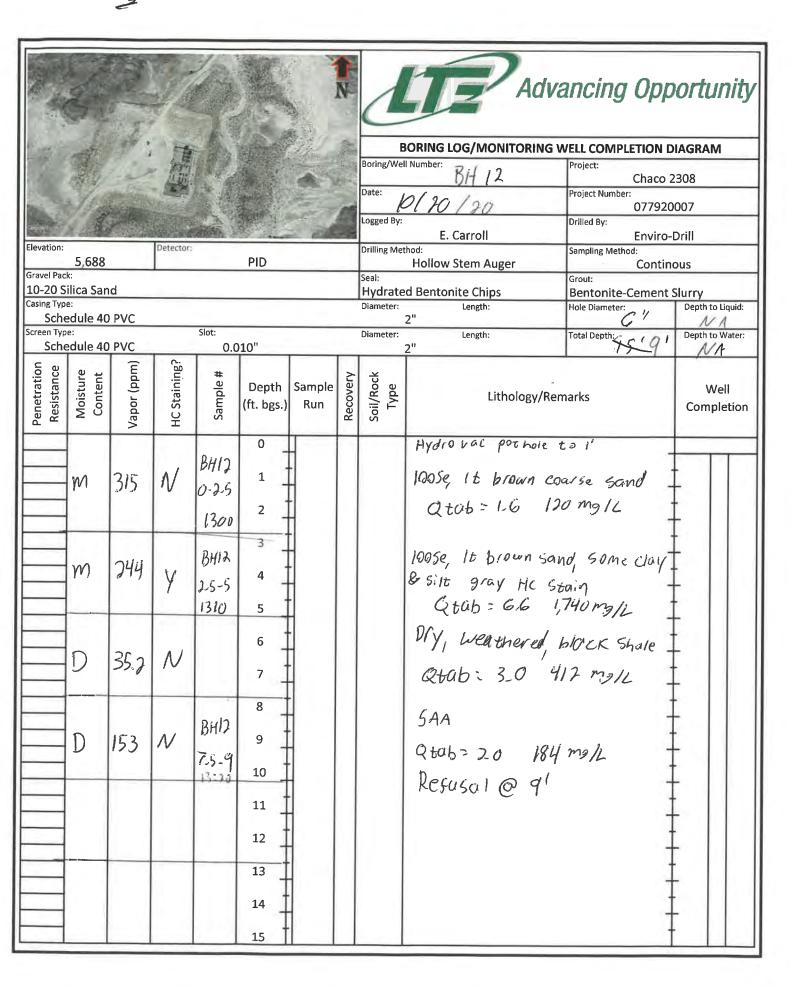
						Ì		1	Adv	ancing Opp	oortunity
20	-		1				1		BORING LOG/MONITORING	WELL COMPLETION D	DIAGRAM
1		Le						Boring/We	Il Number: BHO 7	Project: Chaco	2308
	Yes						-	Date:	10/19/20	Project Number: 077920	0007
								Logged By	E. Carroll	Drilled By: Enviro-	-Drill
Elevation:	F C00		Detector:	Table 2015. Vol	PID	- Louis		Drilling Me	thod:	Sampling Method:	
Gravel Pack					PID			Seal:	Hollow Stem Auger	Grout:	
10-20 Si Casing Type		d						Hydrate Diameter:	ed Bentonite Chips Length:	Bentonite-Cement Hole Diameter:	Slurry Depth to Liquid:
Sche	dule 40	PVC		Slot:				Diameter:	2" Length:	6	N/ Depth to Water:
	dule 40			0.0	10"			T T	2"	Total Depth:	NA
Penetration Resistance	Moisture Content	Vapor (ppm)	HC Staining?	Sample #	Depth (ft. bgs.)	Sample Run	Recovery	Soil/Rock Type	Lithology/Re	emarks	Well Completion
	D	1.2	N	ВНОТ	0 _ 1 _ 2 _ 3 _				Dry, It brown, sa Silt Qtab = 2.8 maist Dry, brown Sar	1364 moll	
		5.1	• •	2-5-5 09:40	5				Q tab: 4.2 Biack Weather		
	D	3.6	N		7 -				Q tab : 2.4/		‡
	70	3.2	N		9 _				SAA Qbab=0.8	(120	
	N	o R	ecov	ery	11 12	-			NO Recovery		
	D	2.8	N	BH07 2.5-15 ¹ <i>0</i> 2:01	13 14 15	a _j	,		Black Wenthered		-

								4	Adva	Ancing Opp	
#/		7.23						Boring/We		Project:	
	100	100		A 4		0.00		Date:	10/20	Project Number:	
		性解	7.7				4	Logged By:	10170	077920 Drilled By:	0007
Elevation:	al Arith	Shar last	Detector			2		Drilling Met	E. Carroll	Enviro- Sampling Method:	Drill
Gravel Paci	5,688 k:				PID			Seal:	Hollow Stem Auger	Contin	ous
10-20 S	ilica Sar	nd						Hydrate	ed Bentonite Chips	Grout: Bentonite-Cement	Slurry
	edule 40) PVC						Diameter:	Length: 2"	Hole Diameter:	Depth to Liquid:
Screen Typ	e: edule 40) PVC		Slot:)10"			Diameter:	Length: 2"	Total Depth:	Depth to Water:
Penetration Resistance	Moisture Content	Vapor (ppm)	HC Staining?	Sample #	Depth (ft. bgs.)	Sample Run	Recovery		Lithology/Ren		Well Completion
	D	1.8	N	BH08 6-2-5 10:10	1 2				Dry It brown Sano Q tab: O.C	/ Some Silb - < 120 mg/L	
	D	1.6	N		3 4 5				SAA Qtab= 0,4 Z		
	D	5-3	N		6 7				Black weathered Qtab=0,4 <	-	-
	D	2,1	N		9				Black weathered Qtab = 0.4 (1)	-	
	D	1.8	N		11 12				SAA Qtab = 0.7 <17	30	
	D	1.3		BH04 12-5-15 10:20	13 14 15				SAA Qtab: 0.7 <12	00	



	3					Y		1		ancing Op _l	
	and the		加					Boring/Wel	ORING LOG/MONITORING \	_	DIAGRAM
		1					夏	Boring/ Wei	BH 10	Project: Chaco	2308
at .	100		Manual Control		400			Date:	10/20	Project Number: 07792	0007
Gongle fair				A			S	Logged By:		Drilled By:	
Elevation:	8004	24.00	Detector	MINERS A	A Company	C 688		Drilling Met	E. Carroll	Enviro Sampling Method:	-Drill
Gravel Pac	5,688				PID				Hollow Stem Auger	Conti	nous
10-20 S	ilica Sar	nd						Seal: Hydrate	d Bentonite Chips	Grout: Bentonite-Cement	Slurry
Casing Type	e: edule 40) PVC						Diameter:	Length: 2"	Hole Diameter:	Depth to Liquid:
Screen Typ	e:			Slot:				Diameter:	Length;	Total Depth:	Depth to Water:
	edule 40		0-1	0.0	10"				2"	/5	NA
Penetration Resistance	Moisture Content	Vapor (ppm)	HC Staining?	Sample #	Depth (ft. bgs.)		Recovery	Soil/Rock Type	Lithology/Rer	marks	Well Completion
	M	8.7	N	B410 0-25 1130	0 1 2				Dry It brown Sand Qtob = 2.4		
	M	7.8	N		3 4 5				Dry highly wents Qtab = 2,2		
	m	5.9	N		6 7				Q tub = 1.4	-	
	M	5.6	N		9				SAA Qtab: 0.8 <1 SAA	20 mg/L	- -
	D	4,2	N		11 12				Qtab = 0.8 <	120 mg/1	
	p	3.6	N	BH10 12.5-15 11:45	13 14 15				SAA Qtab = 0.4	< 120 mg/L -	-

							N-	4		CANCING OP	
		7.3				1		Boring/We	BORING LOG/MONITORING II Number: BH //	Project: Chaco	
Sec.	100		- Carlo				701	Date:	10/20/20	Project Number: 07792	
				3186				Logged By:		Drilled By:	
Elevation:	5,688		Detector	and an inches	PID	- form		Drilling Me		Sampling Method:	
Gravel Pac	:k:				PIU			Seal:	Hollow Stem Auger	Grout:	nous
10-20 S Casing Typ	e:							Diameter:	ed Bentonite Chips Length:	Bentonite-Cement	Slurry Depth to Liquid:
Sche Screen Typ	edule 40 pe:	D PVC		Slot:				Diameter:	2" Length:	6	N/t Depth to Water:
	edule 40 I		Ι	0.0	10"				2"	Total Depth: 15	1/A
Penetration Resistance	Moisture Content	Vapor (ppm)	HC Staining?	Sample #	Depth (ft. bgs.)	Sample Run	Recovery	Soil/Rock Type	Lithology/Re	emarks	Well Completion
	m	114.3	N/ @ Surjou	BH11 0-2-5' 12:00	0 _ 1 _ 2				moist, brown, sa Silt, Shale at Qtab: 4.0		
	m	42-8 114,3	N		3 _ 4 _ 5				Black, moist, high Shale Qtob: 1,0 < 1	ly weathered	
	D	39,7	N		6 _				Block, weathere		
	D	373	N		9				GAA (1 tab = 0.6 <	130 mg/L .	‡
	D	19.5	N		11 12				SAA Qtab = 0.4 < 1	ldomg/L	
	P	12.3	N	BHII 125-15 12:15	13 14 15				SAA Qtob= 0.4 <1	20 mg/L -	



						Ì	13	1		ancing Opp	
	1		准						ORING LOG/MONITORING		DIAGRAM
		-				1		Boring/Wel	BH13	Project: Chaco	2308
	Vest	Name of the last o	- (44)					Date:	V/28	Project Number:	0007
		TO NOT				7/		Logged By:	0100	Drilled By:	0007
Elevation:	4.		Detector:			200		D. 1111 B.4	E. Carroll	Enviro	-Drill
	5,688		Detector.		PID			Drilling Met	Hollow Stem Auger	Sampling Method: Contir	nous
Gravel Paci 10-20 S		d						Seal: Hydrate	d Bentonite Chips	Grout: Bentonite-Cement	Slurry
Casing Type	e:							Diameter:	Length:	Hole Diameter:	Depth to Liquid:
Sche Screen Typ	edule 40 e:	PVC		Slot:			_	Diameter:	2" Length:	T-t-1 D-ref-	Depth to Water:
Sche	dule 40	PVC		0.0	10"				2"	Total Depth:	1/A
Penetration Resistance	Moisture Content	Vapor (ppm)	HC Staining?	Sample #	Depth (ft. bgs.)	Sample Run	Recovery	Soil/Rock Type	Lithology/Rei	marks	Well Completion
	D	2.3	1/		0				Dry It brown Sc	and, some sift	1
					1	-			Dry, It brown So Q tab = 0:6		+
		A 1			1	1			Q tab = 0:6	Claumale	†
					2	4				G	Į
	D	1.8	N		3	1			SAA	la la	‡
	リリ	100			4	1				1120 m 1	<u>†</u>
					5				SAA Qtab=0.6	~ 190 mg/C	<u> </u>
					6						Ŧ
					7				Dasus a c	,	Ŧ
					8				Refusal @ G		Ŧ
					9						Ŧ
					10						Ŧ
					11					12	1
					12						<u> </u>
					13						<u> </u>
					14					l.	<u> </u>
					15						+

ENCLOSURE F – SITE DELINEATION SOIL ANALYTICAL LABORATORY REPORTS



Hall Environmental Analysis Laboratory 4901 Hawkins NE Albuquerque, NM 87109 TEL: 505-345-3975 FAX: 505-345-4107 Website: clients.hallenvironmental.com

September 09, 2020

Stuart Hyde

LTE

848 East 2nd Avenue

Durango, CO 81301

TEL: (970) 946-1093

FAX:

RE: Chaco 2308 03L 405H OrderNo.: 2009004

Dear Stuart Hyde:

Hall Environmental Analysis Laboratory received 36 sample(s) on 9/1/2020 for the analyses presented in the following report.

These were analyzed according to EPA procedures or equivalent. To access our accredited tests please go to www.hallenvironmental.com or the state specific web sites. In order to properly interpret your results, it is imperative that you review this report in its entirety. See the sample checklist and/or the Chain of Custody for information regarding the sample receipt temperature and preservation. Data qualifiers or a narrative will be provided if the sample analysis or analytical quality control parameters require a flag. When necessary, data qualifiers are provided on both the sample analysis report and the QC summary report, both sections should be reviewed. All samples are reported, as received, unless otherwise indicated. Lab measurement of analytes considered field parameters that require analysis within 15 minutes of sampling such as pH and residual chlorine are qualified as being analyzed outside of the recommended holding time.

Please don't hesitate to contact HEAL for any additional information or clarifications.

ADHS Cert #AZ0682 -- NMED-DWB Cert #NM9425 -- NMED-Micro Cert #NM0901

Sincerely,

Andy Freeman

Laboratory Manager

anded

4901 Hawkins NE

Albuquerque, NM 87109

Date Reported: 9/9/2020

Hall Environmental Analysis Laboratory, Inc.

CLIENT: LTE Client Sample ID: Wash FS01

Project: Chaco 2308 03L 405H **Collection Date:** 8/31/2020 10:00:00 AM

Lab ID: 2009004-001 **Matrix:** MEOH (SOIL) **Received Date:** 9/1/2020 8:00:00 AM

Analyses	Result	RL Qu	al Units	DF	Date Analyzed
EPA METHOD 8015M/D: DIESEL RANGE ORG	GANICS				Analyst: BRM
Diesel Range Organics (DRO)	ND	9.0	mg/Kg	1	9/1/2020 4:58:56 PM
Motor Oil Range Organics (MRO)	ND	45	mg/Kg	1	9/1/2020 4:58:56 PM
Surr: DNOP	89.7	30.4-154	%Rec	1	9/1/2020 4:58:56 PM
EPA METHOD 8015D: GASOLINE RANGE					Analyst: NSB
Gasoline Range Organics (GRO)	ND	4.5	mg/Kg	1	9/1/2020 10:49:17 AM
Surr: BFB	96.6	75.3-105	%Rec	1	9/1/2020 10:49:17 AM
EPA METHOD 8021B: VOLATILES					Analyst: NSB
Benzene	ND	0.022	mg/Kg	1	9/1/2020 10:49:17 AM
Toluene	ND	0.045	mg/Kg	1	9/1/2020 10:49:17 AM
Ethylbenzene	ND	0.045	mg/Kg	1	9/1/2020 10:49:17 AM
Xylenes, Total	ND	0.090	mg/Kg	1	9/1/2020 10:49:17 AM
Surr: 4-Bromofluorobenzene	99.3	80-120	%Rec	1	9/1/2020 10:49:17 AM
EPA METHOD 300.0: ANIONS					Analyst: CJS
Chloride	ND	60	mg/Kg	20	9/1/2020 6:53:10 PM

Refer to the QC Summary report and sample login checklist for flagged QC data and preservation information.

Qualifiers:

- Value exceeds Maximum Contaminant Level.
- D Sample Diluted Due to Matrix
- H Holding times for preparation or analysis exceeded
- ND Not Detected at the Reporting Limit
- PQL Practical Quanitative Limit
- S % Recovery outside of range due to dilution or matrix

- B Analyte detected in the associated Method Blank
- E Value above quantitation range
- J Analyte detected below quantitation limits
- P Sample pH Not In Range
- RL Reporting Limit

Page 1 of 44

Date Reported: 9/9/2020

Hall Environmental Analysis Laboratory, Inc.

CLIENT: LTE Client Sample ID: Wash FS02

 Project:
 Chaco 2308 03L 405H
 Collection Date: 8/31/2020 10:05:00 AM

 Lab ID:
 2009004-002
 Matrix: MEOH (SOIL)
 Received Date: 9/1/2020 8:00:00 AM

Result **RL Qual Units** DF **Date Analyzed** Analyses **EPA METHOD 8015M/D: DIESEL RANGE ORGANICS** Analyst: BRM Diesel Range Organics (DRO) ND 9.3 mg/Kg 1 9/1/2020 6:11:44 PM Motor Oil Range Organics (MRO) ND 47 mg/Kg 1 9/1/2020 6:11:44 PM Surr: DNOP 100 30.4-154 %Rec 1 9/1/2020 6:11:44 PM **EPA METHOD 8015D: GASOLINE RANGE** Analyst: NSB Gasoline Range Organics (GRO) ND 9/1/2020 11:59:49 AM 4.2 mg/Kg 1 Surr: BFB 98.0 75.3-105 %Rec 1 9/1/2020 11:59:49 AM **EPA METHOD 8021B: VOLATILES** Analyst: NSB Benzene ND 0.021 mg/Kg 9/1/2020 11:59:49 AM 1 Toluene ND 0.042 mg/Kg 1 9/1/2020 11:59:49 AM Ethylbenzene ND 0.042 mg/Kg 1 9/1/2020 11:59:49 AM Xylenes, Total ND 0.084 mg/Kg 1 9/1/2020 11:59:49 AM Surr: 4-Bromofluorobenzene 102 80-120 %Rec 1 9/1/2020 11:59:49 AM Analyst: CJS **EPA METHOD 300.0: ANIONS** Chloride ND 59 9/1/2020 7:55:13 PM ma/Ka 20

Refer to the QC Summary report and sample login checklist for flagged QC data and preservation information.

Qualifiers:

- Value exceeds Maximum Contaminant Level.
- D Sample Diluted Due to Matrix
- H Holding times for preparation or analysis exceeded
- ND Not Detected at the Reporting Limit
- PQL Practical Quanitative Limit
- S % Recovery outside of range due to dilution or matrix

- B Analyte detected in the associated Method Blank
- E Value above quantitation range
- J Analyte detected below quantitation limits
- P Sample pH Not In Range
- RL Reporting Limit

Page 2 of 44

Date Reported: 9/9/2020

Hall Environmental Analysis Laboratory, Inc.

CLIENT: LTE Client Sample ID: Wash FS03

Project: Chaco 2308 03L 405H **Collection Date:** 8/31/2020 10:08:00 AM

Lab ID: 2009004-003 **Matrix:** MEOH (SOIL) **Received Date:** 9/1/2020 8:00:00 AM

Analyses	Result	RL Qu	al Units	DF	Date Analyzed
EPA METHOD 8015M/D: DIESEL RANGE ORG	GANICS				Analyst: BRM
Diesel Range Organics (DRO)	ND	9.9	mg/Kg	1	9/1/2020 6:36:17 PM
Motor Oil Range Organics (MRO)	ND	49	mg/Kg	1	9/1/2020 6:36:17 PM
Surr: DNOP	93.4	30.4-154	%Rec	1	9/1/2020 6:36:17 PM
EPA METHOD 8015D: GASOLINE RANGE					Analyst: NSB
Gasoline Range Organics (GRO)	ND	5.1	mg/Kg	1	9/1/2020 12:23:28 PM
Surr: BFB	98.9	75.3-105	%Rec	1	9/1/2020 12:23:28 PM
EPA METHOD 8021B: VOLATILES					Analyst: NSB
Benzene	ND	0.025	mg/Kg	1	9/1/2020 12:23:28 PM
Toluene	ND	0.051	mg/Kg	1	9/1/2020 12:23:28 PM
Ethylbenzene	ND	0.051	mg/Kg	1	9/1/2020 12:23:28 PM
Xylenes, Total	ND	0.10	mg/Kg	1	9/1/2020 12:23:28 PM
Surr: 4-Bromofluorobenzene	102	80-120	%Rec	1	9/1/2020 12:23:28 PM
EPA METHOD 300.0: ANIONS					Analyst: CJS
Chloride	ND	59	mg/Kg	20	9/1/2020 8:07:37 PM

Refer to the QC Summary report and sample login checklist for flagged QC data and preservation information.

Qualifiers:

- Value exceeds Maximum Contaminant Level.
- D Sample Diluted Due to Matrix
- H Holding times for preparation or analysis exceeded
- ND Not Detected at the Reporting Limit
- PQL Practical Quanitative Limit
- S % Recovery outside of range due to dilution or matrix

- B Analyte detected in the associated Method Blank
- E Value above quantitation range
- J Analyte detected below quantitation limits
- P Sample pH Not In Range
- RL Reporting Limit

Page 3 of 44

Date Reported: 9/9/2020

Hall Environmental Analysis Laboratory, Inc.

CLIENT: LTE Client Sample ID: Wash FS04

 Project:
 Chaco 2308 03L 405H
 Collection Date: 8/31/2020 10:10:00 AM

 Lab ID:
 2009004-004
 Matrix: MEOH (SOIL)
 Received Date: 9/1/2020 8:00:00 AM

Result **RL Qual Units** DF **Date Analyzed** Analyses **EPA METHOD 8015M/D: DIESEL RANGE ORGANICS** Analyst: BRM Diesel Range Organics (DRO) ND 9.6 mg/Kg 1 9/1/2020 7:00:39 PM Motor Oil Range Organics (MRO) ND 48 mg/Kg 1 9/1/2020 7:00:39 PM Surr: DNOP 94.7 30.4-154 %Rec 1 9/1/2020 7:00:39 PM **EPA METHOD 8015D: GASOLINE RANGE** Analyst: NSB Gasoline Range Organics (GRO) ND 9/1/2020 12:47:02 PM 5.1 mg/Kg 1 Surr: BFB 97.9 75.3-105 %Rec 1 9/1/2020 12:47:02 PM **EPA METHOD 8021B: VOLATILES** Analyst: NSB Benzene ND 0.026 mg/Kg 9/1/2020 12:47:02 PM 1 Toluene ND 0.051 mg/Kg 1 9/1/2020 12:47:02 PM Ethylbenzene ND 0.051 mg/Kg 1 9/1/2020 12:47:02 PM Xylenes, Total ND 0.10 mg/Kg 1 9/1/2020 12:47:02 PM Surr: 4-Bromofluorobenzene 101 80-120 %Rec 1 9/1/2020 12:47:02 PM Analyst: CJS **EPA METHOD 300.0: ANIONS** Chloride ND 60 9/1/2020 8:20:02 PM ma/Ka 20

Refer to the QC Summary report and sample login checklist for flagged QC data and preservation information.

Qualifiers:

- Value exceeds Maximum Contaminant Level.
- D Sample Diluted Due to Matrix
- H Holding times for preparation or analysis exceeded
- ND Not Detected at the Reporting Limit
- PQL Practical Quanitative Limit
- S % Recovery outside of range due to dilution or matrix

- B Analyte detected in the associated Method Blank
- E Value above quantitation range
- J Analyte detected below quantitation limits
- P Sample pH Not In Range
- RL Reporting Limit

Page 4 of 44

Date Reported: 9/9/2020

Hall Environmental Analysis Laboratory, Inc.

CLIENT: LTE Client Sample ID: Wash FS05

 Project:
 Chaco 2308 03L 405H
 Collection Date: 8/31/2020 10:15:00 AM

 Lab ID:
 2009004-005
 Matrix: MEOH (SOIL)
 Received Date: 9/1/2020 8:00:00 AM

Analyses	Result	RL Qu	al Units	DF	Date Analyzed
EPA METHOD 8015M/D: DIESEL RANGE OF	RGANICS				Analyst: BRM
Diesel Range Organics (DRO)	ND	9.4	mg/Kg	1	9/1/2020 7:25:08 PM
Motor Oil Range Organics (MRO)	ND	47	mg/Kg	1	9/1/2020 7:25:08 PM
Surr: DNOP	96.1	30.4-154	%Rec	1	9/1/2020 7:25:08 PM
EPA METHOD 8015D: GASOLINE RANGE					Analyst: NSB
Gasoline Range Organics (GRO)	ND	5.4	mg/Kg	1	9/1/2020 1:10:36 PM
Surr: BFB	96.5	75.3-105	%Rec	1	9/1/2020 1:10:36 PM
EPA METHOD 8021B: VOLATILES					Analyst: NSB
Benzene	ND	0.027	mg/Kg	1	9/1/2020 1:10:36 PM
Toluene	ND	0.054	mg/Kg	1	9/1/2020 1:10:36 PM
Ethylbenzene	ND	0.054	mg/Kg	1	9/1/2020 1:10:36 PM
Xylenes, Total	ND	0.11	mg/Kg	1	9/1/2020 1:10:36 PM
Surr: 4-Bromofluorobenzene	100	80-120	%Rec	1	9/1/2020 1:10:36 PM
EPA METHOD 300.0: ANIONS					Analyst: CJS
Chloride	ND	59	mg/Kg	20	9/1/2020 8:32:27 PM

Refer to the QC Summary report and sample login checklist for flagged QC data and preservation information.

Qualifiers:

- Value exceeds Maximum Contaminant Level.
- D Sample Diluted Due to Matrix
- H Holding times for preparation or analysis exceeded
- ND Not Detected at the Reporting Limit
- PQL Practical Quanitative Limit
- S % Recovery outside of range due to dilution or matrix

- B Analyte detected in the associated Method Blank
- E Value above quantitation range
- J Analyte detected below quantitation limits
- P Sample pH Not In Range
- RL Reporting Limit

Page 5 of 44

Date Reported: 9/9/2020

Hall Environmental Analysis Laboratory, Inc.

CLIENT: LTE Client Sample ID: Wash FS06

 Project:
 Chaco 2308 03L 405H
 Collection Date: 8/31/2020 10:19:00 AM

 Lab ID:
 2009004-006
 Matrix: MEOH (SOIL)
 Received Date: 9/1/2020 8:00:00 AM

Analyses	Result	RL Qu	al Units	DF	Date Analyzed
EPA METHOD 8015M/D: DIESEL RANGE OR	GANICS				Analyst: BRM
Diesel Range Organics (DRO)	ND	9.0	mg/Kg	1	9/1/2020 7:49:26 PM
Motor Oil Range Organics (MRO)	ND	45	mg/Kg	1	9/1/2020 7:49:26 PM
Surr: DNOP	90.9	30.4-154	%Rec	1	9/1/2020 7:49:26 PM
EPA METHOD 8015D: GASOLINE RANGE					Analyst: NSB
Gasoline Range Organics (GRO)	ND	3.7	mg/Kg	1	9/1/2020 1:34:07 PM
Surr: BFB	94.8	75.3-105	%Rec	1	9/1/2020 1:34:07 PM
EPA METHOD 8021B: VOLATILES					Analyst: NSB
Benzene	ND	0.019	mg/Kg	1	9/1/2020 1:34:07 PM
Toluene	ND	0.037	mg/Kg	1	9/1/2020 1:34:07 PM
Ethylbenzene	ND	0.037	mg/Kg	1	9/1/2020 1:34:07 PM
Xylenes, Total	ND	0.074	mg/Kg	1	9/1/2020 1:34:07 PM
Surr: 4-Bromofluorobenzene	98.3	80-120	%Rec	1	9/1/2020 1:34:07 PM
EPA METHOD 300.0: ANIONS					Analyst: CJS
Chloride	ND	60	mg/Kg	20	9/1/2020 8:44:51 PM

Refer to the QC Summary report and sample login checklist for flagged QC data and preservation information.

Qualifiers:

- Value exceeds Maximum Contaminant Level.
- D Sample Diluted Due to Matrix
- H Holding times for preparation or analysis exceeded
- ND Not Detected at the Reporting Limit
- PQL Practical Quanitative Limit
- S % Recovery outside of range due to dilution or matrix

- B Analyte detected in the associated Method Blank
- E Value above quantitation range
- J Analyte detected below quantitation limits
- P Sample pH Not In Range
- RL Reporting Limit

Page 6 of 44

Date Reported: 9/9/2020

Hall Environmental Analysis Laboratory, Inc.

CLIENT: LTE Client Sample ID: Wash FS07

 Project:
 Chaco 2308 03L 405H
 Collection Date: 8/31/2020 10:21:00 AM

 Lab ID:
 2009004-007
 Matrix: MEOH (SOIL)
 Received Date: 9/1/2020 8:00:00 AM

Result **RL Qual Units** DF **Date Analyzed** Analyses **EPA METHOD 8015M/D: DIESEL RANGE ORGANICS** Analyst: BRM Diesel Range Organics (DRO) ND 9.7 mg/Kg 1 9/1/2020 8:13:53 PM Motor Oil Range Organics (MRO) ND 49 mg/Kg 1 9/1/2020 8:13:53 PM Surr: DNOP 90.0 30.4-154 %Rec 1 9/1/2020 8:13:53 PM **EPA METHOD 8015D: GASOLINE RANGE** Analyst: NSB Gasoline Range Organics (GRO) ND 9/1/2020 1:57:37 PM 4.2 mg/Kg 1 Surr: BFB 97.9 75.3-105 %Rec 1 9/1/2020 1:57:37 PM **EPA METHOD 8021B: VOLATILES** Analyst: NSB Benzene ND 0.021 mg/Kg 9/1/2020 1:57:37 PM 1 Toluene ND 0.042 mg/Kg 1 9/1/2020 1:57:37 PM Ethylbenzene ND 0.042 mg/Kg 1 9/1/2020 1:57:37 PM Xylenes, Total ND 0.085 mg/Kg 1 9/1/2020 1:57:37 PM Surr: 4-Bromofluorobenzene 101 80-120 %Rec 1 9/1/2020 1:57:37 PM **EPA METHOD 300.0: ANIONS** Analyst: CJS Chloride ND 60 9/1/2020 8:57:16 PM ma/Ka 20

Refer to the QC Summary report and sample login checklist for flagged QC data and preservation information.

Qualifiers:

- Value exceeds Maximum Contaminant Level.
- D Sample Diluted Due to Matrix
- H Holding times for preparation or analysis exceeded
- ND Not Detected at the Reporting Limit
- PQL Practical Quanitative Limit
- S % Recovery outside of range due to dilution or matrix

- B Analyte detected in the associated Method Blank
- E Value above quantitation range
- J Analyte detected below quantitation limits
- P Sample pH Not In Range
- RL Reporting Limit

Page 7 of 44

Date Reported: 9/9/2020

Hall Environmental Analysis Laboratory, Inc.

CLIENT: LTE Client Sample ID: Wash FS08

 Project:
 Chaco 2308 03L 405H
 Collection Date: 8/31/2020 10:25:00 AM

 Lab ID:
 2009004-008
 Matrix: MEOH (SOIL)
 Received Date: 9/1/2020 8:00:00 AM

Analyses	Result	RL Qu	al Units	DF	Date Analyzed
EPA METHOD 8015M/D: DIESEL RANGE ORG	GANICS				Analyst: BRM
Diesel Range Organics (DRO)	ND	9.4	mg/Kg	1	9/1/2020 8:38:16 PM
Motor Oil Range Organics (MRO)	ND	47	mg/Kg	1	9/1/2020 8:38:16 PM
Surr: DNOP	89.3	30.4-154	%Rec	1	9/1/2020 8:38:16 PM
EPA METHOD 8015D: GASOLINE RANGE					Analyst: NSB
Gasoline Range Organics (GRO)	ND	4.4	mg/Kg	1	9/1/2020 2:21:18 PM
Surr: BFB	98.0	75.3-105	%Rec	1	9/1/2020 2:21:18 PM
EPA METHOD 8021B: VOLATILES					Analyst: NSB
Benzene	ND	0.022	mg/Kg	1	9/1/2020 2:21:18 PM
Toluene	ND	0.044	mg/Kg	1	9/1/2020 2:21:18 PM
Ethylbenzene	ND	0.044	mg/Kg	1	9/1/2020 2:21:18 PM
Xylenes, Total	ND	0.089	mg/Kg	1	9/1/2020 2:21:18 PM
Surr: 4-Bromofluorobenzene	101	80-120	%Rec	1	9/1/2020 2:21:18 PM
EPA METHOD 300.0: ANIONS					Analyst: CJS
Chloride	ND	60	mg/Kg	20	9/1/2020 9:09:40 PM

Refer to the QC Summary report and sample login checklist for flagged QC data and preservation information.

Qualifiers:

- Value exceeds Maximum Contaminant Level.
- D Sample Diluted Due to Matrix
- H Holding times for preparation or analysis exceeded
- ND Not Detected at the Reporting Limit
- PQL Practical Quanitative Limit
- S % Recovery outside of range due to dilution or matrix

- B Analyte detected in the associated Method Blank
- E Value above quantitation range
- J Analyte detected below quantitation limits
- P Sample pH Not In Range
- RL Reporting Limit

Page 8 of 44

Date Reported: 9/9/2020

Hall Environmental Analysis Laboratory, Inc.

CLIENT: LTE Client Sample ID: Wash FS09

Project: Chaco 2308 03L 405H **Collection Date:** 8/31/2020 10:30:00 AM

Lab ID: 2009004-009 **Matrix:** MEOH (SOIL) **Received Date:** 9/1/2020 8:00:00 AM

Analyses	Result	RL Qu	al Units	DF	Date Analyzed
EPA METHOD 8015M/D: DIESEL RANGE ORG	GANICS				Analyst: BRM
Diesel Range Organics (DRO)	ND	9.2	mg/Kg	1	9/1/2020 9:02:39 PM
Motor Oil Range Organics (MRO)	ND	46	mg/Kg	1	9/1/2020 9:02:39 PM
Surr: DNOP	91.5	30.4-154	%Rec	1	9/1/2020 9:02:39 PM
EPA METHOD 8015D: GASOLINE RANGE					Analyst: NSB
Gasoline Range Organics (GRO)	ND	4.0	mg/Kg	1	9/1/2020 2:44:52 PM
Surr: BFB	93.5	75.3-105	%Rec	1	9/1/2020 2:44:52 PM
EPA METHOD 8021B: VOLATILES					Analyst: NSB
Benzene	ND	0.020	mg/Kg	1	9/1/2020 2:44:52 PM
Toluene	ND	0.040	mg/Kg	1	9/1/2020 2:44:52 PM
Ethylbenzene	ND	0.040	mg/Kg	1	9/1/2020 2:44:52 PM
Xylenes, Total	ND	0.081	mg/Kg	1	9/1/2020 2:44:52 PM
Surr: 4-Bromofluorobenzene	96.7	80-120	%Rec	1	9/1/2020 2:44:52 PM
EPA METHOD 300.0: ANIONS					Analyst: CJS
Chloride	ND	60	mg/Kg	20	9/1/2020 9:22:04 PM

Refer to the QC Summary report and sample login checklist for flagged QC data and preservation information.

Qualifiers:

- Value exceeds Maximum Contaminant Level.
- D Sample Diluted Due to Matrix
- H Holding times for preparation or analysis exceeded
- ND Not Detected at the Reporting Limit
- PQL Practical Quanitative Limit
- S % Recovery outside of range due to dilution or matrix

- B Analyte detected in the associated Method Blank
- E Value above quantitation range
- J Analyte detected below quantitation limits
- P Sample pH Not In Range
- RL Reporting Limit

Page 9 of 44

Date Reported: 9/9/2020

Hall Environmental Analysis Laboratory, Inc.

CLIENT: LTE Client Sample ID: Wash FS10

 Project:
 Chaco 2308 03L 405H
 Collection Date: 8/31/2020 10:38:00 AM

 Lab ID:
 2009004-010
 Matrix: MEOH (SOIL)
 Received Date: 9/1/2020 8:00:00 AM

Analyses	Result	RL Qu	al Units	DF	Date Analyzed
EPA METHOD 8015M/D: DIESEL RANGE OI	RGANICS				Analyst: BRM
Diesel Range Organics (DRO)	ND	9.4	mg/Kg	1	9/1/2020 9:27:14 PM
Motor Oil Range Organics (MRO)	ND	47	mg/Kg	1	9/1/2020 9:27:14 PM
Surr: DNOP	89.9	30.4-154	%Rec	1	9/1/2020 9:27:14 PM
EPA METHOD 8015D: GASOLINE RANGE					Analyst: NSB
Gasoline Range Organics (GRO)	ND	4.9	mg/Kg	1	9/1/2020 3:55:22 PM
Surr: BFB	97.3	75.3-105	%Rec	1	9/1/2020 3:55:22 PM
EPA METHOD 8021B: VOLATILES					Analyst: NSB
Benzene	ND	0.025	mg/Kg	1	9/1/2020 3:55:22 PM
Toluene	ND	0.049	mg/Kg	1	9/1/2020 3:55:22 PM
Ethylbenzene	ND	0.049	mg/Kg	1	9/1/2020 3:55:22 PM
Xylenes, Total	ND	0.098	mg/Kg	1	9/1/2020 3:55:22 PM
Surr: 4-Bromofluorobenzene	100	80-120	%Rec	1	9/1/2020 3:55:22 PM
EPA METHOD 300.0: ANIONS					Analyst: CJS
Chloride	ND	60	mg/Kg	20	9/1/2020 9:59:17 PM

Refer to the QC Summary report and sample login checklist for flagged QC data and preservation information.

Qualifiers:

- Value exceeds Maximum Contaminant Level.
- D Sample Diluted Due to Matrix
- H Holding times for preparation or analysis exceeded
- ND Not Detected at the Reporting Limit
- PQL Practical Quanitative Limit
- S % Recovery outside of range due to dilution or matrix

- B Analyte detected in the associated Method Blank
- E Value above quantitation range
- J Analyte detected below quantitation limits
- P Sample pH Not In Range
- RL Reporting Limit

Page 10 of 44

Date Reported: 9/9/2020

Hall Environmental Analysis Laboratory, Inc.

CLIENT: LTE Client Sample ID: Wash FS11

 Project:
 Chaco 2308 03L 405H
 Collection Date: 8/31/2020 10:42:00 AM

 Lab ID:
 2009004-011
 Matrix: MEOH (SOIL)
 Received Date: 9/1/2020 8:00:00 AM

Analyses Result **RL Qual Units** DF **Date Analyzed EPA METHOD 8015M/D: DIESEL RANGE ORGANICS** Analyst: BRM Diesel Range Organics (DRO) ND 9.3 mg/Kg 1 9/1/2020 9:51:38 PM Motor Oil Range Organics (MRO) ND 9/1/2020 9:51:38 PM 46 mg/Kg 1 Surr: DNOP 91.4 30.4-154 %Rec 1 9/1/2020 9:51:38 PM

EPA METHOD 8015D: GASOLINE RANGE					Analyst: NSB
Gasoline Range Organics (GRO)	ND	4.6	mg/Kg	1	9/1/2020 4:18:52 PM
Surr: BFB	95.9	75.3-105	%Rec	1	9/1/2020 4:18:52 PM
EPA METHOD 8021B: VOLATILES					Analyst: NSB
Benzene	ND	0.023	mg/Kg	1	9/1/2020 4:18:52 PM
Toluene	ND	0.046	mg/Kg	1	9/1/2020 4:18:52 PM
Ethylbenzene	ND	0.046	mg/Kg	1	9/1/2020 4:18:52 PM
Xylenes, Total	ND	0.093	mg/Kg	1	9/1/2020 4:18:52 PM
Surr: 4-Bromofluorobenzene	99.1	80-120	%Rec	1	9/1/2020 4:18:52 PM
EPA METHOD 300.0: ANIONS					Analyst: CJS
Chloride	ND	59	mg/Kg	20	9/1/2020 10:11:41 PM

Refer to the QC Summary report and sample login checklist for flagged QC data and preservation information.

Qualifiers:

- Value exceeds Maximum Contaminant Level.
- D Sample Diluted Due to Matrix
- H Holding times for preparation or analysis exceeded
- ND Not Detected at the Reporting Limit
- PQL Practical Quanitative Limit
- S % Recovery outside of range due to dilution or matrix

- B Analyte detected in the associated Method Blank
- E Value above quantitation range
- J Analyte detected below quantitation limits
- P Sample pH Not In Range
- RL Reporting Limit

Page 11 of 44

Date Reported: 9/9/2020

Hall Environmental Analysis Laboratory, Inc.

CLIENT: LTE Client Sample ID: Wash FS12

 Project:
 Chaco 2308 03L 405H
 Collection Date: 8/31/2020 10:46:00 AM

 Lab ID:
 2009004-012
 Matrix: MEOH (SOIL)
 Received Date: 9/1/2020 8:00:00 AM

Analyses	Result	RL Qu	al Units	DF	Date Analyzed
EPA METHOD 8015M/D: DIESEL RANGE ORG	SANICS				Analyst: BRM
Diesel Range Organics (DRO)	ND	9.7	mg/Kg	1	9/1/2020 10:16:02 PM
Motor Oil Range Organics (MRO)	ND	48	mg/Kg	1	9/1/2020 10:16:02 PM
Surr: DNOP	93.6	30.4-154	%Rec	1	9/1/2020 10:16:02 PM
EPA METHOD 8015D: GASOLINE RANGE					Analyst: NSB
Gasoline Range Organics (GRO)	ND	4.2	mg/Kg	1	9/1/2020 4:42:21 PM
Surr: BFB	99.0	75.3-105	%Rec	1	9/1/2020 4:42:21 PM
EPA METHOD 8021B: VOLATILES					Analyst: NSB
Benzene	ND	0.021	mg/Kg	1	9/1/2020 4:42:21 PM
Toluene	ND	0.042	mg/Kg	1	9/1/2020 4:42:21 PM
Ethylbenzene	ND	0.042	mg/Kg	1	9/1/2020 4:42:21 PM
Xylenes, Total	ND	0.084	mg/Kg	1	9/1/2020 4:42:21 PM
Surr: 4-Bromofluorobenzene	102	80-120	%Rec	1	9/1/2020 4:42:21 PM
EPA METHOD 300.0: ANIONS					Analyst: CJS
Chloride	ND	61	mg/Kg	20	9/1/2020 10:24:06 PM

Refer to the QC Summary report and sample login checklist for flagged QC data and preservation information.

Qualifiers:

- Value exceeds Maximum Contaminant Level.
- D Sample Diluted Due to Matrix
- H Holding times for preparation or analysis exceeded
- ND Not Detected at the Reporting Limit
- PQL Practical Quanitative Limit
- S % Recovery outside of range due to dilution or matrix

- B Analyte detected in the associated Method Blank
- E Value above quantitation range
- J Analyte detected below quantitation limits
- P Sample pH Not In Range
- RL Reporting Limit

Page 12 of 44

Date Reported: 9/9/2020

Hall Environmental Analysis Laboratory, Inc.

CLIENT: LTE Client Sample ID: Wash FS13

Project: Chaco 2308 03L 405H **Collection Date:** 8/31/2020 10:50:00 AM

Lab ID: 2009004-013 **Matrix:** MEOH (SOIL) **Received Date:** 9/1/2020 8:00:00 AM

Analyses	Result	RL Qu	al Units	DF	Date Analyzed
EPA METHOD 8015M/D: DIESEL RANGE OR	GANICS				Analyst: BRM
Diesel Range Organics (DRO)	ND	9.6	mg/Kg	1	9/1/2020 10:40:27 PM
Motor Oil Range Organics (MRO)	ND	48	mg/Kg	1	9/1/2020 10:40:27 PM
Surr: DNOP	90.4	30.4-154	%Rec	1	9/1/2020 10:40:27 PM
EPA METHOD 8015D: GASOLINE RANGE					Analyst: NSB
Gasoline Range Organics (GRO)	ND	3.5	mg/Kg	1	9/1/2020 5:05:51 PM
Surr: BFB	98.6	75.3-105	%Rec	1	9/1/2020 5:05:51 PM
EPA METHOD 8021B: VOLATILES					Analyst: NSB
Benzene	ND	0.018	mg/Kg	1	9/1/2020 5:05:51 PM
Toluene	ND	0.035	mg/Kg	1	9/1/2020 5:05:51 PM
Ethylbenzene	ND	0.035	mg/Kg	1	9/1/2020 5:05:51 PM
Xylenes, Total	ND	0.071	mg/Kg	1	9/1/2020 5:05:51 PM
Surr: 4-Bromofluorobenzene	100	80-120	%Rec	1	9/1/2020 5:05:51 PM
EPA METHOD 300.0: ANIONS					Analyst: CJS
Chloride	ND	60	mg/Kg	20	9/1/2020 10:36:30 PM

Refer to the QC Summary report and sample login checklist for flagged QC data and preservation information.

Qualifiers:

- Value exceeds Maximum Contaminant Level.
- D Sample Diluted Due to Matrix
- H Holding times for preparation or analysis exceeded
- ND Not Detected at the Reporting Limit
- PQL Practical Quanitative Limit
- S % Recovery outside of range due to dilution or matrix

- B Analyte detected in the associated Method Blank
- E Value above quantitation range
- J Analyte detected below quantitation limits
- P Sample pH Not In Range
- RL Reporting Limit

Page 13 of 44

Date Reported: 9/9/2020

Hall Environmental Analysis Laboratory, Inc.

CLIENT: LTE Client Sample ID: Wash FS14

 Project:
 Chaco 2308 03L 405H
 Collection Date: 8/31/2020 10:55:00 AM

 Lab ID:
 2009004-014
 Matrix: MEOH (SOIL)
 Received Date: 9/1/2020 8:00:00 AM

Result **RL Qual Units** DF **Date Analyzed** Analyses **EPA METHOD 8015M/D: DIESEL RANGE ORGANICS** Analyst: BRM Diesel Range Organics (DRO) ND 9.1 mg/Kg 1 9/1/2020 11:04:47 PM Motor Oil Range Organics (MRO) ND 45 mg/Kg 1 9/1/2020 11:04:47 PM Surr: DNOP 91.6 30.4-154 %Rec 1 9/1/2020 11:04:47 PM **EPA METHOD 8015D: GASOLINE RANGE** Analyst: NSB Gasoline Range Organics (GRO) ND 9/1/2020 5:29:23 PM 3.8 mg/Kg 1 Surr: BFB 96.8 75.3-105 %Rec 1 9/1/2020 5:29:23 PM **EPA METHOD 8021B: VOLATILES** Analyst: NSB Benzene ND 0.019 mg/Kg 9/1/2020 5:29:23 PM 1 Toluene ND 0.038 mg/Kg 1 9/1/2020 5:29:23 PM Ethylbenzene ND 0.038 mg/Kg 1 9/1/2020 5:29:23 PM Xylenes, Total ND 0.075 mg/Kg 1 9/1/2020 5:29:23 PM Surr: 4-Bromofluorobenzene 99.4 80-120 %Rec 1 9/1/2020 5:29:23 PM **EPA METHOD 300.0: ANIONS** Analyst: CJS Chloride ND 60 9/1/2020 10:48:54 PM ma/Ka 20

Refer to the QC Summary report and sample login checklist for flagged QC data and preservation information.

Qualifiers:

- Value exceeds Maximum Contaminant Level.
- D Sample Diluted Due to Matrix
- H Holding times for preparation or analysis exceeded
- ND Not Detected at the Reporting Limit
- PQL Practical Quanitative Limit
- S % Recovery outside of range due to dilution or matrix

- B Analyte detected in the associated Method Blank
- E Value above quantitation range
- J Analyte detected below quantitation limits
- P Sample pH Not In Range
- RL Reporting Limit

Page 14 of 44

Xylenes, Total

Chloride

Surr: 4-Bromofluorobenzene

EPA METHOD 300.0: ANIONS

Analytical Report Lab Order 2009004

Date Reported: 9/9/2020

9/1/2020 5:52:51 PM

9/1/2020 5:52:51 PM

9/1/2020 11:01:19 PM

Analyst: CJS

Hall Environmental Analysis Laboratory, Inc.

CLIENT: LTE Client Sample ID: Wash FS15

 Project:
 Chaco 2308 03L 405H
 Collection Date: 8/31/2020 10:57:00 AM

 Lab ID:
 2009004-015
 Matrix: MEOH (SOIL)
 Received Date: 9/1/2020 8:00:00 AM

Result **RL Qual Units** DF **Date Analyzed** Analyses **EPA METHOD 8015M/D: DIESEL RANGE ORGANICS** Analyst: BRM Diesel Range Organics (DRO) 24 9.5 mg/Kg 1 9/1/2020 11:29:09 PM ND Motor Oil Range Organics (MRO) 48 mg/Kg 1 9/1/2020 11:29:09 PM Surr: DNOP 76.2 30.4-154 %Rec 1 9/1/2020 11:29:09 PM **EPA METHOD 8015D: GASOLINE RANGE** Analyst: NSB Gasoline Range Organics (GRO) ND 9/1/2020 5:52:51 PM 5.6 mg/Kg 1 Surr: BFB 95.4 75.3-105 %Rec 1 9/1/2020 5:52:51 PM **EPA METHOD 8021B: VOLATILES** Analyst: NSB Benzene ND 0.028 mg/Kg 9/1/2020 5:52:51 PM 1 Toluene ND 0.056 mg/Kg 1 9/1/2020 5:52:51 PM Ethylbenzene ND 0.056 mg/Kg 1 9/1/2020 5:52:51 PM

ND

98.3

250

0.11

60

80-120

mg/Kg

%Rec

ma/Ka

1

1

20

Refer to the QC Summary report and sample login checklist for flagged QC data and preservation information.

Qualifiers:

- Value exceeds Maximum Contaminant Level.
- D Sample Diluted Due to Matrix
- H Holding times for preparation or analysis exceeded
- ND Not Detected at the Reporting Limit
- PQL Practical Quanitative Limit
- S % Recovery outside of range due to dilution or matrix

- B Analyte detected in the associated Method Blank
- E Value above quantitation range
- J Analyte detected below quantitation limits
- P Sample pH Not In Range
- RL Reporting Limit

Page 15 of 44

Date Reported: 9/9/2020

Hall Environmental Analysis Laboratory, Inc.

CLIENT: LTE Client Sample ID: Wash FS16

 Project:
 Chaco 2308 03L 405H
 Collection Date: 8/31/2020 11:00:00 AM

 Lab ID:
 2009004-016
 Matrix: MEOH (SOIL)
 Received Date: 9/1/2020 8:00:00 AM

Analyses	Result	RL Qu	al Units	DF	Date Analyzed
EPA METHOD 8015M/D: DIESEL RANGE ORG	GANICS				Analyst: BRM
Diesel Range Organics (DRO)	ND	9.8	mg/Kg	1	9/1/2020 11:53:21 PM
Motor Oil Range Organics (MRO)	ND	49	mg/Kg	1	9/1/2020 11:53:21 PM
Surr: DNOP	75.9	30.4-154	%Rec	1	9/1/2020 11:53:21 PM
EPA METHOD 8015D: GASOLINE RANGE					Analyst: NSB
Gasoline Range Organics (GRO)	ND	3.8	mg/Kg	1	9/1/2020 6:16:17 PM
Surr: BFB	97.4	75.3-105	%Rec	1	9/1/2020 6:16:17 PM
EPA METHOD 8021B: VOLATILES					Analyst: NSB
Benzene	ND	0.019	mg/Kg	1	9/1/2020 6:16:17 PM
Toluene	ND	0.038	mg/Kg	1	9/1/2020 6:16:17 PM
Ethylbenzene	ND	0.038	mg/Kg	1	9/1/2020 6:16:17 PM
Xylenes, Total	ND	0.075	mg/Kg	1	9/1/2020 6:16:17 PM
Surr: 4-Bromofluorobenzene	97.1	80-120	%Rec	1	9/1/2020 6:16:17 PM
EPA METHOD 300.0: ANIONS					Analyst: CJS
Chloride	ND	60	mg/Kg	20	9/1/2020 11:13:44 PM

Refer to the QC Summary report and sample login checklist for flagged QC data and preservation information.

Qualifiers:

- Value exceeds Maximum Contaminant Level.
- D Sample Diluted Due to Matrix
- H Holding times for preparation or analysis exceeded
- ND Not Detected at the Reporting Limit
- PQL Practical Quanitative Limit
- S % Recovery outside of range due to dilution or matrix

- B Analyte detected in the associated Method Blank
- E Value above quantitation range
- J Analyte detected below quantitation limits
- P Sample pH Not In Range
- RL Reporting Limit

Page 16 of 44

Date Reported: 9/9/2020

Hall Environmental Analysis Laboratory, Inc.

CLIENT: LTE Client Sample ID: Wash FS17

 Project:
 Chaco 2308 03L 405H
 Collection Date: 8/31/2020 11:05:00 AM

 Lab ID:
 2009004-017
 Matrix: MEOH (SOIL)
 Received Date: 9/1/2020 8:00:00 AM

Analyses	Result	RL Qu	al Units	DF	Date Analyzed
EPA METHOD 8015M/D: DIESEL RANGE OR	GANICS				Analyst: BRM
Diesel Range Organics (DRO)	48	9.6	mg/Kg	1	9/2/2020 12:17:47 AM
Motor Oil Range Organics (MRO)	ND	48	mg/Kg	1	9/2/2020 12:17:47 AM
Surr: DNOP	87.8	30.4-154	%Rec	1	9/2/2020 12:17:47 AM
EPA METHOD 8015D: GASOLINE RANGE					Analyst: NSB
Gasoline Range Organics (GRO)	ND	3.6	mg/Kg	1	9/1/2020 6:39:44 PM
Surr: BFB	96.9	75.3-105	%Rec	1	9/1/2020 6:39:44 PM
EPA METHOD 8021B: VOLATILES					Analyst: NSB
Benzene	ND	0.018	mg/Kg	1	9/1/2020 6:39:44 PM
Toluene	ND	0.036	mg/Kg	1	9/1/2020 6:39:44 PM
Ethylbenzene	ND	0.036	mg/Kg	1	9/1/2020 6:39:44 PM
Xylenes, Total	ND	0.072	mg/Kg	1	9/1/2020 6:39:44 PM
Surr: 4-Bromofluorobenzene	99.9	80-120	%Rec	1	9/1/2020 6:39:44 PM
EPA METHOD 300.0: ANIONS					Analyst: CJS
Chloride	150	60	mg/Kg	20	9/1/2020 11:26:09 PM

Refer to the QC Summary report and sample login checklist for flagged QC data and preservation information.

Qualifiers:

- Value exceeds Maximum Contaminant Level.
- D Sample Diluted Due to Matrix
- H Holding times for preparation or analysis exceeded
- ND Not Detected at the Reporting Limit
- PQL Practical Quanitative Limit
- S % Recovery outside of range due to dilution or matrix

- B Analyte detected in the associated Method Blank
- E Value above quantitation range
- J Analyte detected below quantitation limits
- P Sample pH Not In Range
- RL Reporting Limit

Page 17 of 44

Date Reported: 9/9/2020

Hall Environmental Analysis Laboratory, Inc.

CLIENT: LTE Client Sample ID: Wash SW01

 Project:
 Chaco 2308 03L 405H
 Collection Date: 8/31/2020 11:20:00 AM

 Lab ID:
 2009004-018
 Matrix: MEOH (SOIL)
 Received Date: 9/1/2020 8:00:00 AM

Result **RL Qual Units** DF **Date Analyzed** Analyses **EPA METHOD 8015M/D: DIESEL RANGE ORGANICS** Analyst: BRM Diesel Range Organics (DRO) ND 9.5 mg/Kg 1 9/2/2020 1:06:23 AM Motor Oil Range Organics (MRO) ND 47 mg/Kg 1 9/2/2020 1:06:23 AM Surr: DNOP 70.3 30.4-154 %Rec 1 9/2/2020 1:06:23 AM **EPA METHOD 8015D: GASOLINE RANGE** Analyst: NSB Gasoline Range Organics (GRO) ND 9/1/2020 7:03:08 PM 5.2 mg/Kg 1 Surr: BFB 97.5 75.3-105 %Rec 1 9/1/2020 7:03:08 PM **EPA METHOD 8021B: VOLATILES** Analyst: NSB Benzene ND 9/1/2020 7:03:08 PM 0.026 mg/Kg 1 Toluene ND 0.052 mg/Kg 1 9/1/2020 7:03:08 PM Ethylbenzene ND 0.052 mg/Kg 1 9/1/2020 7:03:08 PM Xylenes, Total ND 0.10 mg/Kg 1 9/1/2020 7:03:08 PM Surr: 4-Bromofluorobenzene 99.0 80-120 %Rec 1 9/1/2020 7:03:08 PM **EPA METHOD 300.0: ANIONS** Analyst: CJS Chloride ND 60 9/1/2020 11:38:34 PM ma/Ka 20

Refer to the QC Summary report and sample login checklist for flagged QC data and preservation information.

Qualifiers:

- Value exceeds Maximum Contaminant Level.
- D Sample Diluted Due to Matrix
- H Holding times for preparation or analysis exceeded
- ND Not Detected at the Reporting Limit
- PQL Practical Quanitative Limit
- S % Recovery outside of range due to dilution or matrix

- B Analyte detected in the associated Method Blank
- E Value above quantitation range
- J Analyte detected below quantitation limits
- P Sample pH Not In Range
- RL Reporting Limit

Page 18 of 44

Date Reported: 9/9/2020

Hall Environmental Analysis Laboratory, Inc.

CLIENT: LTE Client Sample ID: Wash SW02

Lab ID: 2009004-019 **Matrix:** MEOH (SOIL) **Received Date:** 9/1/2020 8:00:00 AM

Analyses	Result	RL Qu	al Units	DF	Date Analyzed
EPA METHOD 8015M/D: DIESEL RANGE OR	GANICS				Analyst: BRM
Diesel Range Organics (DRO)	ND	9.9	mg/Kg	1	9/2/2020 1:30:34 AM
Motor Oil Range Organics (MRO)	ND	50	mg/Kg	1	9/2/2020 1:30:34 AM
Surr: DNOP	79.0	30.4-154	%Rec	1	9/2/2020 1:30:34 AM
EPA METHOD 8015D: GASOLINE RANGE					Analyst: NSB
Gasoline Range Organics (GRO)	ND	4.1	mg/Kg	1	9/1/2020 7:26:29 PM
Surr: BFB	94.9	75.3-105	%Rec	1	9/1/2020 7:26:29 PM
EPA METHOD 8021B: VOLATILES					Analyst: NSB
Benzene	ND	0.020	mg/Kg	1	9/1/2020 7:26:29 PM
Toluene	ND	0.041	mg/Kg	1	9/1/2020 7:26:29 PM
Ethylbenzene	ND	0.041	mg/Kg	1	9/1/2020 7:26:29 PM
Xylenes, Total	ND	0.081	mg/Kg	1	9/1/2020 7:26:29 PM
Surr: 4-Bromofluorobenzene	98.3	80-120	%Rec	1	9/1/2020 7:26:29 PM
EPA METHOD 300.0: ANIONS					Analyst: CJS
Chloride	ND	60	mg/Kg	20	9/1/2020 11:50:58 PM

Refer to the QC Summary report and sample login checklist for flagged QC data and preservation information.

Qualifiers:

- Value exceeds Maximum Contaminant Level.
- D Sample Diluted Due to Matrix
- H Holding times for preparation or analysis exceeded
- ND Not Detected at the Reporting Limit
- PQL Practical Quanitative Limit
- S % Recovery outside of range due to dilution or matrix

- B Analyte detected in the associated Method Blank
- E Value above quantitation range
- J Analyte detected below quantitation limits
- P Sample pH Not In Range
- RL Reporting Limit

Page 19 of 44

Date Reported: 9/9/2020

Hall Environmental Analysis Laboratory, Inc.

CLIENT: LTE Client Sample ID: Wash SW03

 Project:
 Chaco 2308 03L 405H
 Collection Date: 8/31/2020 11:29:00 AM

 Lab ID:
 2009004-020
 Matrix: MEOH (SOIL)
 Received Date: 9/1/2020 8:00:00 AM

Analyses	Result	RL Qu	al Units	DF	Date Analyzed
EPA METHOD 8015M/D: DIESEL RANGE ORG	ANICS				Analyst: BRM
Diesel Range Organics (DRO)	ND	9.1	mg/Kg	1	9/2/2020 1:55:09 AM
Motor Oil Range Organics (MRO)	ND	46	mg/Kg	1	9/2/2020 1:55:09 AM
Surr: DNOP	68.9	30.4-154	%Rec	1	9/2/2020 1:55:09 AM
EPA METHOD 300.0: ANIONS					Analyst: CJS
Chloride	ND	59	mg/Kg	20	9/2/2020 12:28:12 AM
EPA METHOD 8260B: VOLATILES SHORT LIS	ST				Analyst: RAA
Benzene	ND	0.023	mg/Kg	1	9/1/2020 4:09:03 PM
Toluene	ND	0.047	mg/Kg	1	9/1/2020 4:09:03 PM
Ethylbenzene	ND	0.047	mg/Kg	1	9/1/2020 4:09:03 PM
Xylenes, Total	ND	0.094	mg/Kg	1	9/1/2020 4:09:03 PM
Surr: 1,2-Dichloroethane-d4	96.9	70-130	%Rec	1	9/1/2020 4:09:03 PM
Surr: 4-Bromofluorobenzene	95.3	70-130	%Rec	1	9/1/2020 4:09:03 PM
Surr: Dibromofluoromethane	94.9	70-130	%Rec	1	9/1/2020 4:09:03 PM
Surr: Toluene-d8	102	70-130	%Rec	1	9/1/2020 4:09:03 PM
EPA METHOD 8015D MOD: GASOLINE RANG	E				Analyst: RAA
Gasoline Range Organics (GRO)	ND	4.7	mg/Kg	1	9/1/2020 4:09:03 PM
Surr: BFB	93.7	70-130	%Rec	1	9/1/2020 4:09:03 PM

Refer to the QC Summary report and sample login checklist for flagged QC data and preservation information.

Qualifiers:

- Value exceeds Maximum Contaminant Level.
- D Sample Diluted Due to Matrix
- H Holding times for preparation or analysis exceeded
- ND Not Detected at the Reporting Limit
- PQL Practical Quanitative Limit
- S % Recovery outside of range due to dilution or matrix

- B Analyte detected in the associated Method Blank
- E Value above quantitation range
- J Analyte detected below quantitation limits
- P Sample pH Not In Range
- RL Reporting Limit

Page 20 of 44

Date Reported: 9/9/2020

Hall Environmental Analysis Laboratory, Inc.

CLIENT: LTE Client Sample ID: Wash SW04

 Project:
 Chaco 2308 03L 405H
 Collection Date: 8/31/2020 11:32:00 AM

 Lab ID:
 2009004-021
 Matrix: MEOH (SOIL)
 Received Date: 9/1/2020 8:00:00 AM

Analyses	Result	RL Qu	al Units	DF	Date Analyzed
EPA METHOD 8015M/D: DIESEL RANGE OR	GANICS				Analyst: BRM
Diesel Range Organics (DRO)	33	9.6	mg/Kg	1	9/2/2020 3:07:50 AM
Motor Oil Range Organics (MRO)	ND	48	mg/Kg	1	9/2/2020 3:07:50 AM
Surr: DNOP	50.8	30.4-154	%Rec	1	9/2/2020 3:07:50 AM
EPA METHOD 300.0: ANIONS					Analyst: CJS
Chloride	ND	60	mg/Kg	20	9/2/2020 1:30:14 AM
EPA METHOD 8260B: VOLATILES SHORT L	IST				Analyst: RAA
Benzene	ND	0.027	mg/Kg	1	9/1/2020 5:37:42 PM
Toluene	ND	0.054	mg/Kg	1	9/1/2020 5:37:42 PM
Ethylbenzene	ND	0.054	mg/Kg	1	9/1/2020 5:37:42 PM
Xylenes, Total	ND	0.11	mg/Kg	1	9/1/2020 5:37:42 PM
Surr: 1,2-Dichloroethane-d4	98.6	70-130	%Rec	1	9/1/2020 5:37:42 PM
Surr: 4-Bromofluorobenzene	96.2	70-130	%Rec	1	9/1/2020 5:37:42 PM
Surr: Dibromofluoromethane	96.1	70-130	%Rec	1	9/1/2020 5:37:42 PM
Surr: Toluene-d8	103	70-130	%Rec	1	9/1/2020 5:37:42 PM
EPA METHOD 8015D MOD: GASOLINE RAN	GE				Analyst: RAA
Gasoline Range Organics (GRO)	ND	5.4	mg/Kg	1	9/1/2020 5:37:42 PM
Surr: BFB	96.5	70-130	%Rec	1	9/1/2020 5:37:42 PM

Refer to the QC Summary report and sample login checklist for flagged QC data and preservation information.

Qualifiers:

- Value exceeds Maximum Contaminant Level.
- D Sample Diluted Due to Matrix
- H Holding times for preparation or analysis exceeded
- ND Not Detected at the Reporting Limit
- PQL Practical Quanitative Limit
- S % Recovery outside of range due to dilution or matrix

- B Analyte detected in the associated Method Blank
- E Value above quantitation range
- J Analyte detected below quantitation limits
- P Sample pH Not In Range
- RL Reporting Limit

Page 21 of 44

Date Reported: 9/9/2020

Hall Environmental Analysis Laboratory, Inc.

CLIENT: LTE Client Sample ID: Wash SW05

 Project:
 Chaco 2308 03L 405H
 Collection Date: 8/31/2020 11:35:00 AM

 Lab ID:
 2009004-022
 Matrix: MEOH (SOIL)
 Received Date: 9/1/2020 8:00:00 AM

Analyses	Result	RL Qu	al Units	DF	Date Analyzed
EPA METHOD 8015M/D: DIESEL RANGE ORG	SANICS				Analyst: BRM
Diesel Range Organics (DRO)	ND	9.3	mg/Kg	1	9/2/2020 4:20:36 AM
Motor Oil Range Organics (MRO)	ND	47	mg/Kg	1	9/2/2020 4:20:36 AM
Surr: DNOP	58.4	30.4-154	%Rec	1	9/2/2020 4:20:36 AM
EPA METHOD 300.0: ANIONS					Analyst: CJS
Chloride	ND	60	mg/Kg	20	9/2/2020 2:07:28 AM
EPA METHOD 8260B: VOLATILES SHORT LIS	ST				Analyst: RAA
Benzene	ND	0.028	mg/Kg	1	9/1/2020 7:06:05 PM
Toluene	ND	0.055	mg/Kg	1	9/1/2020 7:06:05 PM
Ethylbenzene	ND	0.055	mg/Kg	1	9/1/2020 7:06:05 PM
Xylenes, Total	ND	0.11	mg/Kg	1	9/1/2020 7:06:05 PM
Surr: 1,2-Dichloroethane-d4	94.9	70-130	%Rec	1	9/1/2020 7:06:05 PM
Surr: 4-Bromofluorobenzene	98.6	70-130	%Rec	1	9/1/2020 7:06:05 PM
Surr: Dibromofluoromethane	91.2	70-130	%Rec	1	9/1/2020 7:06:05 PM
Surr: Toluene-d8	102	70-130	%Rec	1	9/1/2020 7:06:05 PM
EPA METHOD 8015D MOD: GASOLINE RANG	iΕ				Analyst: RAA
Gasoline Range Organics (GRO)	ND	5.5	mg/Kg	1	9/1/2020 7:06:05 PM
Surr: BFB	95.0	70-130	%Rec	1	9/1/2020 7:06:05 PM

Refer to the QC Summary report and sample login checklist for flagged QC data and preservation information.

Qualifiers:

- Value exceeds Maximum Contaminant Level.
- D Sample Diluted Due to Matrix
- H Holding times for preparation or analysis exceeded
- ND Not Detected at the Reporting Limit
- PQL Practical Quanitative Limit
- S % Recovery outside of range due to dilution or matrix

- B Analyte detected in the associated Method Blank
- E Value above quantitation range
- J Analyte detected below quantitation limits
- P Sample pH Not In Range
- RL Reporting Limit

Page 22 of 44

Date Reported: 9/9/2020

Hall Environmental Analysis Laboratory, Inc.

CLIENT: LTE Client Sample ID: Wash SW06

 Project:
 Chaco 2308 03L 405H
 Collection Date: 8/31/2020 11:40:00 AM

 Lab ID:
 2009004-023
 Matrix: MEOH (SOIL)
 Received Date: 9/1/2020 8:00:00 AM

Analyses	Result	RL Qu	al Units	DF	Date Analyzed
EPA METHOD 8015M/D: DIESEL RANGE OF	RGANICS				Analyst: BRM
Diesel Range Organics (DRO)	ND	9.2	mg/Kg	1	9/2/2020 4:44:46 AM
Motor Oil Range Organics (MRO)	ND	46	mg/Kg	1	9/2/2020 4:44:46 AM
Surr: DNOP	52.3	30.4-154	%Rec	1	9/2/2020 4:44:46 AM
EPA METHOD 300.0: ANIONS					Analyst: CJS
Chloride	ND	60	mg/Kg	20	9/2/2020 2:19:53 AM
EPA METHOD 8260B: VOLATILES SHORT L	IST				Analyst: RAA
Benzene	ND	0.019	mg/Kg	1	9/1/2020 7:35:33 PM
Toluene	ND	0.037	mg/Kg	1	9/1/2020 7:35:33 PM
Ethylbenzene	ND	0.037	mg/Kg	1	9/1/2020 7:35:33 PM
Xylenes, Total	ND	0.075	mg/Kg	1	9/1/2020 7:35:33 PM
Surr: 1,2-Dichloroethane-d4	94.0	70-130	%Rec	1	9/1/2020 7:35:33 PM
Surr: 4-Bromofluorobenzene	98.6	70-130	%Rec	1	9/1/2020 7:35:33 PM
Surr: Dibromofluoromethane	94.1	70-130	%Rec	1	9/1/2020 7:35:33 PM
Surr: Toluene-d8	104	70-130	%Rec	1	9/1/2020 7:35:33 PM
EPA METHOD 8015D MOD: GASOLINE RAN	IGE				Analyst: RAA
Gasoline Range Organics (GRO)	ND	3.7	mg/Kg	1	9/1/2020 7:35:33 PM
Surr: BFB	97.8	70-130	%Rec	1	9/1/2020 7:35:33 PM

Refer to the QC Summary report and sample login checklist for flagged QC data and preservation information.

Qualifiers:

- Value exceeds Maximum Contaminant Level.
- D Sample Diluted Due to Matrix
- H Holding times for preparation or analysis exceeded
- ND Not Detected at the Reporting Limit
- PQL Practical Quanitative Limit
- S % Recovery outside of range due to dilution or matrix

- B Analyte detected in the associated Method Blank
- E Value above quantitation range
- J Analyte detected below quantitation limits
- P Sample pH Not In Range
- RL Reporting Limit

Page 23 of 44

Date Reported: 9/9/2020

Hall Environmental Analysis Laboratory, Inc.

CLIENT: LTE Client Sample ID: Wash SW07

 Project:
 Chaco 2308 03L 405H
 Collection Date: 8/31/2020 11:45:00 AM

 Lab ID:
 2009004-024
 Matrix: MEOH (SOIL)
 Received Date: 9/1/2020 8:00:00 AM

Result **RL Qual Units** DF Analyses **Date Analyzed EPA METHOD 8015M/D: DIESEL RANGE ORGANICS** Analyst: BRM Diesel Range Organics (DRO) ND 9.1 mg/Kg 1 9/2/2020 5:08:56 AM Motor Oil Range Organics (MRO) ND 45 mg/Kg 1 9/2/2020 5:08:56 AM Surr: DNOP 64.6 30.4-154 %Rec 1 9/2/2020 5:08:56 AM **EPA METHOD 300.0: ANIONS** Analyst: CJS Chloride ND 9/2/2020 2:57:07 AM 60 mg/Kg 20 **EPA METHOD 8260B: VOLATILES SHORT LIST** Analyst: RAA ND 0.019 mg/Kg 9/1/2020 8:05:09 PM 1 Toluene ND 0.039 mg/Kg 9/1/2020 8:05:09 PM 1 Ethylbenzene ND 0.039 mg/Kg 1 9/1/2020 8:05:09 PM Xylenes, Total ND 0.078 mg/Kg 1 9/1/2020 8:05:09 PM Surr: 1.2-Dichloroethane-d4 99.9 70-130 %Rec 1 9/1/2020 8:05:09 PM Surr: 4-Bromofluorobenzene 96.9 70-130 %Rec 1 9/1/2020 8:05:09 PM Surr: Dibromofluoromethane 70-130 %Rec 1 9/1/2020 8:05:09 PM 96.1 Surr: Toluene-d8 104 70-130 %Rec 1 9/1/2020 8:05:09 PM **EPA METHOD 8015D MOD: GASOLINE RANGE** Analyst: RAA Gasoline Range Organics (GRO) ND 9/1/2020 8:05:09 PM 3.9 mg/Kg 1 Surr: BFB 97.3 70-130 %Rec 1 9/1/2020 8:05:09 PM

Refer to the QC Summary report and sample login checklist for flagged QC data and preservation information.

Qualifiers:

- Value exceeds Maximum Contaminant Level.
- D Sample Diluted Due to Matrix
- H Holding times for preparation or analysis exceeded
- ND Not Detected at the Reporting Limit
- PQL Practical Quanitative Limit
- S % Recovery outside of range due to dilution or matrix

- B Analyte detected in the associated Method Blank
- E Value above quantitation range
- J Analyte detected below quantitation limits
- P Sample pH Not In Range
- RL Reporting Limit

Page 24 of 44

Date Reported: 9/9/2020

Hall Environmental Analysis Laboratory, Inc.

CLIENT: LTE Client Sample ID: Wash SW08

 Project:
 Chaco 2308 03L 405H
 Collection Date: 8/31/2020 11:50:00 AM

 Lab ID:
 2009004-025
 Matrix: MEOH (SOIL)
 Received Date: 9/1/2020 8:00:00 AM

Analyses	Result	RL ·	Qual	Units	DF	Date Analyzed
EPA METHOD 8015M/D: DIESEL RANGE ORG	ANICS					Analyst: BRM
Diesel Range Organics (DRO)	1200	90		mg/Kg	10	9/2/2020 5:33:02 AM
Motor Oil Range Organics (MRO)	910	450		mg/Kg	10	9/2/2020 5:33:02 AM
Surr: DNOP	0	30.4-154	S	%Rec	10	9/2/2020 5:33:02 AM
EPA METHOD 300.0: ANIONS						Analyst: CJS
Chloride	490	60		mg/Kg	20	9/2/2020 3:09:32 AM
EPA METHOD 8260B: VOLATILES SHORT LIS	ST					Analyst: RAA
Benzene	ND	0.10	D	mg/Kg	5	9/1/2020 8:34:37 PM
Toluene	ND	0.21	D	mg/Kg	5	9/1/2020 8:34:37 PM
Ethylbenzene	ND	0.21	D	mg/Kg	5	9/1/2020 8:34:37 PM
Xylenes, Total	ND	0.41	D	mg/Kg	5	9/1/2020 8:34:37 PM
Surr: 1,2-Dichloroethane-d4	100	70-130	D	%Rec	5	9/1/2020 8:34:37 PM
Surr: 4-Bromofluorobenzene	99.7	70-130	D	%Rec	5	9/1/2020 8:34:37 PM
Surr: Dibromofluoromethane	95.2	70-130	D	%Rec	5	9/1/2020 8:34:37 PM
Surr: Toluene-d8	104	70-130	D	%Rec	5	9/1/2020 8:34:37 PM
EPA METHOD 8015D MOD: GASOLINE RANG	E					Analyst: RAA
Gasoline Range Organics (GRO)	ND	21	D	mg/Kg	5	9/1/2020 8:34:37 PM
Surr: BFB	97.6	70-130	D	%Rec	5	9/1/2020 8:34:37 PM

Refer to the QC Summary report and sample login checklist for flagged QC data and preservation information.

Qualifiers:

- Value exceeds Maximum Contaminant Level.
- D Sample Diluted Due to Matrix
- H Holding times for preparation or analysis exceeded
- ND Not Detected at the Reporting Limit
- PQL Practical Quanitative Limit
- S % Recovery outside of range due to dilution or matrix

- B Analyte detected in the associated Method Blank
- E Value above quantitation range
- J Analyte detected below quantitation limits
- P Sample pH Not In Range
- RL Reporting Limit

Page 25 of 44

Date Reported: 9/9/2020

Hall Environmental Analysis Laboratory, Inc.

CLIENT: LTE Client Sample ID: Wash SW09

 Project:
 Chaco 2308 03L 405H
 Collection Date: 8/31/2020 11:54:00 AM

 Lab ID:
 2009004-026
 Matrix: MEOH (SOIL)
 Received Date: 9/1/2020 8:00:00 AM

Analyses	Result	RL Qu	al Units	DF	Date Analyzed
EPA METHOD 8015M/D: DIESEL RANGE ORGA	NICS				Analyst: BRM
Diesel Range Organics (DRO)	17	9.1	mg/Kg	1	9/2/2020 5:57:09 AM
Motor Oil Range Organics (MRO)	ND	45	mg/Kg	1	9/2/2020 5:57:09 AM
Surr: DNOP	74.1	30.4-154	%Rec	1	9/2/2020 5:57:09 AM
EPA METHOD 300.0: ANIONS					Analyst: CJS
Chloride	ND	60	mg/Kg	20	9/2/2020 3:21:56 AM
EPA METHOD 8260B: VOLATILES SHORT LIST					Analyst: RAA
Benzene	ND	0.021	mg/Kg	1	9/1/2020 9:03:59 PM
Toluene	ND	0.043	mg/Kg	1	9/1/2020 9:03:59 PM
Ethylbenzene	ND	0.043	mg/Kg	1	9/1/2020 9:03:59 PM
Xylenes, Total	ND	0.085	mg/Kg	1	9/1/2020 9:03:59 PM
Surr: 1,2-Dichloroethane-d4	95.0	70-130	%Rec	1	9/1/2020 9:03:59 PM
Surr: 4-Bromofluorobenzene	98.5	70-130	%Rec	1	9/1/2020 9:03:59 PM
Surr: Dibromofluoromethane	93.0	70-130	%Rec	1	9/1/2020 9:03:59 PM
Surr: Toluene-d8	102	70-130	%Rec	1	9/1/2020 9:03:59 PM
EPA METHOD 8015D MOD: GASOLINE RANGE					Analyst: RAA
Gasoline Range Organics (GRO)	ND	4.3	mg/Kg	1	9/1/2020 9:03:59 PM
Surr: BFB	96.4	70-130	%Rec	1	9/1/2020 9:03:59 PM

Refer to the QC Summary report and sample login checklist for flagged QC data and preservation information.

Qualifiers:

- Value exceeds Maximum Contaminant Level.
- D Sample Diluted Due to Matrix
- H Holding times for preparation or analysis exceeded
- ND Not Detected at the Reporting Limit
- PQL Practical Quanitative Limit
- S % Recovery outside of range due to dilution or matrix

- B Analyte detected in the associated Method Blank
- E Value above quantitation range
- J Analyte detected below quantitation limits
- P Sample pH Not In Range
- RL Reporting Limit

Page 26 of 44

Date Reported: 9/9/2020

Hall Environmental Analysis Laboratory, Inc.

CLIENT: LTE Client Sample ID: Wash SW10

 Project:
 Chaco 2308 03L 405H
 Collection Date: 8/31/2020 12:00:00 PM

 Lab ID:
 2009004-027
 Matrix: MEOH (SOIL)
 Received Date: 9/1/2020 8:00:00 AM

Analyses	Result	RL Qu	al Units	DF	Date Analyzed
EPA METHOD 8015M/D: DIESEL RANGE ORGA	NICS				Analyst: BRM
Diesel Range Organics (DRO)	100	9.4	mg/Kg	1	9/2/2020 6:21:15 AM
Motor Oil Range Organics (MRO)	160	47	mg/Kg	1	9/2/2020 6:21:15 AM
Surr: DNOP	91.5	30.4-154	%Rec	1	9/2/2020 6:21:15 AM
EPA METHOD 300.0: ANIONS					Analyst: CJS
Chloride	180	59	mg/Kg	20	9/2/2020 3:34:20 AM
EPA METHOD 8260B: VOLATILES SHORT LIST					Analyst: RAA
Benzene	ND	0.019	mg/Kg	1	9/1/2020 9:33:31 PM
Toluene	ND	0.039	mg/Kg	1	9/1/2020 9:33:31 PM
Ethylbenzene	ND	0.039	mg/Kg	1	9/1/2020 9:33:31 PM
Xylenes, Total	ND	0.077	mg/Kg	1	9/1/2020 9:33:31 PM
Surr: 1,2-Dichloroethane-d4	97.5	70-130	%Rec	1	9/1/2020 9:33:31 PM
Surr: 4-Bromofluorobenzene	95.3	70-130	%Rec	1	9/1/2020 9:33:31 PM
Surr: Dibromofluoromethane	95.4	70-130	%Rec	1	9/1/2020 9:33:31 PM
Surr: Toluene-d8	105	70-130	%Rec	1	9/1/2020 9:33:31 PM
EPA METHOD 8015D MOD: GASOLINE RANGE					Analyst: RAA
Gasoline Range Organics (GRO)	ND	3.9	mg/Kg	1	9/1/2020 9:33:31 PM
Surr: BFB	98.6	70-130	%Rec	1	9/1/2020 9:33:31 PM

Refer to the QC Summary report and sample login checklist for flagged QC data and preservation information.

Qualifiers:

- Value exceeds Maximum Contaminant Level.
- D Sample Diluted Due to Matrix
- H Holding times for preparation or analysis exceeded
- ND Not Detected at the Reporting Limit
- PQL Practical Quanitative Limit
- S % Recovery outside of range due to dilution or matrix

- B Analyte detected in the associated Method Blank
- E Value above quantitation range
- J Analyte detected below quantitation limits
- P Sample pH Not In Range
- RL Reporting Limit

Page 27 of 44

Date Reported: 9/9/2020

Hall Environmental Analysis Laboratory, Inc.

CLIENT: LTE Client Sample ID: Wash SW11

 Project:
 Chaco 2308 03L 405H
 Collection Date: 8/31/2020 12:04:00 PM

 Lab ID:
 2009004-028
 Matrix: MEOH (SOIL)
 Received Date: 9/1/2020 8:00:00 AM

Analyses	Result	RL Qu	al Units	DF	Date Analyzed
EPA METHOD 8015M/D: DIESEL RANGE ORG	ANICS				Analyst: BRM
Diesel Range Organics (DRO)	ND	9.5	mg/Kg	1	9/2/2020 6:45:39 AM
Motor Oil Range Organics (MRO)	ND	48	mg/Kg	1	9/2/2020 6:45:39 AM
Surr: DNOP	70.2	30.4-154	%Rec	1	9/2/2020 6:45:39 AM
EPA METHOD 300.0: ANIONS					Analyst: CJS
Chloride	68	60	mg/Kg	20	9/2/2020 3:46:44 AM
EPA METHOD 8260B: VOLATILES SHORT LIS	ST				Analyst: RAA
Benzene	ND	0.020	mg/Kg	1	9/1/2020 10:02:52 PM
Toluene	ND	0.039	mg/Kg	1	9/1/2020 10:02:52 PM
Ethylbenzene	ND	0.039	mg/Kg	1	9/1/2020 10:02:52 PM
Xylenes, Total	ND	0.079	mg/Kg	1	9/1/2020 10:02:52 PM
Surr: 1,2-Dichloroethane-d4	98.7	70-130	%Rec	1	9/1/2020 10:02:52 PM
Surr: 4-Bromofluorobenzene	96.5	70-130	%Rec	1	9/1/2020 10:02:52 PM
Surr: Dibromofluoromethane	94.6	70-130	%Rec	1	9/1/2020 10:02:52 PM
Surr: Toluene-d8	105	70-130	%Rec	1	9/1/2020 10:02:52 PM
EPA METHOD 8015D MOD: GASOLINE RANG	E				Analyst: RAA
Gasoline Range Organics (GRO)	ND	3.9	mg/Kg	1	9/1/2020 10:02:52 PM
Surr: BFB	97.1	70-130	%Rec	1	9/1/2020 10:02:52 PM

Refer to the QC Summary report and sample login checklist for flagged QC data and preservation information.

Qualifiers:

- Value exceeds Maximum Contaminant Level.
- D Sample Diluted Due to Matrix
- H Holding times for preparation or analysis exceeded
- ND Not Detected at the Reporting Limit
- PQL Practical Quanitative Limit
- S % Recovery outside of range due to dilution or matrix

- B Analyte detected in the associated Method Blank
- E Value above quantitation range
- J Analyte detected below quantitation limits
- P Sample pH Not In Range
- RL Reporting Limit

Page 28 of 44

Date Reported: 9/9/2020

Hall Environmental Analysis Laboratory, Inc.

CLIENT: LTE Client Sample ID: Wash SW12

 Project:
 Chaco 2308 03L 405H
 Collection Date: 8/31/2020 12:10:00 PM

 Lab ID:
 2009004-029
 Matrix: MEOH (SOIL)
 Received Date: 9/1/2020 8:00:00 AM

Analyses	Result	RL Qu	al Units	DF	Date Analyzed
EPA METHOD 8015M/D: DIESEL RANGE ORG	ANICS				Analyst: BRM
Diesel Range Organics (DRO)	ND	8.9	mg/Kg	1	9/2/2020 7:09:44 AM
Motor Oil Range Organics (MRO)	ND	44	mg/Kg	1	9/2/2020 7:09:44 AM
Surr: DNOP	73.9	30.4-154	%Rec	1	9/2/2020 7:09:44 AM
EPA METHOD 300.0: ANIONS					Analyst: CJS
Chloride	ND	60	mg/Kg	20	9/2/2020 3:59:08 AM
EPA METHOD 8260B: VOLATILES SHORT LIS	Т				Analyst: RAA
Benzene	ND	0.022	mg/Kg	1	9/1/2020 10:32:28 PM
Toluene	ND	0.045	mg/Kg	1	9/1/2020 10:32:28 PM
Ethylbenzene	ND	0.045	mg/Kg	1	9/1/2020 10:32:28 PM
Xylenes, Total	ND	0.089	mg/Kg	1	9/1/2020 10:32:28 PM
Surr: 1,2-Dichloroethane-d4	99.7	70-130	%Rec	1	9/1/2020 10:32:28 PM
Surr: 4-Bromofluorobenzene	95.3	70-130	%Rec	1	9/1/2020 10:32:28 PM
Surr: Dibromofluoromethane	98.9	70-130	%Rec	1	9/1/2020 10:32:28 PM
Surr: Toluene-d8	103	70-130	%Rec	1	9/1/2020 10:32:28 PM
EPA METHOD 8015D MOD: GASOLINE RANG	E				Analyst: RAA
Gasoline Range Organics (GRO)	ND	4.5	mg/Kg	1	9/1/2020 10:32:28 PM
Surr: BFB	95.7	70-130	%Rec	1	9/1/2020 10:32:28 PM

Refer to the QC Summary report and sample login checklist for flagged QC data and preservation information.

Qualifiers:

- Value exceeds Maximum Contaminant Level.
- D Sample Diluted Due to Matrix
- H Holding times for preparation or analysis exceeded
- ND Not Detected at the Reporting Limit
- PQL Practical Quanitative Limit
- S % Recovery outside of range due to dilution or matrix

- B Analyte detected in the associated Method Blank
- E Value above quantitation range
- J Analyte detected below quantitation limits
- P Sample pH Not In Range
- RL Reporting Limit

Page 29 of 44

Date Reported: 9/9/2020

Hall Environmental Analysis Laboratory, Inc.

CLIENT: LTE Client Sample ID: Wash SW13

 Project:
 Chaco 2308 03L 405H
 Collection Date: 8/31/2020 12:15:00 PM

 Lab ID:
 2009004-030
 Matrix: MEOH (SOIL)
 Received Date: 9/1/2020 8:00:00 AM

Result **RL Qual Units** DF Analyses **Date Analyzed EPA METHOD 8015M/D: DIESEL RANGE ORGANICS** Analyst: BRM Diesel Range Organics (DRO) ND 8.9 mg/Kg 1 9/2/2020 7:35:14 AM Motor Oil Range Organics (MRO) ND 44 mg/Kg 1 9/2/2020 7:35:14 AM Surr: DNOP 70.4 30.4-154 %Rec 1 9/2/2020 7:35:14 AM **EPA METHOD 300.0: ANIONS** Analyst: CJS Chloride ND 9/2/2020 4:11:32 AM 60 mg/Kg 20 **EPA METHOD 8260B: VOLATILES SHORT LIST** Analyst: RAA ND 0.021 mg/Kg 9/1/2020 11:01:53 PM 1 Toluene ND 0.041 mg/Kg 9/1/2020 11:01:53 PM 1 Ethylbenzene ND 0.041 mg/Kg 1 9/1/2020 11:01:53 PM Xylenes, Total ND 0.083 mg/Kg 1 9/1/2020 11:01:53 PM Surr: 1.2-Dichloroethane-d4 96.5 70-130 %Rec 1 9/1/2020 11:01:53 PM Surr: 4-Bromofluorobenzene 96.4 70-130 %Rec 1 9/1/2020 11:01:53 PM Surr: Dibromofluoromethane 94.9 70-130 %Rec 1 9/1/2020 11:01:53 PM Surr: Toluene-d8 104 70-130 %Rec 1 9/1/2020 11:01:53 PM **EPA METHOD 8015D MOD: GASOLINE RANGE** Analyst: RAA Gasoline Range Organics (GRO) ND 9/1/2020 11:01:53 PM 4 1 mg/Kg 1 Surr: BFB 96.8 70-130 %Rec 1 9/1/2020 11:01:53 PM

Refer to the QC Summary report and sample login checklist for flagged QC data and preservation information.

Qualifiers:

- Value exceeds Maximum Contaminant Level.
- D Sample Diluted Due to Matrix
- H Holding times for preparation or analysis exceeded
- ND Not Detected at the Reporting Limit
- PQL Practical Quanitative Limit
- S % Recovery outside of range due to dilution or matrix

- B Analyte detected in the associated Method Blank
- E Value above quantitation range
- J Analyte detected below quantitation limits
- P Sample pH Not In Range
- RL Reporting Limit

Page 30 of 44

Date Reported: 9/9/2020

Hall Environmental Analysis Laboratory, Inc.

CLIENT: LTE Client Sample ID: Wash SW14

 Project:
 Chaco 2308 03L 405H
 Collection Date: 8/31/2020 12:20:00 PM

 Lab ID:
 2009004-031
 Matrix: MEOH (SOIL)
 Received Date: 9/1/2020 8:00:00 AM

Analyses	Result	RL Qu	al Units	DF	Date Analyzed
EPA METHOD 8015M/D: DIESEL RANGE OR	GANICS				Analyst: BRM
Diesel Range Organics (DRO)	ND	9.4	mg/Kg	1	9/2/2020 7:59:05 AM
Motor Oil Range Organics (MRO)	ND	47	mg/Kg	1	9/2/2020 7:59:05 AM
Surr: DNOP	78.6	30.4-154	%Rec	1	9/2/2020 7:59:05 AM
EPA METHOD 300.0: ANIONS					Analyst: CJS
Chloride	ND	60	mg/Kg	20	9/2/2020 4:23:57 AM
EPA METHOD 8260B: VOLATILES SHORT L	IST				Analyst: RAA
Benzene	ND	0.023	mg/Kg	1	9/1/2020 11:31:21 PM
Toluene	ND	0.046	mg/Kg	1	9/1/2020 11:31:21 PM
Ethylbenzene	ND	0.046	mg/Kg	1	9/1/2020 11:31:21 PM
Xylenes, Total	ND	0.093	mg/Kg	1	9/1/2020 11:31:21 PM
Surr: 1,2-Dichloroethane-d4	97.9	70-130	%Rec	1	9/1/2020 11:31:21 PM
Surr: 4-Bromofluorobenzene	96.1	70-130	%Rec	1	9/1/2020 11:31:21 PM
Surr: Dibromofluoromethane	94.6	70-130	%Rec	1	9/1/2020 11:31:21 PM
Surr: Toluene-d8	104	70-130	%Rec	1	9/1/2020 11:31:21 PM
EPA METHOD 8015D MOD: GASOLINE RAN	GE				Analyst: RAA
Gasoline Range Organics (GRO)	ND	4.6	mg/Kg	1	9/1/2020 11:31:21 PM
Surr: BFB	93.8	70-130	%Rec	1	9/1/2020 11:31:21 PM

Refer to the QC Summary report and sample login checklist for flagged QC data and preservation information.

Qualifiers:

- Value exceeds Maximum Contaminant Level.
- D Sample Diluted Due to Matrix
- H Holding times for preparation or analysis exceeded
- ND Not Detected at the Reporting Limit
- PQL Practical Quanitative Limit
- S % Recovery outside of range due to dilution or matrix

- B Analyte detected in the associated Method Blank
- E Value above quantitation range
- J Analyte detected below quantitation limits
- P Sample pH Not In Range
- RL Reporting Limit

Page 31 of 44

Date Reported: 9/9/2020

Hall Environmental Analysis Laboratory, Inc.

CLIENT: LTE Client Sample ID: Wash SW15

 Project:
 Chaco 2308 03L 405H
 Collection Date: 8/31/2020 12:25:00 PM

 Lab ID:
 2009004-032
 Matrix: MEOH (SOIL)
 Received Date: 9/1/2020 8:00:00 AM

Result **RL Qual Units** DF Analyses **Date Analyzed EPA METHOD 8015M/D: DIESEL RANGE ORGANICS** Analyst: BRM Diesel Range Organics (DRO) ND 9.3 mg/Kg 1 9/2/2020 8:23:10 AM Motor Oil Range Organics (MRO) ND 47 mg/Kg 1 9/2/2020 8:23:10 AM Surr: DNOP 79.7 30.4-154 %Rec 1 9/2/2020 8:23:10 AM **EPA METHOD 300.0: ANIONS** Analyst: CJS Chloride ND 61 9/2/2020 4:36:22 AM mg/Kg 20 **EPA METHOD 8260B: VOLATILES SHORT LIST** Analyst: RAA ND 0.021 mg/Kg 9/2/2020 12:00:52 AM 1 Toluene ND 0.041 mg/Kg 9/2/2020 12:00:52 AM 1 Ethylbenzene ND 0.041 mg/Kg 1 9/2/2020 12:00:52 AM Xylenes, Total ND 0.082 mg/Kg 1 9/2/2020 12:00:52 AM Surr: 1.2-Dichloroethane-d4 100 70-130 %Rec 1 9/2/2020 12:00:52 AM Surr: 4-Bromofluorobenzene 98.0 70-130 %Rec 1 9/2/2020 12:00:52 AM Surr: Dibromofluoromethane 96.9 70-130 %Rec 1 9/2/2020 12:00:52 AM Surr: Toluene-d8 104 70-130 %Rec 1 9/2/2020 12:00:52 AM **EPA METHOD 8015D MOD: GASOLINE RANGE** Analyst: RAA Gasoline Range Organics (GRO) ND 9/2/2020 12:00:52 AM 4 1 mg/Kg 1 Surr: BFB 96.9 70-130 %Rec 1 9/2/2020 12:00:52 AM

Refer to the QC Summary report and sample login checklist for flagged QC data and preservation information.

Qualifiers:

- Value exceeds Maximum Contaminant Level.
- D Sample Diluted Due to Matrix
- H Holding times for preparation or analysis exceeded
- ND Not Detected at the Reporting Limit
- PQL Practical Quanitative Limit
- S % Recovery outside of range due to dilution or matrix

- B Analyte detected in the associated Method Blank
- E Value above quantitation range
- J Analyte detected below quantitation limits
- P Sample pH Not In Range
- RL Reporting Limit

Page 32 of 44

Date Reported: 9/9/2020

Hall Environmental Analysis Laboratory, Inc.

CLIENT: LTE Client Sample ID: Wash SW16

 Project:
 Chaco 2308 03L 405H
 Collection Date: 8/31/2020 12:30:00 PM

 Lab ID:
 2009004-033
 Matrix: MEOH (SOIL)
 Received Date: 9/1/2020 8:00:00 AM

Analyses	Result	RL Qu	al Units	DF	Date Analyzed
EPA METHOD 8015M/D: DIESEL RANGE ORGANICS					Analyst: BRM
Diesel Range Organics (DRO)	ND	9.8	mg/Kg	1	9/2/2020 8:47:13 AM
Motor Oil Range Organics (MRO)	ND	49	mg/Kg	1	9/2/2020 8:47:13 AM
Surr: DNOP	77.4	30.4-154	%Rec	1	9/2/2020 8:47:13 AM
EPA METHOD 300.0: ANIONS					Analyst: CJS
Chloride	ND	60	mg/Kg	20	9/2/2020 4:48:46 AM
EPA METHOD 8260B: VOLATILES SHORT LIST				Analyst: RAA	
Benzene	ND	0.023	mg/Kg	1	9/2/2020 12:30:19 AM
Toluene	ND	0.046	mg/Kg	1	9/2/2020 12:30:19 AM
Ethylbenzene	ND	0.046	mg/Kg	1	9/2/2020 12:30:19 AM
Xylenes, Total	ND	0.093	mg/Kg	1	9/2/2020 12:30:19 AM
Surr: 1,2-Dichloroethane-d4	98.3	70-130	%Rec	1	9/2/2020 12:30:19 AM
Surr: 4-Bromofluorobenzene	97.8	70-130	%Rec	1	9/2/2020 12:30:19 AM
Surr: Dibromofluoromethane	96.1	70-130	%Rec	1	9/2/2020 12:30:19 AM
Surr: Toluene-d8	105	70-130	%Rec	1	9/2/2020 12:30:19 AM
EPA METHOD 8015D MOD: GASOLINE RANGE					Analyst: RAA
Gasoline Range Organics (GRO)	ND	4.6	mg/Kg	1	9/2/2020 12:30:19 AM
Surr: BFB	96.3	70-130	%Rec	1	9/2/2020 12:30:19 AM

Refer to the QC Summary report and sample login checklist for flagged QC data and preservation information.

Qualifiers:

- Value exceeds Maximum Contaminant Level.
- D Sample Diluted Due to Matrix
- H Holding times for preparation or analysis exceeded
- ND Not Detected at the Reporting Limit
- PQL Practical Quanitative Limit
- S % Recovery outside of range due to dilution or matrix

- B Analyte detected in the associated Method Blank
- E Value above quantitation range
- J Analyte detected below quantitation limits
- P Sample pH Not In Range
- RL Reporting Limit

Page 33 of 44

Date Reported: 9/9/2020

Hall Environmental Analysis Laboratory, Inc.

CLIENT: LTE Client Sample ID: Wash SW17

 Project:
 Chaco 2308 03L 405H
 Collection Date: 8/31/2020 12:35:00 PM

 Lab ID:
 2009004-034
 Matrix: MEOH (SOIL)
 Received Date: 9/1/2020 8:00:00 AM

Analyses	Result	RL Qu	al Units	DF	Date Analyzed
EPA METHOD 8015M/D: DIESEL RANGE OR	GANICS				Analyst: BRM
Diesel Range Organics (DRO)	14	9.4	mg/Kg	1	9/2/2020 9:11:23 AM
Motor Oil Range Organics (MRO)	ND	47	mg/Kg	1	9/2/2020 9:11:23 AM
Surr: DNOP	77.8	30.4-154	%Rec	1	9/2/2020 9:11:23 AM
EPA METHOD 300.0: ANIONS					Analyst: CJS
Chloride	ND	60	mg/Kg	20	9/2/2020 5:25:59 AM
EPA METHOD 8260B: VOLATILES SHORT LI	ST				Analyst: RAA
Benzene	ND	0.020	mg/Kg	1	9/2/2020 12:59:50 AM
Toluene	ND	0.041	mg/Kg	1	9/2/2020 12:59:50 AM
Ethylbenzene	ND	0.041	mg/Kg	1	9/2/2020 12:59:50 AM
Xylenes, Total	ND	0.081	mg/Kg	1	9/2/2020 12:59:50 AM
Surr: 1,2-Dichloroethane-d4	96.3	70-130	%Rec	1	9/2/2020 12:59:50 AM
Surr: 4-Bromofluorobenzene	101	70-130	%Rec	1	9/2/2020 12:59:50 AM
Surr: Dibromofluoromethane	97.0	70-130	%Rec	1	9/2/2020 12:59:50 AM
Surr: Toluene-d8	104	70-130	%Rec	1	9/2/2020 12:59:50 AM
EPA METHOD 8015D MOD: GASOLINE RANG	GE				Analyst: RAA
Gasoline Range Organics (GRO)	ND	4.1	mg/Kg	1	9/2/2020 12:59:50 AM
Surr: BFB	98.3	70-130	%Rec	1	9/2/2020 12:59:50 AM

Refer to the QC Summary report and sample login checklist for flagged QC data and preservation information.

Qualifiers:

- Value exceeds Maximum Contaminant Level.
- D Sample Diluted Due to Matrix
- H Holding times for preparation or analysis exceeded
- ND Not Detected at the Reporting Limit
- PQL Practical Quanitative Limit
- S % Recovery outside of range due to dilution or matrix

- B Analyte detected in the associated Method Blank
- E Value above quantitation range
- J Analyte detected below quantitation limits
- P Sample pH Not In Range
- RL Reporting Limit

Page 34 of 44

Date Reported: 9/9/2020

Hall Environmental Analysis Laboratory, Inc.

CLIENT: LTE Client Sample ID: SP01

 Project:
 Chaco 2308 03L 405H
 Collection Date: 8/31/2020 4:00:00 PM

 Lab ID:
 2009004-035
 Matrix: MEOH (SOIL)
 Received Date: 9/1/2020 8:00:00 AM

Analyses	Result	RL Qu	al Units	DF	Date Analyzed
EPA METHOD 8015M/D: DIESEL RANGE ORGA	NICS				Analyst: BRM
Diesel Range Organics (DRO)	12	9.6	mg/Kg	1	9/2/2020 9:35:29 AM
Motor Oil Range Organics (MRO)	ND	48	mg/Kg	1	9/2/2020 9:35:29 AM
Surr: DNOP	85.7	30.4-154	%Rec	1	9/2/2020 9:35:29 AM
EPA METHOD 300.0: ANIONS					Analyst: CJS
Chloride	ND	60	mg/Kg	20	9/2/2020 5:38:23 AM
EPA METHOD 8260B: VOLATILES SHORT LIST	-				Analyst: RAA
Benzene	ND	0.019	mg/Kg	1	9/2/2020 3:27:16 AM
Toluene	ND	0.038	mg/Kg	1	9/2/2020 3:27:16 AM
Ethylbenzene	ND	0.038	mg/Kg	1	9/2/2020 3:27:16 AM
Xylenes, Total	ND	0.077	mg/Kg	1	9/2/2020 3:27:16 AM
Surr: 1,2-Dichloroethane-d4	101	70-130	%Rec	1	9/2/2020 3:27:16 AM
Surr: 4-Bromofluorobenzene	97.4	70-130	%Rec	1	9/2/2020 3:27:16 AM
Surr: Dibromofluoromethane	100	70-130	%Rec	1	9/2/2020 3:27:16 AM
Surr: Toluene-d8	104	70-130	%Rec	1	9/2/2020 3:27:16 AM
EPA METHOD 8015D MOD: GASOLINE RANGE					Analyst: RAA
Gasoline Range Organics (GRO)	ND	3.8	mg/Kg	1	9/2/2020 3:27:16 AM
Surr: BFB	94.3	70-130	%Rec	1	9/2/2020 3:27:16 AM

Refer to the QC Summary report and sample login checklist for flagged QC data and preservation information.

Qualifiers:

- Value exceeds Maximum Contaminant Level.
- D Sample Diluted Due to Matrix
- H Holding times for preparation or analysis exceeded
- ND Not Detected at the Reporting Limit
- PQL Practical Quanitative Limit
- S % Recovery outside of range due to dilution or matrix

- B Analyte detected in the associated Method Blank
- E Value above quantitation range
- J Analyte detected below quantitation limits
- P Sample pH Not In Range
- RL Reporting Limit

Page 35 of 44

Date Reported: 9/9/2020

Hall Environmental Analysis Laboratory, Inc.

CLIENT: LTE Client Sample ID: SP02

 Project:
 Chaco 2308 03L 405H
 Collection Date: 8/31/2020 4:15:00 PM

 Lab ID:
 2009004-036
 Matrix: MEOH (SOIL)
 Received Date: 9/1/2020 8:00:00 AM

Analyses	Result	RL Qu	al Units	DF	Date Analyzed
EPA METHOD 8015M/D: DIESEL RANGE ORGA	ANICS				Analyst: BRM
Diesel Range Organics (DRO)	9.5	8.7	mg/Kg	1	9/2/2020 9:59:39 AM
Motor Oil Range Organics (MRO)	ND	44	mg/Kg	1	9/2/2020 9:59:39 AM
Surr: DNOP	87.0	30.4-154	%Rec	1	9/2/2020 9:59:39 AM
EPA METHOD 300.0: ANIONS					Analyst: CJS
Chloride	ND	60	mg/Kg	20	9/2/2020 5:50:47 AM
EPA METHOD 8260B: VOLATILES SHORT LIST	Γ				Analyst: RAA
Benzene	ND	0.018	mg/Kg	1	9/2/2020 3:56:55 AM
Toluene	ND	0.036	mg/Kg	1	9/2/2020 3:56:55 AM
Ethylbenzene	ND	0.036	mg/Kg	1	9/2/2020 3:56:55 AM
Xylenes, Total	ND	0.072	mg/Kg	1	9/2/2020 3:56:55 AM
Surr: 1,2-Dichloroethane-d4	97.8	70-130	%Rec	1	9/2/2020 3:56:55 AM
Surr: 4-Bromofluorobenzene	96.2	70-130	%Rec	1	9/2/2020 3:56:55 AM
Surr: Dibromofluoromethane	94.8	70-130	%Rec	1	9/2/2020 3:56:55 AM
Surr: Toluene-d8	104	70-130	%Rec	1	9/2/2020 3:56:55 AM
EPA METHOD 8015D MOD: GASOLINE RANGE	į				Analyst: RAA
Gasoline Range Organics (GRO)	ND	3.6	mg/Kg	1	9/2/2020 3:56:55 AM
Surr: BFB	94.8	70-130	%Rec	1	9/2/2020 3:56:55 AM

Refer to the QC Summary report and sample login checklist for flagged QC data and preservation information.

Qualifiers:

- Value exceeds Maximum Contaminant Level.
- D Sample Diluted Due to Matrix
- H Holding times for preparation or analysis exceeded
- ND Not Detected at the Reporting Limit
- PQL Practical Quanitative Limit
- S % Recovery outside of range due to dilution or matrix

- B Analyte detected in the associated Method Blank
- E Value above quantitation range
- J Analyte detected below quantitation limits
- P Sample pH Not In Range
- RL Reporting Limit

Page 36 of 44

Hall Environmental Analysis Laboratory, Inc.

WO#: **2009004 09-Sep-20**

Client: LTE

Project: Chaco 2308 03L 405H

Sample ID: MB-54869 SampType: mblk TestCode: EPA Method 300.0: Anions

Client ID: PBS Batch ID: 54869 RunNo: 71522

Prep Date: 9/1/2020 Analysis Date: 9/1/2020 SeqNo: 2499684 Units: mg/Kg

Analyte Result PQL SPK value SPK Ref Val %REC LowLimit HighLimit %RPD RPDLimit Qual

Chloride ND 1.5

Sample ID: LCS-54869 SampType: Ics TestCode: EPA Method 300.0: Anions

Client ID: LCSS Batch ID: 54869 RunNo: 71522

Prep Date: 9/1/2020 Analysis Date: 9/1/2020 SeqNo: 2499685 Units: mg/Kg

Analyte Result PQL SPK value SPK Ref Val %REC LowLimit HighLimit %RPD RPDLimit Qual

Chloride 14 1.5 15.00 0 95.4 90 110

Sample ID: MB-54870 SampType: mblk TestCode: EPA Method 300.0: Anions

Client ID: **PBS** Batch ID: **54870** RunNo: **71522**

Prep Date: 9/1/2020 Analysis Date: 9/2/2020 SeqNo: 2499716 Units: mg/Kg

Analyte Result PQL SPK value SPK Ref Val %REC LowLimit HighLimit %RPD RPDLimit Qual

Chloride ND 1.5

Sample ID: LCS-54870 SampType: Ics TestCode: EPA Method 300.0: Anions

Client ID: LCSS Batch ID: 54870 RunNo: 71522

Prep Date: 9/1/2020 Analysis Date: 9/2/2020 SeqNo: 2499717 Units: mg/Kg

Analyte Result PQL SPK value SPK Ref Val %REC LowLimit HighLimit %RPD RPDLimit Qual

Chloride 14 1.5 15.00 0 95.2 90 110

Qualifiers:

- Value exceeds Maximum Contaminant Level
- D Sample Diluted Due to Matrix
- H Holding times for preparation or analysis exceeded
- ND Not Detected at the Reporting Limit
- PQL Practical Quantitative Limit
- S % Recovery outside of range due to dilution or matrix

- B Analyte detected in the associated Method Blank
- E Value above quantitation range
- J Analyte detected below quantitation limits
- P Sample pH Not In Range
- RL Reporting Limit

Page 37 of 44

Hall Environmental Analysis Laboratory, Inc.

WO#: **2009004**

09-Sep-20

Client: LTE

Project: Chaco 2308 03L 405H

Sample ID: 2009004-001AMS	SampType: MS TestCode: EPA Method						od 8015M/D: Diesel Range Organics					
Client ID: Wash FS01	Batch	ID: 54 8	854	F								
Prep Date: 9/1/2020	Analysis Da	ate: 9/	1/2020	5	SeqNo: 2	499210	Units: mg/k	(g				
Analyte	Result	PQL	SPK value	SPK Ref Val	%REC	LowLimit	HighLimit	%RPD	RPDLimit	Qual		
Diesel Range Organics (DRO)	45	9.1	45.70	0	98.3	47.4	136					
Surr: DNOP	3.9		4.570		86.3	30.4	154					
Sample ID: 2009004-001AMSI	SampT	ype: MS	SD	Tes	tCode: El	PA Method	8015M/D: Die	esel Rang	e Organics			
Client ID: Wash FS01	Batch	ID: 54 8	854	F	RunNo: 7	1526						
Decem Deter 0/4/0000	A D	-4 01	4 10000		Samble: 0	100011	Linites	·				

Client ID: Wash FS01	Batch	atch ID: 54854 RunNo: 71526									
Prep Date: 9/1/2020	Analysis D	ate: 9/	1/2020	S	SeqNo: 2	499211	Units: mg/Kg				
Analyte	Result	PQL	SPK value	SPK Ref Val	%REC	LowLimit	HighLimit	%RPD	RPDLimit	Qual	
Diesel Range Organics (DRO)	48	9.8	48.92	0	99.0	47.4	136	7.51	43.4		
Surr: DNOP	4.3		4.892		86.9	30.4	154	0	0		

Sample ID: 2009004-021AMS	SampT	SampType: MS TestCode: EPA Method 8						d 8015M/D: Diesel Range Organics					
Client ID: Wash SW04	Batch	ID: 54	857	R	RunNo: 7	1526							
Prep Date: 9/1/2020	Analysis D	ate: 9/	2/2020	S	SeqNo: 24	499232	Units: mg/K	(g					
Analyte	Result	PQL	SPK value	SPK Ref Val	%REC	LowLimit	HighLimit	%RPD	RPDLimit	Qual			
Diesel Range Organics (DRO)	67	9.7	48.64	32.72	70.9	47.4	136						
Surr: DNOP	2.0		4.864		41.7	30.4	154						

Sample ID: 2009004-021AMSD	SampT	SampType: MSD TestCode: EPA Method 8015M/D: Diesel Range Organics								
Client ID: Wash SW04	Batch	ID: 54 8	857	R	tunNo: 7	1526				
Prep Date: 9/1/2020	Analysis D	ate: 9/	2/2020	SeqNo: 2499233 Units: mg/Kg						
Analyte	Result	PQL	SPK value	SPK Ref Val	%REC	LowLimit	HighLimit	%RPD	RPDLimit	Qual
Diesel Range Organics (DRO)	130	9.5	47.30	32.72	208	47.4	136	64.6	43.4	RS
Surr: DNOP	2.6		4.730		55.4	30.4	154	0	0	

Sample ID: LCS-54854	SampT	ype: LC	S	TestCode: EPA Method 8015M/D: Diesel Range Organics							
Client ID: LCSS	Batch ID: 54854 RunNo: 71526					1526					
Prep Date: 9/1/2020	Analysis Da	ate: 9/	1/2020	S	SeqNo: 24	499249	Units: mg/Kg				
Analyte	Result	PQL	SPK value	SPK Ref Val	%REC	LowLimit	HighLimit	%RPD	RPDLimit	Qual	
Diesel Range Organics (DRO)	49	10	50.00	0	98.0	70	130				
Surr: DNOP	4.2		5.000		84.5	30.4	154				

Sample ID: LCS-54857	SampType: LCS	TestCode: EPA Method 8015M/D: Diesel Range Organics				
Client ID: LCSS	Batch ID: 54857	RunNo: 71526				
Prep Date: 9/1/2020	Analysis Date: 9/2/2020	SeqNo: 2499250	Units: mg/Kg			
Analyte	Result PQL SPK value	SPK Ref Val %REC LowLimit	HighLimit %RPD RPDLimit Qual			

Qualifiers:

- Value exceeds Maximum Contaminant Level.
- D Sample Diluted Due to Matrix
- H Holding times for preparation or analysis exceeded
- ND Not Detected at the Reporting Limit
- PQL Practical Quanitative Limit

- B Analyte detected in the associated Method Blank
- E Value above quantitation range
- J Analyte detected below quantitation limits
- P Sample pH Not In Range
- RL Reporting Limit

Page 38 of 44

Hall Environmental Analysis Laboratory, Inc.

SampType: MBLK

6.8

WO#: **2009004**

09-Sep-20

Client: LTE

Sample ID: MB-54854

Surr: DNOP

Project: Chaco 2308 03L 405H

Sample ID: LCS-54857 SampType: LCS TestCode: EPA Method 8015M/D: Diesel Range Organics Client ID: LCSS Batch ID: 54857 RunNo: 71526 Prep Date: 9/1/2020 Analysis Date: 9/2/2020 SeqNo: 2499250 Units: mq/Kq SPK value SPK Ref Val %REC %RPD **RPDLimit** Analyte Result PQL LowLimit HighLimit Qual Diesel Range Organics (DRO) 49 10 50.00 Λ 98.0 70 130 Surr: DNOP 3.0 5.000 60.6 30.4 154

Client ID: PBS Batch ID: 54854 RunNo: 71526 Prep Date: 9/1/2020 Analysis Date: 9/1/2020 SeqNo: 2499251 Units: mg/Kg HighLimit Analyte Result PQL SPK value SPK Ref Val %REC LowLimit %RPD **RPDLimit** Qual Diesel Range Organics (DRO) ND 10 Motor Oil Range Organics (MRO) ND 50 Surr: DNOP 9.0 10.00 90.0 30.4 154

TestCode: EPA Method 8015M/D: Diesel Range Organics

Sample ID: MB-54857 SampType: MBLK TestCode: EPA Method 8015M/D: Diesel Range Organics Client ID: PBS Batch ID: 54857 RunNo: 71526 Prep Date: 9/1/2020 Analysis Date: 9/2/2020 SeqNo: 2499252 Units: mg/Kg Result PQL SPK value SPK Ref Val %REC LowLimit HighLimit %RPD **RPDLimit** Qual Diesel Range Organics (DRO) ND 10 Motor Oil Range Organics (MRO) ND 50

68.3

30.4

154

10.00

Sample ID: LCS-54907 SampType: LCS TestCode: EPA Method 8015M/D: Diesel Range Organics Client ID: LCSS Batch ID: 54907 RunNo: 71526 Prep Date: 9/2/2020 Analysis Date: 9/4/2020 SeqNo: 2502752 Units: %Rec Analyte Result SPK value SPK Ref Val %REC HighLimit %RPD **RPDLimit** Qual LowLimit Surr: DNOP 5.000 5.9 30.4 154

Sample ID: MB-54907 TestCode: EPA Method 8015M/D: Diesel Range Organics SampType: MBLK Client ID: PBS Batch ID: 54907 RunNo: 71526 Prep Date: 9/2/2020 Analysis Date: 9/4/2020 SeqNo: 2502753 Units: %Rec Result **PQL** SPK value SPK Ref Val %REC HighLimit %RPD **RPDLimit** Analyte LowLimit Qual Surr: DNOP 13 10.00 30.4 154

Qualifiers:

- Value exceeds Maximum Contaminant Level
- D Sample Diluted Due to Matrix
- H Holding times for preparation or analysis exceeded
- ND Not Detected at the Reporting Limit
- PQL Practical Quantitative Limit
- S % Recovery outside of range due to dilution or matrix

- B Analyte detected in the associated Method Blank
- E Value above quantitation range
- J Analyte detected below quantitation limits
- P Sample pH Not In Range
- RL Reporting Limit

Page 39 of 44

Hall Environmental Analysis Laboratory, Inc.

WO#: **2009004**

09-Sep-20

Client: LTE

Project: Chaco 2308 03L 405H

Sample ID: mb1 SampType: MBLK TestCode: EPA Method 8015D: Gasoline Range

Client ID: PBS Batch ID: G71524 RunNo: 71524

Prep Date: Analysis Date: 9/1/2020 SeqNo: 2498901 Units: mg/Kg

Analyte Result PQL SPK value SPK Ref Val %REC LowLimit HighLimit %RPD RPDLimit Qual

Gasoline Range Organics (GRO) ND 5.0

Surr: BFB 980 1000 98.0 75.3 105

Sample ID: 2.5ug gro Ics SampType: LCS TestCode: EPA Method 8015D: Gasoline Range

Client ID: LCSS Batch ID: G71524 RunNo: 71524

Prep Date: Analysis Date: 9/1/2020 SeqNo: 2498902 Units: mg/Kg

Analyte Result PQL SPK value SPK Ref Val %REC LowLimit HighLimit %RPD **RPDLimit** Qual 72.5 Gasoline Range Organics (GRO) 19 5.0 25.00 0 76.8 106 Surr: BFB 1100 105 75.3 105 S 1000

Qualifiers:

- Value exceeds Maximum Contaminant Level
- D Sample Diluted Due to Matrix
- H Holding times for preparation or analysis exceeded
- ND Not Detected at the Reporting Limit
- PQL Practical Quanitative Limit
- S % Recovery outside of range due to dilution or matrix

- B Analyte detected in the associated Method Blank
- E Value above quantitation range
- J Analyte detected below quantitation limits
- P Sample pH Not In Range
- RL Reporting Limit

Page 40 of 44

Hall Environmental Analysis Laboratory, Inc.

WO#: **2009004**

09-Sep-20

Client: LTE

Project: Chaco 2308 03L 405H

Sample ID: mb1 SampType: MBLK TestCode: EPA Method 8021B: Volatiles

Client ID: PBS Batch ID: R71524 RunNo: 71524

Prep Date: Analysis Date: 9/1/2020 SeqNo: 2498939 Units: mg/Kg

Analyte Result PQL SPK value SPK Ref Val %REC LowLimit HighLimit %RPD RPDLimit Qual

 Benzene
 ND
 0.025

 Toluene
 ND
 0.050

 Ethylbenzene
 ND
 0.050

 Xylenes, Total
 ND
 0.10

 Surr: 4-Bromofluorobenzene
 0.99
 1.000
 98.8
 80
 120

Sample ID: 100ng btex Icsb SampType: LCS TestCode: EPA Method 8021B: Volatiles

Client ID: LCSS Batch ID: R71524 RunNo: 71524

Prep Date: Analysis Date: 9/1/2020 SeqNo: 2498940 Units: mg/Kg

Fiep Date.	Allalysis	Jaie. 9	1/2020		eqivo. Z	490940	Office. Hig/h	.g		
Analyte	Result	PQL	SPK value	SPK Ref Val	%REC	LowLimit	HighLimit	%RPD	RPDLimit	Qual
Benzene	0.92	0.025	1.000	0	92.3	80	120			
Toluene	0.94	0.050	1.000	0	94.4	80	120			
Ethylbenzene	0.96	0.050	1.000	0	95.6	80	120			
Xylenes, Total	2.9	0.10	3.000	0	95.7	80	120			
Surr: 4-Bromofluorobenzene	1.0		1.000		100	80	120			

Sample ID: 2009004-001ams	SampT	ype: MS	3	Tes	TestCode: EPA Method 8021B: Volatiles						
Client ID: Wash FS01	Batch	Batch ID: R71524 RunNo: 71524									
Prep Date:	Analysis D	ate: 9/	1/2020	S	SeqNo: 2	498961	Units: mg/Kg				
Analyte	Result	PQL	SPK value	SPK Ref Val	%REC	LowLimit	HighLimit	%RPD	RPDLimit	Qual	
Benzene	0.87	0.022	0.8985	0	96.8	76.3	120				
Toluene	0.87	0.045	0.8985	0	96.8	78.5	120				
Ethylbenzene	0.88	0.045	0.8985	0	97.5	78.1	124				
Xylenes, Total	2.6	0.090	2.695	0	97.7	79.3	125				
Surr: 4-Bromofluorobenzene	0.96		0.8985		106	80	120				

Sample ID: 2009004-001amso	d SampT	ype: MS	SD	TestCode: EPA Method 8021B: Volatiles								
Client ID: Wash FS01	Batch	ID: R7	1524	F	RunNo: 71524							
Prep Date:	Analysis D	ate: 9/	1/2020	S	SeqNo: 2498962 Units: mg/K				(g			
Analyte	Result	PQL	SPK value	SPK Ref Val	%REC	LowLimit	HighLimit	%RPD	RPDLimit	Qual		
Benzene	0.86	0.022	0.8985	0	96.0	76.3	120	0.820	20			
Toluene	0.87	0.045	0.8985	0	96.6	78.5	120	0.217	20			
Ethylbenzene	0.88	0.045	0.8985	0	98.2	78.1	124	0.664	20			
Xylenes, Total	2.7	0.090	2.695	0	98.7	79.3	125	1.09	20			
Surr: 4-Bromofluorobenzene	0.98		0.8985		109	80	120	0	0			

Qualifiers:

* Value exceeds Maximum Contaminant Level

D Sample Diluted Due to Matrix

H Holding times for preparation or analysis exceeded

ND Not Detected at the Reporting Limit

PQL Practical Quanitative Limit

S % Recovery outside of range due to dilution or matrix

B Analyte detected in the associated Method Blank

E Value above quantitation range

J Analyte detected below quantitation limits

P Sample pH Not In Range

RL Reporting Limit

Page 41 of 44

Hall Environmental Analysis Laboratory, Inc.

WO#: **2009004**

09-Sep-20

Client: LTE

Project: Chaco 2308 03L 405H

Sample ID: 100ng lcs	Sampl	Гуре: LC	s	TestCode: EPA Method 8260B: Volatiles Short List						
Client ID: LCSS	Batc	h ID: R7	1559	F	RunNo: 7	1559				
Prep Date:	Analysis D	Date: 9/	1/2020	8	SeqNo: 2499776		776 Units: mg/Kg			
Analyte	Result	PQL	SPK value	SPK Ref Val	%REC	LowLimit	HighLimit	%RPD	RPDLimit	Qual
Benzene	0.89	0.025	1.000	0	88.7	70	130			
Toluene	1.1	0.050	1.000	0	106	70	130			
Surr: 1,2-Dichloroethane-d4	0.46		0.5000		91.8	70	130			
Surr: 4-Bromofluorobenzene	0.49		0.5000		98.4	70	130			
Surr: Dibromofluoromethane	0.45		0.5000		90.4	70	130			
Surr: Toluene-d8	0.52		0.5000		103	70	130			

Sample ID: 2009004-020ams	Samp ⁻	Гуре: М5	3	TestCode: EPA Method 8260B: Volatiles Short List						
Client ID: Wash SW03	Batc	h ID: R7	1559	F	RunNo: 7	1559				
Prep Date:	Analysis [Date: 9/	2/2020	9	SeqNo: 2	499779	Units: mg/K	(g		
Analyte	Result	PQL	SPK value	SPK Ref Val	%REC	LowLimit	HighLimit	%RPD	RPDLimit	Qual
Benzene	0.87	0.023	0.9381	0	92.3	67.9	137			
Toluene	1.0	0.047	0.9381	0	109	70	130			
Surr: 1,2-Dichloroethane-d4	0.43		0.4690		91.9	70	130			
Surr: 4-Bromofluorobenzene	0.45		0.4690		95.6	70	130			
Surr: Dibromofluoromethane	0.44		0.4690		94.3	70	130			
Surr: Toluene-d8	0.50		0.4690		106	70	130			

Sample ID: 2009004-020amsd	SampT	SampType: MSD TestCode: EPA Method 8260B: Volatiles Short List								
Client ID: Wash SW03	Batch	n ID: R7	1559	RunNo: 71559						
Prep Date:	Analysis D	ate: 9/ 2	2/2020	8	SeqNo: 2	499781	Units: mg/K	g		
Analyte	Result	PQL	SPK value	SPK Ref Val	%REC	LowLimit	HighLimit	%RPD	RPDLimit	Qual
Benzene	0.82	0.023	0.9381	0	87.0	67.9	137	5.91	20	
Toluene	0.95	0.047	0.9381	0	102	70	130	6.92	20	
Surr: 1,2-Dichloroethane-d4	0.43		0.4690		91.4	70	130	0	0	
Surr: 4-Bromofluorobenzene	0.45		0.4690		96.8	70	130	0	0	
Surr: Dibromofluoromethane	0.43		0.4690		92.5	70	130	0	0	
Surr: Toluene-d8	0.48		0.4690		102	70	130	0	0	

Sample ID: mb1	SampT	уре: МЕ	BLK	TestCode: EPA Method 8260B: Volatiles Short List										
Client ID: PBS	Batch	n ID: R7	1559	R	tunNo: 7	1559								
Prep Date:	Analysis D	oate: 9/	1/2020	S	SeqNo: 2499798			Units: mg/Kg						
Analyte	Result	PQL	SPK value	SPK Ref Val	%REC	LowLimit	HighLimit	%RPD	RPDLimit	Qual				
Benzene	ND	0.025												
Toluene	ND	0.050												
Ethylbenzene	ND	0.050												
Xylenes, Total	ND	0.10												

Qualifiers:

- Value exceeds Maximum Contaminant Level.
- D Sample Diluted Due to Matrix
- H Holding times for preparation or analysis exceeded
- ND Not Detected at the Reporting Limit
- PQL Practical Quanitative Limit

- B Analyte detected in the associated Method Blank
- E Value above quantitation range
- J Analyte detected below quantitation limits
- P Sample pH Not In Range
- RL Reporting Limit

Page 42 of 44

Hall Environmental Analysis Laboratory, Inc.

WO#: **2009004 09-Sep-20**

Client: LTE

Project: Chaco 2308 03L 405H

Sample ID: mb1 SampType: MBLK TestCode: EPA Method 8260B: Volatiles Short List Client ID: PBS Batch ID: R71559 RunNo: 71559 Prep Date: Analysis Date: 9/1/2020 SeqNo: 2499798 Units: mg/Kg Analyte Result SPK value SPK Ref Val %REC LowLimit HighLimit %RPD **RPDLimit** Qual Surr: 1,2-Dichloroethane-d4 0.47 0.5000 94.9 70 130 Surr: 4-Bromofluorobenzene 0.50 0.5000 100 70 130 Surr: Dibromofluoromethane 0.45 0.5000 90.4 70 130 Surr: Toluene-d8 0.52 0.5000 103 70 130

Qualifiers:

- Value exceeds Maximum Contaminant Level.
- D Sample Diluted Due to Matrix
- H Holding times for preparation or analysis exceeded
- ND Not Detected at the Reporting Limit
- PQL Practical Quanitative Limit

- B Analyte detected in the associated Method Blank
- E Value above quantitation range
- J Analyte detected below quantitation limits
- P Sample pH Not In Range
- RL Reporting Limit

Page 43 of 44

Hall Environmental Analysis Laboratory, Inc.

530

WO#: **2009004**

09-Sep-20

Client: LTE

Surr: BFB

Project: Chaco 2308 03L 405H

Sample ID: 2.5ug gro Ics SampType: LCS TestCode: EPA Method 8015D Mod: Gasoline Range Client ID: LCSS Batch ID: G71559 RunNo: 71559 Prep Date: Analysis Date: 9/1/2020 SeqNo: 2499999 Units: mq/Kq SPK value SPK Ref Val %REC %RPD **RPDLimit** Analyte Result PQL LowLimit HighLimit Qual 25.00 Gasoline Range Organics (GRO) 24 5.0 Λ 96.5 70 130 Surr: BFB 470 500.0 93.5 70 130

Sample ID: 2009004-021ams TestCode: EPA Method 8015D Mod: Gasoline Range SampType: MS Client ID: Wash SW04 Batch ID: G71559 RunNo: 71559 Prep Date: SeqNo: 2500002 Analysis Date: 9/1/2020 Units: mg/Kg Analyte Result PQL SPK value SPK Ref Val %REC LowLimit HighLimit %RPD **RPDLimit** Qual Gasoline Range Organics (GRO) 25 5.4 27.12 O 92.8 49.2 122

97.8

70

130

542.3

Sample ID: 2009004-021amsd SampType: MSD TestCode: EPA Method 8015D Mod: Gasoline Range Client ID: Wash SW04 Batch ID: G71559 RunNo: 71559 Prep Date: Analysis Date: 9/1/2020 SeqNo: 2500003 Units: mg/Kg Result SPK value SPK Ref Val %REC HighLimit %RPD **RPDLimit** Analyte PQL LowLimit Qual Gasoline Range Organics (GRO) 24 5.4 27.12 0 89.2 49.2 122 4.00 20 Surr: BFB 70 510 0 542.3 93.5 130 0


Sample ID: mb1 TestCode: EPA Method 8015D Mod: Gasoline Range SampType: MBLK Client ID: PBS Batch ID: G71559 RunNo: 71559 Prep Date: Analysis Date: 9/1/2020 SeqNo: 2500019 Units: mg/Kg SPK value SPK Ref Val %REC HighLimit %RPD **RPDLimit** Analyte Result PQL LowLimit Qual Gasoline Range Organics (GRO) ND 5.0 Surr: BFB 500 500.0 99.1 70 130

Qualifiers:

- Value exceeds Maximum Contaminant Level
- D Sample Diluted Due to Matrix
- H Holding times for preparation or analysis exceeded
- ND Not Detected at the Reporting Limit
- PQL Practical Quantitative Limit
- S % Recovery outside of range due to dilution or matrix

- B Analyte detected in the associated Method Blank
- E Value above quantitation range
- J Analyte detected below quantitation limits
- P Sample pH Not In Range
- RL Reporting Limit

Page 44 of 44



Hall Environmental Analysis Laboratory 4901 Hawkins NE Albuquerque, NM 87109

TEL: 505-345-3975 FAX: 505-345-4107 Website: clients.hallenvironmental.com

Sample Log-In Check List

Client Name: LTE	Work Ore	der Number: 20	09004		RcptNo:	1
Received By: Cheyenne C	ason 9/1/2020 8	:00:00 AM				
Completed By: Isaiah Ortiz	9/1/2020 8	22:38 AM		I- C	1-2	
Reviewed By: STA	9.1.20 9:45					
Chain of Custody						
1. Is Chain of Custody complet	e?	Ye	s 🗸	No 🗌	Not Present	
2. How was the sample delivered	ed?	Co	urier			
Log In						
3. Was an attempt made to coo	ol the samples?	Ye	s 🗸	No 🗌	NA 🗆	
4. Were all samples received at	a temperature of >0° C to 6	.0°C Ye	s 🗸	No 🗌	NA 🗆	
5. Sample(s) in proper containe	er(s)?	Ye	s V	No 🗌		
6. Sufficient sample volume for	indicated test(s)?	Yes	~	No 🗌		
7. Are samples (except VOA an	d ONG) properly preserved?	Yes	~	No 🗌		
8. Was preservative added to be	ottles?	Yes		No 🔽	NA 🗆	
9. Received at least 1 vial with h	neadspace <1/4" for AQ VOA	? Yes		No 🗆	NA 🗸	
10. Were any sample containers		Ye	s 🗆	No 🗸		
					# of preserved bottles checked	
 Does paperwork match bottle (Note discrepancies on chain 		Yes	V	No 🗆	for pH:	12 unless noted)
12. Are matrices correctly identific	ed on Chain of Custody?	Yes	V	No 🗌	Adjusted?	
13. Is it clear what analyses were	requested?	Yes	~	No 🗌		
 Were all holding times able to (If no, notify customer for aut) 		Yes	~	No 🗌	Checked by:	9/1/20
Special Handling (if appli	cable)					
15. Was client notified of all disc	repancies with this order?	Ye	s 🗌	No 🗌	NA 🗸	
Person Notified:		Date:				
By Whom:		Via: ef	Mail 🗌	Phone Fax	In Person	
Regarding:						
Client Instructions:						
16. Additional remarks:						
17. Cooler Information						
A STATE OF THE PERSON AND PROPERTY OF THE PERSON AND PERSON AN		eal No Seal	Date	Signed By		
1 4.3 G	Good Yes					

Turn-Around Time: Chain-of-Custody Record Rush 14-hour HALL ENVIRONMENTAL Client: TE ☐ Standard ANALYSIS LABORATORY Project Name: Quaco 2308 03L 405H www.hallenvironmental.com Mailing Address: 848 E > 4 Ac 4901 Hawkins NE - Albuquerque, NM 87109 Project #: Tel. 505-345-3975 Fax 505-345-4107 099520004 Phone #: **Analysis Request** Shude Comtenvicon Project Manager: email or Fax#: CI)F, Br, NO3, NO2, PO4, SO4 Total Coliform (Present/Absent) FPH:8015D(GRO / DRO / MRO) 8081 Pesticides/8082 PCB's TMB's (8021) Style QA/QC Package: PAHs by 8310 or 8270SIMS Standard ☐ Level 4 (Full Validation) Accreditation:

Az Compliance EDB (Method 504.1) Sampler: 8270 (Semi-VOA) □ NELAC ☐ Other On Ice: BTEX MTBE / RCRA 8 Metals ☐ EDD (Type) # of Coolers: 2 8260 (VOA) Cooler Temp(including CF): See Pendo TOG 9004 Container Preservative Sample Name Date Time Matrix Type and # Type FSOLA WASH FSOI 1-407 10 1000 001 1005 100% 1010 1015 FS06 101 F907 1001 F508 1025 WASH F509 1030 1038 WASH 1042 WASH

7757 Hemarks: 4.2 +0

Remarks:

4.2 +0.1=4.3 3.1+0.1=3.2

Client:	Chain LTI		ustody Record	Turn-Around Standard Project Nam		Next Day	HALL ENVIRONMENT ANALYSIS LABORATO												
Mailing	Address	s:		6	Tuco 23	08 07L 405H	www.hallenvironmental.com					:							
				Project #:			4901 Hawkins NE - Albuquerque, NM 87109 Tel. 505-345-3975 Fax 505-345-4107												
Phone	#:				09952	10004	Analysis Request					4.							
email o	r Fax#:			Project Manager:			1	0					SO4			ent)			
QA/QC ⊮⊈Star	Package: ndard		☐ Level 4 (Full Validation)	Sampler: 5 Hyde			's (8021)	/ DRO / MRO)	PCB's		8270SIMS		04,			Coliform (Present/Absent)			
Accred		☐ Az Co	ompliance r	Sampler: 5 Hyder On Ice: □ Yes □ No			/ TMB'		s/8082	(04.1)	or 827		, NO ₂ ,		(A)	Preser			
□ EDE	(Type)			# of Coolers:		MTBE / NO Sticides/Restrictes/Res				orm (
Date	Time	Matrix	Sample Name	Cooler Temp Container Type and #	Preservative Type		BTEX/ M	7	8081 Pesticides/8082	EDB (Method 504.1)	PAHs by 8310 or	RCRA 8 M	ClyF, Br, NO3, NO2, F	8260 (VOA)	8270 (Semi-VOA)	Total Colife			
8/31	1150	5011	WASH SWOS	1407	-	075	×	K					D/						
1	1154	- 1	WA915W05		1	026	1	1		1			4						
	1200		WASH SWID			077													
	1204		WASH SWILL			078													
	1210		WASH SWIZ			079													
	1215		WASH SW13			036													
	1300		WASH SWIF			031													54
	1225		WASH SWIS			032		1											
	1230		WASH SU16			0.33								-					
	1235		WASH SUIF			034		1											
1/	1600		SPOI			035							1		10				
0	1615	7	5903	W.	1	036	V	4					4						
Date:	Time: 1751 Time: 10#	Relinquish	311	Received by:	Via:	Date Time 8/31/2020 1/757 Date Time	Rer 4	nark	s: LO.	15	4.3								50°C
931/20	1964	1in	istu Walt	an a	ann	9/1/20 0800													



Hall Environmental Analysis Laboratory 4901 Hawkins NE Albuquerque, NM 87109 TEL: 505-345-3975 FAX: 505-345-4107 Website: clients.hallenvironmental.com

September 11, 2020

Stuart Hyde

LTE

848 East 2nd Avenue

Durango, CO 81301

TEL: (970) 946-1093

FAX:

RE: Chaco 2308 3L 405H OrderNo.: 2009304

Dear Stuart Hyde:

Hall Environmental Analysis Laboratory received 25 sample(s) on 9/4/2020 for the analyses presented in the following report.

These were analyzed according to EPA procedures or equivalent. To access our accredited tests please go to www.hallenvironmental.com or the state specific web sites. In order to properly interpret your results, it is imperative that you review this report in its entirety. See the sample checklist and/or the Chain of Custody for information regarding the sample receipt temperature and preservation. Data qualifiers or a narrative will be provided if the sample analysis or analytical quality control parameters require a flag. When necessary, data qualifiers are provided on both the sample analysis report and the QC summary report, both sections should be reviewed. All samples are reported, as received, unless otherwise indicated. Lab measurement of analytes considered field parameters that require analysis within 15 minutes of sampling such as pH and residual chlorine are qualified as being analyzed outside of the recommended holding time.

Please don't hesitate to contact HEAL for any additional information or clarifications.

ADHS Cert #AZ0682 -- NMED-DWB Cert #NM9425 -- NMED-Micro Cert #NM0901

Sincerely,

Andy Freeman

Laboratory Manager

andyl

4901 Hawkins NE

Albuquerque, NM 87109

Date Reported: 9/11/2020

Hall Environmental Analysis Laboratory, Inc.

CLIENT: LTE Client Sample ID: SW Area SW01

Project: Chaco 2308 3L 405H **Collection Date:** 9/3/2020 10:30:00 AM

Lab ID: 2009304-001 **Matrix:** MEOH (SOIL) **Received Date:** 9/4/2020 8:00:00 AM

Analyses	Result	RL Qu	al Units	DF	Date Analyzed
EPA METHOD 8015M/D: DIESEL RANGE ORGA	ANICS				Analyst: mb
Diesel Range Organics (DRO)	ND	9.7	mg/Kg	1	9/6/2020 6:28:58 AM
Motor Oil Range Organics (MRO)	ND	48	mg/Kg	1	9/6/2020 6:28:58 AM
Surr: DNOP	69.3	30.4-154	%Rec	1	9/6/2020 6:28:58 AM
EPA METHOD 8015D: GASOLINE RANGE					Analyst: RAA
Gasoline Range Organics (GRO)	ND	4.0	mg/Kg	1	9/5/2020 1:21:22 AM
Surr: BFB	93.9	75.3-105	%Rec	1	9/5/2020 1:21:22 AM
EPA METHOD 8021B: VOLATILES					Analyst: RAA
Benzene	ND	0.020	mg/Kg	1	9/5/2020 1:21:22 AM
Toluene	ND	0.040	mg/Kg	1	9/5/2020 1:21:22 AM
Ethylbenzene	ND	0.040	mg/Kg	1	9/5/2020 1:21:22 AM
Xylenes, Total	ND	0.080	mg/Kg	1	9/5/2020 1:21:22 AM
Surr: 4-Bromofluorobenzene	99.1	80-120	%Rec	1	9/5/2020 1:21:22 AM
EPA METHOD 300.0: ANIONS					Analyst: MRA
Chloride	1000	60	mg/Kg	20	9/6/2020 4:00:29 AM

Refer to the QC Summary report and sample login checklist for flagged QC data and preservation information.

Qualifiers:

- Value exceeds Maximum Contaminant Level.
- D Sample Diluted Due to Matrix
- H Holding times for preparation or analysis exceeded
- ND Not Detected at the Reporting Limit
- PQL Practical Quanitative Limit
- S % Recovery outside of range due to dilution or matrix

- B Analyte detected in the associated Method Blank
- E Value above quantitation range
- J Analyte detected below quantitation limits
- P Sample pH Not In Range
- RL Reporting Limit

Page 1 of 37

Date Reported: 9/11/2020

Hall Environmental Analysis Laboratory, Inc.

CLIENT: LTE Client Sample ID: SW Area SW02

Project: Chaco 2308 3L 405H **Collection Date:** 9/3/2020 10:33:00 AM

Lab ID: 2009304-002 **Matrix:** MEOH (SOIL) **Received Date:** 9/4/2020 8:00:00 AM

Analyses	Result	RL Qu	al Units	DF	Date Analyzed
EPA METHOD 8015M/D: DIESEL RANGE ORG	ANICS				Analyst: mb
Diesel Range Organics (DRO)	ND	9.7	mg/Kg	1	9/6/2020 7:41:43 AM
Motor Oil Range Organics (MRO)	ND	48	mg/Kg	1	9/6/2020 7:41:43 AM
Surr: DNOP	65.4	30.4-154	%Rec	1	9/6/2020 7:41:43 AM
EPA METHOD 8015D: GASOLINE RANGE					Analyst: RAA
Gasoline Range Organics (GRO)	ND	3.7	mg/Kg	1	9/5/2020 1:44:44 AM
Surr: BFB	94.2	75.3-105	%Rec	1	9/5/2020 1:44:44 AM
EPA METHOD 8021B: VOLATILES					Analyst: RAA
Benzene	ND	0.019	mg/Kg	1	9/5/2020 1:44:44 AM
Toluene	ND	0.037	mg/Kg	1	9/5/2020 1:44:44 AM
Ethylbenzene	ND	0.037	mg/Kg	1	9/5/2020 1:44:44 AM
Xylenes, Total	ND	0.075	mg/Kg	1	9/5/2020 1:44:44 AM
Surr: 4-Bromofluorobenzene	98.0	80-120	%Rec	1	9/5/2020 1:44:44 AM
EPA METHOD 300.0: ANIONS					Analyst: CAS
Chloride	280	60	mg/Kg	20	9/6/2020 11:47:02 AM

Refer to the QC Summary report and sample login checklist for flagged QC data and preservation information.

Qualifiers:

- Value exceeds Maximum Contaminant Level.
- D Sample Diluted Due to Matrix
- H Holding times for preparation or analysis exceeded
- ND Not Detected at the Reporting Limit
- PQL Practical Quanitative Limit
- S % Recovery outside of range due to dilution or matrix

- B Analyte detected in the associated Method Blank
- E Value above quantitation range
- J Analyte detected below quantitation limits
- P Sample pH Not In Range
- RL Reporting Limit

Page 2 of 37

Date Reported: 9/11/2020

Hall Environmental Analysis Laboratory, Inc.

CLIENT: LTE Client Sample ID: SW Area SW03

Project: Chaco 2308 3L 405H **Collection Date:** 9/3/2020 10:36:00 AM

Lab ID: 2009304-003 **Matrix:** MEOH (SOIL) **Received Date:** 9/4/2020 8:00:00 AM

Analyses	Result	RL Qu	al Units	DF	Date Analyzed
EPA METHOD 8015M/D: DIESEL RANGE ORG	ANICS				Analyst: mb
Diesel Range Organics (DRO)	ND	9.5	mg/Kg	1	9/6/2020 8:30:18 AM
Motor Oil Range Organics (MRO)	ND	47	mg/Kg	1	9/6/2020 8:30:18 AM
Surr: DNOP	78.1	30.4-154	%Rec	1	9/6/2020 8:30:18 AM
EPA METHOD 8015D: GASOLINE RANGE					Analyst: RAA
Gasoline Range Organics (GRO)	ND	4.0	mg/Kg	1	9/5/2020 2:08:15 AM
Surr: BFB	93.7	75.3-105	%Rec	1	9/5/2020 2:08:15 AM
EPA METHOD 8021B: VOLATILES					Analyst: RAA
Benzene	ND	0.020	mg/Kg	1	9/5/2020 2:08:15 AM
Toluene	ND	0.040	mg/Kg	1	9/5/2020 2:08:15 AM
Ethylbenzene	ND	0.040	mg/Kg	1	9/5/2020 2:08:15 AM
Xylenes, Total	ND	0.081	mg/Kg	1	9/5/2020 2:08:15 AM
Surr: 4-Bromofluorobenzene	98.2	80-120	%Rec	1	9/5/2020 2:08:15 AM
EPA METHOD 300.0: ANIONS					Analyst: CAS
Chloride	630	60	mg/Kg	20	9/6/2020 12:24:15 PM

Refer to the QC Summary report and sample login checklist for flagged QC data and preservation information.

Qualifiers:

- Value exceeds Maximum Contaminant Level.
- D Sample Diluted Due to Matrix
- H Holding times for preparation or analysis exceeded
- ND Not Detected at the Reporting Limit
- PQL Practical Quanitative Limit
- S % Recovery outside of range due to dilution or matrix

- B Analyte detected in the associated Method Blank
- E Value above quantitation range
- J Analyte detected below quantitation limits
- P Sample pH Not In Range
- RL Reporting Limit

Page 3 of 37

Hall Environmental Analysis Laboratory, Inc.

Date Reported: 9/11/2020

CLIENT: LTE Client Sample ID: SW Area SW04

Project: Chaco 2308 3L 405H **Collection Date:** 9/3/2020 10:40:00 AM

Lab ID: 2009304-004 Matrix: MEOH (SOIL) Received Date: 9/4/2020 8:00:00 AM

Analyses	Result	RL Qu	al Units	DF	Date Analyzed
EPA METHOD 8015M/D: DIESEL RANGE ORG	SANICS				Analyst: mb
Diesel Range Organics (DRO)	ND	9.7	mg/Kg	1	9/6/2020 8:54:29 AM
Motor Oil Range Organics (MRO)	ND	48	mg/Kg	1	9/6/2020 8:54:29 AM
Surr: DNOP	67.4	30.4-154	%Rec	1	9/6/2020 8:54:29 AM
EPA METHOD 8015D: GASOLINE RANGE					Analyst: RAA
Gasoline Range Organics (GRO)	ND	4.0	mg/Kg	1	9/5/2020 2:31:51 AM
Surr: BFB	93.9	75.3-105	%Rec	1	9/5/2020 2:31:51 AM
EPA METHOD 8021B: VOLATILES					Analyst: RAA
Benzene	ND	0.020	mg/Kg	1	9/5/2020 2:31:51 AM
Toluene	ND	0.040	mg/Kg	1	9/5/2020 2:31:51 AM
Ethylbenzene	ND	0.040	mg/Kg	1	9/5/2020 2:31:51 AM
Xylenes, Total	ND	0.081	mg/Kg	1	9/5/2020 2:31:51 AM
Surr: 4-Bromofluorobenzene	98.4	80-120	%Rec	1	9/5/2020 2:31:51 AM
EPA METHOD 300.0: ANIONS					Analyst: CAS
Chloride	1000	60	mg/Kg	20	9/6/2020 1:01:27 PM

Refer to the QC Summary report and sample login checklist for flagged QC data and preservation information.

Qualifiers:

- Value exceeds Maximum Contaminant Level.
- D Sample Diluted Due to Matrix
- H Holding times for preparation or analysis exceeded
- ND Not Detected at the Reporting Limit
- PQL Practical Quanitative Limit
- S % Recovery outside of range due to dilution or matrix

- B Analyte detected in the associated Method Blank
- E Value above quantitation range
- J Analyte detected below quantitation limits
- P Sample pH Not In Range
- RL Reporting Limit

Page 4 of 37

2009304-005

Lab ID:

Chloride

Analytical Report Lab Order 2009304

Received Date: 9/4/2020 8:00:00 AM

Date Reported: 9/11/2020

9/6/2020 1:13:52 PM

Hall Environmental Analysis Laboratory, Inc.

CLIENT: LTE Client Sample ID: SW Area SW05

Project: Chaco 2308 3L 405H Collection Date: 9/3/2020 10:43:00 AM Matrix: MEOH (SOIL)

Result **RL Qual Units** DF **Date Analyzed** Analyses **EPA METHOD 8015M/D: DIESEL RANGE ORGANICS** Analyst: mb Diesel Range Organics (DRO) ND 9.2 mg/Kg 1 9/6/2020 9:18:52 AM Motor Oil Range Organics (MRO) ND 46 mg/Kg 1 9/6/2020 9:18:52 AM Surr: DNOP 59.9 30.4-154 %Rec 1 9/6/2020 9:18:52 AM **EPA METHOD 8015D: GASOLINE RANGE** Analyst: NSB Gasoline Range Organics (GRO) ND 9/6/2020 3:22:31 AM 4.0 mg/Kg 1 Surr: BFB 93.0 75.3-105 %Rec 1 9/6/2020 3:22:31 AM **EPA METHOD 8021B: VOLATILES** Analyst: NSB Benzene ND 0.020 mg/Kg 9/6/2020 3:22:31 AM 1 Toluene ND 0.040 mg/Kg 1 9/6/2020 3:22:31 AM Ethylbenzene ND 0.040 mg/Kg 1 9/6/2020 3:22:31 AM Xylenes, Total ND 0.080 mg/Kg 1 9/6/2020 3:22:31 AM Surr: 4-Bromofluorobenzene 97.4 80-120 %Rec 1 9/6/2020 3:22:31 AM **EPA METHOD 300.0: ANIONS** Analyst: CAS

ND

60

ma/Ka

20

Refer to the QC Summary report and sample login checklist for flagged QC data and preservation information.

Qualifiers:

- Value exceeds Maximum Contaminant Level.
- D Sample Diluted Due to Matrix
- Н Holding times for preparation or analysis exceeded
- ND Not Detected at the Reporting Limit
- Practical Quanitative Limit
- % Recovery outside of range due to dilution or matrix

- Analyte detected in the associated Method Blank
- E Value above quantitation range
- J Analyte detected below quantitation limits
- Sample pH Not In Range
- Reporting Limit RL

Page 5 of 37

Date Reported: 9/11/2020

Hall Environmental Analysis Laboratory, Inc.

CLIENT: LTE Client Sample ID: SW Area SW06

Project: Chaco 2308 3L 405H **Collection Date:** 9/3/2020 10:46:00 AM

Lab ID: 2009304-006 **Matrix:** MEOH (SOIL) **Received Date:** 9/4/2020 8:00:00 AM

Analyses	Result	RL Qu	al Units	DF	Date Analyzed
EPA METHOD 8015M/D: DIESEL RANGE ORG	SANICS				Analyst: mb
Diesel Range Organics (DRO)	ND	9.8	mg/Kg	1	9/6/2020 9:43:07 AM
Motor Oil Range Organics (MRO)	ND	49	mg/Kg	1	9/6/2020 9:43:07 AM
Surr: DNOP	68.1	30.4-154	%Rec	1	9/6/2020 9:43:07 AM
EPA METHOD 8015D: GASOLINE RANGE					Analyst: NSB
Gasoline Range Organics (GRO)	ND	3.6	mg/Kg	1	9/6/2020 3:46:04 AM
Surr: BFB	95.2	75.3-105	%Rec	1	9/6/2020 3:46:04 AM
EPA METHOD 8021B: VOLATILES					Analyst: NSB
Benzene	ND	0.018	mg/Kg	1	9/6/2020 3:46:04 AM
Toluene	ND	0.036	mg/Kg	1	9/6/2020 3:46:04 AM
Ethylbenzene	ND	0.036	mg/Kg	1	9/6/2020 3:46:04 AM
Xylenes, Total	ND	0.071	mg/Kg	1	9/6/2020 3:46:04 AM
Surr: 4-Bromofluorobenzene	99.3	80-120	%Rec	1	9/6/2020 3:46:04 AM
EPA METHOD 300.0: ANIONS					Analyst: CAS
Chloride	ND	60	mg/Kg	20	9/6/2020 1:51:06 PM

Refer to the QC Summary report and sample login checklist for flagged QC data and preservation information.

Qualifiers:

- Value exceeds Maximum Contaminant Level.
- D Sample Diluted Due to Matrix
- H Holding times for preparation or analysis exceeded
- ND Not Detected at the Reporting Limit
- PQL Practical Quanitative Limit
- S % Recovery outside of range due to dilution or matrix

- B Analyte detected in the associated Method Blank
- E Value above quantitation range
- J Analyte detected below quantitation limits
- P Sample pH Not In Range
- RL Reporting Limit

Page 6 of 37

Date Reported: 9/11/2020

Hall Environmental Analysis Laboratory, Inc.

CLIENT: LTE Client Sample ID: SW Area SW07

 Project:
 Chaco 2308 3L 405H
 Collection Date: 9/3/2020 10:50:00 AM

 Lab ID:
 2009304-007
 Matrix: MEOH (SOIL)
 Received Date: 9/4/2020 8:00:00 AM

Analyses	Result	RL Qu	al Units	DF	Date Analyzed
EPA METHOD 8015M/D: DIESEL RANGE ORG	SANICS				Analyst: mb
Diesel Range Organics (DRO)	ND	9.8	mg/Kg	1	9/6/2020 10:07:32 AM
Motor Oil Range Organics (MRO)	ND	49	mg/Kg	1	9/6/2020 10:07:32 AM
Surr: DNOP	63.9	30.4-154	%Rec	1	9/6/2020 10:07:32 AM
EPA METHOD 8015D: GASOLINE RANGE					Analyst: NSB
Gasoline Range Organics (GRO)	ND	3.8	mg/Kg	1	9/6/2020 4:09:26 AM
Surr: BFB	92.0	75.3-105	%Rec	1	9/6/2020 4:09:26 AM
EPA METHOD 8021B: VOLATILES					Analyst: NSB
Benzene	ND	0.019	mg/Kg	1	9/6/2020 4:09:26 AM
Toluene	ND	0.038	mg/Kg	1	9/6/2020 4:09:26 AM
Ethylbenzene	ND	0.038	mg/Kg	1	9/6/2020 4:09:26 AM
Xylenes, Total	ND	0.077	mg/Kg	1	9/6/2020 4:09:26 AM
Surr: 4-Bromofluorobenzene	97.2	80-120	%Rec	1	9/6/2020 4:09:26 AM
EPA METHOD 300.0: ANIONS					Analyst: CAS
Chloride	ND	60	mg/Kg	20	9/6/2020 2:03:30 PM

Refer to the QC Summary report and sample login checklist for flagged QC data and preservation information.

Qualifiers:

- Value exceeds Maximum Contaminant Level.
- D Sample Diluted Due to Matrix
- H Holding times for preparation or analysis exceeded
- ND Not Detected at the Reporting Limit
- PQL Practical Quanitative Limit
- S % Recovery outside of range due to dilution or matrix

- B Analyte detected in the associated Method Blank
- E Value above quantitation range
- J Analyte detected below quantitation limits
- P Sample pH Not In Range
- RL Reporting Limit

Page 7 of 37

Date Reported: 9/11/2020

Hall Environmental Analysis Laboratory, Inc.

CLIENT: LTE Client Sample ID: SW Area SW08

Project: Chaco 2308 3L 405H **Collection Date:** 9/3/2020 10:53:00 AM

Lab ID: 2009304-008 **Matrix:** MEOH (SOIL) **Received Date:** 9/4/2020 8:00:00 AM

Analyses	Result	RL Qu	al Units	DF	Date Analyzed
EPA METHOD 8015M/D: DIESEL RANGE ORG	ANICS				Analyst: mb
Diesel Range Organics (DRO)	ND	9.6	mg/Kg	1	9/6/2020 10:31:48 AM
Motor Oil Range Organics (MRO)	ND	48	mg/Kg	1	9/6/2020 10:31:48 AM
Surr: DNOP	97.3	30.4-154	%Rec	1	9/6/2020 10:31:48 AM
EPA METHOD 8015D: GASOLINE RANGE					Analyst: NSB
Gasoline Range Organics (GRO)	ND	5.0	mg/Kg	1	9/6/2020 4:32:50 AM
Surr: BFB	96.1	75.3-105	%Rec	1	9/6/2020 4:32:50 AM
EPA METHOD 8021B: VOLATILES					Analyst: NSB
Benzene	ND	0.025	mg/Kg	1	9/6/2020 4:32:50 AM
Toluene	ND	0.050	mg/Kg	1	9/6/2020 4:32:50 AM
Ethylbenzene	ND	0.050	mg/Kg	1	9/6/2020 4:32:50 AM
Xylenes, Total	ND	0.10	mg/Kg	1	9/6/2020 4:32:50 AM
Surr: 4-Bromofluorobenzene	98.8	80-120	%Rec	1	9/6/2020 4:32:50 AM
EPA METHOD 300.0: ANIONS					Analyst: CAS
Chloride	ND	60	mg/Kg	20	9/6/2020 2:15:55 PM

Refer to the QC Summary report and sample login checklist for flagged QC data and preservation information.

Qualifiers:

- Value exceeds Maximum Contaminant Level.
- D Sample Diluted Due to Matrix
- H Holding times for preparation or analysis exceeded
- ND Not Detected at the Reporting Limit
- PQL Practical Quanitative Limit
- S % Recovery outside of range due to dilution or matrix

- B Analyte detected in the associated Method Blank
- E Value above quantitation range
- J Analyte detected below quantitation limits
- P Sample pH Not In Range
- RL Reporting Limit

Page 8 of 37

Date Reported: 9/11/2020

Hall Environmental Analysis Laboratory, Inc.

CLIENT: LTE Client Sample ID: SW Area SW09

 Project:
 Chaco 2308 3L 405H
 Collection Date: 9/3/2020 10:56:00 AM

 Lab ID:
 2009304-009
 Matrix: MEOH (SOIL)
 Received Date: 9/4/2020 8:00:00 AM

Result **RL Qual Units** DF **Date Analyzed** Analyses **EPA METHOD 8015M/D: DIESEL RANGE ORGANICS** Analyst: mb Diesel Range Organics (DRO) ND 9.4 mg/Kg 1 9/6/2020 10:56:24 AM Motor Oil Range Organics (MRO) ND 47 mg/Kg 1 9/6/2020 10:56:24 AM Surr: DNOP 77.3 30.4-154 %Rec 1 9/6/2020 10:56:24 AM **EPA METHOD 8015D: GASOLINE RANGE** Analyst: NSB Gasoline Range Organics (GRO) ND 9/6/2020 4:56:12 AM 3.5 mg/Kg 1 Surr: BFB 95.5 75.3-105 %Rec 1 9/6/2020 4:56:12 AM **EPA METHOD 8021B: VOLATILES** Analyst: NSB Benzene ND 0.017 mg/Kg 9/6/2020 4:56:12 AM 1 Toluene ND 0.035 mg/Kg 1 9/6/2020 4:56:12 AM Ethylbenzene ND 0.035 mg/Kg 1 9/6/2020 4:56:12 AM Xylenes, Total ND 0.070 mg/Kg 1 9/6/2020 4:56:12 AM Surr: 4-Bromofluorobenzene 100 80-120 %Rec 1 9/6/2020 4:56:12 AM **EPA METHOD 300.0: ANIONS** Analyst: CAS Chloride 270 60 9/6/2020 2:28:19 PM ma/Ka 20

Refer to the QC Summary report and sample login checklist for flagged QC data and preservation information.

Qualifiers:

- Value exceeds Maximum Contaminant Level.
- D Sample Diluted Due to Matrix
- H Holding times for preparation or analysis exceeded
- ND Not Detected at the Reporting Limit
- PQL Practical Quanitative Limit
- S % Recovery outside of range due to dilution or matrix

- B Analyte detected in the associated Method Blank
- E Value above quantitation range
- J Analyte detected below quantitation limits
- P Sample pH Not In Range
- RL Reporting Limit

Page 9 of 37

Date Reported: 9/11/2020

Hall Environmental Analysis Laboratory, Inc.

CLIENT: LTE Client Sample ID: SW Area FS01

 Project:
 Chaco 2308 3L 405H
 Collection Date: 9/3/2020 11:20:00 AM

 Lab ID:
 2009304-010
 Matrix: MEOH (SOIL)
 Received Date: 9/4/2020 8:00:00 AM

Analyses	Result	RL Qu	al Units	DF	Date Analyzed
EPA METHOD 8015M/D: DIESEL RANGE ORG	SANICS				Analyst: mb
Diesel Range Organics (DRO)	ND	9.2	mg/Kg	1	9/6/2020 11:20:40 AM
Motor Oil Range Organics (MRO)	ND	46	mg/Kg	1	9/6/2020 11:20:40 AM
Surr: DNOP	73.8	30.4-154	%Rec	1	9/6/2020 11:20:40 AM
EPA METHOD 8015D: GASOLINE RANGE					Analyst: NSB
Gasoline Range Organics (GRO)	ND	4.3	mg/Kg	1	9/6/2020 5:20:04 AM
Surr: BFB	98.7	75.3-105	%Rec	1	9/6/2020 5:20:04 AM
EPA METHOD 8021B: VOLATILES					Analyst: NSB
Benzene	ND	0.021	mg/Kg	1	9/6/2020 5:20:04 AM
Toluene	ND	0.043	mg/Kg	1	9/6/2020 5:20:04 AM
Ethylbenzene	ND	0.043	mg/Kg	1	9/6/2020 5:20:04 AM
Xylenes, Total	ND	0.085	mg/Kg	1	9/6/2020 5:20:04 AM
Surr: 4-Bromofluorobenzene	100	80-120	%Rec	1	9/6/2020 5:20:04 AM
EPA METHOD 300.0: ANIONS					Analyst: CAS
Chloride	220	60	mg/Kg	20	9/6/2020 2:40:43 PM

Refer to the QC Summary report and sample login checklist for flagged QC data and preservation information.

Qualifiers:

- Value exceeds Maximum Contaminant Level.
- D Sample Diluted Due to Matrix
- H Holding times for preparation or analysis exceeded
- ND Not Detected at the Reporting Limit
- PQL Practical Quanitative Limit
- S % Recovery outside of range due to dilution or matrix

- B Analyte detected in the associated Method Blank
- E Value above quantitation range
- J Analyte detected below quantitation limits
- P Sample pH Not In Range
- RL Reporting Limit

Page 10 of 37

Surr: 4-Bromofluorobenzene

EPA METHOD 300.0: ANIONS

Chloride

Analytical Report Lab Order 2009304

Date Reported: 9/11/2020

9/6/2020 5:44:05 AM

9/6/2020 2:53:08 PM

Analyst: CAS

Hall Environmental Analysis Laboratory, Inc.

CLIENT: LTE Client Sample ID: SW Area FS02

 Project:
 Chaco 2308 3L 405H
 Collection Date: 9/3/2020 11:23:00 AM

 Lab ID:
 2009304-011
 Matrix: MEOH (SOIL)
 Received Date: 9/4/2020 8:00:00 AM

Result **RL Qual Units** DF **Date Analyzed** Analyses **EPA METHOD 8015M/D: DIESEL RANGE ORGANICS** Analyst: mb Diesel Range Organics (DRO) ND 9.3 mg/Kg 1 9/6/2020 11:45:05 AM Motor Oil Range Organics (MRO) ND 46 mg/Kg 1 9/6/2020 11:45:05 AM Surr: DNOP 75.3 30.4-154 %Rec 1 9/6/2020 11:45:05 AM **EPA METHOD 8015D: GASOLINE RANGE** Analyst: NSB Gasoline Range Organics (GRO) ND 9/6/2020 5:44:05 AM 5.1 mg/Kg 1 Surr: BFB 98.1 75.3-105 %Rec 1 9/6/2020 5:44:05 AM **EPA METHOD 8021B: VOLATILES** Analyst: NSB Benzene ND 0.025 mg/Kg 9/6/2020 5:44:05 AM 1 Toluene ND 0.051 mg/Kg 1 9/6/2020 5:44:05 AM Ethylbenzene ND 0.051 mg/Kg 1 9/6/2020 5:44:05 AM Xylenes, Total ND 0.10 mg/Kg 1 9/6/2020 5:44:05 AM

103

540

80-120

60

%Rec

ma/Ka

1

20

Refer to the QC Summary report and sample login checklist for flagged QC data and preservation information.

Qualifiers:

- Value exceeds Maximum Contaminant Level.
- D Sample Diluted Due to Matrix
- H Holding times for preparation or analysis exceeded
- ND Not Detected at the Reporting Limit
- PQL Practical Quanitative Limit
- S % Recovery outside of range due to dilution or matrix

- B Analyte detected in the associated Method Blank
- E Value above quantitation range
- J Analyte detected below quantitation limits
- P Sample pH Not In Range
- RL Reporting Limit

Page 11 of 37

CLIENT: LTE

Analytical ReportLab Order **2009304**

Date Reported: 9/11/2020

Hall Environmental Analysis Laboratory, Inc.

Client Sample ID: SW Area FS03

Project: Chaco 2308 3L 405H **Collection Date:** 9/3/2020 11:26:00 AM

Lab ID: 2009304-012 **Matrix:** MEOH (SOIL) **Received Date:** 9/4/2020 8:00:00 AM

Analyses	Result	RL Qu	al Units	DF	Date Analyzed
EPA METHOD 8015M/D: DIESEL RANGE O	RGANICS				Analyst: mb
Diesel Range Organics (DRO)	ND	9.1	mg/Kg	1	9/6/2020 12:09:21 PM
Motor Oil Range Organics (MRO)	ND	46	mg/Kg	1	9/6/2020 12:09:21 PM
Surr: DNOP	74.1	30.4-154	%Rec	1	9/6/2020 12:09:21 PM
EPA METHOD 300.0: ANIONS					Analyst: CAS
Chloride	460	60	mg/Kg	20	9/6/2020 3:05:32 PM
EPA METHOD 8260B: VOLATILES SHORT	LIST				Analyst: DJF
Benzene	ND	0.023	mg/Kg	1	9/5/2020 5:47:37 AM
Toluene	ND	0.046	mg/Kg	1	9/5/2020 5:47:37 AM
Ethylbenzene	ND	0.046	mg/Kg	1	9/5/2020 5:47:37 AM
Xylenes, Total	ND	0.093	mg/Kg	1	9/5/2020 5:47:37 AM
Surr: 1,2-Dichloroethane-d4	92.9	70-130	%Rec	1	9/5/2020 5:47:37 AM
Surr: 4-Bromofluorobenzene	100	70-130	%Rec	1	9/5/2020 5:47:37 AM
Surr: Dibromofluoromethane	109	70-130	%Rec	1	9/5/2020 5:47:37 AM
Surr: Toluene-d8	95.9	70-130	%Rec	1	9/5/2020 5:47:37 AM
EPA METHOD 8015D MOD: GASOLINE RAI	NGE				Analyst: DJF
Gasoline Range Organics (GRO)	ND	4.6	mg/Kg	1	9/5/2020 5:47:37 AM
Surr: BFB	103	70-130	%Rec	1	9/5/2020 5:47:37 AM

Refer to the QC Summary report and sample login checklist for flagged QC data and preservation information.

Qualifiers:

- Value exceeds Maximum Contaminant Level.
- D Sample Diluted Due to Matrix
- H Holding times for preparation or analysis exceeded
- ND Not Detected at the Reporting Limit
- PQL Practical Quanitative Limit
- S % Recovery outside of range due to dilution or matrix

- B Analyte detected in the associated Method Blank
- E Value above quantitation range
- J Analyte detected below quantitation limits
- P Sample pH Not In Range
- RL Reporting Limit

Page 12 of 37

Date Reported: 9/11/2020

Hall Environmental Analysis Laboratory, Inc.

CLIENT: LTE Client Sample ID: SW Area FS04

 Project:
 Chaco 2308 3L 405H
 Collection Date: 9/3/2020 11:29:00 AM

 Lab ID:
 2009304-013
 Matrix: MEOH (SOIL)
 Received Date: 9/4/2020 8:00:00 AM

Analyses	Result	RL Qu	al Units	DF	Date Analyzed
EPA METHOD 8015M/D: DIESEL RANGE ORGA	ANICS				Analyst: mb
Diesel Range Organics (DRO)	ND	9.1	mg/Kg	1	9/6/2020 12:33:44 PM
Motor Oil Range Organics (MRO)	ND	46	mg/Kg	1	9/6/2020 12:33:44 PM
Surr: DNOP	71.6	30.4-154	%Rec	1	9/6/2020 12:33:44 PM
EPA METHOD 300.0: ANIONS					Analyst: CAS
Chloride	230	60	mg/Kg	20	9/6/2020 3:17:57 PM
EPA METHOD 8260B: VOLATILES SHORT LIST	Ī				Analyst: DJF
Benzene	ND	0.025	mg/Kg	1	9/5/2020 6:16:05 AM
Toluene	ND	0.050	mg/Kg	1	9/5/2020 6:16:05 AM
Ethylbenzene	ND	0.050	mg/Kg	1	9/5/2020 6:16:05 AM
Xylenes, Total	ND	0.10	mg/Kg	1	9/5/2020 6:16:05 AM
Surr: 1,2-Dichloroethane-d4	96.1	70-130	%Rec	1	9/5/2020 6:16:05 AM
Surr: 4-Bromofluorobenzene	102	70-130	%Rec	1	9/5/2020 6:16:05 AM
Surr: Dibromofluoromethane	114	70-130	%Rec	1	9/5/2020 6:16:05 AM
Surr: Toluene-d8	97.2	70-130	%Rec	1	9/5/2020 6:16:05 AM
EPA METHOD 8015D MOD: GASOLINE RANGE					Analyst: DJF
Gasoline Range Organics (GRO)	ND	5.0	mg/Kg	1	9/5/2020 6:16:05 AM
Surr: BFB	107	70-130	%Rec	1	9/5/2020 6:16:05 AM

Refer to the QC Summary report and sample login checklist for flagged QC data and preservation information.

Qualifiers:

- Value exceeds Maximum Contaminant Level.
- D Sample Diluted Due to Matrix
- H Holding times for preparation or analysis exceeded
- ND Not Detected at the Reporting Limit
- PQL Practical Quanitative Limit
- S % Recovery outside of range due to dilution or matrix

- B Analyte detected in the associated Method Blank
- E Value above quantitation range
- J Analyte detected below quantitation limits
- P Sample pH Not In Range
- RL Reporting Limit

Page 13 of 37

Date Reported: 9/11/2020

Hall Environmental Analysis Laboratory, Inc.

CLIENT: LTE Client Sample ID: SW Area FS05

 Project:
 Chaco 2308 3L 405H
 Collection Date: 9/3/2020 11:32:00 AM

 Lab ID:
 2009304-014
 Matrix: MEOH (SOIL)
 Received Date: 9/4/2020 8:00:00 AM

Analyses	Result	RL Qu	al Units	DF	Date Analyzed
EPA METHOD 8015M/D: DIESEL RANGE ORGA	ANICS				Analyst: mb
Diesel Range Organics (DRO)	ND	9.1	mg/Kg	1	9/6/2020 12:58:05 PM
Motor Oil Range Organics (MRO)	ND	46	mg/Kg	1	9/6/2020 12:58:05 PM
Surr: DNOP	53.6	30.4-154	%Rec	1	9/6/2020 12:58:05 PM
EPA METHOD 300.0: ANIONS					Analyst: CAS
Chloride	490	60	mg/Kg	20	9/6/2020 3:30:21 PM
EPA METHOD 8260B: VOLATILES SHORT LIST	Ī				Analyst: DJF
Benzene	ND	0.025	mg/Kg	1	9/5/2020 6:44:33 AM
Toluene	ND	0.050	mg/Kg	1	9/5/2020 6:44:33 AM
Ethylbenzene	ND	0.050	mg/Kg	1	9/5/2020 6:44:33 AM
Xylenes, Total	ND	0.10	mg/Kg	1	9/5/2020 6:44:33 AM
Surr: 1,2-Dichloroethane-d4	94.3	70-130	%Rec	1	9/5/2020 6:44:33 AM
Surr: 4-Bromofluorobenzene	104	70-130	%Rec	1	9/5/2020 6:44:33 AM
Surr: Dibromofluoromethane	109	70-130	%Rec	1	9/5/2020 6:44:33 AM
Surr: Toluene-d8	95.3	70-130	%Rec	1	9/5/2020 6:44:33 AM
EPA METHOD 8015D MOD: GASOLINE RANGE					Analyst: DJF
Gasoline Range Organics (GRO)	ND	5.0	mg/Kg	1	9/5/2020 6:44:33 AM
Surr: BFB	107	70-130	%Rec	1	9/5/2020 6:44:33 AM

Refer to the QC Summary report and sample login checklist for flagged QC data and preservation information.

Qualifiers:

- Value exceeds Maximum Contaminant Level.
- D Sample Diluted Due to Matrix
- H Holding times for preparation or analysis exceeded
- ND Not Detected at the Reporting Limit
- PQL Practical Quanitative Limit
- S % Recovery outside of range due to dilution or matrix

- B Analyte detected in the associated Method Blank
- E Value above quantitation range
- J Analyte detected below quantitation limits
- P Sample pH Not In Range
- RL Reporting Limit

Page 14 of 37

CLIENT: LTE

Analytical ReportLab Order **2009304**

Date Reported: 9/11/2020

Hall Environmental Analysis Laboratory, Inc.

Client Sample ID: SW Area FS06

Project: Chaco 2308 3L 405H **Collection Date:** 9/3/2020 11:35:00 AM

Lab ID: 2009304-015 **Matrix:** MEOH (SOIL) **Received Date:** 9/4/2020 8:00:00 AM

Analyses	Result	RL Qu	al Units	DF	Date Analyzed
EPA METHOD 8015M/D: DIESEL RANGE ORGA	NICS				Analyst: mb
Diesel Range Organics (DRO)	ND	9.9	mg/Kg	1	9/6/2020 1:22:33 PM
Motor Oil Range Organics (MRO)	ND	49	mg/Kg	1	9/6/2020 1:22:33 PM
Surr: DNOP	65.7	30.4-154	%Rec	1	9/6/2020 1:22:33 PM
EPA METHOD 300.0: ANIONS					Analyst: CAS
Chloride	ND	59	mg/Kg	20	9/6/2020 3:42:46 PM
EPA METHOD 8260B: VOLATILES SHORT LIST					Analyst: DJF
Benzene	ND	0.026	mg/Kg	1	9/5/2020 7:13:13 AM
Toluene	ND	0.052	mg/Kg	1	9/5/2020 7:13:13 AM
Ethylbenzene	ND	0.052	mg/Kg	1	9/5/2020 7:13:13 AM
Xylenes, Total	ND	0.10	mg/Kg	1	9/5/2020 7:13:13 AM
Surr: 1,2-Dichloroethane-d4	99.2	70-130	%Rec	1	9/5/2020 7:13:13 AM
Surr: 4-Bromofluorobenzene	102	70-130	%Rec	1	9/5/2020 7:13:13 AM
Surr: Dibromofluoromethane	115	70-130	%Rec	1	9/5/2020 7:13:13 AM
Surr: Toluene-d8	96.4	70-130	%Rec	1	9/5/2020 7:13:13 AM
EPA METHOD 8015D MOD: GASOLINE RANGE					Analyst: DJF
Gasoline Range Organics (GRO)	ND	5.2	mg/Kg	1	9/5/2020 7:13:13 AM
Surr: BFB	106	70-130	%Rec	1	9/5/2020 7:13:13 AM

Refer to the QC Summary report and sample login checklist for flagged QC data and preservation information.

Qualifiers:

- Value exceeds Maximum Contaminant Level.
- D Sample Diluted Due to Matrix
- H Holding times for preparation or analysis exceeded
- ND Not Detected at the Reporting Limit
- PQL Practical Quanitative Limit
- S % Recovery outside of range due to dilution or matrix

- B Analyte detected in the associated Method Blank
- E Value above quantitation range
- J Analyte detected below quantitation limits
- P Sample pH Not In Range
- RL Reporting Limit

Page 15 of 37

Date Reported: 9/11/2020

Hall Environmental Analysis Laboratory, Inc.

CLIENT: LTE Client Sample ID: SW Area FS07

 Project:
 Chaco 2308 3L 405H
 Collection Date: 9/3/2020 11:38:00 AM

 Lab ID:
 2009304-016
 Matrix: MEOH (SOIL)
 Received Date: 9/4/2020 8:00:00 AM

Analyses	Result	RL Qu	al Units	DF	Date Analyzed
EPA METHOD 8015M/D: DIESEL RANGE ORG	GANICS				Analyst: mb
Diesel Range Organics (DRO)	ND	9.6	mg/Kg	1	9/6/2020 1:46:59 PM
Motor Oil Range Organics (MRO)	ND	48	mg/Kg	1	9/6/2020 1:46:59 PM
Surr: DNOP	85.9	30.4-154	%Rec	1	9/6/2020 1:46:59 PM
EPA METHOD 300.0: ANIONS					Analyst: CAS
Chloride	ND	60	mg/Kg	20	9/6/2020 4:20:00 PM
EPA METHOD 8260B: VOLATILES SHORT LI	ST				Analyst: DJF
Benzene	ND	0.023	mg/Kg	1	9/5/2020 7:41:52 AM
Toluene	ND	0.045	mg/Kg	1	9/5/2020 7:41:52 AM
Ethylbenzene	ND	0.045	mg/Kg	1	9/5/2020 7:41:52 AM
Xylenes, Total	ND	0.090	mg/Kg	1	9/5/2020 7:41:52 AM
Surr: 1,2-Dichloroethane-d4	95.3	70-130	%Rec	1	9/5/2020 7:41:52 AM
Surr: 4-Bromofluorobenzene	103	70-130	%Rec	1	9/5/2020 7:41:52 AM
Surr: Dibromofluoromethane	112	70-130	%Rec	1	9/5/2020 7:41:52 AM
Surr: Toluene-d8	97.1	70-130	%Rec	1	9/5/2020 7:41:52 AM
EPA METHOD 8015D MOD: GASOLINE RANG	SE .				Analyst: DJF
Gasoline Range Organics (GRO)	ND	4.5	mg/Kg	1	9/5/2020 7:41:52 AM
Surr: BFB	110	70-130	%Rec	1	9/5/2020 7:41:52 AM

Refer to the QC Summary report and sample login checklist for flagged QC data and preservation information.

Qualifiers:

- Value exceeds Maximum Contaminant Level.
- D Sample Diluted Due to Matrix
- H Holding times for preparation or analysis exceeded
- ND Not Detected at the Reporting Limit
- PQL Practical Quanitative Limit
- S % Recovery outside of range due to dilution or matrix

- B Analyte detected in the associated Method Blank
- E Value above quantitation range
- J Analyte detected below quantitation limits
- P Sample pH Not In Range
- RL Reporting Limit

Page 16 of 37

Date Reported: 9/11/2020

Hall Environmental Analysis Laboratory, Inc.

CLIENT: LTE Client Sample ID: SW Area FS08

 Project:
 Chaco 2308 3L 405H
 Collection Date: 9/3/2020 11:41:00 AM

 Lab ID:
 2009304-017
 Matrix: MEOH (SOIL)
 Received Date: 9/4/2020 8:00:00 AM

Analyses	Result	RL Qu	al Units	DF	Date Analyzed
EPA METHOD 8015M/D: DIESEL RANGE ORG	ANICS				Analyst: mb
Diesel Range Organics (DRO)	ND	9.9	mg/Kg	1	9/6/2020 2:11:28 PM
Motor Oil Range Organics (MRO)	ND	49	mg/Kg	1	9/6/2020 2:11:28 PM
Surr: DNOP	60.6	30.4-154	%Rec	1	9/6/2020 2:11:28 PM
EPA METHOD 300.0: ANIONS					Analyst: CAS
Chloride	ND	61	mg/Kg	20	9/6/2020 4:32:24 PM
EPA METHOD 8260B: VOLATILES SHORT LIS	ST				Analyst: DJF
Benzene	ND	0.023	mg/Kg	1	9/5/2020 8:10:22 AM
Toluene	ND	0.046	mg/Kg	1	9/5/2020 8:10:22 AM
Ethylbenzene	ND	0.046	mg/Kg	1	9/5/2020 8:10:22 AM
Xylenes, Total	ND	0.093	mg/Kg	1	9/5/2020 8:10:22 AM
Surr: 1,2-Dichloroethane-d4	96.8	70-130	%Rec	1	9/5/2020 8:10:22 AM
Surr: 4-Bromofluorobenzene	104	70-130	%Rec	1	9/5/2020 8:10:22 AM
Surr: Dibromofluoromethane	111	70-130	%Rec	1	9/5/2020 8:10:22 AM
Surr: Toluene-d8	94.5	70-130	%Rec	1	9/5/2020 8:10:22 AM
EPA METHOD 8015D MOD: GASOLINE RANG	E				Analyst: DJF
Gasoline Range Organics (GRO)	ND	4.6	mg/Kg	1	9/5/2020 8:10:22 AM
Surr: BFB	105	70-130	%Rec	1	9/5/2020 8:10:22 AM

Refer to the QC Summary report and sample login checklist for flagged QC data and preservation information.

Qualifiers:

- Value exceeds Maximum Contaminant Level.
- D Sample Diluted Due to Matrix
- H Holding times for preparation or analysis exceeded
- ND Not Detected at the Reporting Limit
- PQL Practical Quanitative Limit
- S % Recovery outside of range due to dilution or matrix

- B Analyte detected in the associated Method Blank
- E Value above quantitation range
- J Analyte detected below quantitation limits
- P Sample pH Not In Range
- RL Reporting Limit

Page 17 of 37

Date Reported: 9/11/2020

Hall Environmental Analysis Laboratory, Inc.

CLIENT: LTE Client Sample ID: SW Area FS09

 Project:
 Chaco 2308 3L 405H
 Collection Date: 9/3/2020 11:44:00 AM

 Lab ID:
 2009304-018
 Matrix: MEOH (SOIL)
 Received Date: 9/4/2020 8:00:00 AM

Analyses	Result	RL Qu	al Units	DF	Date Analyzed
EPA METHOD 8015M/D: DIESEL RANGE ORGAI	NICS				Analyst: mb
Diesel Range Organics (DRO)	ND	9.4	mg/Kg	1	9/6/2020 2:35:48 PM
Motor Oil Range Organics (MRO)	ND	47	mg/Kg	1	9/6/2020 2:35:48 PM
Surr: DNOP	68.2	30.4-154	%Rec	1	9/6/2020 2:35:48 PM
EPA METHOD 300.0: ANIONS					Analyst: CAS
Chloride	ND	61	mg/Kg	20	9/6/2020 4:44:48 PM
EPA METHOD 8260B: VOLATILES SHORT LIST					Analyst: DJF
Benzene	ND	0.019	mg/Kg	1	9/5/2020 8:38:50 AM
Toluene	ND	0.037	mg/Kg	1	9/5/2020 8:38:50 AM
Ethylbenzene	ND	0.037	mg/Kg	1	9/5/2020 8:38:50 AM
Xylenes, Total	ND	0.074	mg/Kg	1	9/5/2020 8:38:50 AM
Surr: 1,2-Dichloroethane-d4	94.3	70-130	%Rec	1	9/5/2020 8:38:50 AM
Surr: 4-Bromofluorobenzene	105	70-130	%Rec	1	9/5/2020 8:38:50 AM
Surr: Dibromofluoromethane	110	70-130	%Rec	1	9/5/2020 8:38:50 AM
Surr: Toluene-d8	96.1	70-130	%Rec	1	9/5/2020 8:38:50 AM
EPA METHOD 8015D MOD: GASOLINE RANGE					Analyst: DJF
Gasoline Range Organics (GRO)	ND	3.7	mg/Kg	1	9/5/2020 8:38:50 AM
Surr: BFB	112	70-130	%Rec	1	9/5/2020 8:38:50 AM

Refer to the QC Summary report and sample login checklist for flagged QC data and preservation information.

Qualifiers:

- Value exceeds Maximum Contaminant Level.
- D Sample Diluted Due to Matrix
- H Holding times for preparation or analysis exceeded
- ND Not Detected at the Reporting Limit
- PQL Practical Quanitative Limit
- S % Recovery outside of range due to dilution or matrix

- B Analyte detected in the associated Method Blank
- E Value above quantitation range
- J Analyte detected below quantitation limits
- P Sample pH Not In Range
- RL Reporting Limit

Page 18 of 37

Hall Environmental Analysis Laboratory, Inc.

Date Reported: 9/11/2020

CLIENT: LTE Client Sample ID: SW Area FS10

 Project:
 Chaco 2308 3L 405H
 Collection Date: 9/3/2020 11:47:00 AM

 Lab ID:
 2009304-019
 Matrix: MEOH (SOIL)
 Received Date: 9/4/2020 8:00:00 AM

Analyses	Result	RL Qu	al Units	DF	Date Analyzed
EPA METHOD 8015M/D: DIESEL RANGE ORGA	NICS				Analyst: mb
Diesel Range Organics (DRO)	ND	9.4	mg/Kg	1	9/6/2020 3:00:22 PM
Motor Oil Range Organics (MRO)	ND	47	mg/Kg	1	9/6/2020 3:00:22 PM
Surr: DNOP	78.5	30.4-154	%Rec	1	9/6/2020 3:00:22 PM
EPA METHOD 300.0: ANIONS					Analyst: CAS
Chloride	ND	60	mg/Kg	20	9/6/2020 4:57:13 PM
EPA METHOD 8260B: VOLATILES SHORT LIST	•				Analyst: DJF
Benzene	ND	0.021	mg/Kg	1	9/5/2020 9:07:20 AM
Toluene	ND	0.042	mg/Kg	1	9/5/2020 9:07:20 AM
Ethylbenzene	ND	0.042	mg/Kg	1	9/5/2020 9:07:20 AM
Xylenes, Total	ND	0.083	mg/Kg	1	9/5/2020 9:07:20 AM
Surr: 1,2-Dichloroethane-d4	94.4	70-130	%Rec	1	9/5/2020 9:07:20 AM
Surr: 4-Bromofluorobenzene	102	70-130	%Rec	1	9/5/2020 9:07:20 AM
Surr: Dibromofluoromethane	109	70-130	%Rec	1	9/5/2020 9:07:20 AM
Surr: Toluene-d8	94.4	70-130	%Rec	1	9/5/2020 9:07:20 AM
EPA METHOD 8015D MOD: GASOLINE RANGE					Analyst: DJF
Gasoline Range Organics (GRO)	ND	4.2	mg/Kg	1	9/5/2020 9:07:20 AM
Surr: BFB	107	70-130	%Rec	1	9/5/2020 9:07:20 AM

Refer to the QC Summary report and sample login checklist for flagged QC data and preservation information.

Qualifiers:

- Value exceeds Maximum Contaminant Level.
- D Sample Diluted Due to Matrix
- H Holding times for preparation or analysis exceeded
- ND Not Detected at the Reporting Limit
- PQL Practical Quanitative Limit
- S % Recovery outside of range due to dilution or matrix

- B Analyte detected in the associated Method Blank
- E Value above quantitation range
- J Analyte detected below quantitation limits
- P Sample pH Not In Range
- RL Reporting Limit

Page 19 of 37

Hall Environmental Analysis Laboratory, Inc.

Date Reported: 9/11/2020

CLIENT: LTE Client Sample ID: SW Area FS11

 Project:
 Chaco 2308 3L 405H
 Collection Date: 9/3/2020 11:50:00 AM

 Lab ID:
 2009304-020
 Matrix: MEOH (SOIL)
 Received Date: 9/4/2020 8:00:00 AM

Analyses	Result	RL Qu	al Units	DF	Date Analyzed
EPA METHOD 8015M/D: DIESEL RANGE ORGA	NICS				Analyst: mb
Diesel Range Organics (DRO)	ND	9.3	mg/Kg	1	9/6/2020 3:24:53 PM
Motor Oil Range Organics (MRO)	ND	47	mg/Kg	1	9/6/2020 3:24:53 PM
Surr: DNOP	81.7	30.4-154	%Rec	1	9/6/2020 3:24:53 PM
EPA METHOD 300.0: ANIONS					Analyst: CAS
Chloride	ND	60	mg/Kg	20	9/6/2020 5:09:37 PM
EPA METHOD 8260B: VOLATILES SHORT LIST					Analyst: DJF
Benzene	ND	0.021	mg/Kg	1	9/5/2020 9:36:03 AM
Toluene	ND	0.041	mg/Kg	1	9/5/2020 9:36:03 AM
Ethylbenzene	ND	0.041	mg/Kg	1	9/5/2020 9:36:03 AM
Xylenes, Total	ND	0.082	mg/Kg	1	9/5/2020 9:36:03 AM
Surr: 1,2-Dichloroethane-d4	92.9	70-130	%Rec	1	9/5/2020 9:36:03 AM
Surr: 4-Bromofluorobenzene	102	70-130	%Rec	1	9/5/2020 9:36:03 AM
Surr: Dibromofluoromethane	109	70-130	%Rec	1	9/5/2020 9:36:03 AM
Surr: Toluene-d8	95.3	70-130	%Rec	1	9/5/2020 9:36:03 AM
EPA METHOD 8015D MOD: GASOLINE RANGE					Analyst: DJF
Gasoline Range Organics (GRO)	ND	4.1	mg/Kg	1	9/5/2020 9:36:03 AM
Surr: BFB	106	70-130	%Rec	1	9/5/2020 9:36:03 AM

Refer to the QC Summary report and sample login checklist for flagged QC data and preservation information.

Qualifiers:

- Value exceeds Maximum Contaminant Level.
- D Sample Diluted Due to Matrix
- H Holding times for preparation or analysis exceeded
- ND Not Detected at the Reporting Limit
- PQL Practical Quanitative Limit
- S % Recovery outside of range due to dilution or matrix

- B Analyte detected in the associated Method Blank
- E Value above quantitation range
- J Analyte detected below quantitation limits
- P Sample pH Not In Range
- RL Reporting Limit

Page 20 of 37

Date Reported: 9/11/2020

Hall Environmental Analysis Laboratory, Inc.

CLIENT: LTE Client Sample ID: SW Area FS12

 Project:
 Chaco 2308 3L 405H
 Collection Date: 9/3/2020 11:53:00 AM

 Lab ID:
 2009304-021
 Matrix: MEOH (SOIL)
 Received Date: 9/4/2020 8:00:00 AM

Analyses	Result	RL Qua	l Units	DF	Date Analyzed
EPA METHOD 8015M/D: DIESEL RANGE ORGAN	NICS				Analyst: mb
Diesel Range Organics (DRO)	ND	9.4	mg/Kg	1	9/6/2020 5:02:28 PM
Motor Oil Range Organics (MRO)	ND	47	mg/Kg	1	9/6/2020 5:02:28 PM
Surr: DNOP	82.0	30.4-154	%Rec	1	9/6/2020 5:02:28 PM
EPA METHOD 300.0: ANIONS					Analyst: CAS
Chloride	ND	60	mg/Kg	20	9/6/2020 5:22:01 PM
EPA METHOD 8260B: VOLATILES SHORT LIST					Analyst: DJF
Benzene	ND	0.020	mg/Kg	1	9/5/2020 4:29:46 AM
Toluene	ND	0.039	mg/Kg	1	9/5/2020 4:29:46 AM
Ethylbenzene	ND	0.039	mg/Kg	1	9/5/2020 4:29:46 AM
Xylenes, Total	ND	0.078	mg/Kg	1	9/5/2020 4:29:46 AM
Surr: 1,2-Dichloroethane-d4	101	70-130	%Rec	1	9/5/2020 4:29:46 AM
Surr: 4-Bromofluorobenzene	96.5	70-130	%Rec	1	9/5/2020 4:29:46 AM
Surr: Dibromofluoromethane	101	70-130	%Rec	1	9/5/2020 4:29:46 AM
Surr: Toluene-d8	102	70-130	%Rec	1	9/5/2020 4:29:46 AM
EPA METHOD 8015D MOD: GASOLINE RANGE					Analyst: DJF
Gasoline Range Organics (GRO)	ND	3.9	mg/Kg	1	9/5/2020 4:29:46 AM
Surr: BFB	96.7	70-130	%Rec	1	9/5/2020 4:29:46 AM

Refer to the QC Summary report and sample login checklist for flagged QC data and preservation information.

Qualifiers:

- Value exceeds Maximum Contaminant Level.
- D Sample Diluted Due to Matrix
- H Holding times for preparation or analysis exceeded
- ND Not Detected at the Reporting Limit
- PQL Practical Quanitative Limit
- S % Recovery outside of range due to dilution or matrix

- B Analyte detected in the associated Method Blank
- E Value above quantitation range
- J Analyte detected below quantitation limits
- P Sample pH Not In Range
- RL Reporting Limit

Page 21 of 37

Date Reported: 9/11/2020

Hall Environmental Analysis Laboratory, Inc.

CLIENT: LTE Client Sample ID: SW Area FS13

 Project:
 Chaco 2308 3L 405H
 Collection Date: 9/3/2020 11:56:00 AM

 Lab ID:
 2009304-022
 Matrix: MEOH (SOIL)
 Received Date: 9/4/2020 8:00:00 AM

Analyses	Result	RL Qu	al Units	DF	Date Analyzed
EPA METHOD 8015M/D: DIESEL RANGE ORGA	ANICS				Analyst: mb
Diesel Range Organics (DRO)	ND	9.6	mg/Kg	1	9/6/2020 6:15:59 PM
Motor Oil Range Organics (MRO)	ND	48	mg/Kg	1	9/6/2020 6:15:59 PM
Surr: DNOP	65.2	30.4-154	%Rec	1	9/6/2020 6:15:59 PM
EPA METHOD 300.0: ANIONS					Analyst: CJS
Chloride	ND	60	mg/Kg	20	9/8/2020 9:59:23 PM
EPA METHOD 8260B: VOLATILES SHORT LIST	Γ				Analyst: DJF
Benzene	ND	0.024	mg/Kg	1	9/5/2020 5:59:03 AM
Toluene	ND	0.048	mg/Kg	1	9/5/2020 5:59:03 AM
Ethylbenzene	ND	0.048	mg/Kg	1	9/5/2020 5:59:03 AM
Xylenes, Total	ND	0.096	mg/Kg	1	9/5/2020 5:59:03 AM
Surr: 1,2-Dichloroethane-d4	98.1	70-130	%Rec	1	9/5/2020 5:59:03 AM
Surr: 4-Bromofluorobenzene	95.5	70-130	%Rec	1	9/5/2020 5:59:03 AM
Surr: Dibromofluoromethane	94.4	70-130	%Rec	1	9/5/2020 5:59:03 AM
Surr: Toluene-d8	106	70-130	%Rec	1	9/5/2020 5:59:03 AM
EPA METHOD 8015D MOD: GASOLINE RANGE	į				Analyst: DJF
Gasoline Range Organics (GRO)	ND	4.8	mg/Kg	1	9/5/2020 5:59:03 AM
Surr: BFB	95.8	70-130	%Rec	1	9/5/2020 5:59:03 AM

Refer to the QC Summary report and sample login checklist for flagged QC data and preservation information.

Qualifiers:

- Value exceeds Maximum Contaminant Level.
- D Sample Diluted Due to Matrix
- H Holding times for preparation or analysis exceeded
- ND Not Detected at the Reporting Limit
- PQL Practical Quanitative Limit
- S % Recovery outside of range due to dilution or matrix

- B Analyte detected in the associated Method Blank
- E Value above quantitation range
- J Analyte detected below quantitation limits
- P Sample pH Not In Range
- RL Reporting Limit

Page 22 of 37

Date Reported: 9/11/2020

Hall Environmental Analysis Laboratory, Inc.

CLIENT: LTE Client Sample ID: SW Area FS14

 Project:
 Chaco 2308 3L 405H
 Collection Date: 9/3/2020 11:59:00 AM

 Lab ID:
 2009304-023
 Matrix: MEOH (SOIL)
 Received Date: 9/4/2020 8:00:00 AM

Analyses	Result	RL Qu	al Units	DF	Date Analyzed
EPA METHOD 8015M/D: DIESEL RANGE ORGA	NICS				Analyst: mb
Diesel Range Organics (DRO)	ND	9.5	mg/Kg	1	9/6/2020 6:40:26 PM
Motor Oil Range Organics (MRO)	ND	48	mg/Kg	1	9/6/2020 6:40:26 PM
Surr: DNOP	76.4	30.4-154	%Rec	1	9/6/2020 6:40:26 PM
EPA METHOD 300.0: ANIONS					Analyst: CJS
Chloride	150	60	mg/Kg	20	9/8/2020 10:36:27 PM
EPA METHOD 8260B: VOLATILES SHORT LIST					Analyst: DJF
Benzene	ND	0.026	mg/Kg	1	9/5/2020 7:27:30 AM
Toluene	ND	0.052	mg/Kg	1	9/5/2020 7:27:30 AM
Ethylbenzene	ND	0.052	mg/Kg	1	9/5/2020 7:27:30 AM
Xylenes, Total	ND	0.10	mg/Kg	1	9/5/2020 7:27:30 AM
Surr: 1,2-Dichloroethane-d4	102	70-130	%Rec	1	9/5/2020 7:27:30 AM
Surr: 4-Bromofluorobenzene	96.3	70-130	%Rec	1	9/5/2020 7:27:30 AM
Surr: Dibromofluoromethane	98.7	70-130	%Rec	1	9/5/2020 7:27:30 AM
Surr: Toluene-d8	104	70-130	%Rec	1	9/5/2020 7:27:30 AM
EPA METHOD 8015D MOD: GASOLINE RANGE					Analyst: DJF
Gasoline Range Organics (GRO)	ND	5.2	mg/Kg	1	9/5/2020 7:27:30 AM
Surr: BFB	94.7	70-130	%Rec	1	9/5/2020 7:27:30 AM

Refer to the QC Summary report and sample login checklist for flagged QC data and preservation information.

Qualifiers:

- Value exceeds Maximum Contaminant Level.
- D Sample Diluted Due to Matrix
- H Holding times for preparation or analysis exceeded
- ND Not Detected at the Reporting Limit
- PQL Practical Quanitative Limit
- S % Recovery outside of range due to dilution or matrix

- B Analyte detected in the associated Method Blank
- E Value above quantitation range
- J Analyte detected below quantitation limits
- P Sample pH Not In Range
- RL Reporting Limit

Page 23 of 37

Date Reported: 9/11/2020

Hall Environmental Analysis Laboratory, Inc.

CLIENT: LTE Client Sample ID: Wash SW08-B

 Project:
 Chaco 2308 3L 405H
 Collection Date: 9/3/2020 12:25:00 PM

 Lab ID:
 2009304-024
 Matrix: MEOH (SOIL)
 Received Date: 9/4/2020 8:00:00 AM

Result **RL Qual Units** DF Analyses **Date Analyzed EPA METHOD 8015M/D: DIESEL RANGE ORGANICS** Analyst: mb Diesel Range Organics (DRO) ND 9.4 mg/Kg 1 9/6/2020 7:04:56 PM Motor Oil Range Organics (MRO) ND 47 mg/Kg 1 9/6/2020 7:04:56 PM Surr: DNOP 57.6 30.4-154 %Rec 1 9/6/2020 7:04:56 PM **EPA METHOD 300.0: ANIONS** Analyst: CJS Chloride ND 9/8/2020 11:13:28 PM 60 mg/Kg 20 **EPA METHOD 8260B: VOLATILES SHORT LIST** Analyst: **DJF** ND 0.018 mg/Kg 9/5/2020 7:57:04 AM 1 Toluene ND 0.036 mg/Kg 9/5/2020 7:57:04 AM 1 Ethylbenzene ND 0.036 mg/Kg 1 9/5/2020 7:57:04 AM Xylenes, Total ND 0.072 mg/Kg 1 9/5/2020 7:57:04 AM Surr: 1.2-Dichloroethane-d4 97.2 70-130 %Rec 1 9/5/2020 7:57:04 AM Surr: 4-Bromofluorobenzene 96.4 70-130 %Rec 1 9/5/2020 7:57:04 AM Surr: Dibromofluoromethane 95.8 70-130 %Rec 1 9/5/2020 7:57:04 AM Surr: Toluene-d8 103 70-130 %Rec 1 9/5/2020 7:57:04 AM **EPA METHOD 8015D MOD: GASOLINE RANGE** Analyst: DJF Gasoline Range Organics (GRO) ND 9/5/2020 7:57:04 AM 3.6 mg/Kg 1 Surr: BFB 93.4 70-130 %Rec 1 9/5/2020 7:57:04 AM

Refer to the QC Summary report and sample login checklist for flagged QC data and preservation information.

Qualifiers:

- Value exceeds Maximum Contaminant Level.
- D Sample Diluted Due to Matrix
- H Holding times for preparation or analysis exceeded
- ND Not Detected at the Reporting Limit
- PQL Practical Quanitative Limit
- S % Recovery outside of range due to dilution or matrix

- B Analyte detected in the associated Method Blank
- E Value above quantitation range
- J Analyte detected below quantitation limits
- P Sample pH Not In Range
- RL Reporting Limit

Page 24 of 37

Date Reported: 9/11/2020

Hall Environmental Analysis Laboratory, Inc.

CLIENT: LTE Client Sample ID: Wash SW10-B

 Project:
 Chaco 2308 3L 405H
 Collection Date: 9/3/2020 12:30:00 PM

 Lab ID:
 2009304-025
 Matrix: MEOH (SOIL)
 Received Date: 9/4/2020 8:00:00 AM

Result **RL Qual Units** DF Analyses **Date Analyzed EPA METHOD 8015M/D: DIESEL RANGE ORGANICS** Analyst: mb Diesel Range Organics (DRO) ND 9.7 mg/Kg 1 9/6/2020 7:29:30 PM Motor Oil Range Organics (MRO) ND 48 mg/Kg 1 9/6/2020 7:29:30 PM Surr: DNOP 73.6 30.4-154 %Rec 1 9/6/2020 7:29:30 PM **EPA METHOD 300.0: ANIONS** Analyst: CJS Chloride ND 9/8/2020 11:25:49 PM 60 mg/Kg 20 **EPA METHOD 8260B: VOLATILES SHORT LIST** Analyst: **DJF** ND 0.018 mg/Kg 9/5/2020 8:27:10 AM 1 Toluene ND 0.036 mg/Kg 9/5/2020 8:27:10 AM 1 Ethylbenzene ND 0.036 mg/Kg 1 9/5/2020 8:27:10 AM Xylenes, Total ND 0.073 mg/Kg 1 9/5/2020 8:27:10 AM Surr: 1.2-Dichloroethane-d4 99.4 70-130 %Rec 1 9/5/2020 8:27:10 AM Surr: 4-Bromofluorobenzene 94.2 70-130 %Rec 1 9/5/2020 8:27:10 AM Surr: Dibromofluoromethane 70-130 %Rec 1 9/5/2020 8:27:10 AM 96.7 Surr: Toluene-d8 103 70-130 %Rec 1 9/5/2020 8:27:10 AM **EPA METHOD 8015D MOD: GASOLINE RANGE** Analyst: DJF Gasoline Range Organics (GRO) ND 9/5/2020 8:27:10 AM 3.6 mg/Kg 1 Surr: BFB 93.5 70-130 %Rec 1 9/5/2020 8:27:10 AM

Refer to the QC Summary report and sample login checklist for flagged QC data and preservation information.

Qualifiers:

- Value exceeds Maximum Contaminant Level.
- D Sample Diluted Due to Matrix
- H Holding times for preparation or analysis exceeded
- ND Not Detected at the Reporting Limit
- PQL Practical Quanitative Limit
- S % Recovery outside of range due to dilution or matrix

- B Analyte detected in the associated Method Blank
- E Value above quantitation range
- J Analyte detected below quantitation limits
- P Sample pH Not In Range
- RL Reporting Limit

Page 25 of 37

Hall Environmental Analysis Laboratory, Inc.

WO#: **2009304**

11-Sep-20

Client: LTE

Project: Chaco 2308 3L 405H

Sample ID: MB-54979 SampType: mblk TestCode: EPA Method 300.0: Anions

Client ID: **PBS** Batch ID: **54979** RunNo: **71656**

Prep Date: 9/5/2020 Analysis Date: 9/5/2020 SeqNo: 2505307 Units: mg/Kg

Analyte Result PQL SPK value SPK Ref Val %REC LowLimit HighLimit %RPD RPDLimit Qual

Chloride ND 1.5

Sample ID: LCS-54979 SampType: Ics TestCode: EPA Method 300.0: Anions

Client ID: LCSS Batch ID: 54979 RunNo: 71656

Prep Date: 9/5/2020 Analysis Date: 9/5/2020 SeqNo: 2505308 Units: mg/Kg

Analyte Result PQL SPK value SPK Ref Val %REC LowLimit HighLimit %RPD RPDLimit Qual

Chloride 14 1.5 15.00 0 95.9 90 110

Sample ID: MB-54983 SampType: mblk TestCode: EPA Method 300.0: Anions

Client ID: **PBS** Batch ID: **54983** RunNo: **71671**

Prep Date: 9/5/2020 Analysis Date: 9/6/2020 SeqNo: 2506197 Units: mg/Kg

Analyte Result PQL SPK value SPK Ref Val %REC LowLimit HighLimit %RPD RPDLimit Qual

Chloride ND 1.5

Sample ID: LCS-54983 SampType: Ics TestCode: EPA Method 300.0: Anions

Client ID: LCSS Batch ID: 54983 RunNo: 71671

Prep Date: 9/5/2020 Analysis Date: 9/6/2020 SeqNo: 2506198 Units: mg/Kg

Analyte Result PQL SPK value SPK Ref Val %REC LowLimit HighLimit %RPD RPDLimit Qual

Chloride 14 1.5 15.00 0 95.5 90 110

Sample ID: MB-55006 SampType: mblk TestCode: EPA Method 300.0: Anions

Client ID: PBS Batch ID: 55006 RunNo: 71685

Prep Date: 9/8/2020 Analysis Date: 9/8/2020 SeqNo: 2506856 Units: mg/Kg

Analyte Result PQL SPK value SPK Ref Val %REC LowLimit HighLimit %RPD RPDLimit Qual

Chloride ND 1.5

Sample ID: LCS-55006 SampType: Ics TestCode: EPA Method 300.0: Anions

Client ID: LCSS Batch ID: 55006 RunNo: 71685

Prep Date: 9/8/2020 Analysis Date: 9/8/2020 SeqNo: 2506857 Units: mg/Kg

Analyte Result PQL SPK value SPK Ref Val %REC LowLimit HighLimit %RPD RPDLimit Qual

Chloride 14 1.5 15.00 0 96.6 90 110

Qualifiers:

Value exceeds Maximum Contaminant Level

D Sample Diluted Due to Matrix

H Holding times for preparation or analysis exceeded

ND Not Detected at the Reporting Limit

PQL Practical Quanitative Limit

S % Recovery outside of range due to dilution or matrix

B Analyte detected in the associated Method Blank

E Value above quantitation range

J Analyte detected below quantitation limits

P Sample pH Not In Range

RL Reporting Limit

Page 26 of 37

Hall Environmental Analysis Laboratory, Inc.

WO#: **2009304**

11-Sep-20

Client: LTE

Project: Chaco 2308 3L 405H

Sample ID: LCS-54951 SampType: LCS TestCode: EPA Method 8015M/D: Diesel Range Organics

Client ID: LCSS Batch ID: 54951 RunNo: 71657

Prep Date: 9/4/2020 Analysis Date: 9/5/2020 SeqNo: 2505398 Units: %Rec

Analyte Result PQL SPK value SPK Ref Val %REC LowLimit HighLimit %RPD RPDLimit Qual

Surr: DNOP 4.0 5.000 79.7 30.4 154

Sample ID: LCS-54955 SampType: LCS TestCode: EPA Method 8015M/D: Diesel Range Organics

Client ID: LCSS Batch ID: 54955 RunNo: 71657

Prep Date: 9/4/2020 Analysis Date: 9/5/2020 SeqNo: 2505399 Units: %Rec

Analyte Result PQL SPK value SPK Ref Val %REC LowLimit HighLimit %RPD RPDLimit Qual

Surr: DNOP 3.9 5.000 77.3 30.4 154

Sample ID: LCS-54958 SampType: LCS TestCode: EPA Method 8015M/D: Diesel Range Organics Client ID: LCSS Batch ID: 54958 RunNo: 71657 Prep Date: 9/4/2020 Analysis Date: 9/6/2020 SeqNo: 2505400 Units: mg/Kg Result **PQL** SPK value SPK Ref Val %REC LowLimit HighLimit %RPD **RPDLimit** Analyte Qual

 Diesel Range Organics (DRO)
 48
 10
 50.00
 0
 96.2
 70
 130

 Surr: DNOP
 2.2
 5.000
 43.5
 30.4
 154

Sample ID: LCS-54959 SampType: LCS TestCode: EPA Method 8015M/D: Diesel Range Organics

Client ID: LCSS Batch ID: 54959 RunNo: 71657

Prep Date: 9/4/2020 Analysis Date: 9/6/2020 SeqNo: 2505401 Units: mg/Kg PQL SPK value SPK Ref Val %REC HighLimit %RPD **RPDLimit** Analyte Result LowLimit Qual Diesel Range Organics (DRO) 49 10 50.00 0 99.0 70 130 Surr: DNOP 3.6 5.000 71.3 30.4 154

Sample ID: MB-54951 SampType: MBLK TestCode: EPA Method 8015M/D: Diesel Range Organics

| Client ID: PBS | Batch ID: 54951 | RunNo: 71657 |
| Prep Date: 9/4/2020 | Analysis Date: 9/5/2020 | SeqNo: 2505403 | Units: %Rec

Analyte Result PQL SPK value SPK Ref Val %REC LowLimit HighLimit %RPD RPDLimit Qual

 Surr: DNOP
 8.4
 10.00
 84.3
 30.4
 154

Sample ID: MB-54955 SampType: MBLK TestCode: EPA Method 8015M/D: Diesel Range Organics

Client ID: **PBS** Batch ID: **54955** RunNo: **71657**

Prep Date: 9/4/2020 Analysis Date: 9/5/2020 SeqNo: 2505404 Units: %Rec

Analyte Result PQL SPK value SPK Ref Val %REC LowLimit HighLimit %RPD RPDLimit Qual

Surr: DNOP 8.3 10.00 82.6 30.4 154

Qualifiers:

- Value exceeds Maximum Contaminant Level
- D Sample Diluted Due to Matrix
- H Holding times for preparation or analysis exceeded
- ND Not Detected at the Reporting Limit
- PQL Practical Quanitative Limit
- S % Recovery outside of range due to dilution or matrix

- B Analyte detected in the associated Method Blank
- E Value above quantitation range
- J Analyte detected below quantitation limits
- P Sample pH Not In Range
- RL Reporting Limit

Page 27 of 37

Hall Environmental Analysis Laboratory, Inc.

43

3.0

3.8

9.3

46.51

4.651

4.931

WO#: **2009304**

11-Sep-20

Client: LTE

Project: Chaco 2308 3L 405H

Sample ID: MB-54958	SampType: MBLK TestCode: EPA Method 8015M/D: Diesel Range Organics									
Client ID: PBS	Batch	ID: 54 9	958	F	lunNo: 7	1657				
Prep Date: 9/4/2020	Analysis Da	ate: 9/	6/2020	S	SeqNo: 2	505405	Units: mg/K	g		
Analyte	Result	PQL	SPK value	SPK Ref Val	%REC	LowLimit	HighLimit	%RPD	RPDLimit	Qual
Diesel Range Organics (DRO)	ND	10								
Motor Oil Range Organics (MRO)	ND	50								
Surr: DNOP	5.6		10.00		56.0	30.4	154			
Sample ID: MB-54959	SampTy	/pe: ME	BLK	Tes	tCode: El	PA Method	8015M/D: Die	sel Range	e Organics	
Client ID: PBS	Batch	ID: 54 9	959	F	tunNo: 7	1657				
Prep Date: 9/4/2020	Analysis Da	ate: 9/	6/2020	8	SeqNo: 2	505406	Units: mg/K	g		
Analyte	Result	PQL	SPK value	SPK Ref Val	%REC	LowLimit	HighLimit	%RPD	RPDLimit	Qual
Diesel Range Organics (DRO)	ND	10								
Motor Oil Range Organics (MRO)	ND	50								
Surr: DNOP	7.9		10.00		79.3	30.4	154			
Sample ID: 2009304-001AMS	SampTy	/pe: MS	3	Tes	tCode: El	PA Method	8015M/D: Die	sel Range	e Organics	
Client ID: SW Area SW01	Batch	ID: 54 9	958	F	lunNo: 7	1657				
Prep Date: 9/4/2020	Analysis Da	ate: 9/	6/2020	S	SeqNo: 2	505513	Units: mg/K	g		
Analyte	Result	PQL	SPK value	SPK Ref Val	%REC	LowLimit	HighLimit	%RPD	RPDLimit	Qual
Diesel Range Organics (DRO)	57	9.9	49.50	0	115	47.4	136			
Surr: DNOP	3.4		4.950		69.6	30.4	154			
Sample ID: 2009304-021AMS	SampTy	/pe: MS		Tes	tCode: El	PA Method	8015M/D: Die	sel Range	e Organics	·
Client ID: SW Area FS12	Batch	ID: 54 9	959	RunNo: 71657						
Prep Date: 9/4/2020	Analysis Da	ate: 9/	6/2020	S	SeqNo: 2	505515	Units: mg/K	g		
Analyte	Result	PQL	SPK value	SPK Ref Val	%REC	LowLimit	HighLimit	%RPD	RPDLimit	Qual

Sample ID: 2009304-001AMSD	SampTy	ampType: MSD TestCode: EPA Method 8015M/D: Diesel Range Organics								
Client ID: SW Area SW01	Batch	ID: 54	54958 RunNo: 71657							
Prep Date: 9/4/2020	Analysis Da	ite: 9/	6/2020	SeqNo: 2505521				g		
Analyte	Result	PQL	SPK value	SPK Ref Val	%REC	LowLimit	HighLimit	%RPD	RPDLimit	Qual
Diesel Range Organics (DRO)	61	9.9	49.31	0	123	47.4	136	6.14	43.4	

0

92.0

65.1

77.9

47.4

30.4

30.4

136

154

154

0

Qualifiers:

- Value exceeds Maximum Contaminant Level.
- D Sample Diluted Due to Matrix
- H Holding times for preparation or analysis exceeded
- ND Not Detected at the Reporting Limit
- PQL Practical Quanitative Limit

Diesel Range Organics (DRO)

Surr: DNOP

Surr: DNOP

- B Analyte detected in the associated Method Blank
- E Value above quantitation range
- J Analyte detected below quantitation limits
- P Sample pH Not In Range
- RL Reporting Limit

Page 28 of 37

0

Hall Environmental Analysis Laboratory, Inc.

WO#: **2009304**

11-Sep-20

Client: LTE

Project: Chaco 2308 3L 405H

Sample ID: 2009304-021AMSD SampType: MSD TestCode: EPA Method 8015M/D: Diesel Range Organics

Client ID: SW Area FS12 Batch ID: 54959 RunNo: 71657

Prep Date: 9/4/2020 Analysis Date: 9/6/2020 SeqNo: 2505522 Units: mg/Kg

Analyte Result PQL SPK value SPK Ref Val %REC LowLimit HighLimit %RPD **RPDLimit** Qual Diesel Range Organics (DRO) 0 47.4 12.7 38 9.1 45.58 82.7 136 43.4 Surr: DNOP 2.7 4.558 58.9 30.4 154 0 0

Qualifiers:

- Value exceeds Maximum Contaminant Level.
- D Sample Diluted Due to Matrix
- H Holding times for preparation or analysis exceeded
- ND Not Detected at the Reporting Limit
- PQL Practical Quanitative Limit

- B Analyte detected in the associated Method Blank
- E Value above quantitation range
- J Analyte detected below quantitation limits
- P Sample pH Not In Range
- RL Reporting Limit

Page 29 of 37

Hall Environmental Analysis Laboratory, Inc.

WO#: **2009304**

11-Sep-20

Client: LTE

Project: Chaco 2308 3L 405H

Sample ID: Ics-54867	SampType: LCS TestCode: EPA Method 8015D: Gasoline Range								
Client ID: LCSS	Batch ID:	54867	F	RunNo: 7 ′	1646				
Prep Date: 9/1/2020	Analysis Date:	9/4/2020	5	SeqNo: 2	504664	Units: mg/K	g		
Analyte	Result PQ	L SPK value	SPK Ref Val	%REC	LowLimit	HighLimit	%RPD	RPDLimit	Qual
Gasoline Range Organics (GRO)	22 5	.0 25.00	0	87.3	72.5	106			
Surr: BFB	1100	1000		109	75.3	105			S
Sample ID: mb-54867	SampType:	MBLK	Tes	tCode: EF	PA Method	8015D: Gaso	line Rang	е	
Client ID: PBS	Batch ID:	54867	F	RunNo: 7	1646				
Prep Date: 9/1/2020	Analysis Date:	9/4/2020	S	SeqNo: 2	504666	Units: mg/K	g		
Analyte	Result PQ	L SPK value	SPK Ref Val	%REC	LowLimit	HighLimit	%RPD	RPDLimit	Qual
Gasoline Range Organics (GRO)	ND 5	.0							
Surr: BFB	960	1000		95.8	75.3	105			
Sample ID: mb-54909	SampType:	MBLK	Tes	tCode: EF	PA Method	d 8015D: Gasoline Range			
Client ID: PBS	Batch ID:	54909	1654						
Prep Date: 9/2/2020	Analysis Date:	9/5/2020	SeqNo: 2505130			Units: mg/K	g		
Analyte	Result PQ	SPK value	SPK Ref Val	%REC	LowLimit	HighLimit	%RPD	RPDLimit	Qual
Gasoline Range Organics (GRO)	ND 5	.0							
Surr: BFB	960	1000		96.3	75.3	105			
Sample ID: Ics-54909	SampType:	LCS	Tes	tCode: EF	PA Method	8015D: Gaso	line Rang	е	
Client ID: LCSS	Batch ID:	54909	F	RunNo: 7 ′	1654				
Prep Date: 9/2/2020	Analysis Date:	9/5/2020	\$	SeqNo: 2	505131	Units: mg/K	g		
Analyte	Result PQ	SPK value	SPK Ref Val	%REC	LowLimit	HighLimit	%RPD	RPDLimit	Qual
Gasoline Range Organics (GRO)	23 5	.0 25.00	0	90.2	72.5	106			
Surr: BFB	1100	1000		108	75.3	105			S
Sample ID: mb-54964	SampType:	MBLK	Tes	tCode: EF	PA Method	8015D: Gaso	line Rang	е	
Client ID: PBS	Batch ID:	54964	F	RunNo: 7 ′	1681				
Prep Date: 9/4/2020	Analysis Date:	9/8/2020	S	SeqNo: 2	506602	Units: %Rec	;		
Analyte	Result PQ	L SPK value	SPK Ref Val	%REC	LowLimit	HighLimit	%RPD	RPDLimit	Qual
Surr: BFB	940	1000		94.0	75.3	105			

Qualifiers:

* Value exceeds Maximum Contaminant Level.

9/4/2020

- D Sample Diluted Due to Matrix
- H Holding times for preparation or analysis exceeded
- ND Not Detected at the Reporting Limit
- PQL Practical Quanitative Limit

Sample ID: Ics-54964

Client ID: LCSS

Prep Date:

Surr: BFB

Analyte

B Analyte detected in the associated Method Blank

RunNo: 71681

%REC

108

SeqNo: 2506603

TestCode: EPA Method 8015D: Gasoline Range

LowLimit

75.3

Units: %Rec

105

HighLimit

%RPD

- E Value above quantitation range
- J Analyte detected below quantitation limits
- P Sample pH Not In Range
- RL Reporting Limit

SPK Ref Val

Page 30 of 37

RPDLimit

Qual

SampType: LCS

Batch ID: 54964

Analysis Date: 9/8/2020

Result

1100

SPK value

1000

Hall Environmental Analysis Laboratory, Inc.

WO#: **2009304**

11-Sep-20

Client: LTE

Project: Chaco 2308 3L 405H

Sample ID: LCS-54867	Samp	SampType: LCS TestCode: EPA Method					8021B: Volat	iles		
Client ID: LCSS	Batc	Batch ID: 54867 RunNo: 71646								
Prep Date: 9/1/2020	Analysis [Analysis Date: 9/4/2020 SeqNo: 2504717 Units: mg/Kg						ίg		
Analyte	Result	PQL	SPK value	SPK Ref Val	%REC	LowLimit	HighLimit	%RPD	RPDLimit	Qual
Benzene	0.91	0.025	1.000	0	90.6	80	120			
Toluene	0.93	0.050	1.000	0	92.8	80	120			
Ethylbenzene	0.94	0.050	1.000	0	94.3	80	120			
Xylenes, Total	2.8	0.10	3.000	0	94.8	80	120			
Surr: 4-Bromofluorobenzene	1.0		1.000		101	80	120			

Sample ID: mb-54867	Sampl	ype: ME	BLK	les	tCode: El	PA Method	8021B: Volat	iles		
Client ID: PBS	Batch	n ID: 54 8	867	F	RunNo: 7	1646				
Prep Date: 9/1/2020	Analysis D	ate: 9/	4/2020	8	SeqNo: 2	504719	Units: mg/K	g		
Analyte	Result	PQL	SPK value	SPK Ref Val	%REC	LowLimit	HighLimit	%RPD	RPDLimit	Qual
Benzene	ND	0.025								
Toluene	ND	0.050								
Ethylbenzene	ND	0.050								
Xylenes, Total	ND	0.10								
Surr: 4-Bromofluorobenzene	1.0		1.000		100	80	120			

Sample ID: mb-54909	SampT	уре: МЕ	BLK	Tes						
Client ID: PBS	Batch	n ID: 54 9	909	F	RunNo: 7					
Prep Date: 9/2/2020	Analysis D	oate: 9/	8/2020	8	SeqNo: 2506639 Units: mg/Kg					
Analyte	Result	PQL	SPK value	SPK Ref Val	%REC	LowLimit	HighLimit	%RPD	RPDLimit	Qual
Benzene	ND	0.025								
Toluene	ND	0.050								
Ethylbenzene	ND	0.050								
Xylenes, Total	ND	0.10								
Surr: 4-Bromofluorobenzene	1.0		1.000		101	80	120			

Sample ID: Ics-54909	SampType: LCS			D: Ics-54909 SampType: LCS TestCode: EPA Method 8021B: Volatiles							: LCS TestCode: EPA Method 8021B: Volatiles							
Client ID: LCSS	Batcl	n ID: 54 9	909	F	RunNo: 7	1681												
Prep Date: 9/2/2020	Analysis D	oate: 9/	8/2020	9	SeqNo: 2	506640	Units: mg/K	ζg										
Analyte	Result	PQL	SPK value	SPK Ref Val	%REC	LowLimit	HighLimit	%RPD	RPDLimit	Qual								
Benzene	0.82	0.025	1.000	0	81.5	80	120											
Toluene	0.86	0.050	1.000	0	85.9	80	120											
Ethylbenzene	0.87	0.050	1.000	0	87.1	80	120											
Xylenes, Total	2.6	0.10	3.000	0	87.2	80	120											
Surr: 4-Bromofluorobenzene	1.0		1.000		100	80	120											

Qualifiers:

- Value exceeds Maximum Contaminant Level.
- D Sample Diluted Due to Matrix
- H Holding times for preparation or analysis exceeded
- ND Not Detected at the Reporting Limit
- PQL Practical Quanitative Limit
- S % Recovery outside of range due to dilution or matrix

- B Analyte detected in the associated Method Blank
- E Value above quantitation range
- J Analyte detected below quantitation limits
- P Sample pH Not In Range
- RL Reporting Limit

Page 31 of 37

Hall Environmental Analysis Laboratory, Inc.

0.98

WO#: **2009304** *11-Sep-20*

Client: LTE

Surr: 4-Bromofluorobenzene

Project: Chaco 2308 3L 405H

Sample ID: mb-54964 SampType: MBLK TestCode: EPA Method 8021B: Volatiles

Client ID: **PBS** Batch ID: **54964** RunNo: **71681**

Prep Date: 9/4/2020 Analysis Date: 9/8/2020 SeqNo: 2506653 Units: %Rec

Analyte Result PQL SPK value SPK Ref Val %REC LowLimit HighLimit %RPD RPDLimit Qual

97.8

80

120

Sample ID: LCS-54964 SampType: LCS TestCode: EPA Method 8021B: Volatiles

1.000

Client ID: LCSS Batch ID: 54964 RunNo: 71681

Prep Date: 9/4/2020 Analysis Date: 9/8/2020 SeqNo: 2506654 Units: %Rec

Analyte Result PQL SPK value SPK Ref Val %REC LowLimit HighLimit %RPD RPDLimit Qual

Surr: 4-Bromofluorobenzene 0.98 1.000 98.1 80 120

Qualifiers:

Value exceeds Maximum Contaminant Level

D Sample Diluted Due to Matrix

H Holding times for preparation or analysis exceeded

ND Not Detected at the Reporting Limit

PQL Practical Quanitative Limit

S % Recovery outside of range due to dilution or matrix

B Analyte detected in the associated Method Blank

E Value above quantitation range

J Analyte detected below quantitation limits

P Sample pH Not In Range

RL Reporting Limit

Page 32 of 37

Hall Environmental Analysis Laboratory, Inc.

0.51

WO#: **2009304**

11-Sep-20

Client: LTE

Surr: Toluene-d8

Project: Chaco 2308 3L 405H

Sample ID: mb1	Sampl	Гуре: МЕ	BLK	Tes	TestCode: EPA Method 8260B: Volatiles Short List						
Client ID: PBS	Batc	h ID: S7	1640	F	RunNo: 7	1640					
Prep Date:	Analysis D	Date: 9/	4/2020	9	SeqNo: 2504224 Units: mg/Kg						
Analyte	Result	PQL	SPK value	SPK Ref Val	%REC	LowLimit	HighLimit	%RPD	RPDLimit	Qual	
Benzene	ND	0.025									
Toluene	ND	0.050									
Ethylbenzene	ND	0.050									
Xylenes, Total	ND	0.10									
Surr: 1,2-Dichloroethane-d4	0.51		0.5000		103	70	130				
Surr: 4-Bromofluorobenzene	0.49		0.5000		97.4	70	130				
Surr: Dibromofluoromethane	0.48		0.5000		95.2	70	130				

102

70

130

Sample ID: 100ng lcs	Samp ⁻	Гуре: LC	S	TestCode: EPA Method 8260B: Volatiles Short List								
Client ID: LCSS	Batc	h ID: S7	1640	F	RunNo: 7							
Prep Date:	Analysis [Date: 9/	4/2020	SeqNo: 2504225 Units: mg/Kg					ı			
Analyte	Result	PQL	SPK value	SPK Ref Val	%REC	LowLimit	HighLimit	%RPD	RPDLimit	Qual		
Benzene	0.92	0.025	1.000	0	91.6	70	130					
Toluene	1.0	0.050	1.000	0	105	70	130					
Surr: 1,2-Dichloroethane-d4	0.46		0.5000		93.0	70	130					
Surr: 4-Bromofluorobenzene	0.48		0.5000		96.1	70	130					
Surr: Dibromofluoromethane	0.47		0.5000		94.7	70	130					
Surr: Toluene-d8	0.51		0.5000		103	70	130					

0.5000

Sample ID: 2009304-021ams	Samp ⁻	Type: MS	3	Tes	tCode: El	PA Method	8260B: Volat	iles Short	List	
Client ID: SW Area FS12	Batc	h ID: S7	1640	F	RunNo: 7	1640				
Prep Date:	Analysis [Date: 9/	5/2020	٤	SeqNo: 2	504227	Units: mg/K	(g		
Analyte	Result	PQL	SPK value	SPK Ref Val	%REC	LowLimit	HighLimit	%RPD	RPDLimit	Qual
Benzene	0.72	0.020	0.7843	0	92.3	67.9	137			
Toluene	0.83	0.039	0.7843	0	105	70	130			
Surr: 1,2-Dichloroethane-d4	0.36		0.3922		92.8	70	130			
Surr: 4-Bromofluorobenzene	0.37		0.3922		94.0	70	130			
Surr: Dibromofluoromethane	0.38		0.3922		96.4	70	130			
Surr: Toluene-d8	0.41		0.3922		104	70	130			

Sample ID: 2009304-021amsd	SampT	уре: МS	SD	Tes	tCode: EF	PA Method	8260B: Volat	iles Short	List	
Client ID: SW Area FS12	Batch	1D: S7	1640	R	RunNo: 7	1640				
Prep Date:	Analysis D	ate: 9/	5/2020	S	SeqNo: 2	504228	Units: mg/K	g		
Analyte	Result	PQL	SPK value	SPK Ref Val	%REC	LowLimit	HighLimit	%RPD	RPDLimit	Qual
Benzene	0.68	0.020	0.7843	0	86.8	67.9	137	6.14	20	
Toluene	0.79	0.039	0.7843	0	100	70	130	4.62	20	

Qualifiers:

- Value exceeds Maximum Contaminant Level.
- D Sample Diluted Due to Matrix
- H Holding times for preparation or analysis exceeded
- ND Not Detected at the Reporting Limit
- PQL Practical Quanitative Limit

- B Analyte detected in the associated Method Blank
- E Value above quantitation range
- J Analyte detected below quantitation limits
- P Sample pH Not In Range
- RL Reporting Limit

Page 33 of 37

Hall Environmental Analysis Laboratory, Inc.

WO#: **2009304**

11-Sep-20

Client: LTE

Project: Chaco 2308 3L 405H

Sample ID: 2009304-021amsd	sd SampType: MSD TestCode: EPA Method 8260B: Volatiles Short List									
Client ID: SW Area FS12	Batcl	n ID: S7	1640	R	unNo: 7	1640				
Prep Date:	Analysis D	Date: 9/	5/2020	S	eqNo: 2	504228	Units: mg/K	(g		
Analyte	Result	PQL	SPK value	SPK Ref Val	%REC	LowLimit	HighLimit	%RPD	RPDLimit	Qual
Surr: 1,2-Dichloroethane-d4	0.37		0.3922		94.4	70	130	0	0	
Surr: 4-Bromofluorobenzene	0.36		0.3922		91.9	70	130	0	0	
Surr: Dibromofluoromethane	0.37		0.3922		94.7	70	130	0	0	
Surr: Toluene-d8	0.40		0.3922		101	70	130	0	0	
Sample ID: mb-54944	SampT	ype: ME	BLK	Test	Code: El	PA Method	8260B: Volat	iles Short	List	
Client ID: PBS	Batcl	n ID: 54	944	R	unNo: 7	1645				
Prep Date: 9/3/2020	Analysis D	Date: 9/	5/2020	S	eqNo: 2	504612	Units: mg/K	(g		
Analyte	Result	PQL	SPK value	SPK Ref Val	%REC	LowLimit	HighLimit	%RPD	RPDLimit	Qual
Benzene	ND	0.025								
Toluene	ND	0.050								
Ethylbenzene	ND	0.050								
Xylenes, Total	ND	0.10								
Surr: 1,2-Dichloroethane-d4	0.48		0.5000		97.0	70	130			
Surr: 4-Bromofluorobenzene	0.49		0.5000		98.5	70	130			
Surr: Dibromofluoromethane	0.56		0.5000		112	70	130			
Surr: Toluene-d8	0.46		0.5000		91.8	70	130			
Sample ID: Ics-54944	SampT	ype: LC	:S4	Test	Code: El	PA Method	8260B: Volat	iles Short	List	
Client ID: BatchQC	Batcl	n ID: 54	944	R	unNo: 7	1645				
Prep Date: 9/3/2020	Analysis D	Date: 9/	5/2020	S	eqNo: 2	504722	Units: mg/K	(g		
Analyte	Result	PQL	SPK value	SPK Ref Val	%REC	LowLimit	HighLimit	%RPD	RPDLimit	Qual

Client ID: BatchQC	Batcl	n ID: 54 9	944	F	RunNo: 7	1645				
Prep Date: 9/3/2020	Analysis D	oate: 9/	5/2020	S	SeqNo: 2	504722	Units: mg/K	g		
Analyte	Result	PQL	SPK value	SPK Ref Val	%REC	LowLimit	HighLimit	%RPD	RPDLimit	Qual
Benzene	0.95	0.025	1.000	0	95.3	80	120			
Toluene	0.96	0.050	1.000	0	96.1	80	120			
Ethylbenzene	0.97	0.050	1.000	0	96.8	80	120			
Xylenes, Total	3.1	0.10	3.000	0	102	80	120			
Surr: 1,2-Dichloroethane-d4	0.49		0.5000		97.8	70	130			
Surr: 4-Bromofluorobenzene	0.50		0.5000		101	70	130			
Surr: Dibromofluoromethane	0.55		0.5000		110	70	130			
Surr: Toluene-d8	0.47		0.5000		93.6	70	130			

Sample ID: mb-54900	SampT	уре: М	BLK	TestCode: EPA Method 8260B: Volatiles Short List							
Client ID: PBS	Batch	1D: 54	900	R	tunNo: 7	1651					
Prep Date: 9/2/2020	Analysis D	ate: 9/	5/2020	S	SeqNo: 2	504912	Units: %Red	;			
Analyte	Result	PQL	SPK value	SPK Ref Val	%REC	LowLimit	HighLimit	%RPD	RPDLimit	Qual	
Surr: 1,2-Dichloroethane-d4	0.48		0.5000		96.2	70	130				
Surr: 4-Bromofluorobenzene	0.48		0.5000		96.4	70	130				

Qualifiers:

- Value exceeds Maximum Contaminant Level.
- D Sample Diluted Due to Matrix
- H Holding times for preparation or analysis exceeded
- ND Not Detected at the Reporting Limit
- PQL Practical Quanitative Limit

- B Analyte detected in the associated Method Blank
- E Value above quantitation range
- J Analyte detected below quantitation limits
- P Sample pH Not In Range
- RL Reporting Limit

Page 34 of 37

Hall Environmental Analysis Laboratory, Inc.

0.48

WO#: **2009304**

11-Sep-20

Client: LTE

Surr: Toluene-d8

Project: Chaco 2308 3L 405H

Sample ID: mb-54900 SampType: MBLK TestCode: EPA Method 8260B: Volatiles Short List

Client ID: **PBS** Batch ID: **54900** RunNo: **71651**

Prep Date: 9/2/2020 Analysis Date: 9/5/2020 SeqNo: 2504912 Units: %Rec

0.5000

Analyte PQL SPK value SPK Ref Val %REC LowLimit HighLimit %RPD **RPDLimit** Result Qual Surr: Dibromofluoromethane 0.56 0.5000 112 70 130

96.6

70

130

Sample ID: Ics-54900 SampType: LCS4 TestCode: EPA Method 8260B: Volatiles Short List

Client ID: BatchQC Batch ID: 54900 RunNo: 71651

Prep Date: 9/2/2020 Analysis Date: 9/5/2020 SegNo: 2504913 Units: %Rec

Prep Date: 9/2/2020	Analysis D	pate: 9/5	5/2020	5	eqino: 2	504913	Units: %Rec	;		
Analyte	Result	PQL	SPK value	SPK Ref Val	%REC	LowLimit	HighLimit	%RPD	RPDLimit	Qual
Surr: 1,2-Dichloroethane-d4	0.47		0.5000		93.0	70	130			
Surr: 4-Bromofluorobenzene	0.51		0.5000		102	70	130			
Surr: Dibromofluoromethane	0.54		0.5000		107	70	130			
Surr: Toluene-d8	0.48		0.5000		95.1	70	130			

Qualifiers:

- Value exceeds Maximum Contaminant Level.
- D Sample Diluted Due to Matrix
- H Holding times for preparation or analysis exceeded
- ND Not Detected at the Reporting Limit
- PQL Practical Quanitative Limit
- S % Recovery outside of range due to dilution or matrix

- B Analyte detected in the associated Method Blank
- E Value above quantitation range
- J Analyte detected below quantitation limits
- P Sample pH Not In Range
- RL Reporting Limit

Page 35 of 37

Hall Environmental Analysis Laboratory, Inc.

WO#: **2009304** 11-Sep-20

Client: LTE

Project: Chaco 2308 3L 405H

Sample ID: mb1 SampType: MBLK TestCode: EPA Method 8015D Mod: Gasoline Range

Client ID: PBS Batch ID: G71640 RunNo: 71640

Prep Date: Analysis Date: 9/4/2020 SeqNo: 2504255 Units: mg/Kg

Analyte Result PQL SPK value SPK Ref Val %REC LowLimit HighLimit %RPD RPDLimit Qual

Gasoline Range Organics (GRO) ND 5.0

Surr: BFB 470 500.0 94.4 70 130

Sample ID: 2.5ug gro Ics SampType: LCS TestCode: EPA Method 8015D Mod: Gasoline Range

Client ID: LCSS Batch ID: G71640 RunNo: 71640

Prep Date: Analysis Date: 9/4/2020 SeqNo: 2504256 Units: mg/Kg

HighLimit Analyte Result PQL SPK value SPK Ref Val %REC LowLimit %RPD **RPDLimit** Qual Gasoline Range Organics (GRO) 5.0 25.00 O 92.9 70 130

Surr: BFB 470 500.0 94.0 70 130

Sample ID: 2009304-022ams SampType: MS TestCode: EPA Method 8015D Mod: Gasoline Range

Client ID: SW Area FS13 Batch ID: G71640 RunNo: 71640

Prep Date: Analysis Date: 9/5/2020 SeqNo: 2504259 Units: mg/Kg

HighLimit SPK value SPK Ref Val %REC %RPD **RPDLimit** Analyte Result PQL LowLimit Qual Gasoline Range Organics (GRO) 21 4.8 24.02 85.6 49.2 122 Surr: BFB 440 70 480.3 92.0 130

Sample ID: 2009304-022amsd SampType: MSD TestCode: EPA Method 8015D Mod: Gasoline Range

Client ID: SW Area FS13 Batch ID: G71640 RunNo: 71640

Prep Date: Analysis Date: 9/5/2020 SeqNo: 2504260 Units: mg/Kg

SPK value SPK Ref Val %REC HighLimit %RPD **RPDLimit** Result PQL LowLimit Qual Gasoline Range Organics (GRO) 20 4.8 83.6 49.2 20 24.02 122 2 41 Surr: BFB 440 480.3 92.2 70 130 0 0

Sample ID: mb-54944 SampType: MBLK TestCode: EPA Method 8015D Mod: Gasoline Range

Client ID: PBS Batch ID: 54944 RunNo: 71645

Prep Date: 9/3/2020 Analysis Date: 9/5/2020 SeqNo: 2504782 Units: mg/Kg

Analyte Result PQL SPK value SPK Ref Val %REC LowLimit HighLimit %RPD RPDLimit Qual
Gasoline Range Organics (GRO) ND 5.0

Surr: BFB 510 500.0 103 70 130

Sample ID: Ics-54944 SampType: LCS TestCode: EPA Method 8015D Mod: Gasoline Range

Client ID: LCSS Batch ID: 54944 RunNo: 71645

Prep Date: 9/3/2020 Analysis Date: 9/5/2020 SeqNo: 2504783 Units: mg/Kg

Analyte Result PQL SPK value SPK Ref Val %REC LowLimit HighLimit %RPD RPDLimit Qual

Qualifiers:

* Value exceeds Maximum Contaminant Level

D Sample Diluted Due to Matrix

H Holding times for preparation or analysis exceeded

ND Not Detected at the Reporting Limit

PQL Practical Quanitative Limit

S % Recovery outside of range due to dilution or matrix

B Analyte detected in the associated Method Blank

E Value above quantitation range

J Analyte detected below quantitation limits

P Sample pH Not In Range

RL Reporting Limit

Page 36 of 37

Hall Environmental Analysis Laboratory, Inc.

WO#: **2009304**

11-Sep-20

Client: LTE

Project: Chaco 2308 3L 405H

Sample ID: Ics-54944 SampType: LCS TestCode: EPA Method 8015D Mod: Gasoline Range

Client ID: LCSS Batch ID: 54944 RunNo: 71645

Prep Date: 9/3/2020 Analysis Date: 9/5/2020 SeqNo: 2504783 Units: mg/Kg

PQL SPK value SPK Ref Val %REC HighLimit %RPD **RPDLimit** Analyte Result LowLimit Qual 0 Gasoline Range Organics (GRO) 23 5.0 25.00 90.6 70 130

 Gasoline Range Organics (GRO)
 23
 5.0
 25.00
 0
 90.6
 70
 130

 Surr: BFB
 530
 500.0
 107
 70
 130

Sample ID: mb-54900 SampType: MBLK TestCode: EPA Method 8015D Mod: Gasoline Range

Client ID: **PBS** Batch ID: **54900** RunNo: **71651**

Prep Date: 9/2/2020 Analysis Date: 9/5/2020 SeqNo: 2504946 Units: %Rec

Analyte Result PQL SPK value SPK Ref Val %REC LowLimit HighLimit %RPD RPDLimit Qual

 Surr: BFB
 520
 500.0
 105
 70
 130

Sample ID: Ics-54900 SampType: LCS TestCode: EPA Method 8015D Mod: Gasoline Range

Client ID: LCSS Batch ID: 54900 RunNo: 71651

Prep Date: 9/2/2020 Analysis Date: 9/5/2020 SeqNo: 2504947 Units: %Rec

Analyte Result PQL SPK value SPK Ref Val %REC LowLimit HighLimit %RPD RPDLimit Qual

Surr: BFB 540 500.0 107 70 130

Qualifiers:

- Value exceeds Maximum Contaminant Level
- D Sample Diluted Due to Matrix
- H Holding times for preparation or analysis exceeded
- ND Not Detected at the Reporting Limit
- PQL Practical Quanitative Limit
- S % Recovery outside of range due to dilution or matrix

- B Analyte detected in the associated Method Blank
- E Value above quantitation range
- J Analyte detected below quantitation limits
- P Sample pH Not In Range
- RL Reporting Limit

Page 37 of 37



Hall Environmental Analysis Laboratory 4901 Hawkins NE

Sample Log-In Check List Albuquerque, NM 87109 TEL: 505-345-3975 FAX: 505-345-4107 Website: clients.hallenvironmental.com

Client Name: LTE		Work Order Number:	200	9304			RcptNo: 1
Received By: Cheyenn	e Cason 9	/4/2020 8:00:00 AM					
Completed By: Isajah Or	rtiz 9	/4/2020 8:34:01 AM			7	_ C	24
Reviewed By:	91	14/20					
Chain of Custody							
1. Is Chain of Custody comp	olete?		Yes	~	No		Not Present
2. How was the sample deli	vered?		Cou	rier			
Log In							
3. Was an attempt made to	cool the samples?		Yes	V	No		NA 🗌
4. Were all samples received	d at a temperature of	>0° C to 6.0°C	Yes	V	No		NA 🗌
5. Sample(s) in proper conta	ainer(s)?		Yes	V	No		
6. Sufficient sample volume	for indicated test(s)?		Yes	~	No		
7. Are samples (except VOA	and ONG) properly pr	eserved?	Yes	~	No		
8. Was preservative added to	o bottles?		Yes		No	V	NA 🗆
9. Received at least 1 vial wi	th headspace <1/4" fo	r AQ VOA?	Yes		No		NA 🗹
10. Were any sample contain	ers received broken?		Yes		No	V	# of preserved bottles checked
 Does paperwork match bo (Note discrepancies on ch 			Yes	~	No		for pH: (<2 or >12 unless noted)
2. Are matrices correctly ider		tody?	Yes	V	No		Adjusted?
3. Is it clear what analyses w	ere requested?		Yes	V	No		
 Were all holding times able (If no, notify customer for a 			Yes	~	No		Checked by: CM 9/4/20
Special Handling (if app	olicable)						
15. Was client notified of all d	iscrepancies with this	order?	Yes		No		NA 🗸
Person Notified:		Date:	1-00-00		H to the second		
By Whom:	Processing to the last	Via:	eMa	ail 🔲	Phone	Fax	In Person
Regarding:					-	762740	
Client Instructions:	-	NAME OF TAXABLE PARTY O				-	The second control of
16. Additional remarks:							
17. Cooler Information Cooler No Temp °C		ntact Seal No Se	eal Da	ate	Signed I	Ву	
1 1.8 2 1.1	Good Yes Good Yes						

h	
p	₹
	6
. 6	-
ė	0
8	5
	7
ò	2
8	2.
- 2	
- 5	*
٦,	3
b	-
3	
	-2
ŝ	5
Πè	7
٠,	4
ä	3.
Or	9
٠.	٦.
	•
	ند
8	
t	3
3	
3	~
Ì	V
٩	0
ъ	3
ĸ	0
P	-
×	-
٠	
1	-
	N.
•	•
×	•
ъ	S
h	
)	
1	
27.4	_
27.4	
27.4	_
27.4	_

Chain-of-Custody Record				Turn-Around	Time:		1				1.0		-							Recei	
Client:			Environme		□ Standard	l	Next Day		i i i										IEN		2
-					Project Nam		- Wext Day				-	IN	AL	YS.	SIS	5 L	AE	301	RAT	O	5.
Mailing Ad	ldress:		848 E. 2r	nd Ave.		Chaco 2308	3L 405H	www.hallenvironmental.com 4901 Hawkins NE - Albuquerque, NM 87109										CD: 4			
		Durango.	CO 81301		Project #:			1				45-3						4107			/13/
Phone #:		<u> </u>	970-385	-1096		995200	004	1		71. 00		10-0		naly							202
email or F	ax#:		shyde@lte		Project Mana			_	6												9:
QA/QC Pad			□ Level 4	(Full Validation)		Stuart H	yde	MTBE / TMB's (8021)	TPH:8015D(GRO / DRO / MRO)	S'BO		8270SIMS		NO2, PO4, SO4			Coliform (Present/Absent)				9:10:25 AA
Accreditat	ion:	□ Az Co	mpliance	,	Sampler:	F	Eric Carroll	1	I K	82	1	270		1,2			sen				N
□ NELAC		□ Other			On Ice:	☑ Yes	□ No	17	ò	s/80	.04	ō		1 61		(A)	Pre				
□ EDD (T	ype)				# of Coolers:]#	(GR	side	od 5	310	Metals	🕏		-VC	E.				
					Cooler Temp	(including CF): Sz	a Sust peles		15D	estic	leth	y 8;	8 Me	Br, NO.	10A	em	olifo				
Date	Time	Matrix	Sample	e Name	Container Type and #	Preservative Type	HEAL No. 2009304	BTEX /	TPH:80	8081 Pesticides/8082 PCB's	EDB (Method 504.1)	PAHs by 8310	RCRA 8	CI,EI,E	8260 (VOA)	8270 (Semi-VOA)	Total C				
9/3/2020	1030	Soil	SW Area	SWOI	1 4 oz.	Cool	100	х	x					X						\top	
9/3/2020	1033	Soil	SW Area	5W02	1 4 oz.	Cool	002	x	x					x ·							П
9/3/2020	i036	Soil	SW Area	5w03	1 4 oz.	Cool	003	x	х					x							
9/3/2020	1040	Soil	SW Area	SW04	1 4 oz.	Cool	004	x	x					x							
9/3/2020	1043	Soil	SW Area	SWOS	1 4 oz.	Cool	005	x	x					x							
9/3/2020	1046	Soil	SW Area	SWOG	1 4 oz.	Cool	006	x	x					x							
9/3/2020	1050	Soil	SW Area	SWOT	1 4 oz.	Cool	007	x	x					х							
9/3/2020	1053	Soil	SW Area	5W08	1 4 oz.	Cool	008	х	x					x							
9/3/2020	1050	Soil	SW Area	5w09	1 4 oz.	Cool	009	х	х					х							
9/3/2020	1120	Soil	SW Area	FSO1	1 4 oz.	Cool	016	x	х					x							
9/3/2020	1123	Soil	SW Area	F507	1 4 oz.	Cool	011	х	х					х							
9/3/2020	1126	Soil	SW Area	F503	1 4 oz.	Cool	017	x	х					х							
Date:	Time:	Relinquish	ed by:	4	Received by:	Via:	Date Time	Ren	narks	s:	T				Т						
9/3/20	1340	44	i lar	well	Mut	Was	13/2020 1340														Pag
Date:	Time:	Relinquish	•	\	Received by:	Via:	Date Time														Page 379

	-
	\approx
	0
	_
	8
	6
	=
	10
	2
	-
	0
	_
	-
	Married To
	-5
	6
	8
,	
٧	70
	œ.
	mar.
è	600
Ų	70
	•7
	C
	≈
	2
	8
	∞
	% /2
	∞
	8/20
	∞
	8/20
	8/202
	8/202
	8/202
	8/202
	8/2022 I
	8/2022 11:
	8/2022 11
	8/2022 11:
	8/2022 11:
	8/2022 11:
	8/2022 11:
	8/2022 11:13:1
	8/2022 11:
	8/2022 11:13:1
	8/2022 11:13:12 /
	8/2022 11:13:12 A
	8/2022~II:I3:I2~A
	8/2022~II:I3:I2~A
	8/2022 11:13:12 A
	8/2022~II:I3:I2~A

Chain-of-Custody Record					Turn-Around	l Time:							1	_							ecei
Client:		LT	Environmer	ntal	☐ Standard	d '⊠ Rush	Next Day												1EN		2
					Project Nam					Ħ							tal.co				000
Mailing Ad	ldress:		848 E. 2n	d Ave.		Chaco 2308	3L 405H		49	01 H									109		D: 4
		Durango,	CO 81301		Project #:	5.1.d05 2000 ·	02 10011	4901 Hawkins NE - Albuquerque, NM 87109 Tel. 505-345-3975 Fax 505-345-4107											1/13/		
Phone #:			970-385	-1096		995200	04	Analysis Request											2021		
email or Fa	ax#:		shyde@lte	env.com	Project Mana	ager:		5	6		TT			Q4		1	rf)				9:1
QA/QC Pad			□ Level 4	(Full Validation)		Stuart H	yde	's (8021)	O / MRO)	PCB's		8270SIMS		NO ₂ , PO ₄ , SO ₄			(Present/Absent)				9:10:25 AM
Accreditati	ion:	□ Az Co	mpliance		Sampler:	E	Eric Carroll	TMB's	/DRO		=	8270		₹Q ₂ ,			eser				
□ NELAC		□ Other			On Ice:	⊅ Yes	□ No	1+	RO	es/8	504	5	တ			OA)	(Pr				
□ EDD (T	ype)				# of Coolers: Cooler Temp(including CF): One Peners				5D(G	sticid	thod	8310	Meta	Br, NO ₃ ,	(A)	(Semi-VOA)	Coliform				
Date	Time	Matrix	Sample	e Name	Container Type and #	Preservative Type	N-84-812-1-1-1-1-1-1-1-1-1-1-1-1-1-1-1-1-1-1	BTEX /4	TPH:8015D(GRO	8081 Pesticides/8082	EDB (Method 504.1)	PAHs by 8310	RCRA 8 Metals	CI, F. Br	8260 (VOA)	8270 (Se	Total Col				
9/3/2020	1129	Soil	SW Area	FS04	1 4 oz.	Cool	013 ++	X	x					x							
9/3/2020	1132	Soil	SW Area	FSO5	1 4 oz.	Cool	014 17	X	x					х							
9/3/2020	1135	Soil	SW Area	F506	1 4 oz.	Cool	015 +3=	X	x					х		Ī					
9/3/2020	1138	Soil	SW Area	F507	1 4 oz.	Cool	016 +4	X	х					х							
9/3/2020	1141	Soil	SW Area	F508	1 4 oz.	Cool	017 +5	X	х					x							
9/3/2020	1144	Soil	SW Area	F509	1 4 oz.	Cool	018 16		х					х							
9/3/2020	1147	Soil	SW Area	F510	1 4 oz.	Cool	019 +73	x x	x					x							
9/3/2020	1150	Soil	SW Area	FSII	1 4 oz.	Cool	070 +8	_	x					х							
9/3/2020	1153	Soil	SW Area	FS12	1 4 oz.	Cool	021 +93		х					x							
9/3/2020	1156	Soil	SW Area	F513	1 4 oz.	Cool	027 70		х					х							
9/3/2020	1159	Soil	SW Area	FSIL	1 4 oz.	Cool	023 21	X	х					х							
9/3/2020	1275			wash swo8-B	1 4 oz.	Cool	02422	_	х					х							
Date: Time: Relinquished by: 917 1340 Pui Cavoud				Received by:	Via:	Date Time 9/3/220 1340	2,	mark:	6.	2 =	1.8	-0								Pag	
Date:	Time: 1910	Relinquish	Molly O	15	Received by:	Via: Cum	Date Time	1.	l -	0.	20	_0,	1		16						Page 380 of

	_
	\approx
	6
	-
	0
	8
	0
	2
	-
	6
	3
,	
Ų	1 Q
	2
ė	20
٩	
	• •
	ω
	\sim
	N)
	90
	13
	0
	2
	2
	-
	-
	• •
	-
	S
	•
	-
	2
	K .
	-
	. .
	~
	-

Client:	hain-	of-Cu	stody Record	Turn-Around	d Time:		1				-14		F	NV	/TE	20	NA	4E	NIT	Receive
Client.		LT	Environmental	☐ Standard	d ⊠ Rush	Next Day	1	-	F											DRY
				Project Nam	e:	3		E											110	0
Mailing Ad	ddress:		848 E. 2nd Ave.		Chaco 2308	3L 405H	www.hallenvironmental.com 4901 Hawkins NE - Albuquerque, NM 87109											`D: 4		
		Durango,	CO 81301	Project #:			Tel. 505-345-3975 Fax 505-345-4107											/13/		
Phone #:			970-385-1096	99520004			Analysis Request													
email or F	ax#:		shyde@ltenv.com	Project Manager:		_	6					SO 4							9:1	
QA/QC Pad			☐ Level 4 (Full Validation)		Stuart Hyde		TMB's (8021)	D/MRG	PCB's		8270SIMS		PO4,			t/Abser				9:10:25 AM
Accreditat		☐ Az Co	ompliance r	Sampler: Eric Carroll On Ice: ☑ Yes □ No		TAMB	O/DR	3/8082	04.1)	or 8270		NO ₂ ,		A)	Presen				N N	
□ EDD (T	ype)			# of Coolers:	2		MTBE	(GR	ides	pd 5	10	Metals	NO ₃ ,		9	u.				
Date	Time	Matrix	Sample Name	Cooler Temp Container Type and #	O(including CF): Se Preservative Type	HEAL No. 7609304	BTEX/ MH	TPH:8015D(GRO / DRO / MRO)	8081 Pesticides/8082 PCB's	EDB (Method 504.1)	PAHs by 8310	RCRA 8 Me	CL, F. Br, 1	8260 (VOA)	8270 (Semi-VOA)	Total Coliform (Present/Absent)				
9/3/2020	1230	Soil	SW Area Wosh Swlu-B	1 4 oz.	Cool	075	x	x	8	Ш	а.	œ	(O) x	8	8	-		+	+	+
9/3/2020		Soil	SW Area	1 4 oz.	Cool	1	x	x					x					\forall	\top	+
9/3/2020		Soil	SW Area	1 4 oz.	Cool		x	x					x					\forall	\top	\top
9/3/2020		Soil	SW Area	1 4 oz.	Cool		x	х					х					\top	7	\top
9/3/2020		Soil	SW Area	14 oz.	Cool		x	x					x							
9/3/2020		Soil	SW Area	1 4 oz.	Cool		х	х					×				1			
9/3/2020		Soil	\$W Area	1 4 oz.	Cool		x	x					х							
9/3/2020		Soil	SW Area	1 4 oz.	Cool		x	x					x					1		
9/3/2020		Soil	SW Area	1 4 oz.	Cool		×	х					х							
9/3/2020		Soil	SW Area	1 4 oz.	Cool		x	х					x						7	
9/3/2020		Soil	SW Area	1 4 oz.	Cool		х	х					х							
9/3/2020			SW Area	1 4 oz.	Cool		x	x					x						1	
Date: 9/3	Time: 1340	Relinquish	à carrol	Received by:	Via:	Date Time 9/3/2020 1340	Rer	nark	s:					Ī		Ī				Pag
Date:	Time: 910	Relinquish	ed by:	Received by:	Via:	Date Time 9/4/10 0800														Page 381 a



Hall Environmental Analysis Laboratory
4901 Hawkins NE
Albuquerque, NM 87109
TEL: 505-345-3975 FAX: 505-345-4107
Website: clients.hallenvironmental.com

October 28, 2020

Stuart Hyde

LTE

848 East 2nd Avenue

Durango, CO 81301

TEL: (970) 946-1093

FAX:

RE: Chaco 2308 OrderNo.: 2010957

Dear Stuart Hyde:

Hall Environmental Analysis Laboratory received 28 sample(s) on 10/21/2020 for the analyses presented in the following report.

These were analyzed according to EPA procedures or equivalent. To access our accredited tests please go to www.hallenvironmental.com or the state specific web sites. In order to properly interpret your results, it is imperative that you review this report in its entirety. See the sample checklist and/or the Chain of Custody for information regarding the sample receipt temperature and preservation. Data qualifiers or a narrative will be provided if the sample analysis or analytical quality control parameters require a flag. When necessary, data qualifiers are provided on both the sample analysis report and the QC summary report, both sections should be reviewed. All samples are reported, as received, unless otherwise indicated. Lab measurement of analytes considered field parameters that require analysis within 15 minutes of sampling such as pH and residual chlorine are qualified as being analyzed outside of the recommended holding time.

Please don't hesitate to contact HEAL for any additional information or clarifications.

ADHS Cert #AZ0682 -- NMED-DWB Cert #NM9425 -- NMED-Micro Cert #NM0901

Sincerely,

Andy Freeman

Laboratory Manager

and st

4901 Hawkins NE

Albuquerque, NM 87109

Date Reported: 10/28/2020

Hall Environmental Analysis Laboratory, Inc.

CLIENT: LTE Client Sample ID: BH01 @ 0-2.5'

 Project:
 Chaco 2308
 Collection Date: 10/19/2020 11:50:00 AM

 Lab ID:
 2010957-001
 Matrix: SOIL
 Received Date: 10/21/2020 8:10:00 AM

Analyses	Result	RL	Qual Units	DF	Date Analyzed	Batch
EPA METHOD 300.0: ANIONS					Analyst:	CAS
Chloride	360	59	mg/Kg	20	10/24/2020 2:46:45 AM	56009
EPA METHOD 8015D MOD: GASOLINE RANGE					Analyst:	DJF
Gasoline Range Organics (GRO)	ND	4.7	mg/Kg	1	10/23/2020 3:07:39 AM	55960
Surr: BFB	95.6	70-130	%Rec	1	10/23/2020 3:07:39 AM	55960
EPA METHOD 8015M/D: DIESEL RANGE ORGA	NICS				Analyst:	mb
Diesel Range Organics (DRO)	ND	9.4	mg/Kg	1	10/22/2020 10:42:31 AM	55965
Motor Oil Range Organics (MRO)	ND	47	mg/Kg	1	10/22/2020 10:42:31 AM	55965
Surr: DNOP	101	30.4-154	%Rec	1	10/22/2020 10:42:31 AM	55965
EPA METHOD 8260B: VOLATILES SHORT LIST					Analyst:	DJF
Benzene	ND	0.024	mg/Kg	1	10/23/2020 3:07:39 AM	55960
Toluene	ND	0.047	mg/Kg	1	10/23/2020 3:07:39 AM	55960
Ethylbenzene	ND	0.047	mg/Kg	1	10/23/2020 3:07:39 AM	55960
Xylenes, Total	ND	0.094	mg/Kg	1	10/23/2020 3:07:39 AM	55960
Surr: 1,2-Dichloroethane-d4	104	70-130	%Rec	1	10/23/2020 3:07:39 AM	55960
Surr: 4-Bromofluorobenzene	111	70-130	%Rec	1	10/23/2020 3:07:39 AM	55960
Surr: Dibromofluoromethane	109	70-130	%Rec	1	10/23/2020 3:07:39 AM	55960
Surr: Toluene-d8	103	70-130	%Rec	1	10/23/2020 3:07:39 AM	55960

Refer to the QC Summary report and sample login checklist for flagged QC data and preservation information.

Qualifiers:

- Value exceeds Maximum Contaminant Level.
- D Sample Diluted Due to Matrix
- H Holding times for preparation or analysis exceeded
- ND Not Detected at the Reporting Limit
- PQL Practical Quanitative Limit
 - 8 % Recovery outside of range due to dilution or matrix

- B Analyte detected in the associated Method Blank
- E Value above quantitation range
- J Analyte detected below quantitation limits
- P Sample pH Not In Range
- RL Reporting Limit

Page 1 of 36

Date Reported: 10/28/2020

Hall Environmental Analysis Laboratory, Inc.

CLIENT: LTE Client Sample ID: BH01 @ 12.5-15'

 Project:
 Chaco 2308
 Collection Date: 10/19/2020 12:00:00 PM

 Lab ID:
 2010957-002
 Matrix: SOIL
 Received Date: 10/21/2020 8:10:00 AM

Analyses	Result	RL	Qual Units	DF	Date Analyzed Ba	atch
EPA METHOD 300.0: ANIONS					Analyst: C	AS
Chloride	ND	61	mg/Kg	20	10/24/2020 3:23:58 AM 56	6009
EPA METHOD 8015D MOD: GASOLINE RANGE					Analyst: D	JF
Gasoline Range Organics (GRO)	ND	4.9	mg/Kg	1	10/23/2020 4:36:51 AM 55	5960
Surr: BFB	94.9	70-130	%Rec	1	10/23/2020 4:36:51 AM 55	5960
EPA METHOD 8015M/D: DIESEL RANGE ORGA	NICS				Analyst: m	nb
Diesel Range Organics (DRO)	ND	9.7	mg/Kg	1	10/22/2020 11:54:54 AM 55	5965
Motor Oil Range Organics (MRO)	ND	49	mg/Kg	1	10/22/2020 11:54:54 AM 55	5965
Surr: DNOP	96.1	30.4-154	%Rec	1	10/22/2020 11:54:54 AM 55	5965
EPA METHOD 8260B: VOLATILES SHORT LIST					Analyst: D	JF
Benzene	ND	0.024	mg/Kg	1	10/23/2020 4:36:51 AM 55	5960
Toluene	ND	0.049	mg/Kg	1	10/23/2020 4:36:51 AM 55	5960
Ethylbenzene	ND	0.049	mg/Kg	1	10/23/2020 4:36:51 AM 55	5960
Xylenes, Total	ND	0.098	mg/Kg	1	10/23/2020 4:36:51 AM 55	5960
Surr: 1,2-Dichloroethane-d4	107	70-130	%Rec	1	10/23/2020 4:36:51 AM 55	5960
Surr: 4-Bromofluorobenzene	111	70-130	%Rec	1	10/23/2020 4:36:51 AM 55	5960
Surr: Dibromofluoromethane	111	70-130	%Rec	1	10/23/2020 4:36:51 AM 55	5960
Surr: Toluene-d8	104	70-130	%Rec	1	10/23/2020 4:36:51 AM 55	5960

Refer to the QC Summary report and sample login checklist for flagged QC data and preservation information.

Qualifiers:

- Value exceeds Maximum Contaminant Level.
- D Sample Diluted Due to Matrix
- H Holding times for preparation or analysis exceeded
- ND Not Detected at the Reporting Limit
- PQL Practical Quanitative Limit
- S % Recovery outside of range due to dilution or matrix

- B Analyte detected in the associated Method Blank
- E Value above quantitation range
- J Analyte detected below quantitation limits
- P Sample pH Not In Range
- RL Reporting Limit

Page 2 of 36

Date Reported: 10/28/2020

Hall Environmental Analysis Laboratory, Inc.

CLIENT: LTE Client Sample ID: BH02 @ 2.5-5'

 Project:
 Chaco 2308
 Collection Date: 10/19/2020 12:20:00 PM

 Lab ID:
 2010957-003
 Matrix: SOIL
 Received Date: 10/21/2020 8:10:00 AM

Analyses	Result	RL	Qual Units	DF	Date Analyzed	Batch
EPA METHOD 300.0: ANIONS					Analyst:	CAS
Chloride	59	59	mg/Kg	20	10/24/2020 3:36:22 AM	56009
EPA METHOD 8015D MOD: GASOLINE RANGE					Analyst:	DJF
Gasoline Range Organics (GRO)	ND	4.9	mg/Kg	1	10/23/2020 5:06:26 AM	55960
Surr: BFB	94.0	70-130	%Rec	1	10/23/2020 5:06:26 AM	55960
EPA METHOD 8015M/D: DIESEL RANGE ORGA	NICS				Analyst:	mb
Diesel Range Organics (DRO)	ND	9.5	mg/Kg	1	10/22/2020 12:18:54 PM	1 55965
Motor Oil Range Organics (MRO)	ND	47	mg/Kg	1	10/22/2020 12:18:54 PM	1 55965
Surr: DNOP	114	30.4-154	%Rec	1	10/22/2020 12:18:54 PM	1 55965
EPA METHOD 8260B: VOLATILES SHORT LIST					Analyst:	DJF
Benzene	ND	0.024	mg/Kg	1	10/23/2020 5:06:26 AM	55960
Toluene	ND	0.049	mg/Kg	1	10/23/2020 5:06:26 AM	55960
Ethylbenzene	ND	0.049	mg/Kg	1	10/23/2020 5:06:26 AM	55960
Xylenes, Total	ND	0.097	mg/Kg	1	10/23/2020 5:06:26 AM	55960
Surr: 1,2-Dichloroethane-d4	103	70-130	%Rec	1	10/23/2020 5:06:26 AM	55960
Surr: 4-Bromofluorobenzene	109	70-130	%Rec	1	10/23/2020 5:06:26 AM	55960
Surr: Dibromofluoromethane	108	70-130	%Rec	1	10/23/2020 5:06:26 AM	55960
Surr: Toluene-d8	105	70-130	%Rec	1	10/23/2020 5:06:26 AM	55960

Refer to the QC Summary report and sample login checklist for flagged QC data and preservation information.

Qualifiers:

- Value exceeds Maximum Contaminant Level.
- D Sample Diluted Due to Matrix
- H Holding times for preparation or analysis exceeded
- ND Not Detected at the Reporting Limit
- PQL Practical Quanitative Limit
 - 8 % Recovery outside of range due to dilution or matrix

- B Analyte detected in the associated Method Blank
 - E Value above quantitation range
- J Analyte detected below quantitation limits
- P Sample pH Not In Range
- RL Reporting Limit

Page 3 of 36

Date Reported: 10/28/2020

Hall Environmental Analysis Laboratory, Inc.

CLIENT: LTE Client Sample ID: BH02 @ 12.5-15'

 Project:
 Chaco 2308
 Collection Date: 10/19/2020 12:30:00 PM

 Lab ID:
 2010957-004
 Matrix: SOIL
 Received Date: 10/21/2020 8:10:00 AM

Analyses	Result	RL	Qual Units	DF	Date Analyzed	Batch
EPA METHOD 300.0: ANIONS					Analyst:	CAS
Chloride	ND	60	mg/Kg	20	10/24/2020 3:48:47 AM	56009
EPA METHOD 8015D MOD: GASOLINE RANGE					Analyst:	DJF
Gasoline Range Organics (GRO)	ND	4.8	mg/Kg	1	10/23/2020 5:36:13 AM	55960
Surr: BFB	95.4	70-130	%Rec	1	10/23/2020 5:36:13 AM	55960
EPA METHOD 8015M/D: DIESEL RANGE ORGA	NICS				Analyst:	mb
Diesel Range Organics (DRO)	ND	9.4	mg/Kg	1	10/22/2020 12:43:05 PM	1 55965
Motor Oil Range Organics (MRO)	ND	47	mg/Kg	1	10/22/2020 12:43:05 PM	1 55965
Surr: DNOP	102	30.4-154	%Rec	1	10/22/2020 12:43:05 PM	1 55965
EPA METHOD 8260B: VOLATILES SHORT LIST					Analyst:	DJF
Benzene	ND	0.024	mg/Kg	1	10/23/2020 5:36:13 AM	55960
Toluene	ND	0.048	mg/Kg	1	10/23/2020 5:36:13 AM	55960
Ethylbenzene	ND	0.048	mg/Kg	1	10/23/2020 5:36:13 AM	55960
Xylenes, Total	ND	0.096	mg/Kg	1	10/23/2020 5:36:13 AM	55960
Surr: 1,2-Dichloroethane-d4	101	70-130	%Rec	1	10/23/2020 5:36:13 AM	55960
Surr: 4-Bromofluorobenzene	109	70-130	%Rec	1	10/23/2020 5:36:13 AM	55960
Surr: Dibromofluoromethane	105	70-130	%Rec	1	10/23/2020 5:36:13 AM	55960
Surr: Toluene-d8	104	70-130	%Rec	1	10/23/2020 5:36:13 AM	55960

Refer to the QC Summary report and sample login checklist for flagged QC data and preservation information.

Qualifiers:

- Value exceeds Maximum Contaminant Level.
- D Sample Diluted Due to Matrix
- H Holding times for preparation or analysis exceeded
- ND Not Detected at the Reporting Limit
- PQL Practical Quanitative Limit
- S % Recovery outside of range due to dilution or matrix

- B Analyte detected in the associated Method Blank
- E Value above quantitation range
- J Analyte detected below quantitation limits
- P Sample pH Not In Range
- RL Reporting Limit

Page 4 of 36

Date Reported: 10/28/2020

Hall Environmental Analysis Laboratory, Inc.

CLIENT: LTE Client Sample ID: BH03 @ 2.5-5'

 Project:
 Chaco 2308
 Collection Date: 10/19/2020 1:10:00 PM

 Lab ID:
 2010957-005
 Matrix: SOIL
 Received Date: 10/21/2020 8:10:00 AM

Analyses	Result	RL	Qual Units	DF	Date Analyzed	Batch
EPA METHOD 300.0: ANIONS					Analyst:	CAS
Chloride	60	60	mg/Kg	20	10/24/2020 4:01:12 AM	56009
EPA METHOD 8015D MOD: GASOLINE RANGE					Analyst:	DJF
Gasoline Range Organics (GRO)	ND	5.0	mg/Kg	1	10/23/2020 6:06:00 AM	55960
Surr: BFB	93.9	70-130	%Rec	1	10/23/2020 6:06:00 AM	55960
EPA METHOD 8015M/D: DIESEL RANGE ORGA	NICS				Analyst:	mb
Diesel Range Organics (DRO)	ND	9.3	mg/Kg	1	10/22/2020 1:07:14 PM	55965
Motor Oil Range Organics (MRO)	ND	46	mg/Kg	1	10/22/2020 1:07:14 PM	55965
Surr: DNOP	97.6	30.4-154	%Rec	1	10/22/2020 1:07:14 PM	55965
EPA METHOD 8260B: VOLATILES SHORT LIST					Analyst:	DJF
Benzene	ND	0.025	mg/Kg	1	10/23/2020 6:06:00 AM	55960
Toluene	ND	0.050	mg/Kg	1	10/23/2020 6:06:00 AM	55960
Ethylbenzene	ND	0.050	mg/Kg	1	10/23/2020 6:06:00 AM	55960
Xylenes, Total	ND	0.099	mg/Kg	1	10/23/2020 6:06:00 AM	55960
Surr: 1,2-Dichloroethane-d4	103	70-130	%Rec	1	10/23/2020 6:06:00 AM	55960
Surr: 4-Bromofluorobenzene	111	70-130	%Rec	1	10/23/2020 6:06:00 AM	55960
Surr: Dibromofluoromethane	108	70-130	%Rec	1	10/23/2020 6:06:00 AM	55960
Surr: Toluene-d8	104	70-130	%Rec	1	10/23/2020 6:06:00 AM	55960

Refer to the QC Summary report and sample login checklist for flagged QC data and preservation information.

Qualifiers:

- Value exceeds Maximum Contaminant Level.
- D Sample Diluted Due to Matrix
- H Holding times for preparation or analysis exceeded
- ND Not Detected at the Reporting Limit
- PQL Practical Quanitative Limit
- S % Recovery outside of range due to dilution or matrix

- B Analyte detected in the associated Method Blank
- E Value above quantitation range
- J Analyte detected below quantitation limits
- P Sample pH Not In Range
- RL Reporting Limit

Page 5 of 36

Date Reported: 10/28/2020

Hall Environmental Analysis Laboratory, Inc.

CLIENT: LTE Client Sample ID: BH03 @ 12.5-15

 Project:
 Chaco 2308
 Collection Date: 10/19/2020 1:15:00 PM

 Lab ID:
 2010957-006
 Matrix: SOIL
 Received Date: 10/21/2020 8:10:00 AM

Analyses	Result	RL	Qual Units	DF	Date Analyzed	Batch
EPA METHOD 300.0: ANIONS					Analyst:	CAS
Chloride	ND	59	mg/Kg	20	10/24/2020 4:13:36 AM	56009
EPA METHOD 8015D MOD: GASOLINE RANGE					Analyst:	DJF
Gasoline Range Organics (GRO)	ND	4.7	mg/Kg	1	10/23/2020 6:35:33 AM	55960
Surr: BFB	93.4	70-130	%Rec	1	10/23/2020 6:35:33 AM	55960
EPA METHOD 8015M/D: DIESEL RANGE ORGA	NICS				Analyst	mb
Diesel Range Organics (DRO)	ND	0.095	mg/Kg	1	10/22/2020 1:31:20 PM	55965
Motor Oil Range Organics (MRO)	ND	0.47	mg/Kg	1	10/22/2020 1:31:20 PM	55965
Surr: DNOP	103	30.4-154	%Rec	1	10/22/2020 1:31:20 PM	55965
EPA METHOD 8260B: VOLATILES SHORT LIST					Analyst	DJF
Benzene	ND	0.024	mg/Kg	1	10/23/2020 6:35:33 AM	55960
Toluene	ND	0.047	mg/Kg	1	10/23/2020 6:35:33 AM	55960
Ethylbenzene	ND	0.047	mg/Kg	1	10/23/2020 6:35:33 AM	55960
Xylenes, Total	ND	0.094	mg/Kg	1	10/23/2020 6:35:33 AM	55960
Surr: 1,2-Dichloroethane-d4	102	70-130	%Rec	1	10/23/2020 6:35:33 AM	55960
Surr: 4-Bromofluorobenzene	109	70-130	%Rec	1	10/23/2020 6:35:33 AM	55960
Surr: Dibromofluoromethane	108	70-130	%Rec	1	10/23/2020 6:35:33 AM	55960
Surr: Toluene-d8	105	70-130	%Rec	1	10/23/2020 6:35:33 AM	55960

Refer to the QC Summary report and sample login checklist for flagged QC data and preservation information.

Qualifiers:

- Value exceeds Maximum Contaminant Level.
- D Sample Diluted Due to Matrix
- H Holding times for preparation or analysis exceeded
- ND Not Detected at the Reporting Limit
- PQL Practical Quanitative Limit
- S % Recovery outside of range due to dilution or matrix

- B Analyte detected in the associated Method Blank
- E Value above quantitation range
- J Analyte detected below quantitation limits
- P Sample pH Not In Range
- RL Reporting Limit

Page 6 of 36

Date Reported: 10/28/2020

Hall Environmental Analysis Laboratory, Inc.

CLIENT: LTE Client Sample ID: BH04 @ 7.5-10'

 Project:
 Chaco 2308
 Collection Date: 10/19/2020 1:40:00 PM

 Lab ID:
 2010957-007
 Matrix: SOIL
 Received Date: 10/21/2020 8:10:00 AM

Analyses	Result	RL	Qual Units	DF	Date Analyzed	Batch
EPA METHOD 300.0: ANIONS					Analyst	CAS
Chloride	64	60	mg/Kg	20	10/27/2020 11:53:40 AM	M 56055
EPA METHOD 8015D MOD: GASOLINE RANGE					Analyst	DJF
Gasoline Range Organics (GRO)	ND	4.9	mg/Kg	1	10/23/2020 7:05:14 AM	55960
Surr: BFB	89.7	70-130	%Rec	1	10/23/2020 7:05:14 AM	55960
EPA METHOD 8015M/D: DIESEL RANGE ORGA	NICS				Analyst	mb
Diesel Range Organics (DRO)	ND	9.3	mg/Kg	1	10/22/2020 1:55:26 PM	55965
Motor Oil Range Organics (MRO)	ND	46	mg/Kg	1	10/22/2020 1:55:26 PM	55965
Surr: DNOP	112	30.4-154	%Rec	1	10/22/2020 1:55:26 PM	55965
EPA METHOD 8260B: VOLATILES SHORT LIST					Analyst	DJF
Benzene	ND	0.024	mg/Kg	1	10/23/2020 7:05:14 AM	55960
Toluene	ND	0.049	mg/Kg	1	10/23/2020 7:05:14 AM	55960
Ethylbenzene	ND	0.049	mg/Kg	1	10/23/2020 7:05:14 AM	55960
Xylenes, Total	ND	0.097	mg/Kg	1	10/23/2020 7:05:14 AM	55960
Surr: 1,2-Dichloroethane-d4	104	70-130	%Rec	1	10/23/2020 7:05:14 AM	55960
Surr: 4-Bromofluorobenzene	107	70-130	%Rec	1	10/23/2020 7:05:14 AM	55960
Surr: Dibromofluoromethane	111	70-130	%Rec	1	10/23/2020 7:05:14 AM	55960
Surr: Toluene-d8	101	70-130	%Rec	1	10/23/2020 7:05:14 AM	55960

Refer to the QC Summary report and sample login checklist for flagged QC data and preservation information.

Qualifiers:

- Value exceeds Maximum Contaminant Level.
- D Sample Diluted Due to Matrix
- H Holding times for preparation or analysis exceeded
- ND Not Detected at the Reporting Limit
- PQL Practical Quanitative Limit
 - 8 % Recovery outside of range due to dilution or matrix

- B Analyte detected in the associated Method Blank
- E Value above quantitation range
- J Analyte detected below quantitation limits
- P Sample pH Not In Range
- RL Reporting Limit

Page 7 of 36

Date Reported: 10/28/2020

Hall Environmental Analysis Laboratory, Inc.

CLIENT: LTE Client Sample ID: BH04 @ 12.5-15

 Project:
 Chaco 2308
 Collection Date: 10/19/2020 1:50:00 PM

 Lab ID:
 2010957-008
 Matrix: SOIL
 Received Date: 10/21/2020 8:10:00 AM

Analyses	Result	RL	Qual Units	DF	Date Analyzed	Batch
EPA METHOD 300.0: ANIONS					Analyst:	CAS
Chloride	ND	60	mg/Kg	20	10/27/2020 12:30:54 PM	1 56055
EPA METHOD 8015D MOD: GASOLINE RANGE					Analyst:	DJF
Gasoline Range Organics (GRO)	ND	4.9	mg/Kg	1	10/23/2020 7:34:53 AM	55960
Surr: BFB	92.2	70-130	%Rec	1	10/23/2020 7:34:53 AM	55960
EPA METHOD 8015M/D: DIESEL RANGE ORGA	ANICS				Analyst:	mb
Diesel Range Organics (DRO)	ND	9.8	mg/Kg	1	10/22/2020 2:19:42 PM	55965
Motor Oil Range Organics (MRO)	ND	49	mg/Kg	1	10/22/2020 2:19:42 PM	55965
Surr: DNOP	95.9	30.4-154	%Rec	1	10/22/2020 2:19:42 PM	55965
EPA METHOD 8260B: VOLATILES SHORT LIST	Г				Analyst:	DJF
Benzene	ND	0.025	mg/Kg	1	10/23/2020 7:34:53 AM	55960
Toluene	ND	0.049	mg/Kg	1	10/23/2020 7:34:53 AM	55960
Ethylbenzene	ND	0.049	mg/Kg	1	10/23/2020 7:34:53 AM	55960
Xylenes, Total	ND	0.098	mg/Kg	1	10/23/2020 7:34:53 AM	55960
Surr: 1,2-Dichloroethane-d4	99.5	70-130	%Rec	1	10/23/2020 7:34:53 AM	55960
Surr: 4-Bromofluorobenzene	111	70-130	%Rec	1	10/23/2020 7:34:53 AM	55960
Surr: Dibromofluoromethane	106	70-130	%Rec	1	10/23/2020 7:34:53 AM	55960
Surr: Toluene-d8	102	70-130	%Rec	1	10/23/2020 7:34:53 AM	55960

Refer to the QC Summary report and sample login checklist for flagged QC data and preservation information.

Qualifiers:

- Value exceeds Maximum Contaminant Level.
- D Sample Diluted Due to Matrix
- H Holding times for preparation or analysis exceeded
- ND Not Detected at the Reporting Limit
- PQL Practical Quanitative Limit
 - 8 % Recovery outside of range due to dilution or matrix

- B Analyte detected in the associated Method Blank
- E Value above quantitation range
- J Analyte detected below quantitation limits
- P Sample pH Not In Range
- RL Reporting Limit

Page 8 of 36

Date Reported: 10/28/2020

Hall Environmental Analysis Laboratory, Inc.

CLIENT: LTE Client Sample ID: BH05 @ 2.5-5'

 Project:
 Chaco 2308
 Collection Date: 10/19/2020 2:20:00 PM

 Lab ID:
 2010957-009
 Matrix: SOIL
 Received Date: 10/21/2020 8:10:00 AM

Analyses	Result	RL	Qual Units	DF	Date Analyzed	Batch
EPA METHOD 300.0: ANIONS					Analyst:	CAS
Chloride	ND	60	mg/Kg	20	10/27/2020 2:22:36 PM	56055
EPA METHOD 8015D MOD: GASOLINE RANGE					Analyst:	DJF
Gasoline Range Organics (GRO)	ND	4.9	mg/Kg	1	10/23/2020 8:04:30 AM	55960
Surr: BFB	94.3	70-130	%Rec	1	10/23/2020 8:04:30 AM	55960
EPA METHOD 8015M/D: DIESEL RANGE ORGA	NICS				Analyst:	mb
Diesel Range Organics (DRO)	ND	9.0	mg/Kg	1	10/22/2020 2:43:48 PM	55965
Motor Oil Range Organics (MRO)	ND	45	mg/Kg	1	10/22/2020 2:43:48 PM	55965
Surr: DNOP	99.1	30.4-154	%Rec	1	10/22/2020 2:43:48 PM	55965
EPA METHOD 8260B: VOLATILES SHORT LIST					Analyst:	DJF
Benzene	ND	0.025	mg/Kg	1	10/23/2020 8:04:30 AM	55960
Toluene	ND	0.049	mg/Kg	1	10/23/2020 8:04:30 AM	55960
Ethylbenzene	ND	0.049	mg/Kg	1	10/23/2020 8:04:30 AM	55960
Xylenes, Total	ND	0.099	mg/Kg	1	10/23/2020 8:04:30 AM	55960
Surr: 1,2-Dichloroethane-d4	104	70-130	%Rec	1	10/23/2020 8:04:30 AM	55960
Surr: 4-Bromofluorobenzene	111	70-130	%Rec	1	10/23/2020 8:04:30 AM	55960
Surr: Dibromofluoromethane	109	70-130	%Rec	1	10/23/2020 8:04:30 AM	55960
Surr: Toluene-d8	102	70-130	%Rec	1	10/23/2020 8:04:30 AM	55960

Refer to the QC Summary report and sample login checklist for flagged QC data and preservation information.

Qualifiers:

- Value exceeds Maximum Contaminant Level.
- D Sample Diluted Due to Matrix
- H Holding times for preparation or analysis exceeded
- ND Not Detected at the Reporting Limit
- PQL Practical Quanitative Limit
- S % Recovery outside of range due to dilution or matrix

- B Analyte detected in the associated Method Blank
 - E Value above quantitation range
- J Analyte detected below quantitation limits
- P Sample pH Not In Range
- RL Reporting Limit

Page 9 of 36

Date Reported: 10/28/2020

Hall Environmental Analysis Laboratory, Inc.

CLIENT: LTE Client Sample ID: BH05 @ 12.5-15

 Project:
 Chaco 2308
 Collection Date: 10/19/2020 2:26:00 PM

 Lab ID:
 2010957-010
 Matrix: SOIL
 Received Date: 10/21/2020 8:10:00 AM

Analyses	Result	RL	Qual Units	DF	Date Analyzed	Batch
EPA METHOD 300.0: ANIONS					Analyst:	CAS
Chloride	ND	59	mg/Kg	20	10/27/2020 2:35:00 PM	56055
EPA METHOD 8015M/D: DIESEL RANGE ORG	SANICS				Analyst:	BRM
Diesel Range Organics (DRO)	ND	9.8	mg/Kg	1	10/23/2020 3:19:33 PM	55973
Motor Oil Range Organics (MRO)	ND	49	mg/Kg	1	10/23/2020 3:19:33 PM	55973
Surr: DNOP	84.9	30.4-154	%Rec	1	10/23/2020 3:19:33 PM	55973
EPA METHOD 8015D: GASOLINE RANGE					Analyst:	RAA
Gasoline Range Organics (GRO)	ND	4.8	mg/Kg	1	10/23/2020 2:25:31 PM	55969
Surr: BFB	98.8	75.3-105	%Rec	1	10/23/2020 2:25:31 PM	55969
EPA METHOD 8021B: VOLATILES					Analyst:	RAA
Benzene	ND	0.024	mg/Kg	1	10/23/2020 2:25:31 PM	55969
Toluene	ND	0.048	mg/Kg	1	10/23/2020 2:25:31 PM	55969
Ethylbenzene	ND	0.048	mg/Kg	1	10/23/2020 2:25:31 PM	55969
Xylenes, Total	ND	0.097	mg/Kg	1	10/23/2020 2:25:31 PM	55969
Surr: 4-Bromofluorobenzene	104	80-120	%Rec	1	10/23/2020 2:25:31 PM	55969

Refer to the QC Summary report and sample login checklist for flagged QC data and preservation information.

Qualifiers:

- Value exceeds Maximum Contaminant Level.
- D Sample Diluted Due to Matrix
- H Holding times for preparation or analysis exceeded
- ND Not Detected at the Reporting Limit
- PQL Practical Quanitative Limit
- S % Recovery outside of range due to dilution or matrix

- B Analyte detected in the associated Method Blank
 - E Value above quantitation range
- J Analyte detected below quantitation limits
- P Sample pH Not In Range
- RL Reporting Limit

Page 10 of 36

Date Reported: 10/28/2020

Hall Environmental Analysis Laboratory, Inc.

CLIENT: LTE Client Sample ID: BH06 @ 2.5-5'

 Project:
 Chaco 2308
 Collection Date: 10/19/2020 3:00:00 PM

 Lab ID:
 2010957-011
 Matrix: SOIL
 Received Date: 10/21/2020 8:10:00 AM

Analyses	Result	RL	Qual Units	DF	Date Analyzed	Batch
EPA METHOD 300.0: ANIONS					Analyst:	CAS
Chloride	ND	60	mg/Kg	20	10/27/2020 2:47:25 PM	56055
EPA METHOD 8015M/D: DIESEL RANGE ORG	SANICS				Analyst:	BRM
Diesel Range Organics (DRO)	ND	9.7	mg/Kg	1	10/23/2020 3:49:05 PM	55973
Motor Oil Range Organics (MRO)	ND	48	mg/Kg	1	10/23/2020 3:49:05 PM	55973
Surr: DNOP	74.2	30.4-154	%Rec	1	10/23/2020 3:49:05 PM	55973
EPA METHOD 8015D: GASOLINE RANGE					Analyst:	RAA
Gasoline Range Organics (GRO)	ND	4.8	mg/Kg	1	10/23/2020 3:35:49 PM	55969
Surr: BFB	95.3	75.3-105	%Rec	1	10/23/2020 3:35:49 PM	55969
EPA METHOD 8021B: VOLATILES					Analyst:	RAA
Benzene	ND	0.024	mg/Kg	1	10/23/2020 3:35:49 PM	55969
Toluene	ND	0.048	mg/Kg	1	10/23/2020 3:35:49 PM	55969
Ethylbenzene	ND	0.048	mg/Kg	1	10/23/2020 3:35:49 PM	55969
Xylenes, Total	ND	0.097	mg/Kg	1	10/23/2020 3:35:49 PM	55969
Surr: 4-Bromofluorobenzene	101	80-120	%Rec	1	10/23/2020 3:35:49 PM	55969

Refer to the QC Summary report and sample login checklist for flagged QC data and preservation information.

Qualifiers:

- Value exceeds Maximum Contaminant Level.
- D Sample Diluted Due to Matrix
- H Holding times for preparation or analysis exceeded
- ND Not Detected at the Reporting Limit
- PQL Practical Quanitative Limit
- S % Recovery outside of range due to dilution or matrix

- B Analyte detected in the associated Method Blank
- E Value above quantitation range
- J Analyte detected below quantitation limits
- P Sample pH Not In Range
- RL Reporting Limit

Page 11 of 36

Date Reported: 10/28/2020

Hall Environmental Analysis Laboratory, Inc.

CLIENT: LTE Client Sample ID: BH06 @ 12.5-15

 Project:
 Chaco 2308
 Collection Date: 10/19/2020 3:10:00 PM

 Lab ID:
 2010957-012
 Matrix: SOIL
 Received Date: 10/21/2020 8:10:00 AM

Analyses	Result	RL	Qual Units	DF	Date Analyzed	Batch
EPA METHOD 300.0: ANIONS					Analyst:	CAS
Chloride	ND	60	mg/Kg	20	10/27/2020 2:59:50 PM	56055
EPA METHOD 8015M/D: DIESEL RANGE ORG	GANICS				Analyst:	BRM
Diesel Range Organics (DRO)	ND	9.6	mg/Kg	1	10/23/2020 3:58:53 PM	55973
Motor Oil Range Organics (MRO)	ND	48	mg/Kg	1	10/23/2020 3:58:53 PM	55973
Surr: DNOP	77.2	30.4-154	%Rec	1	10/23/2020 3:58:53 PM	55973
EPA METHOD 8015D: GASOLINE RANGE					Analyst:	RAA
Gasoline Range Organics (GRO)	ND	5.0	mg/Kg	1	10/23/2020 4:47:42 PM	55969
Surr: BFB	98.3	75.3-105	%Rec	1	10/23/2020 4:47:42 PM	55969
EPA METHOD 8021B: VOLATILES					Analyst:	RAA
Benzene	ND	0.025	mg/Kg	1	10/23/2020 4:47:42 PM	55969
Toluene	ND	0.050	mg/Kg	1	10/23/2020 4:47:42 PM	55969
Ethylbenzene	ND	0.050	mg/Kg	1	10/23/2020 4:47:42 PM	55969
Xylenes, Total	ND	0.099	mg/Kg	1	10/23/2020 4:47:42 PM	55969
Surr: 4-Bromofluorobenzene	105	80-120	%Rec	1	10/23/2020 4:47:42 PM	55969

Refer to the QC Summary report and sample login checklist for flagged QC data and preservation information.

Qualifiers:

- Value exceeds Maximum Contaminant Level.
- D Sample Diluted Due to Matrix
- H Holding times for preparation or analysis exceeded
- ND Not Detected at the Reporting Limit
- PQL Practical Quanitative Limit
- S % Recovery outside of range due to dilution or matrix

- B Analyte detected in the associated Method Blank
- E Value above quantitation range
- J Analyte detected below quantitation limits
- P Sample pH Not In Range
- RL Reporting Limit

Page 12 of 36

Date Reported: 10/28/2020

Hall Environmental Analysis Laboratory, Inc.

CLIENT: LTE Client Sample ID: BH07 @ 2.5-5'

 Project:
 Chaco 2308
 Collection Date: 10/20/2020 9:40:00 AM

 Lab ID:
 2010957-013
 Matrix: SOIL
 Received Date: 10/21/2020 8:10:00 AM

Analyses	Result	RL	Qual Units	DF	Date Analyzed	Batch
EPA METHOD 300.0: ANIONS					Analyst:	CAS
Chloride	730	60	mg/Kg	20	10/27/2020 3:12:14 PM	56055
EPA METHOD 8015M/D: DIESEL RANGE ORGANICS Analy					Analyst:	BRM
Diesel Range Organics (DRO)	ND	9.8	mg/Kg	1	10/23/2020 4:08:38 PM	55973
Motor Oil Range Organics (MRO)	ND	49	mg/Kg	1	10/23/2020 4:08:38 PM	55973
Surr: DNOP	102	30.4-154	%Rec	1	10/23/2020 4:08:38 PM	55973
EPA METHOD 8015D: GASOLINE RANGE					Analyst:	RAA
Gasoline Range Organics (GRO)	ND	4.9	mg/Kg	1	10/23/2020 5:11:27 PM	55969
Surr: BFB	94.9	75.3-105	%Rec	1	10/23/2020 5:11:27 PM	55969
EPA METHOD 8021B: VOLATILES					Analyst:	RAA
Benzene	ND	0.024	mg/Kg	1	10/23/2020 5:11:27 PM	55969
Toluene	ND	0.049	mg/Kg	1	10/23/2020 5:11:27 PM	55969
Ethylbenzene	ND	0.049	mg/Kg	1	10/23/2020 5:11:27 PM	55969
Xylenes, Total	ND	0.098	mg/Kg	1	10/23/2020 5:11:27 PM	55969
Surr: 4-Bromofluorobenzene	102	80-120	%Rec	1	10/23/2020 5:11:27 PM	55969

Refer to the QC Summary report and sample login checklist for flagged QC data and preservation information.

Qualifiers:

- Value exceeds Maximum Contaminant Level.
- D Sample Diluted Due to Matrix
- H Holding times for preparation or analysis exceeded
- ND Not Detected at the Reporting Limit
- PQL Practical Quanitative Limit
- S % Recovery outside of range due to dilution or matrix

- B Analyte detected in the associated Method Blank
- E Value above quantitation range
- J Analyte detected below quantitation limits
- P Sample pH Not In Range
- RL Reporting Limit

Page 13 of 36

Date Reported: 10/28/2020

Hall Environmental Analysis Laboratory, Inc.

CLIENT: LTE Client Sample ID: BH07 @ 12.5-15'

 Project:
 Chaco 2308
 Collection Date: 10/20/2020 10:00:00 AM

 Lab ID:
 2010957-014
 Matrix: SOIL
 Received Date: 10/21/2020 8:10:00 AM

Analyses	Result	RL	Qual Units	DF	Date Analyzed	Batch
EPA METHOD 300.0: ANIONS					Analyst:	CAS
Chloride	400	60	mg/Kg	20	10/27/2020 3:24:39 PM	56055
EPA METHOD 8015M/D: DIESEL RANGE ORGANICS Anal					Analyst:	BRM
Diesel Range Organics (DRO)	ND	9.6	mg/Kg	1	10/23/2020 4:18:22 PM	55973
Motor Oil Range Organics (MRO)	ND	48	mg/Kg	1	10/23/2020 4:18:22 PM	55973
Surr: DNOP	96.4	30.4-154	%Rec	1	10/23/2020 4:18:22 PM	55973
EPA METHOD 8015D: GASOLINE RANGE					Analyst:	RAA
Gasoline Range Organics (GRO)	ND	4.7	mg/Kg	1	10/23/2020 5:34:45 PM	55969
Surr: BFB	94.4	75.3-105	%Rec	1	10/23/2020 5:34:45 PM	55969
EPA METHOD 8021B: VOLATILES					Analyst:	RAA
Benzene	ND	0.024	mg/Kg	1	10/23/2020 5:34:45 PM	55969
Toluene	ND	0.047	mg/Kg	1	10/23/2020 5:34:45 PM	55969
Ethylbenzene	ND	0.047	mg/Kg	1	10/23/2020 5:34:45 PM	55969
Xylenes, Total	ND	0.094	mg/Kg	1	10/23/2020 5:34:45 PM	55969
Surr: 4-Bromofluorobenzene	99.8	80-120	%Rec	1	10/23/2020 5:34:45 PM	55969

Refer to the QC Summary report and sample login checklist for flagged QC data and preservation information.

Qualifiers:

- Value exceeds Maximum Contaminant Level.
- D Sample Diluted Due to Matrix
- H Holding times for preparation or analysis exceeded
- ND Not Detected at the Reporting Limit
- PQL Practical Quanitative Limit
- S % Recovery outside of range due to dilution or matrix

- B Analyte detected in the associated Method Blank
- E Value above quantitation range
- J Analyte detected below quantitation limits
- P Sample pH Not In Range
- RL Reporting Limit

Page 14 of 36

Date Reported: 10/28/2020

Hall Environmental Analysis Laboratory, Inc.

CLIENT: LTE Client Sample ID: BH08 @ 0-2.5'

 Project:
 Chaco 2308
 Collection Date: 10/20/2020 10:10:00 AM

 Lab ID:
 2010957-015
 Matrix: SOIL
 Received Date: 10/21/2020 8:10:00 AM

Analyses	Result	RL	Qual Units	DF	Date Analyzed	Batch
EPA METHOD 300.0: ANIONS					Analyst:	CAS
Chloride	ND	60	mg/Kg	20	10/27/2020 3:37:04 PM	56055
EPA METHOD 8015M/D: DIESEL RANGE ORG	SANICS				Analyst	BRM
Diesel Range Organics (DRO)	ND	10	mg/Kg	1	10/23/2020 4:28:10 PM	55973
Motor Oil Range Organics (MRO)	ND	50	mg/Kg	1	10/23/2020 4:28:10 PM	55973
Surr: DNOP	90.7	30.4-154	%Rec	1	10/23/2020 4:28:10 PM	55973
EPA METHOD 8015D: GASOLINE RANGE					Analyst	RAA
Gasoline Range Organics (GRO)	ND	4.7	mg/Kg	1	10/23/2020 5:58:08 PM	55969
Surr: BFB	96.7	75.3-105	%Rec	1	10/23/2020 5:58:08 PM	55969
EPA METHOD 8021B: VOLATILES					Analyst:	RAA
Benzene	ND	0.024	mg/Kg	1	10/23/2020 5:58:08 PM	55969
Toluene	ND	0.047	mg/Kg	1	10/23/2020 5:58:08 PM	55969
Ethylbenzene	ND	0.047	mg/Kg	1	10/23/2020 5:58:08 PM	55969
Xylenes, Total	ND	0.094	mg/Kg	1	10/23/2020 5:58:08 PM	55969
Surr: 4-Bromofluorobenzene	103	80-120	%Rec	1	10/23/2020 5:58:08 PM	55969

Refer to the QC Summary report and sample login checklist for flagged QC data and preservation information.

Qualifiers:

- Value exceeds Maximum Contaminant Level.
- D Sample Diluted Due to Matrix
- H Holding times for preparation or analysis exceeded
- ND Not Detected at the Reporting Limit
- PQL Practical Quanitative Limit
- S % Recovery outside of range due to dilution or matrix

- B Analyte detected in the associated Method Blank
- E Value above quantitation range
- J Analyte detected below quantitation limits
- P Sample pH Not In Range
- RL Reporting Limit

Page 15 of 36

Date Reported: 10/28/2020

Hall Environmental Analysis Laboratory, Inc.

CLIENT: LTE Client Sample ID: BH08 @ 12.5-15'

 Project:
 Chaco 2308
 Collection Date: 10/20/2020 10:20:00 AM

 Lab ID:
 2010957-016
 Matrix: SOIL
 Received Date: 10/21/2020 8:10:00 AM

Analyses	Result	RL	Qual Units	DF	Date Analyzed	Batch
EPA METHOD 300.0: ANIONS					Analyst:	CAS
Chloride	290	60	mg/Kg	20	10/27/2020 3:49:28 PM	56055
EPA METHOD 8015M/D: DIESEL RANGE ORG	SANICS				Analyst	BRM
Diesel Range Organics (DRO)	ND	9.4	mg/Kg	1	10/23/2020 4:37:54 PM	55973
Motor Oil Range Organics (MRO)	ND	47	mg/Kg	1	10/23/2020 4:37:54 PM	55973
Surr: DNOP	87.8	30.4-154	%Rec	1	10/23/2020 4:37:54 PM	55973
EPA METHOD 8015D: GASOLINE RANGE					Analyst	RAA
Gasoline Range Organics (GRO)	ND	4.9	mg/Kg	1	10/23/2020 6:21:32 PM	55969
Surr: BFB	97.4	75.3-105	%Rec	1	10/23/2020 6:21:32 PM	55969
EPA METHOD 8021B: VOLATILES					Analyst:	RAA
Benzene	ND	0.025	mg/Kg	1	10/23/2020 6:21:32 PM	55969
Toluene	ND	0.049	mg/Kg	1	10/23/2020 6:21:32 PM	55969
Ethylbenzene	ND	0.049	mg/Kg	1	10/23/2020 6:21:32 PM	55969
Xylenes, Total	ND	0.099	mg/Kg	1	10/23/2020 6:21:32 PM	55969
Surr: 4-Bromofluorobenzene	103	80-120	%Rec	1	10/23/2020 6:21:32 PM	55969

Refer to the QC Summary report and sample login checklist for flagged QC data and preservation information.

Qualifiers:

- Value exceeds Maximum Contaminant Level.
- D Sample Diluted Due to Matrix
- H Holding times for preparation or analysis exceeded
- ND Not Detected at the Reporting Limit
- PQL Practical Quanitative Limit
- S % Recovery outside of range due to dilution or matrix

- B Analyte detected in the associated Method Blank
- E Value above quantitation range
- J Analyte detected below quantitation limits
- P Sample pH Not In Range
- RL Reporting Limit

Page 16 of 36

Date Reported: 10/28/2020

Hall Environmental Analysis Laboratory, Inc.

CLIENT: LTE Client Sample ID: BH09 @ 0-2.5'

 Project:
 Chaco 2308
 Collection Date: 10/20/2020 10:50:00 AM

 Lab ID:
 2010957-017
 Matrix: SOIL
 Received Date: 10/21/2020 8:10:00 AM

Analyses	Result	RL	Qual Units	DF	Date Analyzed	Batch
EPA METHOD 300.0: ANIONS					Analyst	CAS
Chloride	ND	59	mg/Kg	20	10/27/2020 4:26:42 PM	56055
EPA METHOD 8015M/D: DIESEL RANGE ORG	SANICS				Analyst	BRM
Diesel Range Organics (DRO)	ND	9.9	mg/Kg	1	10/23/2020 4:47:39 PM	55973
Motor Oil Range Organics (MRO)	ND	49	mg/Kg	1	10/23/2020 4:47:39 PM	55973
Surr: DNOP	93.2	30.4-154	%Rec	1	10/23/2020 4:47:39 PM	55973
EPA METHOD 8015D: GASOLINE RANGE					Analyst	RAA
Gasoline Range Organics (GRO)	ND	5.0	mg/Kg	1	10/23/2020 6:44:54 PM	55969
Surr: BFB	97.0	75.3-105	%Rec	1	10/23/2020 6:44:54 PM	55969
EPA METHOD 8021B: VOLATILES					Analyst	RAA
Benzene	ND	0.025	mg/Kg	1	10/23/2020 6:44:54 PM	55969
Toluene	ND	0.050	mg/Kg	1	10/23/2020 6:44:54 PM	55969
Ethylbenzene	ND	0.050	mg/Kg	1	10/23/2020 6:44:54 PM	55969
Xylenes, Total	ND	0.099	mg/Kg	1	10/23/2020 6:44:54 PM	55969
Surr: 4-Bromofluorobenzene	103	80-120	%Rec	1	10/23/2020 6:44:54 PM	55969

Refer to the QC Summary report and sample login checklist for flagged QC data and preservation information.

Qualifiers:

- Value exceeds Maximum Contaminant Level.
- D Sample Diluted Due to Matrix
- H Holding times for preparation or analysis exceeded
- ND Not Detected at the Reporting Limit
- PQL Practical Quanitative Limit
- S % Recovery outside of range due to dilution or matrix

- B Analyte detected in the associated Method Blank
- E Value above quantitation range
- J Analyte detected below quantitation limits
- P Sample pH Not In Range
- RL Reporting Limit

Page 17 of 36

Date Reported: 10/28/2020

Hall Environmental Analysis Laboratory, Inc.

CLIENT: LTE Client Sample ID: BH09 @ 12.5-15'

 Project:
 Chaco 2308
 Collection Date: 10/20/2020 11:00:00 AM

 Lab ID:
 2010957-018
 Matrix: SOIL
 Received Date: 10/21/2020 8:10:00 AM

Analyses	Result	RL	Qual Units	DF	Date Analyzed	Batch
EPA METHOD 300.0: ANIONS					Analyst:	CAS
Chloride	ND	60	mg/Kg	20	10/27/2020 4:39:06 PM	56055
EPA METHOD 8015M/D: DIESEL RANGE ORG	SANICS				Analyst	BRM
Diesel Range Organics (DRO)	ND	9.4	mg/Kg	1	10/23/2020 4:57:22 PM	55973
Motor Oil Range Organics (MRO)	ND	47	mg/Kg	1	10/23/2020 4:57:22 PM	55973
Surr: DNOP	87.9	30.4-154	%Rec	1	10/23/2020 4:57:22 PM	55973
EPA METHOD 8015D: GASOLINE RANGE					Analyst	RAA
Gasoline Range Organics (GRO)	ND	4.9	mg/Kg	1	10/23/2020 7:08:17 PM	55969
Surr: BFB	96.4	75.3-105	%Rec	1	10/23/2020 7:08:17 PM	55969
EPA METHOD 8021B: VOLATILES					Analyst:	RAA
Benzene	ND	0.025	mg/Kg	1	10/23/2020 7:08:17 PM	55969
Toluene	ND	0.049	mg/Kg	1	10/23/2020 7:08:17 PM	55969
Ethylbenzene	ND	0.049	mg/Kg	1	10/23/2020 7:08:17 PM	55969
Xylenes, Total	ND	0.099	mg/Kg	1	10/23/2020 7:08:17 PM	55969
Surr: 4-Bromofluorobenzene	103	80-120	%Rec	1	10/23/2020 7:08:17 PM	55969

Refer to the QC Summary report and sample login checklist for flagged QC data and preservation information.

Qualifiers:

- Value exceeds Maximum Contaminant Level.
- D Sample Diluted Due to Matrix
- H Holding times for preparation or analysis exceeded
- ND Not Detected at the Reporting Limit
- PQL Practical Quanitative Limit
- S % Recovery outside of range due to dilution or matrix

- B Analyte detected in the associated Method Blank
- E Value above quantitation range
- J Analyte detected below quantitation limits
- P Sample pH Not In Range
- RL Reporting Limit

Page 18 of 36

Date Reported: 10/28/2020

Hall Environmental Analysis Laboratory, Inc.

CLIENT: LTE Client Sample ID: BH10 @ 0-2.5'

 Project:
 Chaco 2308
 Collection Date: 10/20/2020 11:30:00 AM

 Lab ID:
 2010957-019
 Matrix: SOIL
 Received Date: 10/21/2020 8:10:00 AM

Analyses	Result	RL	Qual Units	DF	Date Analyzed	Batch
EPA METHOD 300.0: ANIONS					Analyst:	CAS
Chloride	410	60	mg/Kg	20	10/27/2020 4:51:30 PM	56055
EPA METHOD 8015M/D: DIESEL RANGE ORG	SANICS				Analyst:	BRM
Diesel Range Organics (DRO)	ND	9.8	mg/Kg	1	10/23/2020 5:07:03 PM	55973
Motor Oil Range Organics (MRO)	ND	49	mg/Kg	1	10/23/2020 5:07:03 PM	55973
Surr: DNOP	87.0	30.4-154	%Rec	1	10/23/2020 5:07:03 PM	55973
EPA METHOD 8015D: GASOLINE RANGE					Analyst:	RAA
Gasoline Range Organics (GRO)	ND	4.7	mg/Kg	1	10/23/2020 7:31:41 PM	55969
Surr: BFB	95.0	75.3-105	%Rec	1	10/23/2020 7:31:41 PM	55969
EPA METHOD 8021B: VOLATILES					Analyst:	RAA
Benzene	ND	0.023	mg/Kg	1	10/23/2020 7:31:41 PM	55969
Toluene	ND	0.047	mg/Kg	1	10/23/2020 7:31:41 PM	55969
Ethylbenzene	ND	0.047	mg/Kg	1	10/23/2020 7:31:41 PM	55969
Xylenes, Total	ND	0.093	mg/Kg	1	10/23/2020 7:31:41 PM	55969
Surr: 4-Bromofluorobenzene	100	80-120	%Rec	1	10/23/2020 7:31:41 PM	55969

Refer to the QC Summary report and sample login checklist for flagged QC data and preservation information.

Qualifiers:

- Value exceeds Maximum Contaminant Level.
- D Sample Diluted Due to Matrix
- H Holding times for preparation or analysis exceeded
- ND Not Detected at the Reporting Limit
- PQL Practical Quanitative Limit
- S % Recovery outside of range due to dilution or matrix

- B Analyte detected in the associated Method Blank
- E Value above quantitation range
- J Analyte detected below quantitation limits
- P Sample pH Not In Range
- RL Reporting Limit

Page 19 of 36

Date Reported: 10/28/2020

Hall Environmental Analysis Laboratory, Inc.

CLIENT: LTE Client Sample ID: BH10 @ 12.5-15'

 Project:
 Chaco 2308
 Collection Date: 10/20/2020 11:45:00 AM

 Lab ID:
 2010957-020
 Matrix: SOIL
 Received Date: 10/21/2020 8:10:00 AM

Analyses	Result	RL	Qual Units	DF	Date Analyzed	Batch
EPA METHOD 300.0: ANIONS					Analyst	CAS
Chloride	84	60	mg/Kg	20	10/27/2020 5:03:55 PM	56055
EPA METHOD 8015M/D: DIESEL RANGE OR	GANICS				Analyst	BRM
Diesel Range Organics (DRO)	ND	9.7	mg/Kg	1	10/23/2020 5:16:46 PM	55973
Motor Oil Range Organics (MRO)	ND	49	mg/Kg	1	10/23/2020 5:16:46 PM	55973
Surr: DNOP	85.4	30.4-154	%Rec	1	10/23/2020 5:16:46 PM	55973
EPA METHOD 8015D: GASOLINE RANGE					Analyst	RAA
Gasoline Range Organics (GRO)	ND	4.7	mg/Kg	1	10/23/2020 8:41:50 PM	55969
Surr: BFB	95.3	75.3-105	%Rec	1	10/23/2020 8:41:50 PM	55969
EPA METHOD 8021B: VOLATILES					Analyst	RAA
Benzene	ND	0.024	mg/Kg	1	10/23/2020 8:41:50 PM	55969
Toluene	ND	0.047	mg/Kg	1	10/23/2020 8:41:50 PM	55969
Ethylbenzene	ND	0.047	mg/Kg	1	10/23/2020 8:41:50 PM	55969
Xylenes, Total	ND	0.094	mg/Kg	1	10/23/2020 8:41:50 PM	55969
Surr: 4-Bromofluorobenzene	102	80-120	%Rec	1	10/23/2020 8:41:50 PM	55969

Refer to the QC Summary report and sample login checklist for flagged QC data and preservation information.

Qualifiers:

- Value exceeds Maximum Contaminant Level.
- D Sample Diluted Due to Matrix
- H Holding times for preparation or analysis exceeded
- ND Not Detected at the Reporting Limit
- PQL Practical Quanitative Limit
- S % Recovery outside of range due to dilution or matrix

- B Analyte detected in the associated Method Blank
- E Value above quantitation range
- J Analyte detected below quantitation limits
- P Sample pH Not In Range
- RL Reporting Limit

Page 20 of 36

Date Reported: 10/28/2020

Hall Environmental Analysis Laboratory, Inc.

CLIENT: LTE Client Sample ID: BH11 @ 0-2.5'

 Project:
 Chaco 2308
 Collection Date: 10/20/2020 12:00:00 PM

 Lab ID:
 2010957-021
 Matrix: SOIL
 Received Date: 10/21/2020 8:10:00 AM

Analyses	Result	RL	Qual	Units	DF	Date Analyzed	Batch
EPA METHOD 300.0: ANIONS						Analyst	CAS
Chloride	440	59		mg/Kg	20	10/27/2020 5:16:20 PM	56055
EPA METHOD 8015M/D: DIESEL RANGE ORG	SANICS					Analyst	BRM
Diesel Range Organics (DRO)	1000	93		mg/Kg	10	10/23/2020 5:26:33 PM	55973
Motor Oil Range Organics (MRO)	970	460		mg/Kg	10	10/23/2020 5:26:33 PM	55973
Surr: DNOP	0	30.4-154	S	%Rec	10	10/23/2020 5:26:33 PM	55973
EPA METHOD 8015D: GASOLINE RANGE						Analyst	RAA
Gasoline Range Organics (GRO)	ND	4.8		mg/Kg	1	10/23/2020 9:05:23 PM	55969
Surr: BFB	101	75.3-105		%Rec	1	10/23/2020 9:05:23 PM	55969
EPA METHOD 8021B: VOLATILES						Analyst	RAA
Benzene	ND	0.024		mg/Kg	1	10/23/2020 9:05:23 PM	55969
Toluene	ND	0.048		mg/Kg	1	10/23/2020 9:05:23 PM	55969
Ethylbenzene	ND	0.048		mg/Kg	1	10/23/2020 9:05:23 PM	55969
Xylenes, Total	ND	0.096		mg/Kg	1	10/23/2020 9:05:23 PM	55969
Surr: 4-Bromofluorobenzene	99.1	80-120		%Rec	1	10/23/2020 9:05:23 PM	55969

Refer to the QC Summary report and sample login checklist for flagged QC data and preservation information.

Qualifiers:

- Value exceeds Maximum Contaminant Level.
- D Sample Diluted Due to Matrix
- H Holding times for preparation or analysis exceeded
- ND Not Detected at the Reporting Limit
- PQL Practical Quanitative Limit
- S % Recovery outside of range due to dilution or matrix

- B Analyte detected in the associated Method Blank
- E Value above quantitation range
- J Analyte detected below quantitation limits
- P Sample pH Not In Range
- RL Reporting Limit

Page 21 of 36

Date Reported: 10/28/2020

Hall Environmental Analysis Laboratory, Inc.

CLIENT: LTE Client Sample ID: BH11 @ 12.5-15'

 Project:
 Chaco 2308
 Collection Date: 10/20/2020 12:15:00 PM

 Lab ID:
 2010957-022
 Matrix: SOIL
 Received Date: 10/21/2020 8:10:00 AM

Analyses	Result	RL	Qual Units	DF	Date Analyzed	Batch
EPA METHOD 300.0: ANIONS					Analyst:	CAS
Chloride	500	60	mg/Kg	20	10/27/2020 5:28:45 PM	56055
EPA METHOD 8015M/D: DIESEL RANGE ORG	SANICS				Analyst	BRM
Diesel Range Organics (DRO)	ND	9.5	mg/Kg	1	10/23/2020 5:36:22 PM	55973
Motor Oil Range Organics (MRO)	ND	48	mg/Kg	1	10/23/2020 5:36:22 PM	55973
Surr: DNOP	78.7	30.4-154	%Rec	1	10/23/2020 5:36:22 PM	55973
EPA METHOD 8015D: GASOLINE RANGE					Analyst	RAA
Gasoline Range Organics (GRO)	ND	4.9	mg/Kg	1	10/23/2020 9:28:57 PM	55969
Surr: BFB	92.9	75.3-105	%Rec	1	10/23/2020 9:28:57 PM	55969
EPA METHOD 8021B: VOLATILES					Analyst:	RAA
Benzene	ND	0.025	mg/Kg	1	10/23/2020 9:28:57 PM	55969
Toluene	ND	0.049	mg/Kg	1	10/23/2020 9:28:57 PM	55969
Ethylbenzene	ND	0.049	mg/Kg	1	10/23/2020 9:28:57 PM	55969
Xylenes, Total	ND	0.098	mg/Kg	1	10/23/2020 9:28:57 PM	55969
Surr: 4-Bromofluorobenzene	100	80-120	%Rec	1	10/23/2020 9:28:57 PM	55969

Refer to the QC Summary report and sample login checklist for flagged QC data and preservation information.

Qualifiers:

- Value exceeds Maximum Contaminant Level.
- D Sample Diluted Due to Matrix
- H Holding times for preparation or analysis exceeded
- ND Not Detected at the Reporting Limit
- PQL Practical Quanitative Limit
- S % Recovery outside of range due to dilution or matrix

- B Analyte detected in the associated Method Blank
- E Value above quantitation range
- J Analyte detected below quantitation limits
- P Sample pH Not In Range
- RL Reporting Limit

Page 22 of 36

Date Reported: 10/28/2020

Hall Environmental Analysis Laboratory, Inc.

CLIENT: LTE Client Sample ID: BH12 @ 0-2.5'

 Project:
 Chaco 2308
 Collection Date: 10/20/2020 1:00:00 PM

 Lab ID:
 2010957-023
 Matrix: SOIL
 Received Date: 10/21/2020 8:10:00 AM

Analyses	Result	RL	Qual Units	DF	Date Analyzed	Batch
EPA METHOD 300.0: ANIONS					Analyst:	CAS
Chloride	280	59	mg/Kg	20	10/27/2020 5:41:09 PM	56055
EPA METHOD 8015M/D: DIESEL RANGE ORG	ANICS				Analyst:	BRM
Diesel Range Organics (DRO)	230	9.7	mg/Kg	1	10/23/2020 5:46:13 PM	55973
Motor Oil Range Organics (MRO)	200	49	mg/Kg	1	10/23/2020 5:46:13 PM	55973
Surr: DNOP	124	30.4-154	%Rec	1	10/23/2020 5:46:13 PM	55973
EPA METHOD 8015D: GASOLINE RANGE					Analyst:	RAA
Gasoline Range Organics (GRO)	ND	9.6	mg/Kg	2	10/23/2020 9:52:28 PM	55969
Surr: BFB	103	75.3-105	%Rec	2	10/23/2020 9:52:28 PM	55969
EPA METHOD 8021B: VOLATILES					Analyst:	RAA
Benzene	ND	0.048	mg/Kg	2	10/23/2020 9:52:28 PM	55969
Toluene	ND	0.096	mg/Kg	2	10/23/2020 9:52:28 PM	55969
Ethylbenzene	ND	0.096	mg/Kg	2	10/23/2020 9:52:28 PM	55969
Xylenes, Total	ND	0.19	mg/Kg	2	10/23/2020 9:52:28 PM	55969
Surr: 4-Bromofluorobenzene	100	80-120	%Rec	2	10/23/2020 9:52:28 PM	55969

Refer to the QC Summary report and sample login checklist for flagged QC data and preservation information.

Qualifiers:

- Value exceeds Maximum Contaminant Level.
- D Sample Diluted Due to Matrix
- H Holding times for preparation or analysis exceeded
- ND Not Detected at the Reporting Limit
- PQL Practical Quanitative Limit
- S % Recovery outside of range due to dilution or matrix

- B Analyte detected in the associated Method Blank
- E Value above quantitation range
- J Analyte detected below quantitation limits
- P Sample pH Not In Range
- RL Reporting Limit

Page 23 of 36

Date Reported: 10/28/2020

Hall Environmental Analysis Laboratory, Inc.

CLIENT: LTE Client Sample ID: BH12 @ 2.5-5'

 Project:
 Chaco 2308
 Collection Date: 10/20/2020 1:10:00 PM

 Lab ID:
 2010957-024
 Matrix: SOIL
 Received Date: 10/21/2020 8:10:00 AM

Analyses	Result	RL	Qual	Units	DF	Date Analyzed	Batch
EPA METHOD 300.0: ANIONS						Analyst:	CAS
Chloride	2400	60		mg/Kg	20	10/27/2020 5:53:33 PM	56055
EPA METHOD 8015M/D: DIESEL RANGE ORG	GANICS					Analyst:	BRM
Diesel Range Organics (DRO)	28	9.4		mg/Kg	1	10/23/2020 6:05:56 PM	55973
Motor Oil Range Organics (MRO)	ND	47		mg/Kg	1	10/23/2020 6:05:56 PM	55973
Surr: DNOP	98.1	30.4-154		%Rec	1	10/23/2020 6:05:56 PM	55973
EPA METHOD 8015D: GASOLINE RANGE						Analyst:	RAA
Gasoline Range Organics (GRO)	11	9.7		mg/Kg	2	10/24/2020 8:24:10 PM	55969
Surr: BFB	114	75.3-105	S	%Rec	2	10/24/2020 8:24:10 PM	55969
EPA METHOD 8021B: VOLATILES						Analyst:	RAA
Benzene	0.053	0.048		mg/Kg	2	10/24/2020 8:24:10 PM	55969
Toluene	ND	0.097		mg/Kg	2	10/24/2020 8:24:10 PM	55969
Ethylbenzene	ND	0.097		mg/Kg	2	10/24/2020 8:24:10 PM	55969
Xylenes, Total	0.28	0.19		mg/Kg	2	10/24/2020 8:24:10 PM	55969
Surr: 4-Bromofluorobenzene	102	80-120		%Rec	2	10/24/2020 8:24:10 PM	55969

Refer to the QC Summary report and sample login checklist for flagged QC data and preservation information.

Qualifiers:

- Value exceeds Maximum Contaminant Level.
- D Sample Diluted Due to Matrix
- H Holding times for preparation or analysis exceeded
- ND Not Detected at the Reporting Limit
- PQL Practical Quanitative Limit
- S % Recovery outside of range due to dilution or matrix

- B Analyte detected in the associated Method Blank
- E Value above quantitation range
- J Analyte detected below quantitation limits
- P Sample pH Not In Range
- RL Reporting Limit

Page 24 of 36

Date Reported: 10/28/2020

Hall Environmental Analysis Laboratory, Inc.

CLIENT: LTE Client Sample ID: BH12 @ 7.5-9'

 Project:
 Chaco 2308
 Collection Date: 10/20/2020 1:20:00 PM

 Lab ID:
 2010957-025
 Matrix: SOIL
 Received Date: 10/21/2020 8:10:00 AM

Analyses	Result	RL	Qual Units	DF	Date Analyzed Batc	ch
EPA METHOD 300.0: ANIONS					Analyst: CAS	5
Chloride	790	59	mg/Kg	20	10/27/2020 6:05:58 PM 5605	55
EPA METHOD 8015M/D: DIESEL RANGE OR	GANICS				Analyst: BRN	1
Diesel Range Organics (DRO)	18	10	mg/Kg	1	10/23/2020 6:15:48 PM 5597	′3
Motor Oil Range Organics (MRO)	ND	50	mg/Kg	1	10/23/2020 6:15:48 PM 5597	′3
Surr: DNOP	111	30.4-154	%Rec	1	10/23/2020 6:15:48 PM 5597	′3
EPA METHOD 8015D: GASOLINE RANGE					Analyst: RAA	4
Gasoline Range Organics (GRO)	ND	4.8	mg/Kg	1	10/23/2020 10:39:13 PM 5596	39
Surr: BFB	103	75.3-105	%Rec	1	10/23/2020 10:39:13 PM 5596	39
EPA METHOD 8021B: VOLATILES					Analyst: RAA	١.
Benzene	ND	0.024	mg/Kg	1	10/23/2020 10:39:13 PM 5596	39
Toluene	ND	0.048	mg/Kg	1	10/23/2020 10:39:13 PM 5596	39
Ethylbenzene	ND	0.048	mg/Kg	1	10/23/2020 10:39:13 PM 5596	39
Xylenes, Total	ND	0.097	mg/Kg	1	10/23/2020 10:39:13 PM 5596	39
Surr: 4-Bromofluorobenzene	103	80-120	%Rec	1	10/23/2020 10:39:13 PM 5596	9

Refer to the QC Summary report and sample login checklist for flagged QC data and preservation information.

Qualifiers:

- Value exceeds Maximum Contaminant Level.
- D Sample Diluted Due to Matrix
- H Holding times for preparation or analysis exceeded
- ND Not Detected at the Reporting Limit
- PQL Practical Quanitative Limit
- S % Recovery outside of range due to dilution or matrix

- B Analyte detected in the associated Method Blank
- E Value above quantitation range
- J Analyte detected below quantitation limits
- P Sample pH Not In Range
- RL Reporting Limit

Page 25 of 36

Date Reported: 10/28/2020

Hall Environmental Analysis Laboratory, Inc.

CLIENT: LTE Client Sample ID: BH13 @ 0-2.5'

 Project:
 Chaco 2308
 Collection Date: 10/20/2020 1:40:00 PM

 Lab ID:
 2010957-026
 Matrix: SOIL
 Received Date: 10/21/2020 8:10:00 AM

Analyses	Result	RL	Qual Units	DF	Date Analyzed	Batch
EPA METHOD 300.0: ANIONS					Analyst:	CAS
Chloride	ND	60	mg/Kg	20	10/27/2020 6:18:22 PM	56055
EPA METHOD 8015M/D: DIESEL RANGE ORG	GANICS				Analyst:	BRM
Diesel Range Organics (DRO)	ND	9.4	mg/Kg	1	10/23/2020 6:25:40 PM	55973
Motor Oil Range Organics (MRO)	ND	47	mg/Kg	1	10/23/2020 6:25:40 PM	55973
Surr: DNOP	92.4	30.4-154	%Rec	1	10/23/2020 6:25:40 PM	55973
EPA METHOD 8015D: GASOLINE RANGE					Analyst:	RAA
Gasoline Range Organics (GRO)	ND	4.9	mg/Kg	1	10/23/2020 11:02:49 PM	A 55969
Surr: BFB	94.6	75.3-105	%Rec	1	10/23/2020 11:02:49 PM	A 55969
EPA METHOD 8021B: VOLATILES					Analyst:	RAA
Benzene	ND	0.025	mg/Kg	1	10/23/2020 11:02:49 PM	A 55969
Toluene	ND	0.049	mg/Kg	1	10/23/2020 11:02:49 PM	A 55969
Ethylbenzene	ND	0.049	mg/Kg	1	10/23/2020 11:02:49 PM	A 55969
Xylenes, Total	ND	0.098	mg/Kg	1	10/23/2020 11:02:49 PM	A 55969
Surr: 4-Bromofluorobenzene	100	80-120	%Rec	1	10/23/2020 11:02:49 PM	<i>I</i> 55969

Refer to the QC Summary report and sample login checklist for flagged QC data and preservation information.

Qualifiers:

- Value exceeds Maximum Contaminant Level.
- D Sample Diluted Due to Matrix
- H Holding times for preparation or analysis exceeded
- ND Not Detected at the Reporting Limit
- PQL Practical Quanitative Limit
- S % Recovery outside of range due to dilution or matrix

- B Analyte detected in the associated Method Blank
- E Value above quantitation range
- J Analyte detected below quantitation limits
- P Sample pH Not In Range
- RL Reporting Limit

Page 26 of 36

Date Reported: 10/28/2020

Hall Environmental Analysis Laboratory, Inc.

CLIENT: LTE Client Sample ID: BH13 @ 2.5-5'

 Project:
 Chaco 2308
 Collection Date: 10/20/2020 2:00:00 PM

 Lab ID:
 2010957-027
 Matrix: SOIL
 Received Date: 10/21/2020 8:10:00 AM

Analyses	Result	RL	Qual Units	DF	Date Analyzed	Batch
EPA METHOD 300.0: ANIONS					Analyst	CAS
Chloride	89	61	mg/Kg	20	10/26/2020 2:18:19 PM	56038
EPA METHOD 8015M/D: DIESEL RANGE ORG	SANICS				Analyst	BRM
Diesel Range Organics (DRO)	ND	9.9	mg/Kg	1	10/23/2020 6:35:32 PM	55973
Motor Oil Range Organics (MRO)	ND	49	mg/Kg	1	10/23/2020 6:35:32 PM	55973
Surr: DNOP	91.4	30.4-154	%Rec	1	10/23/2020 6:35:32 PM	55973
EPA METHOD 8015D: GASOLINE RANGE					Analyst	RAA
Gasoline Range Organics (GRO)	ND	4.9	mg/Kg	1	10/23/2020 11:26:20 PM	Л 55969
Surr: BFB	94.0	75.3-105	%Rec	1	10/23/2020 11:26:20 PM	A 55969
EPA METHOD 8021B: VOLATILES					Analyst	RAA
Benzene	ND	0.024	mg/Kg	1	10/23/2020 11:26:20 PM	Л 55969
Toluene	ND	0.049	mg/Kg	1	10/23/2020 11:26:20 PM	Л 55969
Ethylbenzene	ND	0.049	mg/Kg	1	10/23/2020 11:26:20 PM	Л 55969
Xylenes, Total	ND	0.098	mg/Kg	1	10/23/2020 11:26:20 PM	Л 55969
Surr: 4-Bromofluorobenzene	102	80-120	%Rec	1	10/23/2020 11:26:20 PM	Л 55969

Refer to the QC Summary report and sample login checklist for flagged QC data and preservation information.

Qualifiers:

- Value exceeds Maximum Contaminant Level.
- D Sample Diluted Due to Matrix
- H Holding times for preparation or analysis exceeded
- ND Not Detected at the Reporting Limit
- PQL Practical Quanitative Limit
- S % Recovery outside of range due to dilution or matrix

- B Analyte detected in the associated Method Blank
- E Value above quantitation range
- J Analyte detected below quantitation limits
- P Sample pH Not In Range
- RL Reporting Limit

Page 27 of 36

Date Reported: 10/28/2020

Hall Environmental Analysis Laboratory, Inc.

CLIENT: LTE Client Sample ID: BH14 @ 2.5-5'

 Project:
 Chaco 2308
 Collection Date: 10/20/2020 2:30:00 PM

 Lab ID:
 2010957-028
 Matrix: SOIL
 Received Date: 10/21/2020 8:10:00 AM

Analyses	Result	RL	Qual Units	DF	Date Analyzed	Batch
EPA METHOD 300.0: ANIONS					Analyst:	CAS
Chloride	ND	60	mg/Kg	20	10/26/2020 2:30:44 PM	56038
EPA METHOD 8015M/D: DIESEL RANGE ORG	ANICS				Analyst:	BRM
Diesel Range Organics (DRO)	ND	9.7	mg/Kg	1	10/23/2020 6:45:22 PM	55973
Motor Oil Range Organics (MRO)	ND	48	mg/Kg	1	10/23/2020 6:45:22 PM	55973
Surr: DNOP	69.7	30.4-154	%Rec	1	10/23/2020 6:45:22 PM	55973
EPA METHOD 8015D: GASOLINE RANGE					Analyst:	RAA
Gasoline Range Organics (GRO)	ND	4.9	mg/Kg	1	10/23/2020 11:49:58 PM	1 55969
Surr: BFB	95.9	75.3-105	%Rec	1	10/23/2020 11:49:58 PM	1 55969
EPA METHOD 8021B: VOLATILES					Analyst:	RAA
Benzene	ND	0.025	mg/Kg	1	10/23/2020 11:49:58 PM	1 55969
Toluene	ND	0.049	mg/Kg	1	10/23/2020 11:49:58 PM	1 55969
Ethylbenzene	ND	0.049	mg/Kg	1	10/23/2020 11:49:58 PM	1 55969
Xylenes, Total	ND	0.098	mg/Kg	1	10/23/2020 11:49:58 PM	1 55969
Surr: 4-Bromofluorobenzene	103	80-120	%Rec	1	10/23/2020 11:49:58 PM	1 55969

Refer to the QC Summary report and sample login checklist for flagged QC data and preservation information.

Qualifiers:

- Value exceeds Maximum Contaminant Level.
- D Sample Diluted Due to Matrix
- H Holding times for preparation or analysis exceeded
- ND Not Detected at the Reporting Limit
- PQL Practical Quanitative Limit
 - 8 % Recovery outside of range due to dilution or matrix

- B Analyte detected in the associated Method Blank
- E Value above quantitation range
- J Analyte detected below quantitation limits
- P Sample pH Not In Range
- RL Reporting Limit

Page 28 of 36

Hall Environmental Analysis Laboratory, Inc.

WO#: 2010957

28-Oct-20

Client: LTE

Chloride

Sample ID: MB-56038

Project: Chaco 2308

Sample ID: MB-56009 SampType: mblk TestCode: EPA Method 300.0: Anions

Client ID: PBS Batch ID: 56009 RunNo: 72886

Prep Date: Analysis Date: 10/23/2020 SeqNo: 2563358 10/23/2020 Units: mg/Kg

Analyte Result **PQL** SPK value SPK Ref Val %REC LowLimit HighLimit %RPD **RPDLimit** Qual

ND Chloride 1.5

Sample ID: LCS-56009 TestCode: EPA Method 300.0: Anions SampType: Ics

Client ID: LCSS Batch ID: 56009 RunNo: 72886

1.5

SampType: mblk

14

Analysis Date: 10/23/2020 Prep Date: 10/23/2020 SeqNo: 2563359 Units: mq/Kq

RPDLimit SPK value SPK Ref Val %REC %RPD Analyte Result POI I owl imit HighLimit Qual 0

92.0

90

TestCode: EPA Method 300.0: Anions

Client ID: PBS Batch ID: 56038 RunNo: 72931

Prep Date: 10/26/2020 Analysis Date: 10/26/2020 SeqNo: 2564017 Units: mg/Kg

15.00

Result PQL SPK value SPK Ref Val %REC LowLimit HighLimit %RPD **RPDLimit** Analyte Qual

ND Chloride 1.5

Sample ID: LCS-56038 SampType: Ics TestCode: EPA Method 300.0: Anions

Client ID: LCSS Batch ID: 56038 RunNo: 72931

Prep Date: 10/26/2020 Analysis Date: 10/26/2020 SeqNo: 2564018 Units: mg/Kg

Result **PQL** SPK value SPK Ref Val %REC %RPD **RPDLimit** Analyte LowLimit HighLimit Qual

Chloride 15.00

Sample ID: MB-56055 SampType: MBLK TestCode: EPA Method 300.0: Anions

Client ID: Batch ID: 56055 PBS RunNo: 72930

Prep Date: 10/27/2020 Analysis Date: 10/27/2020 SeqNo: 2565213 Units: mq/Kq

Analyte Result **PQL** SPK value SPK Ref Val %REC LowLimit HighLimit %RPD **RPDLimit** Qual

ND Chloride 1.5

Sample ID: LCS-56055 SampType: LCS TestCode: EPA Method 300.0: Anions

Client ID: LCSS Batch ID: 56055 RunNo: 72930

Prep Date: 10/27/2020 Analysis Date: 10/27/2020 SeqNo: 2565214 Units: mg/Kg

Analyte **PQL** SPK value SPK Ref Val %REC HighLimit %RPD **RPDLimit** Qual

Chloride 14 1.5 15.00 91.7 90 110

Qualifiers:

Value exceeds Maximum Contaminant Level.

Sample Diluted Due to Matrix D

Н Holding times for preparation or analysis exceeded

Not Detected at the Reporting Limit

PQL Practical Quanitative Limit

% Recovery outside of range due to dilution or matrix

Analyte detected in the associated Method Blank

Value above quantitation range

Analyte detected below quantitation limits

Sample pH Not In Range

Reporting Limit

Page 29 of 36

Hall Environmental Analysis Laboratory, Inc.

Result

42

4.2

SampType: MS

WO#: **2010957**

28-Oct-20

Client: LTE

Project: Chaco 2308

Sample ID: 2010957-001AMS

		71	-						3	
Client ID: BH01 @ 0-2.5'	Batch	n ID: 55	965	F	RunNo: 7	2844				
Prep Date: 10/21/2020	Analysis D	Date: 10	0/22/2020	5	SeqNo: 2	560333	Units: mg/K	(g		
Analyte	Result	PQL	SPK value	SPK Ref Val	%REC	LowLimit	HighLimit	%RPD	RPDLimit	Qual
Diesel Range Organics (DRO)	43	8.7	43.63	0	97.4	15	184			
Surr: DNOP	4.3		4.363		99.0	30.4	154			
Sample ID: LCS-55965	SampT	ype: LC	s	Tes	tCode: El	PA Method	8015M/D: Die	esel Rang	e Organics	
Client ID: LCSS	Batch	n ID: 55	965	F	RunNo: 7	2844				
Prep Date: 10/21/2020	Analysis D	oate: 10	0/22/2020	9	SeqNo: 2	560334	Units: mg/K	(g		
Analyte	Result	PQL	SPK value	SPK Ref Val	%REC	LowLimit	HighLimit	%RPD	RPDLimit	Qual
Diesel Range Organics (DRO)	63	10	50.00	0	127	70	130			
Surr: DNOP	6.1		5.000		122	30.4	154			
Sample ID: MB-55965	SampT	уре: МЕ	BLK	Tes	tCode: El	PA Method	8015M/D: Die	esel Rang	e Organics	
Client ID: PBS	Batch	n ID: 55	965	F	RunNo: 7	2844				
Prep Date: 10/21/2020	Analysis D)ate: 10	0/22/2020	9	SeqNo: 2	560335	Units: mg/K	ίg		
Analyte	Result	PQL	SPK value	SPK Ref Val	%REC	LowLimit	HighLimit	%RPD	RPDLimit	Qual
Diesel Range Organics (DRO)	ND	10								
Motor Oil Range Organics (MRO)	ND	50								
Surr: DNOP	12		10.00		123	30.4	154			
Sample ID: 2010957-001AMSD	SampT	ype: M \$	SD	Tes	tCode: El	PA Method	8015M/D: Die	esel Rang	e Organics	
Client ID: BH01 @ 0-2.5'	Batch	n ID: 55	965	F	RunNo: 7	2844				
Prep Date: 10/21/2020	Analysis D			5						

TestCode: EPA Method 8015M/D: Diesel Range Organics

Sample 10: LCS-55972	Samp rype: LCS	resicode. EPA Method	8015M/D: Diesei Range	e Organics
Client ID: LCSS	Batch ID: 55972	RunNo: 72876		
Prep Date: 10/22/2020	Analysis Date: 10/23/2020	SeqNo: 2561698	Units: %Rec	
Analyte	Result PQL SPK value	SPK Ref Val %REC LowLimit	HighLimit %RPD	RPDLimit Qual
Surr: DNOP	4.5 5.000	90.1 30.4	154	-

 Surr: DNOP
 4.5
 5.000
 90.1
 30.4
 154

42.34

4.234

Sample ID: MB-55972 SampType: MBLK TestCode: EPA Method 8015M/D: Diesel Range Organics
Client ID: PBS Batch ID: 55972 RunNo: 72876

SPK value SPK Ref Val %REC

Prep Date: 10/22/2020 Analysis Date: 10/23/2020 SeqNo: 2561699 Units: %Rec

Analyte Result PQL SPK value SPK Ref Val %REC LowLimit HighLimit %RPD RPDLimit Qual

Qualifiers:

- Value exceeds Maximum Contaminant Level.
- D Sample Diluted Due to Matrix

Diesel Range Organics (DRO)

Surr: DNOP

- H Holding times for preparation or analysis exceeded
- ND Not Detected at the Reporting Limit
- PQL Practical Quanitative Limit
- S % Recovery outside of range due to dilution or matrix

B Analyte detected in the associated Method Blank

LowLimit

98.8

99.1

15

30.4

HighLimit

184

154

%RPD

1.57

0

RPDLimit

23.9

Qual

- E Value above quantitation range
- J Analyte detected below quantitation limits
- P Sample pH Not In Range
- RL Reporting Limit

Page 30 of 36

Hall Environmental Analysis Laboratory, Inc.

WO#: **2010957**

28-Oct-20

Client: LTE

Project: Chaco 2308

Sample ID: MB-55972 SampType: MBLK TestCode: EPA Method 8015M/D: Diesel Range Organics

Client ID: PBS Batch ID: 55972 RunNo: 72876

Prep Date: 10/22/2020 Analysis Date: 10/23/2020 SeqNo: 2561699 Units: %Rec

Analyte Result PQL SPK value SPK Ref Val %REC LowLimit HighLimit %RPD RPDLimit Qual

Surr: DNOP 9.1 10.00 91.5 30.4 154

Sample ID: 2010957-010AMS SampType: MS TestCode: EPA Method 8015M/D: Diesel Range Organics

Client ID: BH05 @ 12.5-15' Batch ID: 55973 RunNo: 72876

Prep Date: 10/22/2020 Analysis Date: 10/23/2020 SeqNo: 2562796 Units: mg/Kg

SPK value SPK Ref Val %REC LowLimit %RPD **RPDLimit** Analyte Result POI HighLimit Qual Diesel Range Organics (DRO) 39 9.3 46.73 0 84.3 15 184 Surr: DNOP 4.6 4.673 97.8 30.4 154

Sample ID: 2010957-010AMSD SampType: MSD TestCode: EPA Method 8015M/D: Diesel Range Organics

Client ID: BH05 @ 12.5-15' Batch ID: 55973 RunNo: 72876

Prep Date: 10/22/2020 Analysis Date: 10/23/2020 SeqNo: 2562797 Units: mg/Kg

Analyte Result **PQL** SPK value SPK Ref Val %REC LowLimit HighLimit %RPD **RPDLimit** Qual Diesel Range Organics (DRO) 36 9.3 15 46.25 78.7 184 7 81 23.9 Surr: DNOP 4.0 4.625 87.5 30.4 154 n O

Sample ID: LCS-55973 SampType: LCS TestCode: EPA Method 8015M/D: Diesel Range Organics

Client ID: LCSS Batch ID: 55973 RunNo: 72876

Prep Date: 10/22/2020 Analysis Date: 10/23/2020 SeqNo: 2562830 Units: mg/Kg

PQL SPK value SPK Ref Val %REC %RPD **RPDLimit** Analyte Result LowLimit HighLimit Qual Diesel Range Organics (DRO) 42 10 50.00 0 83.2 70 130

Surr: DNOP 4.8 5.000 95.8 30.4 154

Sample ID: MB-55973 SampType: MBLK TestCode: EPA Method 8015M/D: Diesel Range Organics

Client ID: **PBS** Batch ID: **55973** RunNo: **72876**

Prep Date: 10/22/2020 Analysis Date: 10/23/2020 SeqNo: 2562832 Units: mg/Kg

Analyte Result PQL SPK value SPK Ref Val %REC LowLimit HighLimit %RPD RPDLimit Qual

Diesel Range Organics (DRO) ND 10
Motor Oil Range Organics (MRO) ND 50

Surr: DNOP 9.5 10.00 94.8 30.4 154

Qualifiers:

Value exceeds Maximum Contaminant Level.

D Sample Diluted Due to Matrix

H Holding times for preparation or analysis exceeded

ND Not Detected at the Reporting Limit

PQL Practical Quanitative Limit

S % Recovery outside of range due to dilution or matrix

B Analyte detected in the associated Method Blank

E Value above quantitation range

J Analyte detected below quantitation limits

P Sample pH Not In Range

RL Reporting Limit

Page 31 of 36

Hall Environmental Analysis Laboratory, Inc.

WO#: **2010957**

28-Oct-20

Client: LTE

Project: Chaco 2308

Sample ID: 2010957-011ams SampType: MS TestCode: EPA Method 8015D: Gasoline Range Client ID: BH06 @ 2.5-5' Batch ID: 55969 RunNo: 72897 Prep Date: 10/21/2020 Analysis Date: 10/23/2020 SeqNo: 2562358 Units: mq/Kq Analyte Result **PQL** SPK value SPK Ref Val %REC LowLimit HighLimit %RPD **RPDLimit** Qual Gasoline Range Organics (GRO) 4.9 94.1 61.3 114 23 24.70 Surr: BFB 1000 988.1 104 75.3 105

Sample ID: 2010957-011amsd SampType: MSD TestCode: EPA Method 8015D: Gasoline Range Client ID: BH06 @ 2.5-5' Batch ID: 55969 RunNo: 72897 Prep Date: 10/21/2020 Analysis Date: 10/23/2020 SeqNo: 2562359 Units: mg/Kg Result **PQL** SPK value SPK Ref Val %REC LowLimit HighLimit %RPD **RPDLimit** Qual Gasoline Range Organics (GRO) 23 5.0 24.75 91.4 61.3 114 2.65 20 Surr: BFB 1100 75.3 S 990.1 107 105 0

Sample ID: Ics-55969 SampType: LCS TestCode: EPA Method 8015D: Gasoline Range Batch ID: 55969 Client ID: LCSS RunNo: 72897 Prep Date: 10/21/2020 Analysis Date: 10/23/2020 SeqNo: 2562394 Units: mg/Kg Result SPK value SPK Ref Val %REC LowLimit %RPD **RPDLimit** Qual **PQL** HighLimit Gasoline Range Organics (GRO) 22 5.0 0 72.5 25.00 86.8 106 Surr: BFB 108 S 1100 1000 75.3 105

Sample ID: mb-55969 SampType: MBLK TestCode: EPA Method 8015D: Gasoline Range Client ID: PBS Batch ID: 55969 RunNo: 72897 Prep Date: 10/21/2020 Analysis Date: 10/23/2020 SeqNo: 2562396 Units: mq/Kq SPK value SPK Ref Val Result **PQL** %REC LowLimit HighLimit %RPD **RPDLimit** Qual Gasoline Range Organics (GRO) ND 5.0 980 Surr: BFB 1000 98.1 75.3 105

Qualifiers:

- Value exceeds Maximum Contaminant Level.
- D Sample Diluted Due to Matrix
- H Holding times for preparation or analysis exceeded
- ND Not Detected at the Reporting Limit
- PQL Practical Quanitative Limit
- S % Recovery outside of range due to dilution or matrix

- B Analyte detected in the associated Method Blank
- E Value above quantitation range
- J Analyte detected below quantitation limits
- P Sample pH Not In Range
- RL Reporting Limit

Page 32 of 36

Hall Environmental Analysis Laboratory, Inc.

WO#: **2010957**

28-Oct-20

Client: LTE

Project: Chaco 2308

Sample ID: 2010957-010ams	SampT	ype: MS	3	Tes	iles					
Client ID: BH05 @ 12.5-15'	Batch	Batch ID: 55969 RunNo: 72897								
Prep Date: 10/21/2020	Analysis D	ate: 10	/23/2020	5	SeqNo: 2	Units: mg/K	g			
Analyte	Result	PQL	SPK value	SPK Ref Val	%REC	LowLimit	HighLimit	%RPD	RPDLimit	Qual
Benzene	0.92	0.024	0.9690	0	95.4	76.3	120			
Toluene	0.98	0.048	0.9690	0	101	78.5	120			
Ethylbenzene	1.0	0.048	0.9690	0	104	78.1	124			
Xylenes, Total	3.0	0.097	2.907	0	104	79.3	125			
Surr: 4-Bromofluorobenzene	0.99		0.9690		102	80	120			

Sample ID: 2010957-010amsd	SampT	ype: MS	SD .	Tes	tCode: El	PA Method	8021B: Volat	iles		
Client ID: BH05 @ 12.5-15'	Batch	n ID: 55 9	969	R	RunNo: 72	2897				
Prep Date: 10/21/2020	Analysis D	ate: 10	/23/2020	S	SeqNo: 2	562405	Units: mg/K	g		
Analyte	Result	PQL	SPK value	SPK Ref Val	%REC	LowLimit	HighLimit	%RPD	RPDLimit	Qual
Benzene	0.90	0.024	0.9497	0	95.0	76.3	120	2.42	20	
Toluene	0.96	0.047	0.9497	0	101	78.5	120	2.36	20	
Ethylbenzene	0.99	0.047	0.9497	0	104	78.1	124	1.77	20	
Xylenes, Total	3.0	0.095	2.849	0	105	79.3	125	1.73	20	
Surr: 4-Bromofluorobenzene	0.97		0.9497		102	80	120	0	0	

Sample ID: LCS-55969	SampT	ype: LC	S	Tes						
Client ID: LCSS	Batcl	n ID: 55 9	969	R	RunNo: 72	2897				
Prep Date: 10/21/2020	Analysis D	Date: 10	/23/2020	S	SeqNo: 2	562443	Units: mg/Kg			
Analyte	Result	PQL	SPK value	SPK Ref Val	%REC	LowLimit	HighLimit	%RPD	RPDLimit	Qual
Benzene	0.92	0.025	1.000	0	92.0	80	120			
Toluene	0.95	0.050	1.000	0	95.1	80	120			
Ethylbenzene	0.97	0.050	1.000	0	96.6	80	120			
Xylenes, Total	2.9	0.10	3.000	0	96.9	80	120			
Surr: 4-Bromofluorobenzene	1.0		1.000		105	80	120			

Sample ID: mb-55969	SampT	ype: ME	BLK	Test	tCode: El	PA Method	8021B: Volat	iles		
Client ID: PBS	Batch	1D: 55 9	969	R	RunNo: 72	2897				
Prep Date: 10/21/2020	Analysis D	ate: 10	/23/2020	S	SeqNo: 2	562445	Units: mg/K	g		
Analyte	Result	PQL	SPK value	SPK Ref Val	%REC	LowLimit	HighLimit	%RPD	RPDLimit	Qual
Benzene	ND	0.025	•					•		
Toluene	ND	0.050								
Ethylbenzene	ND	0.050								
Xylenes, Total	ND	0.10								
Surr: 4-Bromofluorobenzene	1.0		1.000		104	80	120			

Qualifiers:

- Value exceeds Maximum Contaminant Level.
- D Sample Diluted Due to Matrix
- H Holding times for preparation or analysis exceeded
- ND Not Detected at the Reporting Limit
- PQL Practical Quanitative Limit
- S % Recovery outside of range due to dilution or matrix

- B Analyte detected in the associated Method Blank
- E Value above quantitation range
- J Analyte detected below quantitation limits
- P Sample pH Not In Range
- RL Reporting Limit

Page 33 of 36

Hall Environmental Analysis Laboratory, Inc.

WO#: **2010957**

28-Oct-20

Client: LTE

Project: Chaco 2308

Sample ID: mb-55960	SampT	уре: МВ	BLK	Tes	List					
Client ID: PBS	Batcl	Batch ID: 55960			RunNo: 72871					
Prep Date: 10/21/2020	Analysis D	ate: 10	/22/2020	SeqNo: 2561413 Units: mg/Kg						
Analyte	Result	PQL	SPK value	SPK Ref Val	%REC	LowLimit	HighLimit	%RPD	RPDLimit	Qual
Benzene	ND	0.025								
Toluene	ND	0.050								
Ethylbenzene	ND	0.050								
Xylenes, Total	ND	0.10								
Surr: 1,2-Dichloroethane-d4	0.48		0.5000		96.4	70	130			
Surr: 4-Bromofluorobenzene	0.57		0.5000		115	70	130			
Surr: Dibromofluoromethane	0.50		0.5000		99.3	70	130			
Surr: Toluene-d8	0.52		0.5000		103	70	130			

Sample ID: Ics-55960	Samp ⁻	Гуре: LC	S4	Tes	tCode: EF	PA Method	8260B: Volat	iles Short	List		
Client ID: BatchQC	Batc	h ID: 55 9	960	F	RunNo: 7 2	2871					
Prep Date: 10/21/2020	Analysis [Date: 10)/22/2020	S	SeqNo: 2	561414	Units: mg/K	(g			
Analyte	Result	PQL	SPK value	SPK Ref Val	%REC	LowLimit	HighLimit	%RPD	RPDLimit	Qual	
Benzene	0.80	0.025	1.000	0	80.3	80	120				
Toluene	1.0	0.050	1.000	0	104	80	120				
Ethylbenzene	1.1	0.050	1.000	0	108	80	120				
Xylenes, Total	3.1	0.10	3.000	0	105	80	120				
Surr: 1,2-Dichloroethane-d4	0.47		0.5000		94.3	70	130				
Surr: 4-Bromofluorobenzene	0.55		0.5000		111	70	130				
Surr: Dibromofluoromethane	0.48		0.5000		96.3	70	130				
Surr: Toluene-d8	0.53		0.5000		106	70	130				

Sample ID: 2010957-001ams	SampT	ype: MS	4	Tes	tCode: EF	A Method	8260B: Volat	iles Short	List	
Client ID: BH01 @ 0-2.5'	Batch	n ID: 55 9	960	R	RunNo: 7 2	2871				
Prep Date: 10/21/2020	Analysis D	ate: 10	/23/2020	S	SeqNo: 25	561416	Units: mg/K	g		
Analyte	Result	PQL	SPK value	SPK Ref Val	%REC	LowLimit	HighLimit	%RPD	RPDLimit	Qual
Benzene	0.96	0.024	0.9756	0	98.7	71.1	115		_	
Toluene	1.1	0.049	0.9756	0	112	79.6	132			
Ethylbenzene	1.1	0.049	0.9756	0	113	83.8	134			
Xylenes, Total	3.3	0.098	2.927	0	112	82.4	132			
Surr: 1,2-Dichloroethane-d4	0.50		0.4878		103	70	130			
Surr: 4-Bromofluorobenzene	0.53		0.4878		109	70	130			
Surr: Dibromofluoromethane	0.53		0.4878		109	70	130			
Surr: Toluene-d8	0.51		0.4878		104	70	130			

Qualifiers:

Value exceeds Maximum Contaminant Level.

D Sample Diluted Due to Matrix

Holding times for preparation or analysis exceeded

ND Not Detected at the Reporting Limit

PQL Practical Quanitative Limit

S % Recovery outside of range due to dilution or matrix

B Analyte detected in the associated Method Blank

E Value above quantitation range

J Analyte detected below quantitation limits

P Sample pH Not In Range

RL Reporting Limit

Page 34 of 36

Hall Environmental Analysis Laboratory, Inc.

0.51

WO#: **2010957**

28-Oct-20

Client: LTE

Surr: Toluene-d8

Project: Chaco 2308

Sample ID: 2010957-001amsd	I SampT	ype: MS	SD4	Tes	tCode: EI	PA Method	8260B: Volat	iles Short	List	
Client ID: BH01 @ 0-2.5'	Batcl	n ID: 55 9	960	F	RunNo: 72871					
Prep Date: 10/21/2020	Analysis D	ate: 10)/23/2020	S	SeqNo: 2	561417	Units: mg/K	g		
Analyte	Result	PQL	SPK value	SPK Ref Val	%REC	LowLimit	HighLimit	%RPD	RPDLimit	Qual
Benzene	1.0	0.025	0.9804	0	103	71.1	115	4.74	20	
Toluene	1.1	0.049	0.9804	0	114	79.6	132	2.54	20	
Ethylbenzene	1.2	0.049	0.9804	0	118	83.8	134	4.85	20	
Xylenes, Total	3.4	0.098	2.941	0	116	82.4	132	4.01	20	
Surr: 1,2-Dichloroethane-d4	0.51		0.4902		104	70	130	0	0	
Surr: 4-Bromofluorobenzene	0.54		0.4902		111	70	130	0	0	
Surr: Dibromofluoromethane	0.55		0.4902		112	70	130	0	0	

104

70

130

0

0.4902

Qualifiers:

- Value exceeds Maximum Contaminant Level.
- D Sample Diluted Due to Matrix
- H Holding times for preparation or analysis exceeded
- ND Not Detected at the Reporting Limit
- PQL Practical Quanitative Limit
- S % Recovery outside of range due to dilution or matrix

- B Analyte detected in the associated Method Blank
- E Value above quantitation range
- J Analyte detected below quantitation limits
- P Sample pH Not In Range
- RL Reporting Limit

Page 35 of 36

Hall Environmental Analysis Laboratory, Inc.

WO#: **2010957**

28-Oct-20

Client: LTE

Project: Chaco 2308

Sample ID: mb-55960 SampType: MBLK TestCode: EPA Method 8015D Mod: Gasoline Range

Client ID: PBS Batch ID: 55960 RunNo: 72871

Prep Date: 10/21/2020 Analysis Date: 10/22/2020 SeqNo: 2561431 Units: mg/Kg

Analyte Result PQL SPK value SPK Ref Val %REC LowLimit HighLimit %RPD RPDLimit Qual

Gasoline Range Organics (GRO) ND 5.0

Surr: BFB 470 500.0 94.8 70 130

Sample ID: Ics-55960 SampType: LCS TestCode: EPA Method 8015D Mod: Gasoline Range

Client ID: LCSS Batch ID: 55960 RunNo: 72871

Prep Date: 10/21/2020 Analysis Date: 10/22/2020 SeqNo: 2561432 Units: mg/Kg

Result **PQL** SPK value SPK Ref Val %REC LowLimit HighLimit %RPD **RPDLimit** Qual 23 70 Gasoline Range Organics (GRO) 5.0 25.00 0 94.0 130 Surr: BFB 480 500.0 96.7 70 130

Qualifiers:

- Value exceeds Maximum Contaminant Level.
- D Sample Diluted Due to Matrix
- H Holding times for preparation or analysis exceeded
- ND Not Detected at the Reporting Limit
- PQL Practical Quanitative Limit
- S % Recovery outside of range due to dilution or matrix

- B Analyte detected in the associated Method Blank
- E Value above quantitation range
- J Analyte detected below quantitation limits
- P Sample pH Not In Range
- RL Reporting Limit

Page 36 of 36



Hall Environmental Analysis Laboratory 4901 Hawkins NE Albuquerque, NM 87109

TEL: 505-345-3975 FAX: 505-345-4107 Website: clients.hallenvironmental.com

Sample Log-In Check List

Client Name: LTE	Work Order Number: 2010957		RcptNo: 1
Received By: Cheyenne Cason 10	0/21/2020 8:10:00 AM		
Completed By: Erin Melendrez 10	0/21/2020 9:13:49 AM		
Reviewed By: S.P.A. 10:21	150		
Chain of Custody			
1. Is Chain of Custody complete?	Yes 🗹	No 🔲 N	Not Present
2. How was the sample delivered?	Courier		
Log In			
3. Was an attempt made to cool the samples?	Yes 🗹	No 🗆	NA 🗆
Were all samples received at a temperature of >	0° C to 6.0°C Yes ✓	No 🗌	NA 🗆
5. Sample(s) in proper container(s)?	Yes 🔽	No 🗌	
S. Sufficient sample volume for indicated test(s)?	Yes 🗸	No 🗌	
Are samples (except VOA and ONG) properly pre	eserved? Yes 🗹	No 🗌	
. Was preservative added to bottles?	Yes	No 🔽	NA 🗆
Received at least 1 vial with headspace <1/4" for	AQ VOA? Yes	No 🗌	NA 🗹
0. Were any sample containers received broken?	Yes		f preserved
Does paperwork match bottle labels? (Note discrepancies on chain of custody)	Yes 🗹	No D for	tles checked pH: (<2 or >12 unless noted)
2. Are matrices correctly identified on Chain of Cust	ody? Yes 🗸	No 🗌	Adjusted?
Is it clear what analyses were requested?	Yes 🗸	No 🗌	a Mad
4. Were all holding times able to be met? (If no, notify customer for authorization.)	Yes 🗸	No 🗆	Checked by: JR 10 21
pecial Handling (if applicable)			
5, Was client notified of all discrepancies with this c	order? Yes	No 🗆	NA 🗹
Person Notified:	Date:		
By Whom:		hone Fax	n Person
Regarding:			
Client Instructions:			
6. Additional remarks:			
7. Cooler Information Cooler No Temp °C Condition Seal Ir	ntact Seal No Seal Date	Signed By	
1 3.4 Good			

Client:	Chain ∠⊤		ustody Record	Turn-Around Standard Project Nam	d □ Rusi	n				A	N	AL	YS	IS	L	ONI ABO				eceived by OCI
Mailing	Address	s: 844	S E. on Ave	Chi	aco 23	08		40	01 H							, NM 8	7100			D: 4/
Phone	Di #: 9	vang	2, co- 81301 385-1096	Project #:	77920					3WKI 05-34		975		x 5	05-3	345-410		*		13/2021
email c	r Fax#:			Project Mana	ager:		7	6					04			(F)			T	9:10
QA/QC	Package: ndard		□ Level 4 (Full Validation)	Stu	lart H	yde	's (802	O / MR	PCB's		8270SIMS		PO ₄ , S			ıt/Abse				10:25 AM
□ NEL	AC	☐ Az Co ☐ Othe	ompliance r	On Ice:	E- Carro	? <i>i</i> ' □ No	/ TMB	RO / DR	s/8082	504.1)	5	S	3, NO ₂ ,		(A)	(Preser				
□ EDD	(Type)	Matrix	Sample Name	Container	O(including CF): 3 C Preservative Type		BTEX/ MTBE / TMB's (8021)	TPH:8015D(GRO / DRO / MRO)	8081 Pesticides/8082	EDB (Method	PAHs by 8310 or	RCRA 8 Metals	CI) F, Br, NO ₃ , NO ₂ , PO ₄ , SO ₄	8260 (VOA)	8270 (Semi-VOA)	Total Coliform (Present/Absent)				
10/19	115)	5011	BHO1@0-2.51	1402	1007	-00	V						×		ω			1	+	
1	1200	1	B401 @ 12.5-151	1402	Coo.	-0/7	1	1			1		1	T				+		Н
	1220		BF120 25-5'	1		-003					1		Ħ							П
	1230		BH12@ 12-5-151			-004													\top	П
	1310		142 @ 25-51			-005													\Box	
	1315		BH03 @ 12,5-15'			-006														
	1340		BHOY@ 7.5-10'			-007														
	1350		BH04@ 12,5-15'			-008														
	1420		B405@ 25-5'			-019										11				
1	1426		BHOS @ 12.5-15'			-010									1					
V	1500	V	BHOG@ 7.5-5'			-011														
	1510	74	BH06@ 12.5-15	A	4	-017	A	7				1	4			4				
Date: 0/20 Date:	Time: 1407 Time:	Relinquish Relinquish	in several	Received by:	Via:	Date Time		narks		ne i	ntrei	it								Page .
20/2520	1803	Chri	obsy.	and	cus 10	1/21hu 0010		Lilia	A m	c Uzur		d210	dii k			a 2 P	- Lav	raya da		Page 420 of 4.

~	
6	
0	
-	
~	
2	
-	
0	
3	
2	
00	
= -	
600	
**	
CU	
~~	
5	
~	
1/2	
92	
-	
11	
-	
S	
12	
A	
-	

Client:		LTE	ustody Record	Turn-Around	d □ Rus	h													ITA TOI	
Mailing) Addres	s: 544	E 2nd Ave		haca 2	304			 01 LI							tal.co		00		D: 4/
Phone	#: Du		385-1096	Project #:	77920	0007			el. 50			975	F	ax	505		M 871 -4107	09		13/2021
email o	or Fax#:			Project Mana	ager:		^	<u> </u>								1		T		.o.T.
QA/QC	Package ndard		☐ Level 4 (Full Validation)	Stu	art Hy	rde	's (8021	O / MRC	PCB's		8270SIMS		PO4, S(t/Absen				10:23 AM
Accred	litation: ₋AC	□ Az Co □ Othe	ompliance r	On Ice:	E- Carro	P/ □ No	MTBE / TMB's (8021)	RO/DR	ss/8082	504.1)	or 8270	S	3, NO ₂ ,		(AC	(Presen				
	O (Type)		7	# of Coolers Cooler Temp		9±0=3.9 (°C)) MTBE	TPH:8015D(GRO / DRO / MRO)	8081 Pesticides/8082	EDB (Method	PAHs by 8310 or	RCRA 8 Metals	CI, F, Br, NO3, NO2, PO4, SO4	8260 (VOA)	8270 (Semi-VOA)	Total Coliform (Present/Absent)				
Date	Time	Matrix	Sample Name	Container Type and #	Preservative Type	HEAL No.	(BTEX)	TPH:8	8081	EDB (PAHs	RCR/	(C)	8260	8270	Total				
10/20	946	6011	B407@ 2,5-5' F	1402	Cost	-013	X	X					V							
1	1000	1	BHOT@ 12,5-15' \$	1		-014	1	1				4	1							
	1016		BHURQ 0-2-5 0			-015							1		71					
	1070					-016							\top					+		
	1050		BHU8@ 12.5-15' &			-017							\Box							
	1000		BHO9@ 12.5-15'3			-018										Ħ		T		
	1130		BH10@ 0-2.5'E			-019							1					1		
	1145		BH10@ 12,5-15'			-020		1					1			Ħ	+			
	1200		BH11@ 0-2.5'			-021		1					\forall							
	1215		BHILE 12,5-15'			-077	1						\Box				+	1		
d	1300	,	BH12@ 0-25'	1		-073		- (,					1,	17				+		
T	13/3	V	BH12@ 2.5-51	T	d	-024	1	Y					V							
Date: Date:	Time: 1427 Time: 1803	Relinquish	ded by:	Received by: Received by: CM Ca	Via: Via:	Date Time 16/21/747 b Date Time	Sec	narks	inte	1012	or		sel-	w						Page 421 of

Released to Imaging: 3/28/2022 11:13:12 AM

Durana	E. 2nd AVE 0, C1- 8/30/ 0, 38; - W9G	Project #:	d □ Rus	106	HALL ENVIRONMENTA ANALYSIS LABORATOF www.hallenvironmental.com 4901 Hawkins NE - Albuquerque, NM 87109 Tel. 505-345-3975 Fax 505-345-4107 Analysis Request											
email or Fax#: QA/QC Package:	Level 4 (Full Validation)	Project Mana	ager: tuart / E-Carrol		MB's (8021)	DRO / MRO)	82 PCB's	1)	8270SIMS	-	-		-			9:10:25 AM
□ NELAC □ Other □ EDD (Type)	ample Name	On Ice: # of Coolers: Cooler Temp Container Type and #	QX/Yes	□ No 9±0=3.4 (°C)	BIEXY-MIBE / TMB's (8021)	TPH:8015D(GRO / DRO / MRO)	8081 Pesticides/8082	EDB (Method 504.1)	5	RCRA 8 Metals	CL'F, Br, NO ₃ , NO ₂ , PO ₄ , SO ₄	8260 (VOA)	8270 (Semi-VOA)	Total Coliform (Present/Absent)		
1 1340	BH 12 @ 7.5-9' BH13 @ J-2.5' BH13 @ 2.5-5'	1403	(601	-075 -026 -077	7	X					X					
11/	BH14 @ 25-51	¥	J	-028	\ <u>\</u>	<u>V</u>					C					
Date: Time: Relinquished b		Received by:	Via:	1 701		narks		polsy		te	*					Po
Date: Time: Relinquished b	y: Huldalton	Received by:	Via:	0 /20 707 b Date Time	Se	21 0	n oc	Cv	n 1	10/21	ja-					Page 422 of

ENCLOSURE G - CHACO 2308 03L #404H OFF-PAD RECLAMATION

CHACO 2308 03L #404H OFF-PAD RECLAMATION

March 2021

Approximately 0.35 acres of land east and south of the Chaco 2308 03L well pad were disturbed during remediation of oil and produced water released in August 2020. Whiptail Midstream will reclaim disturbed areas in accordance with Vegetation Reclamation Procedure A of the Bureau of Land Management (BLM) Farmington Field Office (FFO) Bare Soil Reclamation Procedures (2013) and Onshore Oil and Gas Order No. 1. Vegetation Reclamation Procedure A applies to bare mineral soil in areas of less than 1.0 acre, but more than 0.1 acre. Whiptail is not required to monitor the revegetation of bare soil sites that are less than 1.0 acre in area.

EXISTING CONDITIONS

Vegetation: Sagebrush Community — Common species include: Wyoming big sagebrush; basin big

sagebrush; black sagebrush; Utah Juniper; pinon pine; four-wing saltbush; antelope bitterbrush; alkali sacaton; Western wheatgrass; Indian ricegrass; galleta; sand dropseed

Soils: Clayey to fine sandy loam

RECLAMATION METHODS

 Disturbed areas will be recontoured to blend with the surrounding landscape and recreate predisturbance conditions, to the extent practicable.

- Approximately 280 cubic yards of topsoil will be obtained from Envirotech in Farmington and transported to the site via truck.
- Topsoil will be spread across the reclaimed area to the south of the well pad to a depth of approximately 6 inches and prepared for seeding by the construction contractor. Ripping, disking, and seeding will be completed within 90 days of project completion using the below seed mix.
- Mulching will consist of crimping certified weed-free straw into the soil.
- Erosion control Best Management Practices (BMPs; e.g., erosion control blankets, straw bales, or straw wattles) will be installed to limit erosion and sediment transport from reclaimed areas, as needed.

PROPOSED SEED MIX

Common Name	Scientific Name	Variety	Pounds Live Seed / Acre
Antelope bitterbrush	Purshia tridentata	VNS	2.0
Winterfat	Krascheninnikovia lanata	VNS	2.0
Blue grama	Bouteloua gracilis	Alma or Hachita	2.0
Galleta	Pleurophis jamesii	Viva florets	3.0
Sand dropseed	Sporobolus cryptandrus	VNS	0.5
Bottlebrush squirreltail	Elymus elymoides	Tusas or VNS	3.0
Small burnet	Sanguisorba minor	Delar	0.25
Rocky Mountain bee plant	Cleome serrulata	VNS	0.25



Page 2

WEED CONTROL

Should noxious or invasive weeds be documented after earthwork and seeding activities, Whiptail will coordinate with the BLM-FFO to determine specific requirements and instructions for weed treatments, including the period of treatment, approved herbicides that may be used, and required documentation to be submitted to the BLM/FFO after treatment.

SUCCESS STANDARDS

Reclamation will be deemed successful when the total percent (%) foliar cover of desirable trees, shrubs, forbs, and grasses reaches 35%, or approximately 70% of the surrounding foliar cover. Invasive/undesirables may make up 10% of the 35% foliar cover.

District I
1625 N. French Dr., Hobbs, NM 88240
Phone: (575) 393-6161 Fax: (575) 393-0720 District II

811 S. First St., Artesia, NM 88210 Phone:(575) 748-1283 Fax:(575) 748-9720 District III

1000 Rio Brazos Rd., Aztec, NM 87410 Phone:(505) 334-6178 Fax:(505) 334-6170

1220 S. St Francis Dr., Santa Fe, NM 87505 Phone:(505) 476-3470 Fax:(505) 476-3462

State of New Mexico Energy, Minerals and Natural Resources Oil Conservation Division 1220 S. St Francis Dr. **Santa Fe, NM 87505**

CONDITIONS

Action 23852

CONDITIONS

Operator:	OGRID:
Whiptail Midstream LLC	373240
15 West 6th Street	Action Number:
Tulsa, OK 74119	23852
	Action Type:
	[C-141] Release Corrective Action (C-141)

CONDITIONS

Created By		Condition Date
nvelez	None	3/28/2022