NV



October 12, 2023

#### **New Mexico Oil Conservation Division**

New Mexico Energy, Minerals, and Natural Resources Department 1220 South St. Francis Drive Santa Fe, New Mexico 87505

Re: Third Quarter 2023 – SVE System Update

Howell M#1

San Juan County, New Mexico Hilcorp Energy Company NMOCD Incident Number: NRM2022755502

#### To Whom it May Concern:

Ensolum, LLC (Ensolum), on behalf of Hilcorp Energy Company (Hilcorp), presents this *Third Quarter 2023 –SVE System Update* report summarizing the soil vapor extraction (SVE) system performance at the Howell M#1 natural gas production well (Site), located in Unit N of Section 30, Township 30 North, Range 8 West, San Juan County, New Mexico (Figure 1). The SVE system was put into operation on June 6, 2023, to remediate subsurface soil impacts resulting from historical impacts discovered at the Site. This report summarizes Site activities performed in June, July, August, and September of 2023.

#### **SVE SYSTEM SPECIFICATIONS**

The SVE system at the Site consists of a 3-phase, 3.5 horsepower Atlantic Blower AB-500 regenerative blower capable of producing 230 cubic feet per minute (cfm) flow and 88 inches of water column (IWC) vacuum. The system is powered by a permanent power drop and is intended to run 24 hours per day. Six SVE wells, SVE01 through SVE06, are currently in operation and are shown on Figure 2.

#### SYSTEM STARTUP AND THIRD QUARTER 2023 ACTIVITIES

The SVE system began operation on June 6, 2023. Based on the New Mexico Oil Conservation Division (NMOCD) Conditions of Approval (COAs), dated November 7, 2022, field data measurements were collected from the system daily for the first week of operation and then weekly thereafter for the remainder of June, July, August, and September 2023. Field measurements included the following parameters: total system flow, estimated flow rates from each SVE well, photoionization detector (PID) measurements of volatile organic compounds (VOCs) from each SVE well, vacuum measurements from each SVE well, and oxygen/carbon dioxide measurements via hand-held analyzers from each SVE well. Field notes taken during operations and maintenance (O&M) visits are presented in Appendix A.

Since startup, all Site SVE wells were operated in order to induce flow in impacted soil zones. Although the system was initially started on June 6, 2023, during the Site visit on June 7<sup>th</sup>, it was noted that the system was off upon arrival and had only run for 4 hours between 2:00 PM on

Ensolum, LLC | Environmental, Engineering & Hydrogeologic Consultants 776 East 2<sup>nd</sup> Ave | Durango, CO 81301 | **ensolum.com** 

Page 2

June 6 and 11:15 AM on June 7. The variable frequency drive (VFD) was adjusted and the system was restarted at 12:35 PM on June 7, 2023. As such, June 7, 2023, has been used for calculating runtime for the first quarter of system operation. Between June 7 and September 29, 2023, the SVE system operated for 2,687.4 hours for a runtime efficiency of 98 percent (%). Appendix B presents photographs of the runtime meter for calculating the third quarter 2023 runtime efficiency. Table 1 presents the SVE system operational hours and calculated percent runtime.

Based on the November 7, 2022 COAs, initial air samples were collected on June 6 and June 7, 2023 from a sample port located between the SVE piping manifold and the SVE blower using a high vacuum air sampler. Prior to collection, the emission sample was field screened with a PID for organic vapor monitoring (OVM). The emission sample was collected directly into two 1-Liter Tedlar® bags and submitted to Hall Environmental Analysis Laboratory (Hall) in Albuquerque, New Mexico for analysis of total volatile petroleum hydrocarbons (TVPH – also known as total petroleum hydrocarbons – gasoline range organics (TPH-GRO)) following United States Environmental Protection Agency (EPA) Method 8015D, volatile organic compounds (VOCs) following EPA Method 8260B, and fixed gas analysis of oxygen and carbon dioxide following Gas Processors Association (GPA) Method 2261. Subsequent samples were collected weekly for the first month of operation and then bi-weekly (twice per month) through the end of the third quarter of 2023. Tables 2 and 3 present a summary of field measurements and analytical data, respectively, collected between June and September 2023. Full laboratory analytical reports are attached as Appendix C. Graphs 1 and 2 present oxygen and carbon dioxide levels over time, respectively.

Air sample data and measured stack flow rates are used to estimate total mass recovered and total emissions generated by the SVE system (Table 4). Based on these estimates, 14,571 pounds (7.3 tons) of TVPH have been removed by the system to date. No phase-separated hydrocarbons were recovered from the system during the O&M and sampling period described above.

#### **DISCUSSION AND RECOMMENDATIONS**

As approved by the NMOCD (Appendix D), activities and data collected during the of the second and all of the third quarter of 2023 are summarized in this report. Flow measurements during the first quarter of operation were estimated for each SVE well based on the total system flow. In order to measure flow at each individual well, Hilcorp and Ensolum will install flow gauges in the fourth quarter of 2023 for future measurements. Additionally, flow readings collected from the system's inline rotameter and flows calculated from the differential pressure readings collected from the system pitot tube and magnehelic gauge were found to be consistently different throughout O&M visits performed at the Site. Ensolum has been working to troubleshoot the discrepancy and determine the most accurate method for collecting system flow measurements. To be conservative, Ensolum used the lower flow rates for calculating system mass recovery. The fourth quarter 2023 report will present further details regarding this effort and corrected mass recovery calculations, if necessary.

Monthly O&M visits and bi-monthly (every other month) sampling events will continue to be performed by Ensolum and/or Hilcorp personnel to ensure the SVE system is operating within normal working ranges (i.e., temperature, pressure, and vacuum). Deviations from regular operations will be noted on field logs and included in the following quarterly report.



Page 3

We appreciate the opportunity to provide this report to the NMOCD. If you should have any questions or comments regarding this report, please contact the undersigned.

Sincerely,

Ensolum, LLC

Stuart Hyde, LG Senior Geologist (970) 903-1607 shyde@ensolum.com Daniel R. Moir, PG Senior Managing Geologist (303) 887-2946 dmoir@ensolum.com

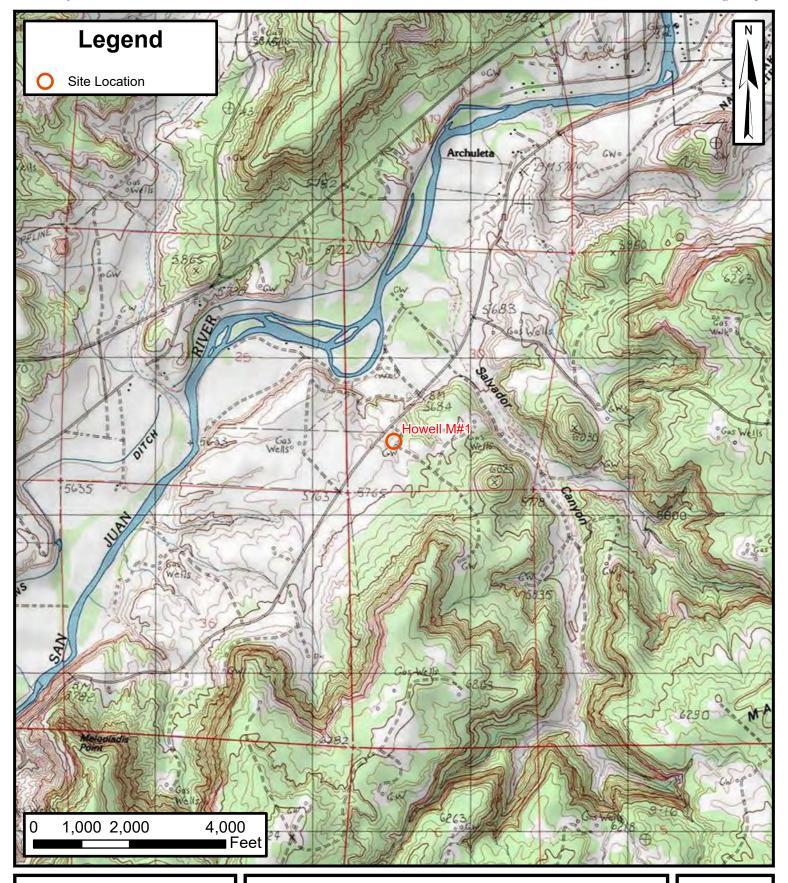
#### Attachments:

Figure 1	Site Location Map
Figure 2	Radius of Influence and Effect
Table 1	Soil Vapor Extraction System Runtime Calculations
Table 2	Soil Vapor Extraction System Field Measurements
Table 3	Soil Vapor Extraction System Air Analytical Results
Table 4	Soil Vapor Extraction System Mass Removal and Emissions
Graph 1	Oxygen vs Time
Graph 2	Carbon Dioxide vs Time
Appendix A Appendix B Appendix C Appendix D	Field Notes Project Photographs Laboratory Analytical Reports NMOCD Correspondence





**FIGURES** 

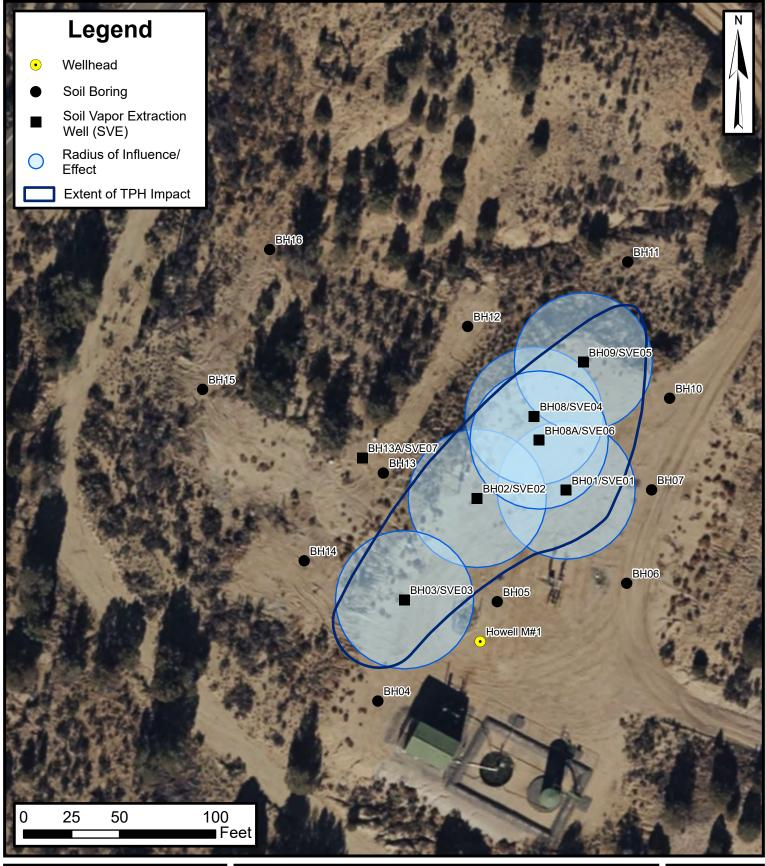




## **Site Location Map**

Howell M#1 Hilcorp Energy Company 36.777808, -107.717657 San Juan County, New Mexico FIGURE

1





RADIUS OF INFLUENCE AND EFFECT HOWELL M #1

> Howell M#1 Hilcorp Energy Company 36.777808, -107.717657 San Juan County, New Mexico

FIGURE 2



TABLES AND GRAPHS



# TABLE 1 SOIL VAPOR EXTRACTION SYSTEM RUNTIME CALCULATIONS

Howell M#1
Hilcorp Energy Company
San Juan County, New Mexico

Date	Total Operational Hours	Delta Hours	Days	Percent Runtime
6/7/2023	4.0		Startup	
9/29/2023	2,687.4	2,683.4	114	98%

Ensolum 1 of 1



## TABLE 2 SOIL VAPOR EXTRACTION SYSTEM FIELD MEASUREMENTS

Howell M#1
Hilcorp Energy Company
San Juan County New Mexic

Hilcorp Energy Company San Juan County, New Mexico									
SVE Well ID	Date	PID (ppm)	Flow Rate (cfm)(1)	Vacuum (IWC)	Oxygen (%)	Carbon Dioxide (%)			
	6/6/2023	1,910	60	28.0					
	6/7/2023	1,953	60	28.0					
	6/13/2023	1,878	55	28.0					
	6/22/2023	1,625	60	28.0					
	6/29/2023	1,877	60	28.0					
Influent, All Wells	7/13/2023	2,280	60	28.0					
	7/27/2023	1,942	70	37.0					
	8/9/2023	1,553	62	28.0					
	8/24/2023	1,858	60	38.0					
	9/8/2023	1,652	60	28.0					
	9/21/2023	1,274	60	28.0					
	6/6/2023	2,152	10.0						
	6/7/2023	2,650	10.0	7.80	0.50	0.05			
	6/13/2023	2,315	9.2	10.0	15.3	>5.0			
	6/22/2023	1,953	10.0	9.60	19.6	3.99			
	6/29/2023	1,935	10.0	9.90	21.4	1.52			
SVE01	7/13/2023	1,515	10.0		21.9	0.64			
	7/27/2023	2,265	11.7	9.60	21.1	1.48			
	8/9/2023	1,384	10.3	10.1	21.9	0.92			
	8/24/2023	541.0	10.0	10.3	22.4	0.02			
	9/8/2023	1,333	10.0		20.9	0.56			
	9/21/2023	1,015	10.0	9.30	20.9	0.64			
	6/6/2023	2,201	10.0						
	6/7/2023	2,216	10.0	8.30	3.30	0.05			
	6/13/2023	2,243	9.2	9.40	20.9	2.22			
	6/22/2023	1,820	10.0	8.80	21.7	0.90			
	6/29/2023	2,395	10.0	8.80	21.7	0.84			
SVE02	7/13/2023	264	10.0		22.5	0.02			
	7/27/2023	2,205	11.7	9.10	22.9	0.54			
	8/9/2023	1,520	10.3	9.30	22.4	0.42			
	8/24/2023	146.0	10.0	9.50	22.4	0.04			
	9/8/2023	1,086	10.0		20.9	0.14			
	9/21/2023	1,189	10.0	8.80	20.9	0.24			
	6/6/2023	1,694	10.0						
	6/7/2023	1,895	10.0	7.20	1.00	0.05			
	6/13/2023	1,804	9.2	9.00	17.2	4.34			
	6/22/2023	1,530	10.0	8.50	20.5	2.36			
	6/29/2023	1,782	10.0	8.40	20.9	1.92			
SVE03	7/13/2023	2,025	10.0		20.9	1.34			
L	7/27/2023	1,795	11.7	8.90	21.7	1.28			
	8/9/2023	1,402	10.3	9.30	21.9	0.96			
	8/24/2023	1,785	10.0	9.20	21.2	0.88			
L	9/8/2023	1,527	10.0		20.9	0.77			
	9/21/2023	1,467	10.0	8.80	20.9	0.70			

Ensolum 1 of 2



## TABLE 2 SOIL VAPOR EXTRACTION SYSTEM FIELD MEASUREMENTS

Howell M#1 Hilcorp Energy Company San Juan County, New Mexico

SVE Well ID	Date	PID (ppm)	Flow Rate (cfm)(1)	Vacuum (IWC)	Oxygen (%)	Carbon Dioxide (%)		
	6/6/2023	1,859	10.0					
	6/7/2023	2,260	10.0	8.60	7.40	0.05		
	6/13/2023	1,944	9.20	9.00	20.9	2.26		
	6/22/2023	1,650	10.0	8.90	21.9	0.94		
	6/29/2023	609	10.0	8.30	23.2	0.12		
SVE04	7/13/2023	2,375	10.0		21.9	0.68		
	7/27/2023	1,844	11.7	8.80	22.8	0.56		
	8/9/2023	1,340	10.3	9.20	22.4	0.42		
	8/24/2023	325.0	10.0	9.30	22.4	0.08		
	9/8/2023	791.0	10.0		21.1	0.20		
	9/21/2023	192.0	10.0	9.20	21.1	0.00		
	6/6/2023	1,922	10.0					
	6/7/2023	2,110	10.0	10.0	16.8	0.05		
	6/13/2023	1,265	9.20	10.2	22.4	1.96		
	6/22/2023	950.0	10.0	9.70	22.8	0.90		
	6/29/2023	1,043	10.0	9.40	22.8	0.72		
SVE05	7/13/2023	1,205	10.0		22.5	0.58		
	7/27/2023	875.2	11.7	9.80	23.4	0.42		
	8/9/2023	795.0	10.3	10.0	22.5	0.38		
	8/24/2023	475.0	10.0	10.5	22.5	0.28		
	9/8/2023	398.0	10.0		20.9	0.28		
	9/21/2023	219.0	10.0	10.2	21.2	0.06		
	6/6/2023	1,713	10.0					
	6/7/2023	1,701	10.0	9.20	0.80	0.05		
	6/13/2023	1,262	9.20	10.4	12.1	>5.0		
	6/22/2023	1,715	10.0	9.90	19.1	2.40		
	6/29/2023	1,829	10.0	9.30	17.9	3.48		
SVE06	7/13/2023	2,560	10.0		21.1	0.72		
	7/27/2023	2,142	11.7	9.80	19.9	2.26		
	8/9/2023	1,775	10.3	10.4	21.9	0.66		
	8/24/2023	3,131	10.0	10.2	20.9	1.48		
	9/8/2023	2,396	10.0		20.9	1.43		
	9/21/2023	2,470	10.0	9.90	20.5	1.26		

#### Notes:

(1): flow rates estimated based on total flow for field measurements collected between 6/6/2023 and 9/21/2023

IWC: inches of water column

PID: photoionization detector

ppm: parts per million

cfm: cubic feet per minute

%: percent

--: not measured

Ensolum 2 of 2



### TABLE 3 SOIL VAPOR EXTRACTION SYSTEM EMISSIONS ANALYTICAL RESULTS Howell M#1 Hilcorp Energy Company San Juan County, New Mexico

Date	PID (ppm)	Benzene (μg/L)	Toluene (μg/L)	Ethylbenzene (μg/L)	Total Xylenes (μg/L)	TVPH/GRO (μg/L)	Oxygen (%)	Carbon Dioxide (%)
6/6/2023	1,910	330	1,100	48	540	100,000	3.83%	10.23%
6/7/2023	1,953	190	730	31	320	93,000	8.07%	8.12%
6/13/2023	1,878	87	430	31	360	39,000	19.30%	2.47%
6/22/2023	1,625	42	200	12	120	26,000	20.33%	1.31%
6/29/2023	1,877	46	270	19	210	25,000	20.70%	0.98%
7/13/2023	2,280	51	360	28	320	25,000	21.38%	0.49%
7/27/2023	1,942	49	340	27	310	24,000	20.97%	0.72%
8/9/2023	1,553	34	230	16	180	17,000	21.35%	0.60%
8/24/2023	1,858	32	230	19	220	16,000	21.40%	0.55%
9/8/2023	1,652	23	250	25	290	18,000	21.48%	0.46%
9/21/2023	1,274	25	240	22	260	18,000	21.48%	0.48%

#### Notes:

GRO: gasoline range organics

μg/L: microgram per liter PID: photoionization detector

ppm: parts per million

TVPH: total volatile petroleum hydrocarbons

%: percent



#### **TABLE 4**

### SOIL VAPOR EXTRACTION SYSTEM MASS REMOVAL AND EMISSIONS

Howell M#1

Hilcorp Energy Company San Juan County, New Mexico

#### Flow and Laboratory Analysis

Date	PID (ppm)	Benzene (μg/L)	Toluene (μg/L)	Ethylbenzene (μg/L)	Total Xylenes (μg/L)	TVPH (μg/L)
6/6/2023	1,910	330	1,100	48	540	100,000
6/7/2023	1,953	190	730	31	320	93,000
6/13/2023	1,878	87	430	31	360	39,000
6/22/2023	1,625	42	200	12	120	26,000
6/29/2023	1,877	46	270	19	210	25,000
7/13/2023	2,280	51	360	28	320	25,000
7/27/2023	1,942	49	340	27	310	24,000
8/9/2023	1,553	34	230	16	180	17,000
8/24/2023	1,858	32	230	19	220	16,000
9/8/2023	1,652	23	250	25	290	18,000
9/21/2023	1,274	25	240	22	260	18,000
Average	1,800	83	398	25	285	36,455

#### Vapor Extraction Summary

Date	Flow Rate (cfm)	Total System Flow (cf)	Delta Flow (cf)	Benzene (lb/hr)	Toluene (lb/hr)	Ethylbenzene (lb/hr)	Total Xylenes (lb/hr)	TVPH (lb/hr)
6/6/2023					System Startup			
6/7/2023	60	100,440	100,440	0.058	0.21	0.0089	0.096	22
6/13/2023	55	564,420	463,980	0.030	0.12	0.0067	0.073	14
6/23/2023	60	1,427,340	862,920	0.014	0.068	0.0046	0.052	7.0
6/29/2023	60	1,950,420	523,080	0.0099	0.053	0.0035	0.037	5.7
7/13/2023	60	3,166,860	1,216,440	0.011	0.071	0.0053	0.059	5.6
7/27/2023	70	4,566,300	1,399,440	0.012	0.085	0.0067	0.077	6.0
8/9/2023	62	5,735,124	1,168,824	0.010	0.070	0.0053	0.060	5.1
8/24/2023	60	6,934,644	1,199,520	0.0075	0.052	0.0040	0.046	3.8
9/8/2023	60	8,065,764	1,131,120	0.0062	0.054	0.0049	0.057	3.8
9/21/2023	60	9,197,964	1,132,200	0.0054	0.055	0.0053	0.062	4.0
			Average	0.016	0.084	0.0055	0.062	7.7

#### Flow and Laboratory Analysis

Date	Total Operational Hours	Delta Hours	Benzene (pounds)	Toluene (pounds)	Ethylbenzene (pounds)	Total Xylenes (pounds)	TVPH (pounds)	TVPH (tons)
6/6/2023	292				System Startup			
6/7/2023	319	28	1.6	5.7	0.25	2.7	604	0.30
6/13/2023	460	141	4.2	18	0.94	10	1,996	1.00
6/23/2023	700	240	3.3	16	1.1	12	1,675	0.84
6/29/2023	845	145	1.4	7.7	0.51	5.4	831	0.42
7/13/2023	1,183	338	3.7	24	1.8	20.1	1,896	0.95
7/27/2023	1,516	333	4.1	28	2.2	26	1,985	0.99
8/9/2023	1,830	314	3.2	22	1.7	19	1,590	0.79
8/24/2023	2,191	361	2.7	19	1.4	16	1,359	0.68
9/8/2023	2,549	358	2.2	19	1.8	20	1,366	0.68
9/21/2023	2,864	315	1.7	17	1.7	19	1,270	0.64
	Total Ma	ss Recovery to Date	28	177	13	152	14,571	7.3

#### Notes:

cf: cubic feet

cfm: cubic feet per minute

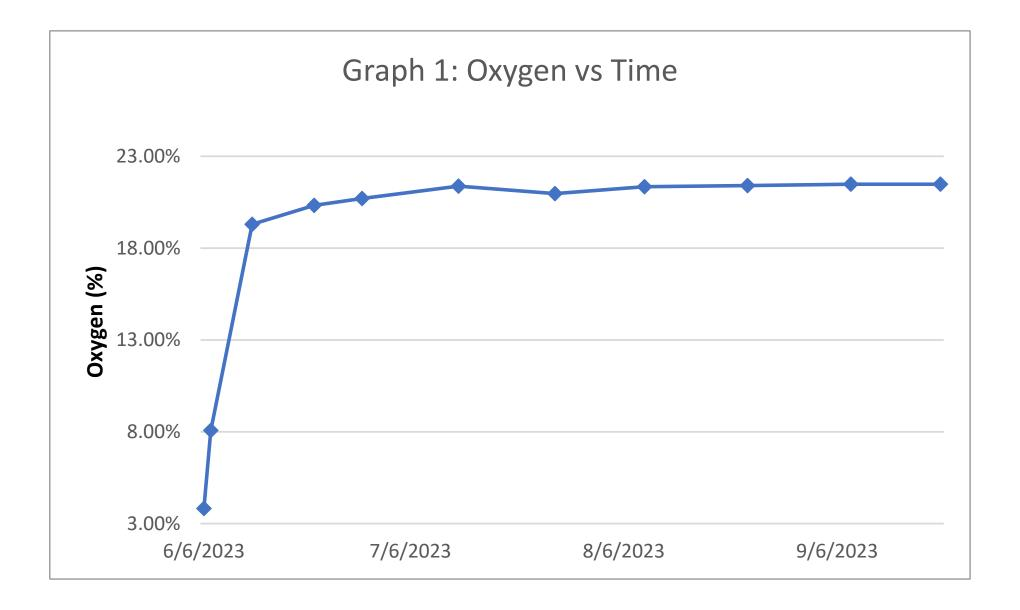
μg/L: micrograms per liter

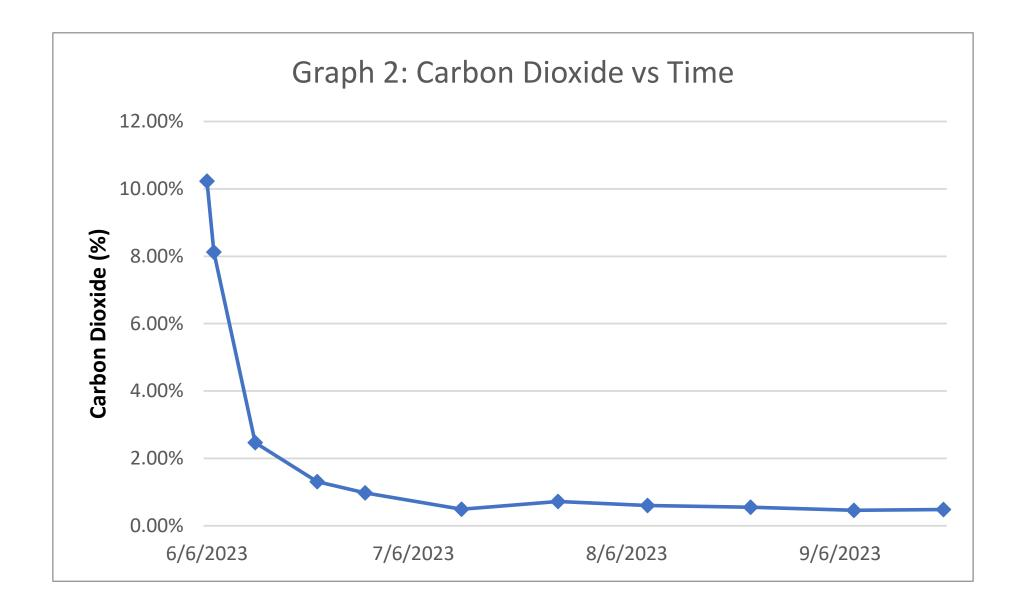
lb/hr: pounds per hour

--: not measured

PID: photoionization detector ppm: parts per million

TVPH: total volatile petroleum hydrocarbons







**APPENDIX A** 

Field Notes

Date 6-6-23 16 0/153 Received by OCD: 10/13/2023 9:29:22 AM

Location Howell M#1 Project / Client HEC SVE Install DB 1405-Onsite to turn on SVE system no system Headspace w/ SVE 05 1445-Star Hours @ Rotameter - 60 scfm vac gauge - 28 INTE Diff. Pressure - 4.0 Pressure Wells" 1505 - "Influent Al collected. PD-1,910 pm 1,902 PID. Stack 44% LEL 46% LEL 1 0.6 vol % 1.7 VOL % 5.00 val chover

by OCD: 10/13/2023 9:29:22 M M # 1 Date 6-7-23 Project / Client MEC Partly cloudy, 80s

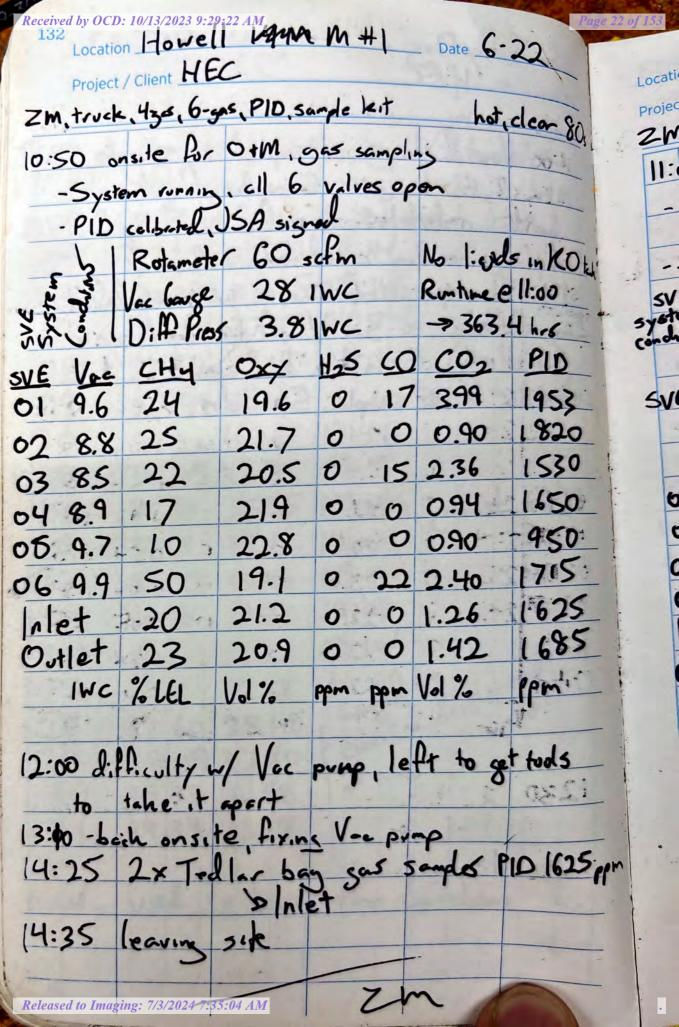
DB Truck Hools, PID, 6-gas, HVAS 1115-0 nsite for SVE OHM System down upon arrival. Error code on VFD is "F006-Imbalance or input phase loss "which according to manual may be caused by - phase missing at inverter's input - Imput voltage imbalance >5% only 4.0 hours on run-time.
hour meter. Called Dana Daniel W/ HEC and he came and worked on VFD settings. System turns on now and & running as of 12:35 1315-DB back onsite. SVE Flow-Rotameter + GO SCFM Vac - 28 INC Dist Press - 4 INC No liquids in KO Tank stem glass

Date 6-7- Tuge 38 of 153 Location Howell MHI Project / Client HEC SVE OHM contid PID (0) (O2 CHY 2,650 35% 5% SVEOL 0 5% 2,216 3.3 51% 0 1,895 0 03 481. 5% 1.0 26 2,260 04 7.4 5% 52% 0 0 05 5% 26% 16.8 2,110 1,701 5%. 0.8 35 41% 06 0 5%. 1,977 541. 3.6 2 5% 1,954 3.5 Exhaust 581. vd /-% vol /. Unit Ppm ELW. rpm ac una @ WH SVEOL 7.8 8.3 02 7.2 8.6 IWC 10.0 INC 05 9.2 06 iwc All Wells collected nfluent 5 site 20 1420 /3/2024 7:35:04 AM

Received by OCD: 10/13/2023 9:39:22 AM MH Project / Client HEC Sunry, 80'S DB/ZM Truck/tools, HVAS, PID, 6-Gas 1100 - Onsite for SVE OHM/Startup Review HASP + sign JSA. System running upon arrival. All wells open and active. SVE operating conditions: Rotameter Flow- 60 SCFM Vac geinge - 28 INC Diff Press - 3.8 INC Diff Press No liquids in KO sight tube Runtime Hrs - - 28.0 @ 12:30 Vac CH4 Oxy H2S CO CO2 PID SVE 01 9.8 37 2.2 0 0 5% 2,760 1,190 1029,1 44 12.8 0 0 5 1,950 5 03 9.1 37 9.8 0 04 9.4 33 14.7 2,280 0 4.78 1,590 05 10.1 13 19.1 U 1.620 0 34 5 06 9.8 71 3.6 2,160 Inlet 28 0 13.2 0 38 2.052 12.9 0 38 Exhaust ppm ppm ppm % units INC 12:30 - O+k Released to Imaging: 7/3/2024 7:35:04 AM

Date 6-9-23 Project / Client HEC Sunny, 80s DB Truck/took, PD, 6-gas, HVAS. 1030-Onsite for SVE OHM, start upwest Review HASP, sign JSA. System running upon arrival. All wells opent active. SVE System Conditions -60 Rotameter How - 28 Vac Gauge -3.8D. A. Presure No liquide In KO tenk sight ful Runtime @ 1135 - 51.1 Hours KO tenk sight tube HS CO CO2 PID Vac CHY OXY 34 5% 3,493 31 6.7 SVEOL 9.9 19 5% 2,413 84 38 16.6 -02 19 5%. 1,906 13,5 8.0 30 03 >5% 2,375 04 8.4 29 17.7 3.82 1,516 05 9,8 0 12 20.9 1.641 75% 28 6.6 9.5 06 2,110 75% 19 Inlet 32 16.1 25% 2,146 15.9 19 Exhaust 36 vol 7. % vd /. Ppm PPM. flm IWC

.



DB Truck/tools, HVAS, PD, 6-gas, an sample 1330- Onsite for OFM. HASP, JSA. -System running upon arrival. -All wells open. Ko Tank empty SVE Rotanneter - 60' scru System Vac Gauge - 28 unc conditions D. F. Press. - 3.8 SVE Vac CH4 OX H2S CO CO2 01 9.9 11 1,52 214 1,935 02 8.8 25 21.7 8 0.84 2,395 8.4 20 15 1.92 1,782 03 0 20.9 27 O 0.12 8.3 23.2 04 609 9.4 22.8 0.72 1,043 05 0 0 9.3 3.48 1,829 06 17.9 In 8 1.02 17 21.4 1,825 0 23 21.1 124 15 1,944 O Out Sumple - 19 1,877 21.4 O 1.08 15 1420- Influent All Wells" air sample collected. #AD-11877

Rite in the Rain

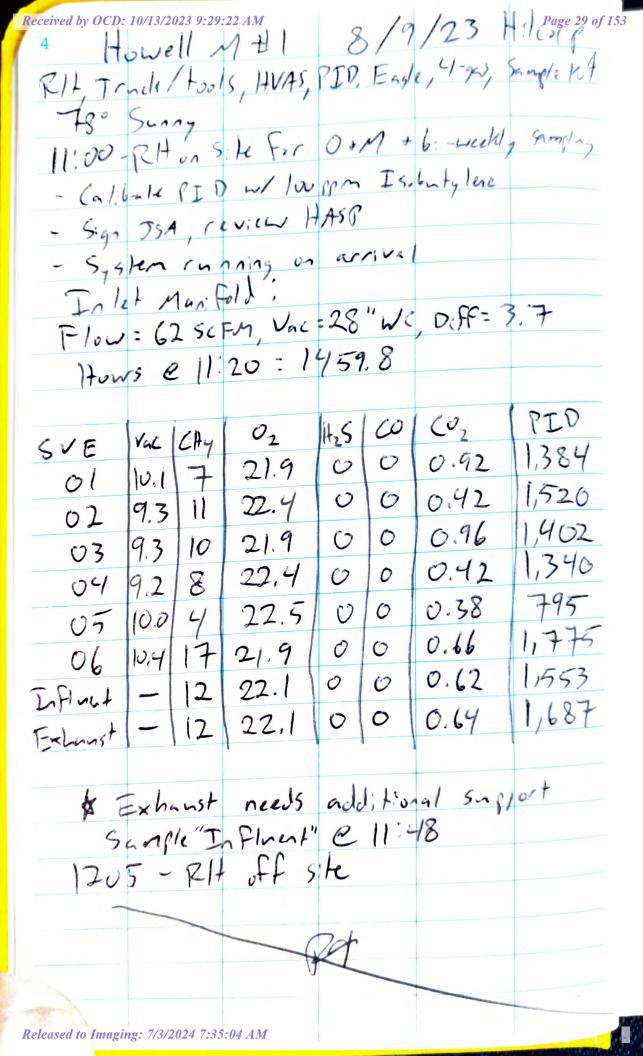
Page 24 of 1: Date 7/6/23 Project / Client Hilwy RH Track, PID, HVAS, Fagle, 4-20) 1235- PH on Sike for Odn - System running an arrival - all wells of Rotometr: 50 Vac : 3/ P.FF press = 3, 8 SUE Vac CHY Ox 1/25 CO CO2 PIO 21.9 0 0 1.32 2675 01 10.5 | 11 9.7 17 02 21.1 0 0 1.58 2,085 22.6 0 0 0.30 645 23.0 0 0 0.62 1,190 19.3 0 19 2.82 2,445 19.5 19 03 9.1 04 10.1 05 06 10.0 7 23 0 1.06 2,255 219 6 0 1.02 2,265 20 unt Hows = 701.2 @ 12:45 1335 - RH off sike Released to Imaging: 7/3/2024 7:35:04 AM

17

Received by OCD: 10/13/2023 9:29:22 AM Page 26 of 153 136 Location Howell M # 1 Date 7-18-23 Project / Client HEC truck, 4-ger, PID, vac simpler 90° suny 10:30 ZM+SWonsik for 0+Mot SVE JSA signel, PIO collected Operation Parameters - system running all valves open no flords in KO tank 30 xfm no tiujon 10 28 wc 987.7 hours at 10:50 60 xtm P.ex CH4 H,5 (0 (0, PID 02 SVE \$21.96 1815 21.4 0.0 9.712 01 2 .46(1665 7 21.9 9.118 0.0 02 11 109 1980 20.9 9.0 18 0.0 03 22. 2 0.0 046 1625 0.0 4.0 44 04 22.9 0.0 0.44 865 0.0 10.0 B 05 F.06 17/1.86 2191 9.9 56 0.0 06 21.7 11 1.68 1711 1 15 0.0 Inlet 21.7 11 .60 1680 0.0 Exhaut vol % por Voly ppur WC 19.14 Ww 11:50 bearing Par Have 14 Released to Imaging: 7/3/2024 7:35:04 AM ...

Received by OCD: 10/13/2023 9:29:22 AMM # 142 Location Howell M # 1 Date 7-27-23 Project / Client HEC ZMTrock, PID, HVAS, sample kit, 4-85 clear 980 12:30 onsite for O+M and sampling - cleaned out HVAS System Under Voltage no liques in KO tank Error Message hours 1,178.10 12:40 -roset and restorted Diff Prox : 3.9 in WC Rotometor: 705cPm Vac: 37 in WC H,5 (0 (0) PID SVE VAC CHY O2 0.0 8 1.48 2265 01 9.6 17 21.1 0.0 0 0.54 2205 22.9 02 9.1 20 1795 0.0 0 1.28 21.7 03 18.9 20 0.0 0 0.56 1844 04 8.8 16 22.8 0.0 0 0.42 875.2 05 9,8 6 23.4 2142 19.9 0.0 28 2.26 06 4.8 66 1942 0.0 0 0.78 22.8 IN | -18 1958 22.8 0.0 0 0,80 007 18 Am Ppm Vol % Vol% INWC % LEL Um 13:20 Johnny Coltr dom Hilcorp showed up to term system back on Jays he got an alert crown & 10:30 pm yesterly that system turned off, evidence of recent rainsturn 2x ted for bag gor sample "Honell MHI Infloat" e13:40 Leavis @ 14:00 /m

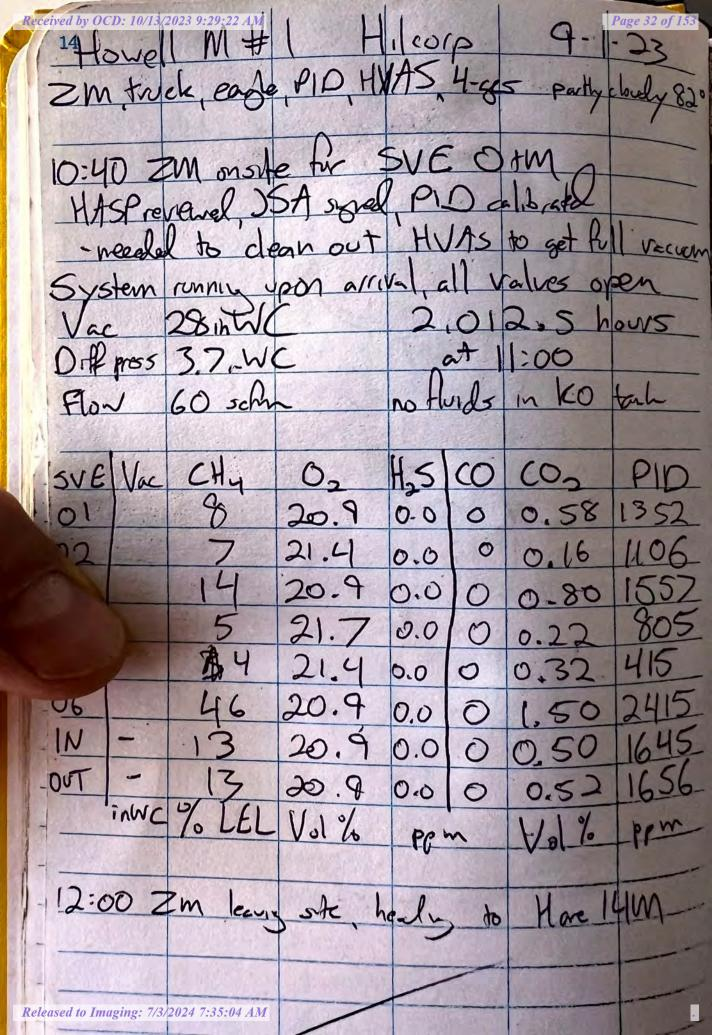
Date 8/3/ Page 28 of 153 Received by OCD: 10/13/2023 9:29:22 AM Project / Client 1:1 csn? KIL, Truck/ Hols, 11VAS, PID, Eagle, 4-505 78°, Sunny 1045-124 on 5:4 for 0+M - system ourning on wells ofen In let; Flow = 65, Vac = 28 "VC, DAF: 3,9in H20 Hows @ 10:53 = 1315,2 997 584 review HASP - calibrate BID w/ lov ppm Isbuty lene SVE VAC CHY 102 CO (CO, PID 1+25 01/10.3/10 1.32 1,778 0. 21.7 0 254 1,646 62 9.6 011 22924 0 7 07 9.4 15 23.0 0,461,208 122.5 04 9.8 9 0 0 044 852 122,6 05 110.5 G 0 2.04 2,479 8 152 20,9 06 10.5 0 0.72 1,850 16 22.2 0 ZN 0.7011,803 22.2 0 0 Unt V.12 189gon Vol 70 LEL m-1.16 1,706 21.7 1215- PH SF S.K Rete in the Ru Released to Imaging: 7/3/2024 7:35:04 AM



Received by OCD: 10/13/2023 9:29:23 AM 8/17/23 Hills/Page 30 of 153 12/4, Tradi / tals, & ID 1+VAS, Eagle, 4-gas 85° F 8-17 11:35 RH on 5:4 For 000 - Calibrale SID ~/ lw ppm Isobatylene - Sin JSA review ItAsp - System running un arrival Talet Manifold! Hows @ 12:15 = 1653.0 Diff: 3.6 info Co, PID 60 02 11,5 SVE Vac CHY 0.94 1,616 0 9.9 21,7 01 15 0.48 1,810 22.1 19.9 02 1219 0.90 1,470 03 9.1 0.442430 21,9 04 9,1 O 0.1/2 753 21.2 45 05 10.1 8 1.10 2,650 20.9 46 10,0 0.60 1,834 214 In flow of -15 0.101,782 21.4 Estans4 - Clean Jut HVAS before toking rendings 13:00 - RH off S:Le Rite in the Rain.

Released to Imaging: 7/3/2024 7:35:04 AM

Received by OCD: 10/13/2023 9:29:22 AM | 8-241-23 Page 31 of 153 ZM, truck, PID, earle, HVAS, sample het, 485 cloudy 70° 7/15P revised, JSA signed, PID coldinated raining 10:45 - ZM on sife for O+M and sampling System Parameters - running upon arrival Vac : 38 inwc [1.819.9 hours at Office: 3.7 mW/ 10:55
Flow = 60 off All values open
-Clean out HVAS-no fluids in Ko SVE Vac CHy Oxy HS 10 102 PID 01/10.3 2 22.4 0.0 0 541 0.02 02 9.5 0 22.4 146 0.0 0 0.04 03 9.2 14 21.2 0.0 0.88 1785 04 9.3 2 22.4 0.0 0 0.08 325 05/10.5 2 0.28 0.0 475 22.5 06 10.2 20.9 42 5 0.0 1.48 3131 In | -12 21.9 0.0 0 1858 0.52 Out -219 0.54 12 0.0 1989 0 Vol% INWC % LEL V1% ppm ppm ppm Sunde "Howell M#1 Influent" PID 1,858 pp. - 2x tedlar bys nt 12:00 12:15 ZM leaving site, heading to Have 14M Released to Imaging: 7/3/2024 7:35:04 AM



Rite in the Rain.

9-14-23 18 Honel M# zm, truck, PIO, Eagle, HWAS, 450 party dowly 80° 11:15 ZM onsite Rur SUE 0+M HAX revened, JSA sped, PID colibrated -cleaned at HVAS to set fill vac pressure System runny, all value open Vac 28 in WC 2325.6 hours D. PPOS 3.7 INVC at 11:30 no fluils in Ko tach How 60 schin PID H,5 (0 (02 0, SVE Yag CHy 483 0.00 0.12 20.9 01 5 0.02 230 02 9.6 1 20.9 0.0 0 0.00 0.74 1012 1039.1 12 20.9 0,32 1219 04 9.4 20.4 0.0 0.0 5 0.10 292 00 212 0 05 10.2 1903 1-42 0,00 42 20.5 06 10.0 1001 0.46 0.0 20.9 1 IN -10 0.48 1034 20.9 0.0 OUT -10 Vol % ppm % LEL Vol % ppm 12:25 ZM leaving orte, heading to Hive 14M ZW Released to Imaging: 7/3/2024 7:35:04 AM

Received by OCD: 10/13/2023 9:29:22 AM Page 35 of 153 Date 9-21-23 Howell M# man and Hilcorp ZM, truck, 4-56, 6 ys, PID, HVAS, Sample let 75° surry 11:00 ZM onsite for SVE system Orm and Sampling -System runing upon arrival, all values open Vac = 28 in WC 2,493. 2 hours Diff Pro6 3.7. WC + 1100 M Fluids in KO touch flow 60 schm -HASP renewel SAsyred, PID alibrated SVEIVED CHALOGY HS 001 100 PID 0) 01 93 6 20.9 1015 0.0 0.64  $\mathcal{O}$ 0,24 1189 8.8 20,9 0.0 02 7 6 1467 0.70 03 8.8 20,9 0.0 0 12 0.00 192 1.7 21.1 0.0 0 0 04 0.06 219 10.3 21.2 05 0,0  $\circ$ 0 1.76 2470 0.0 9.4 39 20.5 06 O1274 0.44 20.9 IN |-11 0.0 0 1507 0.46 20.9 0.0 0 11 OUT Vol % ppm WE YOLEL Vol % com ppm 2x Tellar bag sample taken "Howell M# InPluent" at 1155 PID:1274 · learny site at 1205 Released to Imaging: 7/3/2024 7:35:04 AM

Received by OCD: 19/13/2023 9:29:22 AM Page 36 of 133 Howell M#1 EC Truck PID, Vac Supry 70's 13:20 EC ON Site FOR OBM System on & lunning Vac: 28 INC HOWS: 2687.4 ditt Press 3-6 INC Flow GO SCEM Well | Vac , CH4 | 92 , H25 Ca , CO2 PID SVE01 9.8 5 20.9 0 0.12 479 0 02 9-7 1 20.9 9 0.02 727 03 90-11 0 20,9 0 0.71 1015 04 95 4 20.9 0 0.29 1220 03 10.1 20.9 0 0.10 288 06 100 40 209 0 1:43 1897 int - 11 20.9 0 0.46 1043 NO Waser in KOTank Borehole on pad open needs to be backfilled no shovel in truck Released to Imaging: 7/3/2024 7:35:04 AM



**APPENDIX B** 

**Project Photographs** 

#### **PROJECT PHOTOGRAPHS**

Howell M#1 San Juan County, New Mexico Hilcorp Energy Company

## Photograph 1

Runtime meter taken on June 7, 2023 at 11:20 AM Hours = 4.0



### Photograph 2

Runtime meter taken on September 29, 2023 at 1:09 PM Hours = 2,687.4





**APPENDIX C** 

Laboratory Analytical Reports



Hall Environmental Analysis Laboratory 4901 Hawkins NE Albuquerque, NM 87109 TEL: 505-345-3975 FAX: 505-345-4107 Website: www.hallenvironmental.com

June 23, 2023

Stuart Hyde Hilcorp Energy PO Box 61529

Houston, TX 77208-1529 TEL: (337) 276-7676

FAX:

RE: Howell M1 OrderNo.: 2306415

#### Dear Stuart Hyde:

Hall Environmental Analysis Laboratory received 2 sample(s) on 6/8/2023 for the analyses presented in the following report.

These were analyzed according to EPA procedures or equivalent. To access our accredited tests please go to www.hallenvironmental.com or the state specific web sites. In order to properly interpret your results, it is imperative that you review this report in its entirety. See the sample checklist and/or the Chain of Custody for information regarding the sample receipt temperature and preservation. Data qualifiers or a narrative will be provided if the sample analysis or analytical quality control parameters require a flag. When necessary, data qualifiers are provided on both the sample analysis report and the QC summary report, both sections should be reviewed. All samples are reported, as received, unless otherwise indicated. Lab measurement of analytes considered field parameters that require analysis within 15 minutes of sampling such as pH and residual chlorine are qualified as being analyzed outside of the recommended holding time.

Please don't hesitate to contact HEAL for any additional information or clarifications.

ADHS Cert #AZ0682 -- NMED-DWB Cert #NM9425 -- NMED-Micro Cert #NM0901

Sincerely,

Andy Freeman

Laboratory Manager

Indes

4901 Hawkins NE

Albuquerque, NM 87109

Date Reported: 6/23/2023

## Hall Environmental Analysis Laboratory, Inc.

CLIENT: Hilcorp Energy

Project: Howell M1

Collection Date: 6/6/2023 3:05:00 PM

Lab ID: 2306415-001

Matrix: AIR

Client Sample ID: Influent All Wells

Collection Date: 6/6/2023 3:05:00 PM

Received Date: 6/8/2023 6:25:00 AM

Analyses	Result	RL	Qual	Units	DF Date Analyzed	Batch
EPA METHOD 8015D: GASOLINE RANGE					Analyst:	JJP
Gasoline Range Organics (GRO)	100000	500	Е	μg/L	100 6/13/2023 2:01:33 PM	GA97399
Surr: BFB	228	15-412		%Rec	100 6/13/2023 2:01:33 PM	GA97399
EPA METHOD 8260B: VOLATILES					Analyst:	RAA
Benzene	330	10		μg/L	100 6/14/2023 2:32:22 PM	R97458
Toluene	1100	10	Е	μg/L	100 6/14/2023 2:32:22 PM	R97458
Ethylbenzene	48	10		μg/L	100 6/14/2023 2:32:22 PM	R97458
Methyl tert-butyl ether (MTBE)	ND	10		μg/L	100 6/14/2023 2:32:22 PM	R97458
1,2,4-Trimethylbenzene	14	10		μg/L	100 6/14/2023 2:32:22 PM	R97458
1,3,5-Trimethylbenzene	15	10		μg/L	100 6/14/2023 2:32:22 PM	R97458
1,2-Dichloroethane (EDC)	ND	10		μg/L	100 6/14/2023 2:32:22 PM	R97458
1,2-Dibromoethane (EDB)	ND	10		μg/L	100 6/14/2023 2:32:22 PM	R97458
Naphthalene	ND	20		μg/L	100 6/14/2023 2:32:22 PM	R97458
1-Methylnaphthalene	ND	40		μg/L	100 6/14/2023 2:32:22 PM	R97458
2-Methylnaphthalene	ND	40		μg/L	100 6/14/2023 2:32:22 PM	R97458
Acetone	ND	100		μg/L	100 6/14/2023 2:32:22 PM	R97458
Bromobenzene	ND	10		μg/L	100 6/14/2023 2:32:22 PM	R97458
Bromodichloromethane	ND	10		μg/L	100 6/14/2023 2:32:22 PM	R97458
Bromoform	ND	10		μg/L	100 6/14/2023 2:32:22 PM	R97458
Bromomethane	ND	20		μg/L	100 6/14/2023 2:32:22 PM	R97458
2-Butanone	ND	100		μg/L	100 6/14/2023 2:32:22 PM	R97458
Carbon disulfide	ND	100		μg/L	100 6/14/2023 2:32:22 PM	R97458
Carbon tetrachloride	ND	10		μg/L	100 6/14/2023 2:32:22 PM	R97458
Chlorobenzene	ND	10		μg/L	100 6/14/2023 2:32:22 PM	R97458
Chloroethane	ND	20		μg/L	100 6/14/2023 2:32:22 PM	R97458
Chloroform	ND	10		μg/L	100 6/14/2023 2:32:22 PM	R97458
Chloromethane	ND	10		μg/L	100 6/14/2023 2:32:22 PM	R97458
2-Chlorotoluene	ND	10		μg/L	100 6/14/2023 2:32:22 PM	R97458
4-Chlorotoluene	ND	10		μg/L	100 6/14/2023 2:32:22 PM	R97458
cis-1,2-DCE	ND	10		μg/L	100 6/14/2023 2:32:22 PM	R97458
cis-1,3-Dichloropropene	ND	10		μg/L	100 6/14/2023 2:32:22 PM	R97458
1,2-Dibromo-3-chloropropane	ND	20		μg/L	100 6/14/2023 2:32:22 PM	R97458
Dibromochloromethane	ND	10		μg/L	100 6/14/2023 2:32:22 PM	R97458
Dibromomethane	ND	20		μg/L	100 6/14/2023 2:32:22 PM	R97458
1,2-Dichlorobenzene	ND	10		μg/L	100 6/14/2023 2:32:22 PM	R97458
1,3-Dichlorobenzene	ND	10		μg/L	100 6/14/2023 2:32:22 PM	R97458
1,4-Dichlorobenzene	ND	10		μg/L	100 6/14/2023 2:32:22 PM	R97458
Dichlorodifluoromethane	ND	10		μg/L	100 6/14/2023 2:32:22 PM	R97458
1,1-Dichloroethane	ND	10		μg/L	100 6/14/2023 2:32:22 PM	R97458
1,1-Dichloroethene	ND	10		μg/L	100 6/14/2023 2:32:22 PM	R97458

Refer to the QC Summary report and sample login checklist for flagged QC data and preservation information.

Qualifiers:

- \* Value exceeds Maximum Contaminant Level.
- D Sample Diluted Due to Matrix
- H Holding times for preparation or analysis exceeded
- ND Not Detected at the Reporting Limit
- PQL Practical Quanitative Limit
- S % Recovery outside of standard limits. If undiluted results may be estimated.
- B Analyte detected in the associated Method Blank
- E Above Quantitation Range/Estimated Value
   J Analyte detected below quantitation limits
- P Sample pH Not In Range
- RL Reporting Limit

Page 1 of 4

Date Reported: 6/23/2023

## Hall Environmental Analysis Laboratory, Inc.

**CLIENT:** Hilcorp Energy Client Sample ID: Influent All Wells **Project:** Howell M1 **Collection Date:** 6/6/2023 3:05:00 PM Lab ID: 2306415-001 Matrix: AIR Received Date: 6/8/2023 6:25:00 AM

Analyses	Result	RL	Qual Units	DF Date Analyzed	Batch
EPA METHOD 8260B: VOLATILES				Analys	t: <b>RAA</b>
1,2-Dichloropropane	ND	10	μg/L	100 6/14/2023 2:32:22 PM	R97458
1,3-Dichloropropane	ND	10	μg/L	100 6/14/2023 2:32:22 PM	R97458
2,2-Dichloropropane	ND	10	μg/L	100 6/14/2023 2:32:22 PM	R97458
1,1-Dichloropropene	ND	10	μg/L	100 6/14/2023 2:32:22 PM	R97458
Hexachlorobutadiene	ND	10	μg/L	100 6/14/2023 2:32:22 PM	R97458
2-Hexanone	ND	100	μg/L	100 6/14/2023 2:32:22 PM	R97458
Isopropylbenzene	ND	10	μg/L	100 6/14/2023 2:32:22 PM	R97458
4-Isopropyltoluene	ND	10	μg/L	100 6/14/2023 2:32:22 PM	R97458
4-Methyl-2-pentanone	ND	100	μg/L	100 6/14/2023 2:32:22 PM	R97458
Methylene chloride	ND	30	μg/L	100 6/14/2023 2:32:22 PM	R97458
n-Butylbenzene	ND	30	μg/L	100 6/14/2023 2:32:22 PM	R97458
n-Propylbenzene	ND	10	μg/L	100 6/14/2023 2:32:22 PM	R97458
sec-Butylbenzene	ND	10	μg/L	100 6/14/2023 2:32:22 PM	R97458
Styrene	ND	10	μg/L	100 6/14/2023 2:32:22 PM	R97458
tert-Butylbenzene	ND	10	μg/L	100 6/14/2023 2:32:22 PM	R97458
1,1,1,2-Tetrachloroethane	ND	10	μg/L	100 6/14/2023 2:32:22 PM	R97458
1,1,2,2-Tetrachloroethane	ND	10	μg/L	100 6/14/2023 2:32:22 PM	R97458
Tetrachloroethene (PCE)	ND	10	μg/L	100 6/14/2023 2:32:22 PM	R97458
trans-1,2-DCE	ND	10	μg/L	100 6/14/2023 2:32:22 PM	R97458
trans-1,3-Dichloropropene	ND	10	μg/L	100 6/14/2023 2:32:22 PM	R97458
1,2,3-Trichlorobenzene	ND	10	μg/L	100 6/14/2023 2:32:22 PM	R97458
1,2,4-Trichlorobenzene	ND	10	μg/L	100 6/14/2023 2:32:22 PM	R97458
1,1,1-Trichloroethane	ND	10	μg/L	100 6/14/2023 2:32:22 PM	R97458
1,1,2-Trichloroethane	ND	10	μg/L	100 6/14/2023 2:32:22 PM	R97458
Trichloroethene (TCE)	ND	10	μg/L	100 6/14/2023 2:32:22 PM	R97458
Trichlorofluoromethane	ND	10	μg/L	100 6/14/2023 2:32:22 PM	R97458
1,2,3-Trichloropropane	ND	20	μg/L	100 6/14/2023 2:32:22 PM	R97458
Vinyl chloride	ND	10	μg/L	100 6/14/2023 2:32:22 PM	R97458
Xylenes, Total	540	15	μg/L	100 6/14/2023 2:32:22 PM	R97458
Surr: Dibromofluoromethane	71.5	70-130	%Rec	100 6/14/2023 2:32:22 PM	R97458
Surr: 1,2-Dichloroethane-d4	73.6	70-130	%Rec	100 6/14/2023 2:32:22 PM	R97458
Surr: Toluene-d8	106	70-130	%Rec	100 6/14/2023 2:32:22 PM	R97458
Surr: 4-Bromofluorobenzene	94.0	70-130	%Rec	100 6/14/2023 2:32:22 PM	R97458

Refer to the QC Summary report and sample login checklist for flagged QC data and preservation information.

Qualifiers:

- Value exceeds Maximum Contaminant Level.
- D Sample Diluted Due to Matrix
- H Holding times for preparation or analysis exceeded
- ND Not Detected at the Reporting Limit
- PQL Practical Quanitative Limit
- % Recovery outside of standard limits. If undiluted results may be estimated.
- Analyte detected in the associated Method Blank
- Е Above Quantitation Range/Estimated Value
- Analyte detected below quantitation limits
- Sample pH Not In Range
- RL Reporting Limit

Page 2 of 4

Date Reported: 6/23/2023

## Hall Environmental Analysis Laboratory, Inc.

**CLIENT:** Hilcorp Energy Client Sample ID: Influent All Wells **Project:** Howell M1 **Collection Date:** 6/7/2023 2:10:00 PM Lab ID: 2306415-002 Matrix: AIR **Received Date:** 6/8/2023 6:25:00 AM

Analyses	Result	RL	Qual	Units	DF Date Analyzed	Batch
EPA METHOD 8015D: GASOLINE RANGE					Analyst	: JJP
Gasoline Range Organics (GRO)	93000	500	Е	μg/L	100 6/13/2023 2:48:59 PM	GA97399
Surr: BFB	247	15-412		%Rec	100 6/13/2023 2:48:59 PM	GA97399
EPA METHOD 8260B: VOLATILES					Analyst	: RAA
Benzene	190	10		μg/L	100 6/14/2023 2:59:57 PM	R97458
Toluene	730	10		μg/L	100 6/14/2023 2:59:57 PM	R97458
Ethylbenzene	31	10		μg/L	100 6/14/2023 2:59:57 PM	R97458
Methyl tert-butyl ether (MTBE)	ND	10		μg/L	100 6/14/2023 2:59:57 PM	R97458
1,2,4-Trimethylbenzene	ND	10		μg/L	100 6/14/2023 2:59:57 PM	R97458
1,3,5-Trimethylbenzene	ND	10		μg/L	100 6/14/2023 2:59:57 PM	R97458
1,2-Dichloroethane (EDC)	ND	10		μg/L	100 6/14/2023 2:59:57 PM	R97458
1,2-Dibromoethane (EDB)	ND	10		μg/L	100 6/14/2023 2:59:57 PM	R97458
Naphthalene	ND	20		μg/L	100 6/14/2023 2:59:57 PM	R97458
1-Methylnaphthalene	ND	40		μg/L	100 6/14/2023 2:59:57 PM	R97458
2-Methylnaphthalene	ND	40		μg/L	100 6/14/2023 2:59:57 PM	R97458
Acetone	ND	100		μg/L	100 6/14/2023 2:59:57 PM	R97458
Bromobenzene	ND	10		μg/L	100 6/14/2023 2:59:57 PM	R97458
Bromodichloromethane	ND	10		μg/L	100 6/14/2023 2:59:57 PM	R97458
Bromoform	ND	10		μg/L	100 6/14/2023 2:59:57 PM	R97458
Bromomethane	ND	20		μg/L	100 6/14/2023 2:59:57 PM	R97458
2-Butanone	ND	100		μg/L	100 6/14/2023 2:59:57 PM	R97458
Carbon disulfide	ND	100		μg/L	100 6/14/2023 2:59:57 PM	R97458
Carbon tetrachloride	ND	10		μg/L	100 6/14/2023 2:59:57 PM	R97458
Chlorobenzene	ND	10		μg/L	100 6/14/2023 2:59:57 PM	R97458
Chloroethane	ND	20		μg/L	100 6/14/2023 2:59:57 PM	R97458
Chloroform	ND	10		μg/L	100 6/14/2023 2:59:57 PM	R97458
Chloromethane	ND	10		μg/L	100 6/14/2023 2:59:57 PM	R97458
2-Chlorotoluene	ND	10		μg/L	100 6/14/2023 2:59:57 PM	R97458
4-Chlorotoluene	ND	10		μg/L	100 6/14/2023 2:59:57 PM	R97458
cis-1,2-DCE	ND	10		μg/L	100 6/14/2023 2:59:57 PM	R97458
cis-1,3-Dichloropropene	ND	10		μg/L	100 6/14/2023 2:59:57 PM	R97458
1,2-Dibromo-3-chloropropane	ND	20		μg/L	100 6/14/2023 2:59:57 PM	R97458
Dibromochloromethane	ND	10		μg/L	100 6/14/2023 2:59:57 PM	R97458
Dibromomethane	ND	20		μg/L	100 6/14/2023 2:59:57 PM	R97458
1,2-Dichlorobenzene	ND	10		μg/L	100 6/14/2023 2:59:57 PM	R97458
1,3-Dichlorobenzene	ND	10		μg/L	100 6/14/2023 2:59:57 PM	R97458
1,4-Dichlorobenzene	ND	10		μg/L	100 6/14/2023 2:59:57 PM	R97458
Dichlorodifluoromethane	ND	10		μg/L	100 6/14/2023 2:59:57 PM	R97458
1,1-Dichloroethane	ND	10		μg/L	100 6/14/2023 2:59:57 PM	R97458
1,1-Dichloroethene	ND	10		μg/L	100 6/14/2023 2:59:57 PM	R97458

Refer to the QC Summary report and sample login checklist for flagged QC data and preservation information.

Qualifiers:

- Value exceeds Maximum Contaminant Level.
- D Sample Diluted Due to Matrix
- H Holding times for preparation or analysis exceeded
- ND Not Detected at the Reporting Limit
- PQL Practical Quanitative Limit
- % Recovery outside of standard limits. If undiluted results may be estimated.
- Analyte detected in the associated Method Blank
- Е Above Quantitation Range/Estimated Value
- Analyte detected below quantitation limits
- Sample pH Not In Range
- RL Reporting Limit

Page 3 of 4

Date Reported: 6/23/2023

## Hall Environmental Analysis Laboratory, Inc.

CLIENT: Hilcorp Energy

Project: Howell M1

Collection Date: 6/7/2023 2:10:00 PM

Lab ID: 2306415-002

Matrix: AIR

Received Date: 6/8/2023 6:25:00 AM

Analyses	Result	RL	Qual Units	DF Date Analyzed	Batch
EPA METHOD 8260B: VOLATILES				Analysi	: RAA
1,2-Dichloropropane	ND	10	μg/L	100 6/14/2023 2:59:57 PM	R97458
1,3-Dichloropropane	ND	10	μg/L	100 6/14/2023 2:59:57 PM	R97458
2,2-Dichloropropane	ND	10	μg/L	100 6/14/2023 2:59:57 PM	R97458
1,1-Dichloropropene	ND	10	μg/L	100 6/14/2023 2:59:57 PM	R97458
Hexachlorobutadiene	ND	10	μg/L	100 6/14/2023 2:59:57 PM	R97458
2-Hexanone	ND	100	μg/L	100 6/14/2023 2:59:57 PM	R97458
Isopropylbenzene	ND	10	μg/L	100 6/14/2023 2:59:57 PM	R97458
4-Isopropyltoluene	ND	10	μg/L	100 6/14/2023 2:59:57 PM	R97458
4-Methyl-2-pentanone	ND	100	μg/L	100 6/14/2023 2:59:57 PM	R97458
Methylene chloride	ND	30	μg/L	100 6/14/2023 2:59:57 PM	R97458
n-Butylbenzene	ND	30	μg/L	100 6/14/2023 2:59:57 PM	R97458
n-Propylbenzene	ND	10	μg/L	100 6/14/2023 2:59:57 PM	R97458
sec-Butylbenzene	ND	10	μg/L	100 6/14/2023 2:59:57 PM	R97458
Styrene	ND	10	μg/L	100 6/14/2023 2:59:57 PM	R97458
tert-Butylbenzene	ND	10	μg/L	100 6/14/2023 2:59:57 PM	R97458
1,1,1,2-Tetrachloroethane	ND	10	μg/L	100 6/14/2023 2:59:57 PM	R97458
1,1,2,2-Tetrachloroethane	ND	10	μg/L	100 6/14/2023 2:59:57 PM	R97458
Tetrachloroethene (PCE)	ND	10	μg/L	100 6/14/2023 2:59:57 PM	R97458
trans-1,2-DCE	ND	10	μg/L	100 6/14/2023 2:59:57 PM	R97458
trans-1,3-Dichloropropene	ND	10	μg/L	100 6/14/2023 2:59:57 PM	R97458
1,2,3-Trichlorobenzene	ND	10	μg/L	100 6/14/2023 2:59:57 PM	R97458
1,2,4-Trichlorobenzene	ND	10	μg/L	100 6/14/2023 2:59:57 PM	R97458
1,1,1-Trichloroethane	ND	10	μg/L	100 6/14/2023 2:59:57 PM	R97458
1,1,2-Trichloroethane	ND	10	μg/L	100 6/14/2023 2:59:57 PM	R97458
Trichloroethene (TCE)	ND	10	μg/L	100 6/14/2023 2:59:57 PM	R97458
Trichlorofluoromethane	ND	10	μg/L	100 6/14/2023 2:59:57 PM	R97458
1,2,3-Trichloropropane	ND	20	μg/L	100 6/14/2023 2:59:57 PM	R97458
Vinyl chloride	ND	10	μg/L	100 6/14/2023 2:59:57 PM	R97458
Xylenes, Total	320	15	μg/L	100 6/14/2023 2:59:57 PM	R97458
Surr: Dibromofluoromethane	73.2	70-130	%Rec	100 6/14/2023 2:59:57 PM	R97458
Surr: 1,2-Dichloroethane-d4	79.0	70-130	%Rec	100 6/14/2023 2:59:57 PM	R97458
Surr: Toluene-d8	106	70-130	%Rec	100 6/14/2023 2:59:57 PM	R97458
Surr: 4-Bromofluorobenzene	91.5	70-130	%Rec	100 6/14/2023 2:59:57 PM	R97458

Refer to the QC Summary report and sample login checklist for flagged QC data and preservation information.

Qualifiers:

- Value exceeds Maximum Contaminant Level.
- D Sample Diluted Due to Matrix
- H Holding times for preparation or analysis exceeded
- ND Not Detected at the Reporting Limit
- PQL Practical Quanitative Limit
- B Analyte detected in the associated Method Blank
- E Above Quantitation Range/Estimated Value
- J Analyte detected below quantitation limits
- P Sample pH Not In Range
- RL Reporting Limit

Page 4 of 4

Page 45 of 153
Billings, MT 406.252.6325 • Casper, WY 307.235.0515
Gillette, WY 307.686.7175 • Helena, MT 406.442.0711

### ANALYTICAL SUMMARY REPORT

June 22, 2023

Hall Environmental 4901 Hawkins St NE Ste D Albuquerque, NM 87109-4372

Work Order: G23060201
Project Name: 2306415

Energy Laboratories Inc. Gillette WY received the following 2 samples for Hall Environmental on 6/9/2023 for analysis.

			-		
Lab ID	Client Sample ID	Collect Date R	eceive Date	Matrix	Test
G23060201-001	2306415-001B; Influent All Wells	06/06/23 15:05	06/09/23	Gas	Natural Gas Analysis - BTU Natural Gas Analysis - Compressibility Factor Natural Gas Analysis - GPM Natural Gas Analysis - Molecular Weight Natural Gas Analysis - Routine Natural Gas Analysis - Pressure Base Natural Gas Analysis - Psuedo- Critical Pressure Natural Gas Analysis - Psuedo- Critical Temperature Natural Gas Analysis - Specific Gravity Natural Gas Analysis - Temperature Base
G23060201-002	2306415-002B; influent All Wells	06/07/23 14:10	06/09/23	Gas	Same As Above

The analyses presented in this report were performed by Energy Laboratories, Inc., 400 W. Boxelder Rd., Gillette, WY 82718, unless otherwise noted. Any exceptions or problems with the analyses are noted in the report package. Any issues encountered during sample receipt are documented in the Work Order Receipt Checklist.

The results as reported relate only to the item(s) submitted for testing. This report shall be used or copied only in its entirety. Energy Laboratories, Inc. is not responsible for the consequences arising from the use of a partial report.

If you have any questions regarding these tests results, please contact your Project Manager.

Report Approved By:

Date Received: 06/09/23



#### LABORATORY ANALYTICAL REPORT

Prepared by Gillette, WY Branch

Client: Hall Environmental

Project: 2306415 **Report Date:** 06/22/23 **Client Sample ID:** 2306415-001B; Influent All Wells Collection Date: 06/06/23 15:05

Location:

Lab ID: G23060201-001 Sampled By: Not Provided

Analyses	Result Units	Qualifier Method	Analysis Date / By
NATURAL GAS CHROMATOGRAPHIC ANALYSIS REPORT			
Oxygen	3.829 Mol %	GPA 2261	06/21/23 10:04 / blb
Nitrogen	84.594 Mol %	GPA 2261	06/21/23 10:04 / blb
Carbon Dioxide	10.231 Mol %	GPA 2261	06/21/23 10:04 / blb
Hydrogen Sulfide	< 0.001 Mol %	GPA 2261	06/21/23 10:04 / blb
Methane	< 0.001 Mol %	GPA 2261	06/21/23 10:04 / blb
Ethane	< 0.001 Mol %	GPA 2261	06/21/23 10:04 / blb
Propane	< 0.001 Mol %	GPA 2261	06/21/23 10:04 / blb
Isobutane	< 0.001 Mol %	GPA 2261	06/21/23 10:04 / blb
n-Butane	< 0.001 Mol %	GPA 2261	06/21/23 10:04 / blb
Isopentane	0.001 Mol %	GPA 2261	06/21/23 10:04 / blb
n-Pentane	0.003 Mol %	GPA 2261	06/21/23 10:04 / blb
Hexanes plus	1.342 Mol %	GPA 2261	06/21/23 10:04 / blb
GPM @ STD COND/1000 CU.FT., MOISTURE FREE GAS			
GPM Ethane	< 0.0003 gal/MCF	GPA 2261	06/21/23 10:04 / blb
GPM Propane	< 0.0003 gal/MCF	GPA 2261	06/21/23 10:04 / blb
GPM Isobutane	< 0.0003 gal/MCF	GPA 2261	06/21/23 10:04 / blb
GPM n-Butane	< 0.0003 gal/MCF	GPA 2261	06/21/23 10:04 / blb
GPM Isopentane	< 0.0004 gal/MCF	GPA 2261	06/21/23 10:04 / blb
GPM n-Pentane	0.0010 gal/MCF	GPA 2261	06/21/23 10:04 / blb
GPM Hexanes plus	0.5840 gal/MCF	GPA 2261	06/21/23 10:04 / blb
GPM Pentanes plus	0.5860 gal/MCF	GPA 2261	06/21/23 10:04 / blb
GPM Total	0.5860 gal/MCF	GPA 2261	06/21/23 10:04 / blb
CALCULATED PROPERTIES			
Calculation Pressure Base	14.730 psia	GPA 2261	06/21/23 10:04 / blb
Calculation Temperature Base	60 °F	GPA 2261	06/21/23 10:04 / blb
Compressibility Factor, Z	0.99900 unitless	GPA 2261	06/21/23 10:04 / blb
Molecular Weight	30.66 unitless	GPA 2261	06/21/23 10:04 / blb
Pseudo-critical Pressure, psia	561 psia	GPA 2261	06/21/23 10:04 / blb
Pseudo-critical Temperature, deg R	272 deg R	GPA 2261	06/21/23 10:04 / blb
Specific Gravity (air=1.000)	1.062 unitless	GPA 2261	06/21/23 10:04 / blb
Gross BTU per cu ft @ std cond, dry	69.21 BTU/cu ft	GPA 2261	06/21/23 10:04 / blb
Gross BTU per cu ft @ std cond, wet	68.01 BTU/cu ft	GPA 2261	06/21/23 10:04 / blb

RL - Analyte Reporting Limit Report MCL - Maximum Contaminant Level

Definitions: QCL - Quality Control Limit ND - Not detected at the Reporting Limit (RL)

Date Received: 06/09/23

#### LABORATORY ANALYTICAL REPORT

Prepared by Gillette, WY Branch

Client: Hall Environmental

Project: 2306415 **Report Date:** 06/22/23 **Client Sample ID:** 2306415-002B; influent All Wells Collection Date: 06/07/23 14:10

Location:

Lab ID: G23060201-002 Sampled By: Not Provided

Analyses	Result Units	Qualifier Method	Analysis Date / By
NATURAL GAS CHROMATOGRAPHIC ANALYSIS REPORT			
Oxygen	8.067 Mol %	GPA 2261	06/21/23 10:19 / blb
Nitrogen	82.670 Mol %	GPA 2261	06/21/23 10:19 / blb
Carbon Dioxide	8.124 Mol %	GPA 2261	06/21/23 10:19 / blb
Hydrogen Sulfide	< 0.001 Mol %	GPA 2261	06/21/23 10:19 / blb
Methane	< 0.001 Mol %	GPA 2261	06/21/23 10:19 / blb
Ethane	< 0.001 Mol %	GPA 2261	06/21/23 10:19 / blb
Propane	< 0.001 Mol %	GPA 2261	06/21/23 10:19 / blb
Isobutane	< 0.001 Mol %	GPA 2261	06/21/23 10:19 / blb
n-Butane	< 0.001 Mol %	GPA 2261	06/21/23 10:19 / blb
Isopentane	< 0.001 Mol %	GPA 2261	06/21/23 10:19 / blb
n-Pentane	0.002 Mol %	GPA 2261	06/21/23 10:19 / blb
Hexanes plus	1.137 Mol %	GPA 2261	06/21/23 10:19 / blb
GPM @ STD COND/1000 CU.FT., MOISTURE FREE GAS			
GPM Ethane	< 0.0003 gal/MCF	GPA 2261	06/21/23 10:19 / blb
GPM Propane	< 0.0003 gal/MCF	GPA 2261	06/21/23 10:19 / blb
GPM Isobutane	< 0.0003 gal/MCF	GPA 2261	06/21/23 10:19 / blb
GPM n-Butane	< 0.0003 gal/MCF	GPA 2261	06/21/23 10:19 / blb
GPM Isopentane	< 0.0004 gal/MCF	GPA 2261	06/21/23 10:19 / blb
GPM n-Pentane	0.0010 gal/MCF	GPA 2261	06/21/23 10:19 / blb
GPM Hexanes plus	0.4950 gal/MCF	GPA 2261	06/21/23 10:19 / blb
GPM Pentanes plus	0.4960 gal/MCF	GPA 2261	06/21/23 10:19 / blb
GPM Total	0.4960 gal/MCF	GPA 2261	06/21/23 10:19 / blb
CALCULATED PROPERTIES			
Calculation Pressure Base	14.730 psia	GPA 2261	06/21/23 10:19 / blb
Calculation Temperature Base	60 °F	GPA 2261	06/21/23 10:19 / blb
Compressibility Factor, Z	0.99900 unitless	GPA 2261	06/21/23 10:19 / blb
Molecular Weight	30.36 unitless	GPA 2261	06/21/23 10:19 / blb
Pseudo-critical Pressure, psia	559 psia	GPA 2261	06/21/23 10:19 / blb
Pseudo-critical Temperature, deg R	266 deg R	GPA 2261	06/21/23 10:19 / blb
Specific Gravity (air=1.000)	1.052 unitless	GPA 2261	06/21/23 10:19 / blb
Gross BTU per cu ft @ std cond, dry	58.56 BTU/cu ft	GPA 2261	06/21/23 10:19 / blb
Gross BTU per cu ft @ std cond, wet	57.55 BTU/cu ft	GPA 2261	06/21/23 10:19 / blb

RL - Analyte Reporting Limit Report MCL - Maximum Contaminant Level

Definitions: QCL - Quality Control Limit ND - Not detected at the Reporting Limit (RL)



## **QA/QC Summary Report**

Prepared by Gillette, WY Branch

Client: Hall Environmental Work Order: G23060201 Report Date: 06/22/23

Ciletit.	Tiali Environinental				WOIR Older.	02300	00201	ivehoi	i Date.	00/22/23	
Analyte		Count	Result	Units	RL	%REC	Low Limit	High Limit	RPD	RPDLimit	Qual
Method:	GPA 2261								An	alytical Run	: R277757
Lab ID:	ICV-2306210937	12 Initia	l Calibrati	on Verificat	tion Standard					06/21	/23 09:37
Oxygen			0.381	Mol %	0.001	95	75	110			
Nitrogen			5.051	Mol %	0.001	101	90	110			
Carbon D	ioxide		4.887	Mol %	0.001	98	90	110			
Hydrogen	Sulfide		0.132	Mol %	0.001	133	100	136			
Methane			73.295	Mol %	0.001	100	90	110			
Ethane			5.005	Mol %	0.001	101	90	110			
Propane			5.011	Mol %	0.001	100	90	110			
Isobutane	)		1.984	Mol %	0.001	99	90	110			
n-Butane			1.966	Mol %	0.001	98	90	110			
Isopentan	ne		0.985	Mol %	0.001	98	90	110			
n-Pentane	е		0.996	Mol %	0.001	100	90	110			
Hexanes	plus		0.307	Mol %	0.001	102	90	110			
Lab ID:	CCV-2306210945	12 Cont	inuing Ca	libration Ve	erification Standa	rd				06/21	/23 09:45
Oxygen			0.594	Mol %	0.001	99	90	110			
Nitrogen			1.296	Mol %	0.001	93	85	110			
Carbon Di	ioxide		0.945	Mol %	0.001	95	90	110			
Hydrogen	Sulfide		0.026	Mol %	0.001	104	70	130			
Methane			93.588	Mol %	0.001	100	90	110			
Ethane			1.011	Mol %	0.001	101	90	110			
Propane			1.008	Mol %	0.001	101	90	110			
Isobutane	<u> </u>		0.491	Mol %	0.001	98	90	110			
n-Butane			0.490	Mol %	0.001	98	90	110			
Isopentan	ne.		0.198	Mol %	0.001	99	90	110			
n-Pentane			0.199	Mol %	0.001	99	90	110			
Hexanes			0.154	Mol %	0.001	103	90	110			
Method:	GPA 2261									Batch	: R277757
Lab ID:	G23060201-001ADUP	12 Sam	ple Duplic	ate			Run: Variar	GC_230621A		06/21	/23 10:09
Oxygen			3.822	Mol %	0.001				0.2	10	
Nitrogen			84.561	Mol %	0.001				0	10	
Carbon D	ioxide		10.235	Mol %	0.001				0	10	
Hydrogen			< 0.001	Mol %	0.001					10	
Methane			< 0.001	Mol %	0.001					10	
Ethane			< 0.001	Mol %	0.001					10	
Propane			< 0.001	Mol %	0.001					10	
Isobutane	<u> </u>		< 0.001	Mol %	0.001					10	
n-Butane			< 0.001	Mol %	0.001					10	
	ne.		0.001	Mol %	0.001				0.0	10	
Isopentan				Mol %	0.001				0.0	10	
Isopentan			0.003						0.0		
Isopentan n-Pentane Hexanes	е		0.003 1.378	Mol %	0.001				2.6	10	
n-Pentane	е	• 12 Sam	1.378	Mol %			Run: Variar	n GC_230621A	2.6		/23 10:23
n-Pentane Hexanes   Lab ID:	e plus	• 12 Sam	1.378 ple Duplic	Mol % ate	0.001		Run: Variar	n GC_230621A			/23 10:23
n-Pentanes	e plus	• 12 Sam	1.378	Mol %			Run: Variar	ı GC_230621A	2.6 0.1 0	06/21	/23 10:23

Qualifiers:

RL - Analyte Reporting Limit

ND - Not detected at the Reporting Limit (RL)



## **QA/QC Summary Report**

Prepared by Gillette, WY Branch

Client: Hall Environmental Work Order: G23060201 Report Date: 06/22/23

Analyte		Count	Result	Units	RL	%REC Low Limit	High Limit	RPD	RPDLimit	Qual
Method: Gl	PA 2261								Batch:	R277757
Lab ID: G23	3060201-002ADUP	12 Sar	mple Duplic	ate		Run: Varian	GC_230621A		06/21/	23 10:23
Hydrogen Sulfi	ide		< 0.001	Mol %	0.001				10	
Methane			< 0.001	Mol %	0.001				10	
Ethane			< 0.001	Mol %	0.001				10	
Propane			< 0.001	Mol %	0.001				10	
Isobutane			< 0.001	Mol %	0.001				10	
n-Butane			< 0.001	Mol %	0.001				10	
Isopentane			< 0.001	Mol %	0.001				10	
n-Pentane			0.002	Mol %	0.001			0.0	10	
Hexanes plus			1.131	Mol %	0.001			0.5	10	

Qualifiers:

RL - Analyte Reporting Limit

ND - Not detected at the Reporting Limit (RL)



Trust our People. Trust our Data. www.energylab.com Billings, MT **406.252.6325** • Casper, WY **307.235.0515** Gillette, WY **307.686.7175** • Helena, MT **406.442.0711** 

## **Work Order Receipt Checklist**

## Hall Environmental

Login completed by: Casey A. Mondle

## G23060201

Date Received: 6/9/2023

gp					
Reviewed by:	cjohnson		Red	eived by: cam	
Reviewed Date:	6/12/2023		Carr	ier name: FedEx	
Shipping container/cooler in	good condition?	Yes √	No 🗌	Not Present	
Custody seals intact on all sh	nipping container(s)/cooler(s)?	Yes	No 🗌	Not Present ✓	
Custody seals intact on all sa	ample bottles?	Yes	No 🗌	Not Present ✓	
Chain of custody present?		Yes ✓	No 🗌		
Chain of custody signed whe	en relinquished and received?	Yes ✓	No 🗌		
Chain of custody agrees with	n sample labels?	Yes ✓	No 🗌		
Samples in proper container	/bottle?	Yes ✓	No 🗌		
Sample containers intact?		Yes ✓	No 🗌		
Sufficient sample volume for	indicated test?	Yes ✓	No 🗌		
All samples received within h (Exclude analyses that are couch as pH, DO, Res Cl, Su	onsidered field parameters	Yes 🔽	No 🗌		
Temp Blank received in all sl	hipping container(s)/cooler(s)?	Yes	No 🗌	Not Applicable 🗹	
Container/Temp Blank tempe	erature:	N/A°C No Ice			
Containers requiring zero heabubble that is <6mm (1/4").	adspace have no headspace or	Yes	No 🗌	No VOA vials submitted	$\checkmark$
Water - pH acceptable upon	receipt?	Yes	No 🗌	Not Applicable 🗹	

## **Standard Reporting Procedures:**

Lab measurement of analytes considered field parameters that require analysis within 15 minutes of sampling such as pH, Dissolved Oxygen and Residual Chlorine, are qualified as being analyzed outside of recommended holding time.

Solid/soil samples are reported on a wet weight basis (as received) unless specifically indicated. If moisture corrected, data units are typically noted as –dry. For agricultural and mining soil parameters/characteristics, all samples are dried and ground prior to sample analysis.

The reference date for Radon analysis is the sample collection date. The reference date for all other Radiochemical analyses is the analysis date. Radiochemical precision results represent a 2-sigma Total Measurement Uncertainty.

#### **Contact and Corrective Action Comments:**

Return cooler fee charges have been split with a subsequent workorder-Chantel S. Johnson 06/12/2023

	_	
LAROBATORY	ANALYSIS	ENVIRONMENTAL

G2304020 )

CHAIN OF CUSTODY RECORD

Hall Environmental Analysis Laboratory
4901 Hawkins NE
Albuquerque, NM 87109
TEL 505-345-3975
FAX 505-345-4107

Website www hallenvironmental com

		1 Fixed Gases	6/7/2023 2:10:00 PM 1: Fixed Gases	Air	TEDLAR	2  2306415-002B Influent All Wells	2  2
		1 Fixed Gases	6/6/2023 3:05:00 PM	Ar.	TEDLAR	2306415-001B Influent All Wells	1 23
ANALYTICAL COMMENTS	ANALYTICA	<u>айзиілтиоэ</u>	COLLECTION  IX: DATE	MATRIX	BOTTLE TYPB	SAMPLE CLIENT SAMPLE ID	ПЪМ
		3 2 2 2	360			CITY, STATE, ZIP Gillette, WY 82718	CITY, STA
	EMAIL	-	ACCOUNT #		10 to	3S 400 W Boxelder Rd	ADDRESS
	FAX	(866) 686-7175	PHONE	ies	Energy Laboratories	SUB CONTRATOR Energy Labs-Gillette COMPANY	SUB CONT

TAT:	Relinquished By Dair	Radimentative By Date Patricular Date	
RUSH Next BD	ite Time Received By	Ite 6/8/2023 Time 10:23 AM Received By 10:00 AM Received By	
2nd BD [] 3rd BD ]	. Date: Time	Date Time 0	
Temp of samples C Attempt to Cool?	FOR LAB USE ONLY	REPORT TRANSMITTAL DESIRED: HARDCOPY (extra cost)	



Hall Environmental Analysis Laboratory 4901 Hawkins NE Albuquerque, NM 87109 TEL: 505-345-3975 FAX: 505-345-4107

## Sample Log-In Check List

		Website: www	.hallenvironm	ental.com			
Client Name:	Hilcorp Energy	Work Order Numb	per: 2306415			RcptNo	: 1
Received By:	Tracy Casarrubias	6/8/2023 6:25:00 AM	М				
Completed By:	Tracy Casarrubias	6/8/2023 10:18:31 A	ΛM				
Reviewed By:	Ome	6/8/23					
Chain of Custo	od <u>y</u>						
1. Is Chain of Cus	stody complete?		Yes 🗌	No	$\checkmark$	Not Present	
2. How was the sa	ample delivered?		<u>Courier</u>				
<u>Log In</u> 3. Was an attemp	it made to cool the sample	es?	Yes 🗌	No		na 🗹	
			_				
4. Were all sample	es received at a temperatu	ure of >0° C to 6.0°C	Yes 📙	No		NA 🗹	
5. Sample(s) in pr	oper container(s)?		Yes 🗹	No			
6. Sufficient sample	le volume for indicated tes	st(s)?	Yes 🗹	No			
7. Are samples (ex	cept VOA and ONG) prop	perly preserved?	Yes 🗸	No			
8. Was preservativ	ve added to bottles?		Yes 🗌	No	V	NA 🗌	
9. Received at least	st 1 vial with headspace <	1/4" for AQ VOA?	Yes 🗌	No		NA 🗹	
	ole containers received bro		Yes	No	V		
						# of preserved bottles checked	
11.Does paperwork	match bottle labels?		Yes 🗹	No		for pH:	
(Note discrepan	cies on chain of custody)				_		r >12 unless noted)
	rrectly identified on Chain	Ť.	Yes 🗹	No	Ц	Adjusted?	
	analyses were requested?		Yes 🗹	No			11010
-	times able to be met? tomer for authorization.)		Yes 🗸	No	Ц	Checked by:	Ju6/8/2:
Special Handlin	ng (if applicable)				•		
15. Was client notif	fied of all discrepancies wi	ith this order?	Yes 🗌	No		NA 🗹	
Person N	otified:	Date:			-		
By Whom	n:	Via:	eMail [	Phone	Fax	☐ In Person	
Regarding	g:			****	-		
		ss,phone number and Ema	ail are missin	g on COC- Ti	MC 6/	8/23	
16. Additional rema							
17. <u>Cooler Inform</u>	ation					1	

Cooler No	Temp <sup>o</sup> C	Condition	Seal Intact	Seal No	Seal Date	Signed By
1	N/A	Good	Yes		_	-

Received by OCD: 10/13/2023 9:29:22 AM

Chain-of-Custody Record	l urn-Around I ime:	HALL FNVTRONMENTAL
Client: Hilzorp Gueray (0	X Standard □ Rush	ANALYSIS LABORATORY
e Kauf		www.hallenvironmental.com
Mailing Address:	Howell / I#1	4901 Hawkins NE - Albuquerque, NM 87109
	Project #:	Tel. 505-345-3975 Fax 505-345-4107
Phone #:		Analysis Request
email or Fax#:	Project Manager:	(O)
ö	Street Hyde	SIMS SIMS CB.≉
		0RO 32 P 32 P 32, F
Accreditation: ☐ Az Compliance ☐ NELAC ☐ Other	Sampler: Desmy Duryy	308/23 808/25 10.4.0 8 504.1 8 00.0 18 18 19 19 19 19 19 19 19 19 19 19 19 19 19
ype)		od : bo
	Cooler Temp <sub>(Including CF)</sub> : NA (°C)	estideth Methary 83 8 Ma 3r, JOA JOH Gem
ļ	-	7 EDB (M 2081 P 2081 P 2081 P 2082 (S 3270 (S 3270 (S
(4.23 1505 Av Tiffwort All 12115	2-11 Tesher NA OOI	
IM 10 Air	XX	X
	)	
Date: Time: Relinquished by C. 7.23 IL 38	Received by: Via: Date Time	Remarks: Shyde
Time: Relinquis	Received by: Via. County Date Time?	1
11/23   1 8 Cl   Cl   Cl   Cl   Cl   Cl   Cl   Cl		coredited laboratories. This serves as notice of this possibility. Any sub-contracted data will be clearly notated on the analytical report.



Hall Environmental Analysis Laboratory 4901 Hawkins NE Albuquerque, NM 87109 TEL: 505-345-3975 FAX: 505-345-4107 Website: www.hallenvironmental.com

June 30, 2023

Stuart Hyde HILCORP ENERGY PO Box 4700 Farmington, NM 87499

TEL: (505) 564-0733

FAX:

RE: Howell M 1 OrderNo.: 2306811

#### Dear Stuart Hyde:

Hall Environmental Analysis Laboratory received 1 sample(s) on 6/15/2023 for the analyses presented in the following report.

These were analyzed according to EPA procedures or equivalent. To access our accredited tests please go to www.hallenvironmental.com or the state specific web sites. In order to properly interpret your results, it is imperative that you review this report in its entirety. See the sample checklist and/or the Chain of Custody for information regarding the sample receipt temperature and preservation. Data qualifiers or a narrative will be provided if the sample analysis or analytical quality control parameters require a flag. When necessary, data qualifiers are provided on both the sample analysis report and the QC summary report, both sections should be reviewed. All samples are reported, as received, unless otherwise indicated. Lab measurement of analytes considered field parameters that require analysis within 15 minutes of sampling such as pH and residual chlorine are qualified as being analyzed outside of the recommended holding time.

Please don't hesitate to contact HEAL for any additional information or clarifications.

ADHS Cert #AZ0682 -- NMED-DWB Cert #NM9425 -- NMED-Micro Cert #NM0901

Sincerely,

Andy Freeman

Laboratory Manager

andyl

4901 Hawkins NE

Albuquerque, NM 87109

Date Reported: 6/30/2023

## Hall Environmental Analysis Laboratory, Inc.

CLIENT: HILCORP ENERGYClient Sample ID: Influent All WellsProject: Howell M 1Collection Date: 6/13/2023 2:20:00 PMLab ID: 2306811-001Matrix: AIRReceived Date: 6/15/2023 7:00:00 AM

Analyses	Result	RL Qua	al Units	DF	Date Analyzed
EPA METHOD 8015D: GASOLINE RANGE					Analyst: <b>JJP</b>
Gasoline Range Organics (GRO)	39000	500	μg/L	100	6/21/2023 1:29:27 PM
Surr: BFB	240	15-412	%Rec	100	6/21/2023 1:29:27 PM
EPA METHOD 8260B: VOLATILES					Analyst: CCM
Benzene	87	5.0	μg/L	50	6/23/2023 2:35:00 PM
Toluene	430	5.0	μg/L	50	6/23/2023 2:35:00 PM
Ethylbenzene	31	5.0	μg/L	50	6/23/2023 2:35:00 PM
Methyl tert-butyl ether (MTBE)	ND	5.0	μg/L	50	6/23/2023 2:35:00 PM
1,2,4-Trimethylbenzene	15	5.0	μg/L	50	6/23/2023 2:35:00 PM
1,3,5-Trimethylbenzene	16	5.0	μg/L	50	6/23/2023 2:35:00 PM
1,2-Dichloroethane (EDC)	ND	5.0	μg/L	50	6/23/2023 2:35:00 PM
1,2-Dibromoethane (EDB)	ND	5.0	μg/L	50	6/23/2023 2:35:00 PM
Naphthalene	ND	10	μg/L	50	6/23/2023 2:35:00 PM
1-Methylnaphthalene	ND	20	μg/L	50	6/23/2023 2:35:00 PM
2-Methylnaphthalene	ND	20	μg/L	50	6/23/2023 2:35:00 PM
Acetone	ND	50	μg/L	50	6/23/2023 2:35:00 PM
Bromobenzene	ND	5.0	μg/L	50	6/23/2023 2:35:00 PM
Bromodichloromethane	ND	5.0	μg/L	50	6/23/2023 2:35:00 PM
Bromoform	ND	5.0	μg/L	50	6/23/2023 2:35:00 PM
Bromomethane	ND	10	μg/L	50	6/23/2023 2:35:00 PM
2-Butanone	ND	50	μg/L	50	6/23/2023 2:35:00 PM
Carbon disulfide	ND	50	μg/L	50	6/23/2023 2:35:00 PM
Carbon tetrachloride	ND	5.0	μg/L	50	6/23/2023 2:35:00 PM
Chlorobenzene	ND	5.0	μg/L	50	6/23/2023 2:35:00 PM
Chloroethane	ND	10	μg/L	50	6/23/2023 2:35:00 PM
Chloroform	ND	5.0	μg/L	50	6/23/2023 2:35:00 PM
Chloromethane	ND	5.0	μg/L	50	6/23/2023 2:35:00 PM
2-Chlorotoluene	ND	5.0	μg/L	50	6/23/2023 2:35:00 PM
4-Chlorotoluene	ND	5.0	μg/L	50	6/23/2023 2:35:00 PM
cis-1,2-DCE	ND	5.0	μg/L	50	6/23/2023 2:35:00 PM
cis-1,3-Dichloropropene	ND	5.0	μg/L	50	6/23/2023 2:35:00 PM
1,2-Dibromo-3-chloropropane	ND	10	μg/L	50	6/23/2023 2:35:00 PM
Dibromochloromethane	ND	5.0	μg/L	50	6/23/2023 2:35:00 PM
Dibromomethane	ND	10	μg/L	50	6/23/2023 2:35:00 PM
1,2-Dichlorobenzene	ND	5.0	μg/L	50	6/23/2023 2:35:00 PM
1,3-Dichlorobenzene	ND	5.0	μg/L	50	6/23/2023 2:35:00 PM
1,4-Dichlorobenzene	ND	5.0	μg/L	50	6/23/2023 2:35:00 PM
Dichlorodifluoromethane	ND	5.0	μg/L	50	6/23/2023 2:35:00 PM
1,1-Dichloroethane	ND	5.0	μg/L	50	6/23/2023 2:35:00 PM
1,1-Dichloroethene	ND	5.0	μg/L	50	6/23/2023 2:35:00 PM

Refer to the QC Summary report and sample login checklist for flagged QC data and preservation information.

Qualifiers:

- \* Value exceeds Maximum Contaminant Level.
- D Sample Diluted Due to Matrix
- H Holding times for preparation or analysis exceeded
- ND Not Detected at the Reporting Limit
- PQL Practical Quanitative Limit
- S % Recovery outside of standard limits. If undiluted results may be estimated.
- B Analyte detected in the associated Method Blank
- E Above Quantitation Range/Estimated Value
- J Analyte detected below quantitation limits
- P Sample pH Not In Range
- RL Reporting Limit

Page 1 of 2

Date Reported: 6/30/2023

## Hall Environmental Analysis Laboratory, Inc.

CLIENT: HILCORP ENERGY

Project: Howell M 1

Collection Date: 6/13/2023 2:20:00 PM

Lab ID: 2306811-001

Matrix: AIR

Received Date: 6/15/2023 7:00:00 AM

Analyses	Result	RL Qu	al Units	DF	Date Analyzed
EPA METHOD 8260B: VOLATILES					Analyst: CCM
1,2-Dichloropropane	ND	5.0	μg/L	50	6/23/2023 2:35:00 PM
1,3-Dichloropropane	ND	5.0	μg/L	50	6/23/2023 2:35:00 PM
2,2-Dichloropropane	ND	5.0	μg/L	50	6/23/2023 2:35:00 PM
1,1-Dichloropropene	ND	5.0	μg/L	50	6/23/2023 2:35:00 PM
Hexachlorobutadiene	ND	5.0	μg/L	50	6/23/2023 2:35:00 PM
2-Hexanone	ND	50	μg/L	50	6/23/2023 2:35:00 PM
Isopropylbenzene	ND	5.0	μg/L	50	6/23/2023 2:35:00 PM
4-Isopropyltoluene	ND	5.0	μg/L	50	6/23/2023 2:35:00 PM
4-Methyl-2-pentanone	ND	50	μg/L	50	6/23/2023 2:35:00 PM
Methylene chloride	ND	15	μg/L	50	6/23/2023 2:35:00 PM
n-Butylbenzene	ND	15	μg/L	50	6/23/2023 2:35:00 PM
n-Propylbenzene	ND	5.0	μg/L	50	6/23/2023 2:35:00 PM
sec-Butylbenzene	ND	5.0	μg/L	50	6/23/2023 2:35:00 PM
Styrene	ND	5.0	μg/L	50	6/23/2023 2:35:00 PM
tert-Butylbenzene	ND	5.0	μg/L	50	6/23/2023 2:35:00 PM
1,1,1,2-Tetrachloroethane	ND	5.0	μg/L	50	6/23/2023 2:35:00 PM
1,1,2,2-Tetrachloroethane	ND	5.0	μg/L	50	6/23/2023 2:35:00 PM
Tetrachloroethene (PCE)	ND	5.0	μg/L	50	6/23/2023 2:35:00 PM
trans-1,2-DCE	ND	5.0	μg/L	50	6/23/2023 2:35:00 PM
trans-1,3-Dichloropropene	ND	5.0	μg/L	50	6/23/2023 2:35:00 PM
1,2,3-Trichlorobenzene	ND	5.0	μg/L	50	6/23/2023 2:35:00 PM
1,2,4-Trichlorobenzene	ND	5.0	μg/L	50	6/23/2023 2:35:00 PM
1,1,1-Trichloroethane	ND	5.0	μg/L	50	6/23/2023 2:35:00 PM
1,1,2-Trichloroethane	ND	5.0	μg/L	50	6/23/2023 2:35:00 PM
Trichloroethene (TCE)	ND	5.0	μg/L	50	6/23/2023 2:35:00 PM
Trichlorofluoromethane	ND	5.0	μg/L	50	6/23/2023 2:35:00 PM
1,2,3-Trichloropropane	ND	10	μg/L	50	6/23/2023 2:35:00 PM
Vinyl chloride	ND	5.0	μg/L	50	6/23/2023 2:35:00 PM
Xylenes, Total	360	7.5	μg/L	50	6/23/2023 2:35:00 PM
Surr: Dibromofluoromethane	98.3	70-130	%Rec	50	6/23/2023 2:35:00 PM
Surr: 1,2-Dichloroethane-d4	89.5	70-130	%Rec	50	6/23/2023 2:35:00 PM
Surr: Toluene-d8	127	70-130	%Rec	50	6/23/2023 2:35:00 PM
Surr: 4-Bromofluorobenzene	106	70-130	%Rec	50	6/23/2023 2:35:00 PM

Refer to the QC Summary report and sample login checklist for flagged QC data and preservation information.

Qualifiers:

- Value exceeds Maximum Contaminant Level.
- D Sample Diluted Due to Matrix
- H Holding times for preparation or analysis exceeded
- ND Not Detected at the Reporting Limit
- PQL Practical Quanitative Limit
- S % Recovery outside of standard limits. If undiluted results may be estimated.
- B Analyte detected in the associated Method Blank
- E Above Quantitation Range/Estimated Value
- J Analyte detected below quantitation limits
- P Sample pH Not In Range
- RL Reporting Limit

Page 2 of 2

#### ANALYTICAL SUMMARY REPORT

June 22, 2023

Hall Environmental 4901 Hawkins St NE Ste D Albuquerque, NM 87109-4372

Work Order:

B23061531

Quote ID: B15626

Project Name:

Not Indicated

Energy Laboratories Inc Billings MT received the following 1 sample for Hall Environmental on 6/16/2023 for analysis.

Lab ID	Client Sample ID	Collect Date Ro	eceive Date	Matrix	Test
B23061531-001	2306811-001B, Influent All Wells	06/13/23 14:20	06/16/23	Air	Air Correction Calculations Appearance and Comments Calculated Properties GPM @ std cond,/1000 cu. ft., moist. Free Natural Gas Analysis Specific Gravity @ 60/60

The analyses presented in this report were performed by Energy Laboratories, Inc., 1120 S 27th St., Billings, MT 59101, unless otherwise noted. Any exceptions or problems with the analyses are noted in the report package. Any issues encountered during sample receipt are documented in the Work Order Receipt Checklist.

The results as reported relate only to the item(s) submitted for testing. This report shall be used or copied only in its entirety. Energy Laboratories, Inc. is not responsible for the consequences arising from the use of a partial report.

If you have any questions regarding these test results, please contact your Project Manager.

Report Approved By:

#### LABORATORY ANALYTICAL REPORT

Prepared by Billings, MT Branch

Client:Hall EnvironmentalReport Date: 06/22/23Project:Not IndicatedCollection Date: 06/13/23 14:20Lab ID:B23061531-001DateReceived: 06/16/23Client Sample ID:2306811-001B, Influent All WellsMatrix: Air

analyses	Result		Qualifiers	RL	OCI	Method	Analysis Date / By
		Onits	Qualifiers	IVE.	QUL	Metriou	Analysis Date / Dy
SAS CHROMATOGRAPHY ANALYSIS R	<b>EPORT</b>						
Oxygen	19.30	Mol %		0.01		GPA 2261-95	06/19/23 11:23 / jrj
litrogen	78.23	Mol %		0.01		GPA 2261-95	06/19/23 11:23 / jrj
Carbon Dioxide	2.47	Mol %		0.01		GPA 2261-95	06/19/23 11:23 / jrj
lydrogen Sulfide	< 0.01	Mol %		0.01		GPA 2261-95	06/19/23 11:23 / jrj
Methane (	< 0.01	Mol %		0.01		GPA 2261-95	06/19/23 11:23 / jrj
Ethane	< 0.01	Mol %		0.01		GPA 2261-95	06/19/23 11:23 / jrj
Propane	< 0.01	Mol %		0.01		GPA 2261-95	06/19/23 11:23 / jrj
sobutane	<0.01	Mol %		0.01		GPA 2261-95	06/19/23 11:23 / jrj
-Butane	< 0.01	Mol %		0.01		GPA 2261-95	06/19/23 11:23 / jrj
sopentane	< 0.01	Mol %		0.01		GPA 2261-95	06/19/23 11:23 / jrj
-Pentane	< 0.01	Mol %		0.01		GPA 2261-95	06/19/23 11:23 / jrj
lexanes plus	<0.01	Mol %		0.01		GPA 2261-95	06/19/23 11:23 / jrj
Propane	< 0.001	gpm		0.001		GPA 2261-95	06/19/23 11:23 / jrj
sobutane	< 0.001	gpm		0.001		GPA 2261-95	06/19/23 11:23 / jrj
-Butane	< 0.001	gpm		0.001		GPA 2261-95	06/19/23 11:23 / jrj
sopentane	< 0.001	gpm		0.001		GPA 2261-95	06/19/23 11:23 / jrj
-Pentane	< 0.001	gpm		0.001		GPA 2261-95	06/19/23 11:23 / jrj
łexanes plus	< 0.001	gpm		0.001		GPA 2261-95	06/19/23 11:23 / jrj
SPM Total	< 0.001	gpm		0.001		GPA 2261-95	06/19/23 11:23 / jrj
SPM Pentanes plus	< 0.001	gpm		0.001		GPA 2261-95	06/19/23 11:23 / jrj
CALCULATED PROPERTIES							
Gross BTU per cu ft @ Std Cond. (HHV)	ND			1		GPA 2261-95	06/19/23 11:23 / jrj
let BTU per cu ft @ std cond. (LHV)	ND			1		GPA 2261-95	06/19/23 11:23 / jrj
Pseudo-critical Pressure, psia	553			1		GPA 2261-95	06/19/23 11:23 / jrj
Pseudo-critical Temperature, deg R	245			1		GPA 2261-95	06/19/23 11:23 / jrj
Specific Gravity @ 60/60F	1.01			0.001		D3588-81	06/19/23 11:23 / jrj
sir, %	88.18			0.01		GPA 2261-95	06/19/23 11:23 / jrj
- The analysis was not corrected for air.							
COMMENTS							

<sup>-</sup> BTU, GPM, and specific gravity are corrected for deviation from ideal gas behavior.

Report RL - Analyte Reporting Limit MCL - Maximum Contaminant Level

**Definitions:** QCL - Quality Control Limit ND - Not detected at the Reporting Limit (RL)

06/19/23 11:23 / jrj

<sup>-</sup> GPM = gallons of liquid at standard conditions per 1000 cu. ft. of moisture free gas @ standard conditions.

<sup>-</sup> To convert BTU to a water-saturated basis @ standard conditions, multiply by 0.9825.

<sup>-</sup> Standard conditions: 60 F & 14.73 psi on a dry basis.



## **QA/QC Summary Report**

Prepared by Billings, MT Branch

Client: Hall Environmental Work Order: B23061531 Report Date: 06/22/23

Analyte		Count	Result	Units	RL	%REC I	Low Limit	High Limit	RPD	RPDLimit	Qual
Method:	GPA 2261-95									Batch:	R403974
Lab ID:	B23061530-001ADUP	12 Saı	mple Duplic	ate		F	Run: GCNG	A-B_230619A		06/19/	23 10:57
Oxygen			21.5	Mol %	0.01				0	20	
Nitrogen			77.9	Mol %	0.01				0	20	
Carbon Di	ioxide		0.64	Mol %	0.01				1.6	20	
Hydrogen	Sulfide		< 0.01	Mol %	0.01					20	
Methane			< 0.01	Mol %	0.01					20	
Ethane			< 0.01	Mol %	0.01					20	
Propane			< 0.01	Mol %	0.01					20	
Isobutane			< 0.01	Mol %	0.01					20	
n-Butane			< 0.01	Mol %	0.01					20	
Isopentan	е		< 0.01	Mol %	0.01					20	
n-Pentane	e		< 0.01	Mol %	0.01					20	
Hexanes p	plus		<0.01	Mol %	0.01					20	
Lab ID:	LCS061923	11 Lat	ooratory Cor	ntrol Sample		F	Run: GCNG	A-B_230619A		06/19/	23 12:42
Oxygen			0.61	Mol %	0.01	122	70	130			
Nitrogen			5.99	Mol %	0.01	100	70	130			
Carbon Di	ioxide		0.99	Mol %	0.01	100	70	130			
Methane			74.2	Mol %	0.01	99	70	130			
Ethane			6.01	Mol %	0.01	100	70	130			
Propane			5.42	Mol %	0.01	110	70	130			
Isobutane			1.99	Mol %	0.01	99	70	130			
n-Butane			2.00	Mol %	0.01	100	70	130			
Isopentan	е		1.02	Mol %	0.01	102	70	130			
n-Pentane	e		1.01	Mol %	0.01	101	70	130			
Hexanes p	plus		0.75	Mol %	0.01	94	70	130			

Qualifiers:

RL - Analyte Reporting Limit

ND - Not detected at the Reporting Limit (RL)

Trust our People. Trust our Data. www.energylab.com Billings, MT 406.252.6325 • Casper, WY 307.235.0515 Gillette, WY 307.686.7175 • Helena, MT 406.442.0711

## **Work Order Receipt Checklist**

## Hall Environmental

Login completed by: Yvonna F. Smith

B23061531

Date Received: 6/16/2023

Reviewed by:	cindy		Red	eived by: yes
Reviewed Date:	6/20/2023		Carr	ier name: FedEx
Shipping container/cooler in	good condition?	Yes ✓	No 🗌	Not Present
Custody seals intact on all si	hipping container(s)/cooler(s)?	Yes √	No 🗌	Not Present
Custody seals intact on all sa	ample bottles?	Yes	No 🗌	Not Present 🗹
Chain of custody present?		Yes 🗸	No 🗌	
Chain of custody signed who	en relinquished and received?	Yes 🗸	No 🗌	
Chain of custody agrees with	n sample labels?	Yes 🗸	No 🗌	
Samples in proper container	/bottle?	Yes 🗸	No 🗌	
Sample containers intact?		Yes ✓	No 🗌	
Sufficient sample volume for	indicated test?	Yes ✓	No 🗌	
All samples received within h (Exclude analyses that are c such as pH, DO, Res Cl, Su	onsidered field parameters	Yes 🔽	No 🗌	
Temp Blank received in all s	hipping container(s)/cooler(s)?	Yes	No 🗹	Not Applicable
Container/Temp Blank tempe	erature:	20.2°C No Ice		
Containers requiring zero he bubble that is <6mm (1/4").	adspace have no headspace or	Yes	No 🗌	No VOA vials submitted
Water - pH acceptable upon	receipt?	Yes	No 🗌	Not Applicable

## **Standard Reporting Procedures:**

Lab measurement of analytes considered field parameters that require analysis within 15 minutes of sampling such as pH, Dissolved Oxygen and Residual Chlorine, are qualified as being analyzed outside of recommended holding time.

Solid/soil samples are reported on a wet weight basis (as received) unless specifically indicated. If moisture corrected, data units are typically noted as –dry. For agricultural and mining soil parameters/characteristics, all samples are dried and ground prior to sample analysis.

The reference date for Radon analysis is the sample collection date. The reference date for all other Radiochemical analyses is the analysis date. Radiochemical precision results represent a 2-sigma Total Measurement Uncertainty.

#### **Contact and Corrective Action Comments:**

None

LABORATORY ANALYSIS

OF: CHAIN OF CUSTODY RECORD PAGE: 1

Hall Environmental Analysis Laboratory 4901 Hawkins NE Albuquerque, NM 87109 TEL: 505-345-3975 F.4X: 505-345-4107 Website: www.hallenvironmental.com ANALYTICAL COMMENTS B13061531 (406) 252-6069 EMAIL FAX. 1 Natural Gas Analysis, O2, CO2 (406) 869-6253 # CONTAINERS 6/13/2023 2:20:00 PM ACCOUNT # COLLECTION PHONE DATE MATRIX Air **Energy Laboratories** BOTTLE TEDLAR COMPANY CLIENT SAMPLE ID 1120 South 27th Street SUB CONTRATOR Energy Labs - Billings 2306811-001B Influent All Wells CITY, STATE, ZIP. Billings, MT 59107 ENVIRONMENTAL SAMPLE ADDRESS. ILEM

clinquished By:	Date: 715/2023	Time: 10:02 AM	Received By:	Date.	Time	7	
				£	P	HARDCOPY (extra cost) FAX EMAIL	ONLINE
Kelinguished By	Date	I ime:	Received By	Date	1 IIIIc	FOR LABITSE ONLY	
Relinguished By	Date	Time	Received dv/	11/1 Dut. 100	1020	LON LAB COSE ONE!	
· for any only large			Sump	Com Cabilla Como	200	Temp of samples C Attempt to Cool ?	
TAT:	Standard	RUSH	Z	2nd BD 3rd BD			
						Comments	

Hall Environmental Analysis Laboratory 4901 Hawkins NE

Albuquerque. NM 87109

TEL: 505-345-3975 FAX: 505-345-4107 Website: www.hallenvironmental.com

## Sample Log-In Check List

Client Name: F	IILCORP ENERGY	Work Order Number	er: 2306811		RcptNo	o: <b>1</b>
Received By:	Cheyenne Cason	6/15/2023 7:00:00 Al	М	Chul		
Completed By:	Tracy Casarrubias	6/15/2023 9:55:34 Al	VI.			
Reviewed By:	mo ul 15/	<i>L</i> 3				
Chain of Custo	<u>ody</u>					
1. Is Chain of Cus	tody complete?		Yes 🗌	No 🗹	Not Present	
2. How was the sa	ample delivered?		Courier			
<u>Log In</u> 3. Was an attempt	t made to cool the sample	s?	Yes 🗌	No 🗆	NA 🗹	
4. Were all sample	es received at a temperatu	re of >0° C to 6.0°C	Yes 🗌	No 📙	NA 🗹	
5. Sample(s) in pro	oper container(s)?		Yes 🗹	No 🗌		
6. Sufficient sampl	e volume for indicated tes	t(s)?	Yes 🗹	No 🗌		
7. Are samples (ex	cept VOA and ONG) prop	erly preserved?	Yes 🗹	No 📙		
8. Was preservativ	e added to bottles?		Yes	No 🗹	NA 🗌	
9. Received at leas	st 1 vial with headspace <	1/4" for AQ VOA?	Yes 🗌	No 🗆	NA 🗹	
10 <sub>.</sub> Were any samp	le containers received bro	ken?	Yes 📙	No 🗹	# of preserved bottles checked	
	match bottle labels? cies on chain of custody)		Yes 🗹	No 🗌	for pH:	or >12 unless neted)
	rrectly identified on Chain	of Custody?	Yes 🗹	No 🗌	Adjusted?	
	nalyses were requested?		Yes 🗹	No 🗌		. 1
-	times able to be met? tomer for authorization.)		Yes 🗹	No 🗆	Enecked by:	7826/19
Special Handlin	g (if applicable)					
15. Was client notif	ied of all discrepancies wi	th this order?	Yes 🗌	No 🗆	NA 🗹	
Person N	otified:	Date:				
By Whom	1:	Via:	eMail	Phone 🗌 Fax	☐ In Person	
Regarding	g:					
Client Ins	tructions: Mailing addres	s.phone number and Ema	il missing on Co	OC- TMC 6/15/2	3	
16. Additional remains	arks:					
17. Cooler Inform	ation Temp °C Condition	Seal Intact   Seal No	Seal Date	Signed By		
		/oc	- Ju. Dulo	J.g., Dj		

-
_
V
_ ~
C
- 1. 1
0
0
(1)
0
~
00
11.
C
-
~
5.1
0
219
-
7
1
6
0
9
0
9
9
9
OCD.
v OCD
v OCD
OCD.
by OCD.
d by OCD.
d by OCD.
I by OCD.
d by OCD.
ved by OCD.
ived by OCD.
eived by OCD.
eived by OCD.
eived by OCD.
ceived by OCD.
eceived by OCD.
Received by OCD.
eceived by OCD.
Received by OCD.
Received by OCD.

Chain-of-Custody Record	Turn-Around Time:	HAII FNVTRONMENTAL
Client: Allcar Englas Co	X Standard □ Rush	
3		www.hallenvironmental.com
SS:	Howell 1917	4901 Hawkins NE - Albuquerque, NM 87109
	Project #:	Tel. 505-345-3975 Fax 505-345-4107
Phone #:		sis Requ
email or Fax#:	Project Manager:	†os
QA/QC Package:	Shart the de	SWI SB.ac WE
☐ Standard ☐ Level 4 (Full Validation)		80 д 2 од 20 д 10 од
	F. Sommy &	0 / ( 1 / 4 / 808 / 4 / 1 / 1 / 1 / 1 / 1 / 1 / 1 / 1 / 1
□ NELAC □ Other	On Ice: The Yes In No 108;	(O o)
□ EDD (Type)		ocidicid Social Socia Socia Socia Socia Socia Socia
	Cooler Temp(Including CF):	on Standard Seatt Netth by 8 M B M Shr, VOV
	Preservative	TEX, CRA
-	- 1	82 83 83 84 86 80 81
G-13 1420 ATT Just west All Wells	2-teday NX 001	X
Date: Time: Relinquished by:	Received by: Via: Date Time	Remarks: ๑๑๒๓๔
6.14 1431 ETT avond	Vast 4/14/23	dimension )
Relinquished by:	Received by: Via: Dafe Time	( shy de ) ( ensolvem - com
14/2 1618 / W Water	One Cont 0/19/25 0200	Ecartoll
13	bcontracted to other accredited laboratories. This serves as notice of this	males submitted to Hall Environmental may be subcontracted to other accredited laboratories. This serves as notice of this possibility. Any sub-contracted data will be clearly notated on the analytical report.

Hall Environmental Analysis Laboratory

TEL: 505-345-3975 FAX: 505-345-4107

Website: www.hallenvironmental.com

4901 Hawkins NE

Albuquerque, NM 87109



July 12, 2023

Kate Kaufman
Hilcorp Energy
PO Box 61529

Houston, TX 77208-1529 TEL: (337) 276-7676

FAX:

RE: Howell M1 OrderNo.: 2306E15

#### Dear Kate Kaufman:

Hall Environmental Analysis Laboratory received 1 sample(s) on 6/28/2023 for the analyses presented in the following report.

These were analyzed according to EPA procedures or equivalent. To access our accredited tests please go to www.hallenvironmental.com or the state specific web sites. In order to properly interpret your results, it is imperative that you review this report in its entirety. See the sample checklist and/or the Chain of Custody for information regarding the sample receipt temperature and preservation. Data qualifiers or a narrative will be provided if the sample analysis or analytical quality control parameters require a flag. When necessary, data qualifiers are provided on both the sample analysis report and the QC summary report, both sections should be reviewed. All samples are reported, as received, unless otherwise indicated. Lab measurement of analytes considered field parameters that require analysis within 15 minutes of sampling such as pH and residual chlorine are qualified as being analyzed outside of the recommended holding time.

Please don't hesitate to contact HEAL for any additional information or clarifications.

ADHS Cert #AZ0682 -- NMED-DWB Cert #NM9425 -- NMED-Micro Cert #NM0901

Sincerely,

Andy Freeman

Laboratory Manager

Indes

4901 Hawkins NE

Albuquerque, NM 87109

### **Analytical Report** Lab Order 2306E15

Date Reported: 7/12/2023

## Hall Environmental Analysis Laboratory, Inc.

**CLIENT:** Hilcorp Energy Client Sample ID: Influent

**Project:** Howell M1 Collection Date: 6/22/2023 2:25:00 PM Lab ID: 2306E15-001 Matrix: AIR Received Date: 6/28/2023 6:45:00 AM

Analyses	Result	RL	Qual Units	DF Date Analyzed	Batch
EPA METHOD 8015D: GASOLINE RANGE				Analys	t: JJP
Gasoline Range Organics (GRO)	26000	500	μg/L	100 6/30/2023 3:19:35 PM	GA97857
Surr: BFB	164	15-412	%Rec	100 6/30/2023 3:19:35 PM	GA97857
EPA METHOD 8260B: VOLATILES				Analys	t: JR
Benzene	42	10	μg/L	100 7/6/2023 11:31:12 AM	R97974
Toluene	200	10	μg/L	100 7/6/2023 11:31:12 AM	R97974
Ethylbenzene	12	10	μg/L	100 7/6/2023 11:31:12 AM	R97974
Methyl tert-butyl ether (MTBE)	ND	10	μg/L	100 7/6/2023 11:31:12 AM	R97974
1,2,4-Trimethylbenzene	ND	10	μg/L	100 7/6/2023 11:31:12 AM	R97974
1,3,5-Trimethylbenzene	ND	10	μg/L	100 7/6/2023 11:31:12 AM	R97974
1,2-Dichloroethane (EDC)	ND	10	μg/L	100 7/6/2023 11:31:12 AM	R97974
1,2-Dibromoethane (EDB)	ND	10	μg/L	100 7/6/2023 11:31:12 AM	R97974
Naphthalene	ND	20	μg/L	100 7/6/2023 11:31:12 AM	R97974
1-Methylnaphthalene	ND	40	μg/L	100 7/6/2023 11:31:12 AM	R97974
2-Methylnaphthalene	ND	40	μg/L	100 7/6/2023 11:31:12 AM	R97974
Acetone	ND	100	μg/L	100 7/6/2023 11:31:12 AM	R97974
Bromobenzene	ND	10	μg/L	100 7/6/2023 11:31:12 AM	R97974
Bromodichloromethane	ND	10	μg/L	100 7/6/2023 11:31:12 AM	R97974
Bromoform	ND	10	μg/L	100 7/6/2023 11:31:12 AM	R97974
Bromomethane	ND	20	μg/L	100 7/6/2023 11:31:12 AM	R97974
2-Butanone	ND	100	μg/L	100 7/6/2023 11:31:12 AM	R97974
Carbon disulfide	ND	100	μg/L	100 7/6/2023 11:31:12 AM	R97974
Carbon tetrachloride	ND	10	μg/L	100 7/6/2023 11:31:12 AM	R97974
Chlorobenzene	ND	10	μg/L	100 7/6/2023 11:31:12 AM	R97974
Chloroethane	ND	20	μg/L	100 7/6/2023 11:31:12 AM	R97974
Chloroform	ND	10	μg/L	100 7/6/2023 11:31:12 AM	R97974
Chloromethane	ND	10	μg/L	100 7/6/2023 11:31:12 AM	R97974
2-Chlorotoluene	ND	10	μg/L	100 7/6/2023 11:31:12 AM	R97974
4-Chlorotoluene	ND	10	μg/L	100 7/6/2023 11:31:12 AM	R97974
cis-1,2-DCE	ND	10	μg/L	100 7/6/2023 11:31:12 AM	R97974
cis-1,3-Dichloropropene	ND	10	μg/L	100 7/6/2023 11:31:12 AM	R97974
1,2-Dibromo-3-chloropropane	ND	20	μg/L	100 7/6/2023 11:31:12 AM	R97974
Dibromochloromethane	ND	10	μg/L	100 7/6/2023 11:31:12 AM	R97974
Dibromomethane	ND	20	μg/L	100 7/6/2023 11:31:12 AM	R97974
1,2-Dichlorobenzene	ND	10	μg/L	100 7/6/2023 11:31:12 AM	R97974
1,3-Dichlorobenzene	ND	10	μg/L	100 7/6/2023 11:31:12 AM	R97974
1,4-Dichlorobenzene	ND	10	μg/L	100 7/6/2023 11:31:12 AM	R97974
Dichlorodifluoromethane	ND	10	μg/L	100 7/6/2023 11:31:12 AM	R97974
1,1-Dichloroethane	ND	10	μg/L	100 7/6/2023 11:31:12 AM	R97974
1,1-Dichloroethene	ND	10	μg/L	100 7/6/2023 11:31:12 AM	R97974

Refer to the QC Summary report and sample login checklist for flagged QC data and preservation information.

Qualifiers:

- Value exceeds Maximum Contaminant Level.
- D Sample Diluted Due to Matrix
- Η Holding times for preparation or analysis exceeded
- ND Not Detected at the Reporting Limit
- PQL Practical Quanitative Limit
- % Recovery outside of standard limits. If undiluted results may be estimated.
- Analyte detected in the associated Method Blank
- Е Above Quantitation Range/Estimated Value
- Analyte detected below quantitation limits Sample pH Not In Range
- RL Reporting Limit

# Analytical Report Lab Order 2306E15

Date Reported: 7/12/2023

## Hall Environmental Analysis Laboratory, Inc.

CLIENT: Hilcorp Energy Client Sample ID: Influent

 Project:
 Howell M1
 Collection Date: 6/22/2023 2:25:00 PM

 Lab ID:
 2306E15-001
 Matrix: AIR
 Received Date: 6/28/2023 6:45:00 AM

Analyses	Result	RL	Qual Units	DF Date Analyzed	Batch
EPA METHOD 8260B: VOLATILES				Analys	t: JR
1,2-Dichloropropane	ND	10	μg/L	100 7/6/2023 11:31:12 AM	R97974
1,3-Dichloropropane	ND	10	μg/L	100 7/6/2023 11:31:12 AM	R97974
2,2-Dichloropropane	ND	10	μg/L	100 7/6/2023 11:31:12 AM	R97974
1,1-Dichloropropene	ND	10	μg/L	100 7/6/2023 11:31:12 AM	R97974
Hexachlorobutadiene	ND	10	μg/L	100 7/6/2023 11:31:12 AM	R97974
2-Hexanone	ND	100	μg/L	100 7/6/2023 11:31:12 AM	R97974
Isopropylbenzene	ND	10	μg/L	100 7/6/2023 11:31:12 AM	R97974
4-Isopropyltoluene	ND	10	μg/L	100 7/6/2023 11:31:12 AM	R97974
4-Methyl-2-pentanone	ND	100	μg/L	100 7/6/2023 11:31:12 AM	R97974
Methylene chloride	ND	30	μg/L	100 7/6/2023 11:31:12 AM	R97974
n-Butylbenzene	ND	30	μg/L	100 7/6/2023 11:31:12 AM	R97974
n-Propylbenzene	ND	10	μg/L	100 7/6/2023 11:31:12 AM	R97974
sec-Butylbenzene	ND	10	μg/L	100 7/6/2023 11:31:12 AM	R97974
Styrene	ND	10	μg/L	100 7/6/2023 11:31:12 AM	R97974
tert-Butylbenzene	ND	10	μg/L	100 7/6/2023 11:31:12 AM	R97974
1,1,1,2-Tetrachloroethane	ND	10	μg/L	100 7/6/2023 11:31:12 AM	R97974
1,1,2,2-Tetrachloroethane	ND	10	μg/L	100 7/6/2023 11:31:12 AM	R97974
Tetrachloroethene (PCE)	ND	10	μg/L	100 7/6/2023 11:31:12 AM	R97974
trans-1,2-DCE	ND	10	μg/L	100 7/6/2023 11:31:12 AM	R97974
trans-1,3-Dichloropropene	ND	10	μg/L	100 7/6/2023 11:31:12 AM	R97974
1,2,3-Trichlorobenzene	ND	10	μg/L	100 7/6/2023 11:31:12 AM	R97974
1,2,4-Trichlorobenzene	ND	10	μg/L	100 7/6/2023 11:31:12 AM	R97974
1,1,1-Trichloroethane	ND	10	μg/L	100 7/6/2023 11:31:12 AM	R97974
1,1,2-Trichloroethane	ND	10	μg/L	100 7/6/2023 11:31:12 AM	R97974
Trichloroethene (TCE)	ND	10	μg/L	100 7/6/2023 11:31:12 AM	R97974
Trichlorofluoromethane	ND	10	μg/L	100 7/6/2023 11:31:12 AM	R97974
1,2,3-Trichloropropane	ND	20	μg/L	100 7/6/2023 11:31:12 AM	R97974
Vinyl chloride	ND	10	μg/L	100 7/6/2023 11:31:12 AM	R97974
Xylenes, Total	120	15	μg/L	100 7/6/2023 11:31:12 AM	R97974
Surr: Dibromofluoromethane	100	70-130	%Rec	100 7/6/2023 11:31:12 AM	R97974
Surr: 1,2-Dichloroethane-d4	110	70-130	%Rec	100 7/6/2023 11:31:12 AM	R97974
Surr: Toluene-d8	104	70-130	%Rec	100 7/6/2023 11:31:12 AM	R97974
Surr: 4-Bromofluorobenzene	102	70-130	%Rec	100 7/6/2023 11:31:12 AM	R97974

Refer to the QC Summary report and sample login checklist for flagged QC data and preservation information.

Qualifiers:

- Value exceeds Maximum Contaminant Level.
- D Sample Diluted Due to Matrix
- H Holding times for preparation or analysis exceeded
- ND Not Detected at the Reporting Limit
- PQL Practical Quanitative Limit
- S % Recovery outside of standard limits. If undiluted results may be estimated.
- B Analyte detected in the associated Method Blank
- E Above Quantitation Range/Estimated Value
- J Analyte detected below quantitation limits
- P Sample pH Not In Range
- RL Reporting Limit

Page 2 of 2

### ANALYTICAL SUMMARY REPORT

July 06, 2023

Hall Environmental 4901 Hawkins St NE Ste D Albuquerque, NM 87109-4372

Work Order:

B23062507

Quote ID: B15626

Project Name:

Not Indicated

Energy Laboratories Inc Billings MT received the following 1 sample for Hall Environmental on 6/29/2023 for analysis.

Lab ID	Client Sample ID	Collect Date Recei	ve Date Matrix	Test
B23062507-001	2306E15-001B, Influent	06/22/23 14:25 06/	/29/23 Air	Air Correction Calculations Appearance and Comments Calculated Properties GPM @ std cond,/1000 cu. ft., moist Free Natural Gas Analysis Specific Gravity @ 60/60

The analyses presented in this report were performed by Energy Laboratories, Inc., 1120 S 27th St., Billings, MT 59101, unless otherwise noted. Any exceptions or problems with the analyses are noted in the report package. Any issues encountered during sample receipt are documented in the Work Order Receipt Checklist.

The results as reported relate only to the item(s) submitted for testing. This report shall be used or copied only in its entirety. Energy Laboratories, Inc. is not responsible for the consequences arising from the use of a partial report.

If you have any questions regarding these test results, please contact your Project Manager.

Report Approved By:

#### LABORATORY ANALYTICAL REPORT

Prepared by Billings, MT Branch

Client: Hall Environmental **Report Date: 07/06/23** Project: Not Indicated Collection Date: 06/22/23 14:25 Lab ID: B23062507-001 DateReceived: 06/29/23 Client Sample ID: 2306E15-001B, Influent Matrix: Air

Analyses	Result	Units	Qualifiers	RL	MCL/ QCL	Method	Analysis Date / By
GAS CHROMATOGRAPHY ANALYSIS F	REPORT						
Oxygen	20.33	Mol %		0.01		GPA 2261-95	06/30/23 10:25 / jrj
Nitrogen	77.25	Mol %		0.01		GPA 2261-95	06/30/23 10:25 / jrj
Carbon Dioxide	1.31	Mol %		0.01		GPA 2261-95	06/30/23 10:25 / jrj
Hydrogen Sulfide	< 0.01	Mol %		0.01		GPA 2261-95	06/30/23 10:25 / jrj
Methane	< 0.01	Mol %		0.01		GPA 2261-95	06/30/23 10:25 / jrj
Ethane	< 0.01	Mol %		0.01		GPA 2261-95	06/30/23 10:25 / jrj
Propane	< 0.01	Mol %		0.01		GPA 2261-95	06/30/23 10:25 / jrj
Isobutane	< 0.01	Mol %		0.01		GPA 2261-95	06/30/23 10:25 / jrj
n-Butane	<0.01	Mol %		0.01		GPA 2261-95	06/30/23 10:25 / jrj
Isopentane	<0.01	Mol %		0.01		GPA 2261-95	06/30/23 10:25 / jrj
n-Pentane	<0.01	Mol %		0.01		GPA 2261-95	06/30/23 10:25 / jrj
Hexanes plus	1.11	Mol %		0.01		GPA 2261-95	06/30/23 10:25 / jrj
Propane	< 0.001	gpm		0.001		GPA 2261-95	06/30/23 10:25 / jrj
Isobutane	< 0.001	gpm		0.001		GPA 2261-95	06/30/23 10:25 / jrj
n-Butane	< 0.001	gpm		0.001		GPA 2261-95	06/30/23 10:25 / jrj
Isopentane	< 0.001	gpm		0.001		GPA 2261-95	06/30/23 10:25 / jrj
n-Pentane	< 0.001	gpm		0.001		GPA 2261-95	06/30/23 10:25 / jrj
Hexanes plus	0.468	gpm		0.001		GPA 2261-95	06/30/23 10:25 / jrj
GPM Total	0.468	gpm		0.001		GPA 2261-95	06/30/23 10:25 / jrj
GPM Pentanes plus	0.468	gpm		0.001		GPA 2261-95	06/30/23 10:25 / jrj
CALCULATED PROPERTIES							
Gross BTU per cu ft @ Std Cond. (HHV)	53			1		GPA 2261-95	06/30/23 10:25 / jrj
Net BTU per cu ft @ std cond. (LHV)	49			1		GPA 2261-95	06/30/23 10:25 / jrj
Pseudo-critical Pressure, psia	548			1		GPA 2261-95	06/30/23 10:25 / jrj
Pseudo-critical Temperature, deg R	250			1		GPA 2261-95	06/30/23 10:25 / jrj
Specific Gravity @ 60/60F	1.02			0.001		D3588-81	06/30/23 10:25 / jrj
Air, % - The analysis was not corrected for air.	92.88			0.01		GPA 2261-95	06/30/23 10:25 / jrj
COMMENTS							

Report RL - Analyte Reporting Limit Definitions:

QCL - Quality Control Limit

MCL - Maximum Contaminant Level

ND - Not detected at the Reporting Limit (RL)

06/30/23 10:25 / jrj

<sup>BTU, GPM, and specific gravity are corrected for deviation from ideal gas behavior.
GPM = gallons of liquid at standard conditions per 1000 cu. ft. of moisture free gas @ standard conditions.
To convert BTU to a water-saturated basis @ standard conditions, multiply by 0.9825.
Standard conditions: 60 F & 14.73 psi on a dry basis.</sup> 



## **QA/QC Summary Report**

Prepared by Billings, MT Branch

Client: Hall Environmental Work Order: B23062507 Report Date: 07/06/23

Analyte		Count Resul	t Units	RL	%REC L	ow Limit	High Limit	RPD	RPDLimit	Qual
Method:	GPA 2261-95								Batch:	R404747
Lab ID:	B23062510-001ADUP	12 Sample Dup	olicate		R	un: GCNG	GA-B_230630A		06/30	/23 12:12
Oxygen		21.6	6 Mol %	0.01				0	20	
Nitrogen		77.8	3 Mol %	0.01				0	20	
Carbon D	Dioxide	0.38	3 Mol %	0.01				0.0	20	
Hydroger	n Sulfide	< 0.0	1 Mol %	0.01					20	
Methane		< 0.0	1 Mol %	0.01					20	
Ethane		< 0.0	1 Mol %	0.01					20	
Propane		<0.0	1 Mol %	0.01					20	
Isobutane	е	<0.0	1 Mol %	0.01					20	
n-Butane		<0.0	1 Mol %	0.01					20	
Isopentar	ne	<0.0	1 Mol %	0.01					20	
n-Pentan	е	<0.0	1 Mol %	0.01					20	
Hexanes	plus	0.25	5 Mol %	0.01				4.1	20	
Lab ID:	LCS063023	11 Laboratory (	Control Sample		R	Run: GCNG	SA-B_230630A		06/30	/23 12:48
Oxygen		0.59	9 Mol %	0.01	118	70	130			
Nitrogen		6.0	5 Mol %	0.01	101	70	130			
Carbon D	Dioxide	1.00	O Mol %	0.01	101	70	130			
Methane		74.4	4 Mol %	0.01	99	70	130			
Ethane		6.02	2 Mol %	0.01	100	70	130			
Propane		5.20	O Mol %	0.01	105	70	130			
Isobutane	е	1.99	9 Mol %	0.01	99	70	130			
n-Butane		2.00	O Mol %	0.01	100	70	130			
Isopentar	ne	1.00	O Mol %	0.01	100	70	130			
n-Pentan	е	1.0	1 Mol %	0.01	101	70	130			
Hexanes	plus	0.79	9 Mol %	0.01	99	70	130			

Qualifiers:

RL - Analyte Reporting Limit

ND - Not detected at the Reporting Limit (RL)



Trust our People. Trust our Data. www.energylab.com Billings, MT 406.252.6325 • Casper, WY 307.235.0515 Gillette, WY 307.686.7175 • Helena, MT 406.442.0711

## **Work Order Receipt Checklist**

## Hall Environmental

## B23062507

Login completed by:	Yvonna E. Smith		Date F	Received: 6/29/2023
Reviewed by:	cindy		Red	ceived by: htm
Reviewed Date:	7/5/2023		Carr	ier name: FedEx
Shipping container/cooler in	good condition?	Yes 🗸	No 🗌	Not Present
Custody seals intact on all sl	hipping container(s)/cooler(s)?	Yes ✓	No 🗌	Not Present
Custody seals intact on all sa	ample bottles?	Yes	No 🗌	Not Present ✓
Chain of custody present?		Yes 🗹	No 🗌	
Chain of custody signed whe	en relinquished and received?	Yes ✓	No 🗌	
Chain of custody agrees with	n sample labels?	Yes ✓	No 🗌	
Samples in proper container	/bottle?	Yes 🗹	No 🗌	
Sample containers intact?		Yes 🗹	No 🗌	
Sufficient sample volume for	indicated test?	Yes ✓	No 🗌	
All samples received within h (Exclude analyses that are c such as pH, DO, Res CI, Su	onsidered field parameters	Yes ✓	No 🗌	
Temp Blank received in all si	hipping container(s)/cooler(s)?	Yes	No 🗹	Not Applicable
Container/Temp Blank tempe	erature:	17.8°C No Ice		
Containers requiring zero her bubble that is <6mm (1/4").	adspace have no headspace or	Yes	No 🗌	No VOA vials submitted
Water - pH acceptable upon	receipt?	Yes	No 🗌	Not Applicable 🗹

## **Standard Reporting Procedures:**

Lab measurement of analytes considered field parameters that require analysis within 15 minutes of sampling such as pH, Dissolved Oxygen and Residual Chlorine, are qualified as being analyzed outside of recommended holding time.

Solid/soil samples are reported on a wet weight basis (as received) unless specifically indicated. If moisture corrected, data units are typically noted as –dry. For agricultural and mining soil parameters/characteristics, all samples are dried and ground prior to sample analysis.

The reference date for Radon analysis is the sample collection date. The reference date for all other Radiochemical analyses is the analysis date. Radiochemical precision results represent a 2-sigma Total Measurement Uncertainty.

#### **Contact and Corrective Action Comments:**

None

HALL
ENVIRONMENTAL
ANALYSIS
LABORATORY

CHAIN OF CUSTODY RECORD PAGE 1 OF 1

Hall Environmental Analysis Laboratory

4901 Havkins NE
Albuquerque, NM 87109
(TEL. 505-345-3975
FAX: 505-345-4107
Website: www.hallenvironmental.com

(406) 252-6069			ANALYTICAL COMMENTS	Bisourson
3 FAX	EMAIL	1	ANALYTIC	alysis 02,CO2
(406) 869-6253	Ĭ.		# CONTAINERS	6/22/2023 2:25:00 PM 1 Natuural Gas Analysis 02, CO2
PHONE	ACCOUNT #:	8	COLLECTION	6/22/2023 2:25:00 PM
ies		h i	MATRIX	Air
Energy Laboratories			BOTTLE TYPE	TEDLAR
COMPANY.				
SUB CONTRATOR Energy Labs -Billings CO	1120 South 27th Street	, MT 59107	CLIENT SAMPLE ID	nfluent
DNTRATOR Energy		CITY, STATE, ZIP Billings, MT 59107	TEM SAMPLE	2306E15-001B Influent
SUBC	ADDRESS	CITY, S	ITEM	н

Relinguished By:	Date: 6/28/2023	Time 8:52 AM	Received By:	Date: Time:	REPORT TRANSMITTAL DESIRED:	
Relinquished By:	Date	Time.	Received By:	Date: Time	HARDCOPY (extra cost) FAX EMAIL	ONLINE
Relinquished By	Date	Time	Received By Holl	Slow Ethough	FOR LAB US	
TAT:	Standard	RUSH	SH Next BD 2nd BD		Temp of samples C Attempt to Cool 9	
					Comments:	



Hall Environmental Analysis Laboratory 4901 Hawkins NE Albuquerque, NM 87109

TEL: 505-345-3975 FAX: 505-345-4107 Website: www.hallenvironmental.com

## Sample Log-In Check List

Client Name: Hilcorp Energy Work Or	rder Number: 2306E15		RcptNo: 1
Received By: Tracy Casarrubias 6/28/2023	6:45:00 AM		
Completed By: Tracy Casarrubias 6/28/2023	8:51:18 AM		
Reviewed By: W 6/28/23			
Chain of Custody			
1. Is Chain of Custody complete?	Yes 🗌	No 🗹	Not Present
2. How was the sample delivered?	Courier		
<u>Log In</u>	<del></del>		
3. Was an attempt made to cool the samples?	Yes 📙	No 📙	NA 🗹
4. Were all samples received at a temperature of >0° C to 6	6.0°C Yes	No 🗌	NA 🗹
5. Sample(s) in proper container(s)?	Yes 🗹	No 🗌	
6. Sufficient sample volume for indicated test(s)?	Yes 🗹	No 🗌	
7. Are samples (except VOA and ONG) properly preserved?	Yes 🗹	No 🗌	
8. Was preservative added to bottles?	Yes	No 🔽	NA 🗌
9. Received at least 1 vial with headspace <1/4" for AQ VOA	A? Yes 🗌	No 🗌	NA 🔽
10. Were any sample containers received broken?	Yes 🗆		# of preserved
11. Does paperwork match bottle labels? (Note discrepancies on chain of custody)	Yes 🗸		bottles checked for pH: (<2 or >12 unless note <del>d)</del>
12. Are matrices correctly identified on Chain of Custody?	Yes 🗸	No 🗌	Adjusted?
13. Is it clear what analyses were requested?	Yes 🗸	No 🗌	11-010
14. Were all holding times able to be met? (If no, notify customer for authorization.)	Yes 🗹	No 🗆	Checked by: Jn 6   78   2
Special Handling (if applicable)			
15. Was client notified of all discrepancies with this order?	Yes 🗌	No 🗌	NA 🗹
Person Notified:	Date:		
By Whom:	Via: eMail Pl	hone 🗌 Fax [	In Person
Regarding:		and the philips of the same	
Client Instructions: Mailing address, phone number	er, and Email/Fax are missir	ng on COC- TMC	6/28/23
16. Additional remarks:			
17. Cooler Information			
Cooler No Temp °C Condition Seal Intact S  1 NA Good Yes	Seal No Seal Date	Signed By	

Received by OCD: 10/13/2023 9:29:22 AM

Chain-of-Custody Record	Turn-Around I ime:	HALL ENVIRONMENTAL
Client:	Standard   Rush	ANALYSIS LABORATORY
Kate Kaulmann Kkaulmanphlap	Project Name:	
ddre		- Albuqu
	Project #:	Tel. 505-345-3975 Fax 505-345-4107
Phone #:	0.21.000.42	Analysis redu
email or Fax#:	Project Manager:	sO)
ö	Stoat Hydr in	PO₄,
	1	1 S82   1   S82   1   S82   S8
Accreditation:   Az Compliance  NFI AC  Other		\ OS 808\808\808\808\809\809\809\809\809\809\
□ EDD (Type)		O(Geoide Sold Sold Sold Sold Sold Sold Sold Sold
	Cooler Temp(including cF): N/A (°C)	on Senting Services (Senting Senting S
	Preservative	TEX / PH:80
Date Time Matrix Sample Name	Type and # Type 7.300 E 15	80 80 81 81 81 81 81
6/2/2 14:25 gas Inc.	2xtallar - doi	
	1 1 1 1 1 1 1 1 1 1 1 1 1 1 1 1 1 1 1	
	400	
Date: Time: Relinquished by:	Received by: Via: Date Time	Remarks:
Date: Time: Refinquished by:	Received by: Via: COUNT Date Time	
1812 1817 JANA ( ) 2181 81 101	A 10 10 10 10 10 10 10 10 10 10 10 10 10	so notice of this possibility. Any sub-contracted data will be clearly notated on the analytical report.

Released to Imaging: XX2024 7:35:04 AM



Hall Environmental Analysis Laboratory 4901 Hawkins NE Albuquerque, NM 87109 TEL: 505-345-3975 FAX: 505-345-4107 Website: www.hallenvironmental.com

July 18, 2023

Kate Kaufman HILCORP ENERGY PO Box 4700 Farmington, NM 87499

TEL: (505) 564-0733

FAX:

RE: Howell M1 OrderNo.: 2306G12

#### Dear Kate Kaufman:

Hall Environmental Analysis Laboratory received 1 sample(s) on 6/30/2023 for the analyses presented in the following report.

These were analyzed according to EPA procedures or equivalent. To access our accredited tests please go to www.hallenvironmental.com or the state specific web sites. In order to properly interpret your results, it is imperative that you review this report in its entirety. See the sample checklist and/or the Chain of Custody for information regarding the sample receipt temperature and preservation. Data qualifiers or a narrative will be provided if the sample analysis or analytical quality control parameters require a flag. When necessary, data qualifiers are provided on both the sample analysis report and the QC summary report, both sections should be reviewed. All samples are reported, as received, unless otherwise indicated. Lab measurement of analytes considered field parameters that require analysis within 15 minutes of sampling such as pH and residual chlorine are qualified as being analyzed outside of the recommended holding time.

Please don't hesitate to contact HEAL for any additional information or clarifications.

ADHS Cert #AZ0682 -- NMED-DWB Cert #NM9425 -- NMED-Micro Cert #NM0901

Sincerely,

Andy Freeman

Laboratory Manager

Indes

4901 Hawkins NE

Albuquerque, NM 87109

# **Analytical Report**Lab Order **2306G12**

Date Reported: 7/18/2023

### Hall Environmental Analysis Laboratory, Inc.

CLIENT: HILCORP ENERGYClient Sample ID: Influent All WellsProject: Howell M1Collection Date: 6/29/2023 2:20:00 PMLab ID: 2306G12-001Matrix: AIRReceived Date: 6/30/2023 6:25:00 AM

Analyses	Result	RL Qu	al Units	DF	Date Analyzed
EPA METHOD 8015D: GASOLINE RANGE					Analyst: <b>KMN</b>
Gasoline Range Organics (GRO)	25000	250	μg/L	50	7/5/2023 2:48:00 PM
Surr: BFB	144	15-412	%Rec	50	7/5/2023 2:48:00 PM
EPA METHOD 8260B: VOLATILES					Analyst: CCM
Benzene	46	5.0	μg/L	50	7/12/2023 11:47:00 AM
Toluene	270	5.0	μg/L	50	7/12/2023 11:47:00 AM
Ethylbenzene	19	5.0	μg/L	50	7/12/2023 11:47:00 AM
Methyl tert-butyl ether (MTBE)	ND	5.0	μg/L	50	7/12/2023 11:47:00 AM
1,2,4-Trimethylbenzene	6.9	5.0	μg/L	50	7/12/2023 11:47:00 AM
1,3,5-Trimethylbenzene	7.7	5.0	μg/L	50	7/12/2023 11:47:00 AM
1,2-Dichloroethane (EDC)	ND	5.0	μg/L	50	7/12/2023 11:47:00 AM
1,2-Dibromoethane (EDB)	ND	5.0	μg/L	50	7/12/2023 11:47:00 AM
Naphthalene	ND	10	μg/L	50	7/12/2023 11:47:00 AM
1-Methylnaphthalene	ND	20	μg/L	50	7/12/2023 11:47:00 AM
2-Methylnaphthalene	ND	20	μg/L	50	7/12/2023 11:47:00 AM
Acetone	ND	50	μg/L	50	7/12/2023 11:47:00 AM
Bromobenzene	ND	5.0	μg/L	50	7/12/2023 11:47:00 AM
Bromodichloromethane	ND	5.0	μg/L	50	7/12/2023 11:47:00 AM
Bromoform	ND	5.0	μg/L	50	7/12/2023 11:47:00 AM
Bromomethane	ND	10	μg/L	50	7/12/2023 11:47:00 AM
2-Butanone	ND	50	μg/L	50	7/12/2023 11:47:00 AM
Carbon disulfide	ND	50	μg/L	50	7/12/2023 11:47:00 AM
Carbon tetrachloride	ND	5.0	μg/L	50	7/12/2023 11:47:00 AM
Chlorobenzene	ND	5.0	μg/L	50	7/12/2023 11:47:00 AM
Chloroethane	ND	10	μg/L	50	7/12/2023 11:47:00 AM
Chloroform	ND	5.0	μg/L	50	7/12/2023 11:47:00 AM
Chloromethane	ND	5.0	μg/L	50	7/12/2023 11:47:00 AM
2-Chlorotoluene	ND	5.0	μg/L	50	7/12/2023 11:47:00 AM
4-Chlorotoluene	ND	5.0	μg/L	50	7/12/2023 11:47:00 AM
cis-1,2-DCE	ND	5.0	μg/L	50	7/12/2023 11:47:00 AM
cis-1,3-Dichloropropene	ND	5.0	μg/L	50	7/12/2023 11:47:00 AM
1,2-Dibromo-3-chloropropane	ND	10	μg/L	50	7/12/2023 11:47:00 AM
Dibromochloromethane	ND	5.0	μg/L	50	7/12/2023 11:47:00 AM
Dibromomethane	ND	10	μg/L	50	7/12/2023 11:47:00 AM
1,2-Dichlorobenzene	ND	5.0	μg/L	50	7/12/2023 11:47:00 AM
1,3-Dichlorobenzene	ND	5.0	μg/L	50	7/12/2023 11:47:00 AM
1,4-Dichlorobenzene	ND	5.0	μg/L	50	7/12/2023 11:47:00 AM
Dichlorodifluoromethane	ND	5.0	μg/L	50	7/12/2023 11:47:00 AM
1,1-Dichloroethane	ND	5.0	μg/L	50	7/12/2023 11:47:00 AM
1,1-Dichloroethene	ND	5.0	μg/L	50	7/12/2023 11:47:00 AM

Refer to the QC Summary report and sample login checklist for flagged QC data and preservation information.

Qualifiers:

- \* Value exceeds Maximum Contaminant Level.
- D Sample Diluted Due to Matrix
- H Holding times for preparation or analysis exceeded
- ND Not Detected at the Reporting Limit
- PQL Practical Quanitative Limit
- S % Recovery outside of standard limits. If undiluted results may be estimated.
- B Analyte detected in the associated Method Blank
- E Above Quantitation Range/Estimated Value
- J Analyte detected below quantitation limits
- P Sample pH Not In Range
- RL Reporting Limit

Page 1 of 2

# **Analytical Report**Lab Order **2306G12**

Date Reported: 7/18/2023

### Hall Environmental Analysis Laboratory, Inc.

CLIENT: HILCORP ENERGY Client Sample ID: Influent All Wells

 Project:
 Howell M1
 Collection Date: 6/29/2023 2:20:00 PM

 Lab ID:
 2306G12-001
 Matrix: AIR
 Received Date: 6/30/2023 6:25:00 AM

Analyses	Result	RL Q	Qual Units	DF	Date Analyzed
EPA METHOD 8260B: VOLATILES					Analyst: CCM
1,2-Dichloropropane	ND	5.0	μg/L	50	7/12/2023 11:47:00 AM
1,3-Dichloropropane	ND	5.0	μg/L	50	7/12/2023 11:47:00 AM
2,2-Dichloropropane	ND	5.0	μg/L	50	7/12/2023 11:47:00 AM
1,1-Dichloropropene	ND	5.0	μg/L	50	7/12/2023 11:47:00 AM
Hexachlorobutadiene	ND	5.0	μg/L	50	7/12/2023 11:47:00 AM
2-Hexanone	ND	50	μg/L	50	7/12/2023 11:47:00 AM
Isopropylbenzene	ND	5.0	μg/L	50	7/12/2023 11:47:00 AM
4-Isopropyltoluene	ND	5.0	μg/L	50	7/12/2023 11:47:00 AM
4-Methyl-2-pentanone	ND	50	μg/L	50	7/12/2023 11:47:00 AM
Methylene chloride	ND	15	μg/L	50	7/12/2023 11:47:00 AM
n-Butylbenzene	ND	15	μg/L	50	7/12/2023 11:47:00 AM
n-Propylbenzene	ND	5.0	μg/L	50	7/12/2023 11:47:00 AM
sec-Butylbenzene	ND	5.0	μg/L	50	7/12/2023 11:47:00 AM
Styrene	ND	5.0	μg/L	50	7/12/2023 11:47:00 AM
tert-Butylbenzene	ND	5.0	μg/L	50	7/12/2023 11:47:00 AM
1,1,1,2-Tetrachloroethane	ND	5.0	μg/L	50	7/12/2023 11:47:00 AM
1,1,2,2-Tetrachloroethane	ND	5.0	μg/L	50	7/12/2023 11:47:00 AM
Tetrachloroethene (PCE)	ND	5.0	μg/L	50	7/12/2023 11:47:00 AM
trans-1,2-DCE	ND	5.0	μg/L	50	7/12/2023 11:47:00 AM
trans-1,3-Dichloropropene	ND	5.0	μg/L	50	7/12/2023 11:47:00 AM
1,2,3-Trichlorobenzene	ND	5.0	μg/L	50	7/12/2023 11:47:00 AM
1,2,4-Trichlorobenzene	ND	5.0	μg/L	50	7/12/2023 11:47:00 AM
1,1,1-Trichloroethane	ND	5.0	μg/L	50	7/12/2023 11:47:00 AM
1,1,2-Trichloroethane	ND	5.0	μg/L	50	7/12/2023 11:47:00 AM
Trichloroethene (TCE)	ND	5.0	μg/L	50	7/12/2023 11:47:00 AM
Trichlorofluoromethane	ND	5.0	μg/L	50	7/12/2023 11:47:00 AM
1,2,3-Trichloropropane	ND	10	μg/L	50	7/12/2023 11:47:00 AM
Vinyl chloride	ND	5.0	μg/L	50	7/12/2023 11:47:00 AM
Xylenes, Total	210	7.5	μg/L	50	7/12/2023 11:47:00 AM
Surr: Dibromofluoromethane	101	70-130	%Rec	50	7/12/2023 11:47:00 AM
Surr: 1,2-Dichloroethane-d4	93.8	70-130	%Rec	50	7/12/2023 11:47:00 AM
Surr: Toluene-d8	138	70-130	S %Rec	50	7/12/2023 11:47:00 AM
Surr: 4-Bromofluorobenzene	124	70-130	%Rec	50	7/12/2023 11:47:00 AM

Refer to the QC Summary report and sample login checklist for flagged QC data and preservation information.

Qualifiers:

- Value exceeds Maximum Contaminant Level.
- D Sample Diluted Due to Matrix
- H Holding times for preparation or analysis exceeded
- ND Not Detected at the Reporting Limit
- PQL Practical Quanitative Limit
- S % Recovery outside of standard limits. If undiluted results may be estimated.
- B Analyte detected in the associated Method Blank
- E Above Quantitation Range/Estimated Value
- J Analyte detected below quantitation limits
- P Sample pH Not In Range
- RL Reporting Limit

of ph Not in Range Page 2 of 2

#### ANALYTICAL SUMMARY REPORT

July 17, 2023

Hall Environmental 4901 Hawkins St NE Ste D Albuquerque, NM 87109-4372

Work Order:

B23070297

Quote ID: B15626

Project Name:

Not Indicated

Energy Laboratories Inc Billings MT received the following 1 sample for Hall Environmental on 7/6/2023 for analysis.

Lab ID	Client Sample ID	Collect Date Rec	eive Date	Matrix	Test
B23070297-001	2306G12-001B, Influent All Wells	06/29/23 14:40 (	07/06/23	Air	Air Correction Calculations Appearance and Comments Calculated Properties GPM @ std cond,/1000 cu. ft., moist. Free Natural Gas Analysis Specific Gravity @ 60/60

The analyses presented in this report were performed by Energy Laboratories, Inc., 1120 S 27th St., Billings, MT 59101, unless otherwise noted. Any exceptions or problems with the analyses are noted in the report package. Any issues encountered during sample receipt are documented in the Work Order Receipt Checklist.

The results as reported relate only to the item(s) submitted for testing. This report shall be used or copied only in its entirety. Energy Laboratories, Inc. is not responsible for the consequences arising from the use of a partial report.

If you have any questions regarding these test results, please contact your Project Manager.

Report Approved By:

Matrix: Air

Client Sample ID: 2306G12-001B, Influent All Wells

#### LABORATORY ANALYTICAL REPORT

Prepared by Billings, MT Branch

 Client:
 Hall Environmental
 Report Date: 07/17/23

 Project:
 Not Indicated
 Collection Date: 06/29/23 14:40

 Lab ID:
 B23070297-001
 DateReceived: 07/06/23

MCL/ RL QCL Method Analysis Date / By **Analyses Result Units** Qualifiers GAS CHROMATOGRAPHY ANALYSIS REPORT Oxygen 20.70 Mol % 0.01 GPA 2261-95 07/10/23 10:55 / jrj Nitrogen 77.12 Mol % 0.01 GPA 2261-95 07/10/23 10:55 / iri 0.98 Mol % 0.01 07/10/23 10:55 / jrj Carbon Dioxide GPA 2261-95 Hydrogen Sulfide <0.01 Mol % 0.01 GPA 2261-95 07/10/23 10:55 / jrj Methane <0.01 Mol % 0.01 GPA 2261-95 07/10/23 10:55 / jrj Ethane <0.01 Mol % 0.01GPA 2261-95 07/10/23 10:55 / jrj <0.01 Mol % Propane 0.01 GPA 2261-95 07/10/23 10:55 / jrj GPA 2261-95 07/10/23 10:55 / jrj Isobutane <0.01 Mol % 0.01 <0.01 Mol % 0.01 GPA 2261-95 07/10/23 10:55 / jrj n-Butane <0.01 Mol % 0.01 07/10/23 10:55 / jrj Isopentane GPA 2261-95 n-Pentane <0.01 Mol % 0.01 GPA 2261-95 07/10/23 10:55 / jrj Hexanes plus 1.20 Mol % 0.01 GPA 2261-95 07/10/23 10:55 / jrj Propane < 0.001 gpm 0.001 GPA 2261-95 07/10/23 10:55 / jrj GPA 2261-95 07/10/23 10:55 / jrj Isobutane < 0.001 gpm 0.001 07/10/23 10:55 / jrj n-Butane 0.001 GPA 2261-95 < 0.001 gpm Isopentane < 0.001 gpm 0.001 GPA 2261-95 07/10/23 10:55 / jrj n-Pentane < 0.001 gpm 0.001 GPA 2261-95 07/10/23 10:55 / jrj 07/10/23 10:55 / jrj Hexanes plus 0.001 GPA 2261-95 0.506 gpm **GPM Total** 0.506 gpm 0.001 GPA 2261-95 07/10/23 10:55 / jrj **GPM Pentanes plus** 0.506 gpm 0.001 GPA 2261-95 07/10/23 10:55 / jrj **CALCULATED PROPERTIES** Gross BTU per cu ft @ Std Cond. (HHV) 57 GPA 2261-95 07/10/23 10:55 / jrj 1 Net BTU per cu ft @ std cond. (LHV) 53 GPA 2261-95 07/10/23 10:55 / jrj 1 Pseudo-critical Pressure, psia 547 GPA 2261-95 07/10/23 10:55 / jrj 1 Pseudo-critical Temperature, deg R 249 GPA 2261-95 07/10/23 10:55 / jrj 1 Specific Gravity @ 60/60F 1.03 0.001 D3588-81 07/10/23 10:55 / jrj Air. % 94.57 0.01 GPA 2261-95 07/10/23 10:55 / jrj - The analysis was not corrected for air.

**COMMENTS** 

Report RL - Analyte Reporting Limit MCL - Maximum Contaminant Level

**Definitions:** QCL - Quality Control Limit ND - Not detected at the Reporting Limit (RL)

07/10/23 10:55 / jrj

<sup>-</sup> BTU, GPM, and specific gravity are corrected for deviation from ideal gas behavior.

<sup>-</sup> GPM = gallons of liquid at standard conditions per 1000 cu. ft. of moisture free gas @ standard conditions.

<sup>-</sup> To convert BTU to a water-saturated basis @ standard conditions, multiply by 0.9825.

<sup>-</sup> Standard conditions: 60 F & 14.73 psi on a dry basis.



## **QA/QC Summary Report**

Prepared by Billings, MT Branch

Client: Hall Environmental Work Order: B23070297 Report Date: 07/17/23

Analyte		Count	Result	Units	RL	%REC I	Low Limit	High Limit	RPD	RPDLimit	Qual
Method:	GPA 2261-95									Batch:	R405186
Lab ID:	B23070297-001ADUP	12 Saı	mple Duplic	ate		F	Run: GCNG	A-B_230710A		07/10/	23 11:21
Oxygen			20.7	Mol %	0.01				0.1	20	
Nitrogen			77.2	Mol %	0.01				0.1	20	
Carbon Did	oxide		0.98	Mol %	0.01				0.0	20	
Hydrogen S	Sulfide		< 0.01	Mol %	0.01					20	
Methane			< 0.01	Mol %	0.01					20	
Ethane			< 0.01	Mol %	0.01					20	
Propane			< 0.01	Mol %	0.01					20	
Isobutane			< 0.01	Mol %	0.01					20	
n-Butane			< 0.01	Mol %	0.01					20	
Isopentane	)		< 0.01	Mol %	0.01					20	
n-Pentane			< 0.01	Mol %	0.01					20	
Hexanes p	lus		1.07	Mol %	0.01				11	20	
Lab ID:	LCS071023	11 Lat	oratory Cor	ntrol Sample		F	Run: GCNG	A-B_230710A		07/10/	23 12:23
Oxygen			0.61	Mol %	0.01	122	70	130			
Nitrogen			5.97	Mol %	0.01	99	70	130			
Carbon Did	oxide		1.01	Mol %	0.01	102	70	130			
Methane			74.2	Mol %	0.01	99	70	130			
Ethane			6.03	Mol %	0.01	100	70	130			
Propane			5.15	Mol %	0.01	104	70	130			
Isobutane			2.02	Mol %	0.01	101	70	130			
n-Butane			2.04	Mol %	0.01	102	70	130			
Isopentane	;		1.02	Mol %	0.01	102	70	130			
n-Pentane			1.05	Mol %	0.01	105	70	130			
Hexanes p	lus		0.87	Mol %	0.01	109	70	130			

Qualifiers:

RL - Analyte Reporting Limit

ND - Not detected at the Reporting Limit (RL)

Trust our People. Trust our Data. www.energylab.com Billings, MT 406.252.6325 • Casper, WY 307.235.0515 Gillette, WY 307.686.7175 • Helena, MT 406.442.0711

### **Work Order Receipt Checklist**

#### Hall Environmental

#### B23070297

Login completed by:	Yvonna E. Smith		Date	Received: 7/6/2023	
Reviewed by:	gmccartney		Re	ceived by: crs	
Reviewed Date:	7/15/2023		Car	rier name: FedEx	
Shipping container/cooler in	good condition?	Yes 🔽	No 🗌	Not Present	
Custody seals intact on all sl	nipping container(s)/cooler(s)?	Yes 🔽	No 🗌	Not Present	
Custody seals intact on all sa	ample bottles?	Yes	No 🗌	Not Present ✓	
Chain of custody present?		Yes ✓	No 🗌		
Chain of custody signed whe	en relinquished and received?	Yes ✓	No 🗌		
Chain of custody agrees with	n sample labels?	Yes √	No 🗌		
Samples in proper container	/bottle?	Yes ✓	No 🗌		
Sample containers intact?		Yes √	No 🗌		
Sufficient sample volume for	indicated test?	Yes √	No 🗌		
All samples received within h (Exclude analyses that are c such as pH, DO, Res CI, Su	onsidered field parameters	Yes ✓	No 🗌		
Temp Blank received in all s	nipping container(s)/cooler(s)?	Yes	No 🗹	Not Applicable	
Container/Temp Blank tempe	erature:	19.5°C No Ice			
Containers requiring zero he bubble that is <6mm (1/4").	adspace have no headspace or	Yes	No 🗌	No VOA vials submitted	
Water - pH acceptable upon	receipt?	Yes	No 🗌	Not Applicable 🗹	

#### **Standard Reporting Procedures:**

Lab measurement of analytes considered field parameters that require analysis within 15 minutes of sampling such as pH, Dissolved Oxygen and Residual Chlorine, are qualified as being analyzed outside of recommended holding time.

Solid/soil samples are reported on a wet weight basis (as received) unless specifically indicated. If moisture corrected, data units are typically noted as –dry. For agricultural and mining soil parameters/characteristics, all samples are dried and ground prior to sample analysis.

The reference date for Radon analysis is the sample collection date. The reference date for all other Radiochemical analyses is the analysis date. Radiochemical precision results represent a 2-sigma Total Measurement Uncertainty.

#### **Contact and Corrective Action Comments:**

None

HALL
ENVIRONMENTAL
ANALYSIS
LABORATORY

CHAIN OF CUSTODY RECORD PAGE 1 OFF 1

SCORD PAGE: 1 OF: 1 Half Environmental Analysis Laboratory: 1401 Harkins NE 1901 HEL: 505-345-3407 Hebsite: www.hallenvironmental.com

(406) 252-6069			ANALYTICAL COMMENTS. 02, 002 B13O70297
FAX	EMAIL.		ANALYTICA
(406) 869-6253			COLLECTION PET ANAL Y DATE SECONO PM 1 Natural Gas Analysis. 02, CO2
PHONE	ACCOUNT #:		COLLECTION DATE 6/29/2023 2:20:00 PM
ies			MATRIX
Energy Laboratories			BOTTLE TYPE TEDLAR
SUB CONTRATOR Energy Labs - Billings COMPANY:	1120 South 27th Street	, MT 59107	CLIENT SAMPLE ID
NIRATOR Energy	1120 So	CITY, STATE, ZIP Billings, MT 59107	EM SAMPLE CLIENT SAM 1 2306G12-001B Influent All Wells
SUBCO	ADDRESS	CITY. SI	ITEM 1 2

	- Carto	Time	Received By	Date. Time	REPO	REPORT TRANSMITTAL DESIRED	
refusion by	6/30/2023	,	7:33 AM		HARDCOPY (extra cost)	FAX	ONLINE
Relinquished By:	Date:	Time.	Received By:	Date 11me		FOR LAB USE ONLY	
Relinquished By	Date	Ттте.	water dee	deer 1/4/23 0855	Temp of samples	C Attempt to Cool "	
TAT:	Standard	2	RUSH Next BD	2nd BD 3rd BD			



Hall Environmental Analysis Laboratory 4901 Hawkins NE Albuquerque. NM 87109 TEL: 505-345-3975 FAX: 505-345-4107

## Sample Log-In Check List

Released to Imaging: 7/3/2024 7:35:04 AM

Dies Dies		websne:	www.nauenvironmeniai.	com		
Client Name:	HILCORP ENERGY	Work Order N	Number: 2306G12		RcptNo: 1	
Received By:	Tracy Casarrubias	6/30/2023 6:25	5:00 AM			
Completed By:	Tracy Casarrubias	6/30/2023 7:30	):22 AM			
Reviewed By:	Tu 6/30/23					
Chain of Cus	stod <u>y</u>					
1. Is Chain of C	ustody complete?		Yes 🗌	No 🗹	Not Present	
2. How was the	sample delivered?		Courier			
Log In						
<ol><li>Was an atten</li></ol>	npt made to cool the sample	·s?	Yes 🗌	No 📙	NA 🗹	
4. Were all sam	ples received at a temperatu	re of >0° C to 6.0°C	Yes 🗌	No 🗌	NA 🗹	
5. Sample(s) in	proper container(s)?		Yes 🗹	No 🗌		
6. Sufficient sam	nple volume for indicated tes	st(s)?	Yes 🗹	No 🗌		
7. Are samples (	(except VOA and ONG) prop	perly preserved?	Yes 🗹	No 🗌		
8. Was preserva	ative added to bottles?		Yes 🗌	No 🗹	NA 🗌	
9. Received at le	east 1 vial with headspace <	1/4" for AQ VOA?	Yes	No 🗌	NA 🗹	
10. Were any sar	mple containers received bro	oken?	Yes 🗆	No 🗹	# of preserved	
	ork match bottle labels? ancies on chain of custody)		Yes 🗹	No 🗌	bottles checked for pH: (	unless noted)
	correctly identified on Chain	of Custody?	Yes 🗹	No 🗌	Adjusted 7	= - ,
3. Is it clear wha	t analyses were requested?		Yes 🔽	No 🗌	15cm	No /30
	ing times able to be met? ustomer for authorization.)		Yes 🗹	No 🗌	Checked by:	04/30
Special Handl	ling (if applicable)					
15. Was client no	otified of all discrepancies w	ith this order?	Yes	No 🗆	NA 🗹	
Person	Notified:		Date:	and the second second		
By Who	om:	,	Via: eMail P	hone 🗌 Fax	☐ In Person	
Regard	ling:		THAT SHE WHEN A SHE WAS A SHE WAS		THE STATE OF THE S	
Client I	nstructions: Mailing addres	ss,phone number an	d Email/Fax are missin	on COC-TM	C 6/30/23	

#### 16. Additional remarks:

#### 17. Cooler Information

Cooler No	Temp ºC	Condition	Seal Intact	Seal No	Seal Date	Signed By
1	NA`	Good	Yes			

3 9:29:22 AN
.29:22 A
.29:22 A
29:22
29.2
29.2
29.2
-29
-29
-29
:29
?
``
3 9:
39
3
3
777
Oi
$\sim$
0
2.71
1
0
-
_
~
0
7
-
( )
$\overline{}$
$\sim$
-
9
~
e
_
* 100
0
್ರ
0
~
-

Chain-ot-Custody Record	l urn-Around Time:	LAIL ENVIDONMENTAL
Client: Hilleorp Energy (o	⊠ Standard □ Rush	
Ath, Kote Koustman	·	www.hallenvironmental.com
	Lowell Att	4901 Hawkins NE - Albuquerque, NM 87109
	Project #:	10
Phone #:		Analysis Request
email or Fax#:		(o bos
QA/QC Package:	17de	SB's SMI SMI SMI SMI SMI SMI SMI SMI SMI SMI
☐ Standard ☐ Level 4 (Full Validation)		) P(3)
	r. Dany Burns	(1:4) (1:4)
□ NELAC □ Other	□ Yes □ No	O) 3\26 \do (\do (\do (\do (\do (\do (\do (\do (
□ EDD (Type)		od Bylo Bylo Bylo Bylo Bylo Bylo Bylo Bylo
	Cooler Temp(including CF): N/A (°C)	15D estice yy 83 yr, 1 NOA sem
Otto	Container Preservative HEAL No.	PH-80 8081 Pe 1081 Pe 1081 Pe 1081 Ce 1081 Ce 1081 Ce
3 14:20 Att	To letalar NA mi	
Date: Time: Relinquished by: 6-14-13   Sch	Received by: Via: Date Time	Remarks: Abwins Ognes 111M
Date: Time: Relinquished by:	Received by: Via: Courte Date Time	)
your 1824 / Mother placed	6/30/13	
Released to Imaging 7/3/2024 7:33:04 124	ubcontracted to other accredited laboratories. This serves as notice of this	Freleased to Imaging: 732024 23:04 23:04 23:04 23:04 24 24 25:04 25:04 25:04 25:04 25:04 25:05:05:05:05:05:05:05:05:05:05:05:05:05

Hall Environmental Analysis Laboratory

TEL: 505-345-3975 FAX: 505-345-4107

Website: www.hallenvironmental.com

4901 Hawkins NE

Albuquerque, NM 87109



July 21, 2023

Kate Kaufman

Hilcorp Energy PO Box 61529

Houston, TX 77208-1529

TEL: (337) 276-7676

FAX:

RE: Howell M 1 OrderNo.: 2307628

#### Dear Kate Kaufman:

Hall Environmental Analysis Laboratory received 1 sample(s) on 7/14/2023 for the analyses presented in the following report.

These were analyzed according to EPA procedures or equivalent. To access our accredited tests please go to www.hallenvironmental.com or the state specific web sites. In order to properly interpret your results, it is imperative that you review this report in its entirety. See the sample checklist and/or the Chain of Custody for information regarding the sample receipt temperature and preservation. Data qualifiers or a narrative will be provided if the sample analysis or analytical quality control parameters require a flag. When necessary, data qualifiers are provided on both the sample analysis report and the QC summary report, both sections should be reviewed. All samples are reported, as received, unless otherwise indicated. Lab measurement of analytes considered field parameters that require analysis within 15 minutes of sampling such as pH and residual chlorine are qualified as being analyzed outside of the recommended holding time.

Please don't hesitate to contact HEAL for any additional information or clarifications.

ADHS Cert #AZ0682 -- NMED-DWB Cert #NM9425 -- NMED-Micro Cert #NM0901

Sincerely,

Andy Freeman

Laboratory Manager

Indes

4901 Hawkins NE

Albuquerque, NM 87109

### **Analytical Report**

Lab Order 2307628 Date Reported: 7/21/2023

### Hall Environmental Analysis Laboratory, Inc.

**CLIENT:** Hilcorp Energy Client Sample ID: Howell M#1 Influent **Project:** Howell M<sub>1</sub> **Collection Date:** 7/13/2023 12:55:00 PM 2307628-001 Lab ID: Matrix: AIR Received Date: 7/14/2023 6:30:00 AM

	TVIANTING TITLE						
Analyses	Result	RL	Qual Units	DF	Date Analyzed	Batch	
EPA METHOD 8015D: GASOLINE RANG	GE				Analys	t: CCM	
Gasoline Range Organics (GRO)	25000	250	μg/L	1	7/14/2023 3:29:00 PM	G98239	
Surr: BFB	103	70-130	%Rec	1	7/14/2023 3:29:00 PM	G98239	
EPA METHOD 8260B: VOLATILES					Analys	t: CCM	
Benzene	51	5.0	μg/L	50	7/14/2023 3:29:00 PM	R98239	
Toluene	360	5.0	μg/L	50	7/14/2023 3:29:00 PM	R98239	
Ethylbenzene	28	5.0	μg/L	50	7/14/2023 3:29:00 PM	R98239	
Methyl tert-butyl ether (MTBE)	ND	5.0	μg/L	50	7/14/2023 3:29:00 PM	R98239	
1,2,4-Trimethylbenzene	11	5.0	μg/L	50	7/14/2023 3:29:00 PM	R98239	
1,3,5-Trimethylbenzene	11	5.0	μg/L	50	7/14/2023 3:29:00 PM	R98239	
1,2-Dichloroethane (EDC)	ND	5.0	μg/L	50	7/14/2023 3:29:00 PM	R98239	
1,2-Dibromoethane (EDB)	ND	5.0	μg/L	50	7/14/2023 3:29:00 PM	R98239	
Naphthalene	ND	10	μg/L	50	7/14/2023 3:29:00 PM	R98239	
1-Methylnaphthalene	ND	20	μg/L	50	7/14/2023 3:29:00 PM	R98239	
2-Methylnaphthalene	ND	20	μg/L	50	7/14/2023 3:29:00 PM	R98239	
Acetone	ND	50	μg/L	50	7/14/2023 3:29:00 PM	R98239	
Bromobenzene	ND	5.0	μg/L	50	7/14/2023 3:29:00 PM	R98239	
Bromodichloromethane	ND	5.0	μg/L	50	7/14/2023 3:29:00 PM	R98239	
Bromoform	ND	5.0	μg/L	50	7/14/2023 3:29:00 PM	R98239	
Bromomethane	ND	10	μg/L	50	7/14/2023 3:29:00 PM	R98239	
2-Butanone	ND	50	μg/L	50	7/14/2023 3:29:00 PM	R98239	
Carbon disulfide	ND	50	μg/L	50	7/14/2023 3:29:00 PM	R98239	
Carbon tetrachloride	ND	5.0	μg/L	50	7/14/2023 3:29:00 PM	R98239	
Chlorobenzene	ND	5.0	μg/L	50	7/14/2023 3:29:00 PM	R98239	
Chloroethane	ND	10	μg/L	50	7/14/2023 3:29:00 PM	R98239	
Chloroform	ND	5.0	μg/L	50	7/14/2023 3:29:00 PM	R98239	
Chloromethane	ND	5.0	μg/L	50	7/14/2023 3:29:00 PM	R98239	
2-Chlorotoluene	ND	5.0	μg/L	50	7/14/2023 3:29:00 PM	R98239	
4-Chlorotoluene	ND	5.0	μg/L	50	7/14/2023 3:29:00 PM	R98239	
cis-1,2-DCE	ND	5.0	μg/L	50	7/14/2023 3:29:00 PM	R98239	
cis-1,3-Dichloropropene	ND	5.0	μg/L	50	7/14/2023 3:29:00 PM	R98239	
1,2-Dibromo-3-chloropropane	ND	10	μg/L	50	7/14/2023 3:29:00 PM	R98239	
Dibromochloromethane	ND	5.0	μg/L	50	7/14/2023 3:29:00 PM	R98239	
Dibromomethane	ND	10	μg/L	50	7/14/2023 3:29:00 PM	R98239	
1,2-Dichlorobenzene	ND	5.0	μg/L	50	7/14/2023 3:29:00 PM	R98239	
1,3-Dichlorobenzene	ND	5.0	μg/L	50	7/14/2023 3:29:00 PM	R98239	
1,4-Dichlorobenzene	ND	5.0	μg/L	50	7/14/2023 3:29:00 PM	R98239	
Dichlorodifluoromethane	ND	5.0	μg/L	50	7/14/2023 3:29:00 PM	R98239	
1,1-Dichloroethane	ND	5.0	μg/L	50	7/14/2023 3:29:00 PM	R98239	
1,1-Dichloroethene	ND	5.0	μg/L	50	7/14/2023 3:29:00 PM	R98239	

Refer to the QC Summary report and sample login checklist for flagged QC data and preservation information.

#### Qualifiers:

- Value exceeds Maximum Contaminant Level.
- D Sample Diluted Due to Matrix
- H Holding times for preparation or analysis exceeded
- ND Not Detected at the Reporting Limit
- PQL Practical Quanitative Limit
- % Recovery outside of standard limits. If undiluted results may be estimated.
- Analyte detected in the associated Method Blank
- Е Above Quantitation Range/Estimated Value
- Analyte detected below quantitation limits
- Sample pH Not In Range
- RL Reporting Limit

Page 1 of 2

### **Analytical Report**

Lab Order **2307628**Date Reported: **7/21/2023** 

### Hall Environmental Analysis Laboratory, Inc.

CLIENT: Hilcorp Energy

Client Sample ID: Howell M#1 Influent

Project: Howell M 1

Collection Date: 7/13/2023 12:55:00 PM

**Lab ID:** 2307628-001 **Matrix:** AIR **Received Date:** 7/14/2023 6:30:00 AM

EPA METHOD 8260B: VOLATILES  1,2-Dichloropropane  1,3-Dichloropropane	ND ND ND	5.0				Analys	· CCM
• •	ND ND					/ tildiy 5	i. CCIVI
1.2 Dichloropropago	ND	<b>-</b> ^		μg/L	50	7/14/2023 3:29:00 PM	R98239
1,3-Dichiolopiopane		5.0		μg/L	50	7/14/2023 3:29:00 PM	R98239
2,2-Dichloropropane		5.0		μg/L	50	7/14/2023 3:29:00 PM	R98239
1,1-Dichloropropene	ND	5.0		μg/L	50	7/14/2023 3:29:00 PM	R98239
Hexachlorobutadiene	ND	5.0		μg/L	50	7/14/2023 3:29:00 PM	R98239
2-Hexanone	ND	50		μg/L	50	7/14/2023 3:29:00 PM	R98239
Isopropylbenzene	ND	5.0		μg/L	50	7/14/2023 3:29:00 PM	R98239
4-Isopropyltoluene	ND	5.0		μg/L	50	7/14/2023 3:29:00 PM	R98239
4-Methyl-2-pentanone	ND	50		μg/L	50	7/14/2023 3:29:00 PM	R98239
Methylene chloride	ND	15		μg/L	50	7/14/2023 3:29:00 PM	R98239
n-Butylbenzene	ND	15		μg/L	50	7/14/2023 3:29:00 PM	R98239
n-Propylbenzene	ND	5.0		μg/L	50	7/14/2023 3:29:00 PM	R98239
sec-Butylbenzene	ND	5.0		μg/L	50	7/14/2023 3:29:00 PM	R98239
Styrene	ND	5.0		μg/L	50	7/14/2023 3:29:00 PM	R98239
tert-Butylbenzene	ND	5.0		μg/L	50	7/14/2023 3:29:00 PM	R98239
1,1,1,2-Tetrachloroethane	ND	5.0		μg/L	50	7/14/2023 3:29:00 PM	R98239
1,1,2,2-Tetrachloroethane	ND	5.0		μg/L	50	7/14/2023 3:29:00 PM	R98239
Tetrachloroethene (PCE)	ND	5.0		μg/L	50	7/14/2023 3:29:00 PM	R98239
trans-1,2-DCE	ND	5.0		μg/L	50	7/14/2023 3:29:00 PM	R98239
trans-1,3-Dichloropropene	ND	5.0		μg/L	50	7/14/2023 3:29:00 PM	R98239
1,2,3-Trichlorobenzene	ND	5.0		μg/L	50	7/14/2023 3:29:00 PM	R98239
1,2,4-Trichlorobenzene	ND	5.0		μg/L	50	7/14/2023 3:29:00 PM	R98239
1,1,1-Trichloroethane	ND	5.0		μg/L	50	7/14/2023 3:29:00 PM	R98239
1,1,2-Trichloroethane	ND	5.0		μg/L	50	7/14/2023 3:29:00 PM	R98239
Trichloroethene (TCE)	ND	5.0		μg/L	50	7/14/2023 3:29:00 PM	R98239
Trichlorofluoromethane	ND	5.0		μg/L	50	7/14/2023 3:29:00 PM	R98239
1,2,3-Trichloropropane	ND	10		μg/L	50	7/14/2023 3:29:00 PM	R98239
Vinyl chloride	ND	5.0		μg/L	50	7/14/2023 3:29:00 PM	R98239
Xylenes, Total	320	7.5		μg/L	50	7/14/2023 3:29:00 PM	R98239
Surr: Dibromofluoromethane	102	70-130		%Rec	50	7/14/2023 3:29:00 PM	R98239
Surr: 1,2-Dichloroethane-d4	93.4	70-130		%Rec	50	7/14/2023 3:29:00 PM	R98239
Surr: Toluene-d8	142	70-130	S	%Rec	50	7/14/2023 3:29:00 PM	R98239
Surr: 4-Bromofluorobenzene	122	70-130		%Rec	50	7/14/2023 3:29:00 PM	R98239

Refer to the QC Summary report and sample login checklist for flagged QC data and preservation information.

Qualifiers:

- Value exceeds Maximum Contaminant Level.
- D Sample Diluted Due to Matrix
- H Holding times for preparation or analysis exceeded
- ND Not Detected at the Reporting Limit
- PQL Practical Quanitative Limit
- B Analyte detected in the associated Method Blank
- E Above Quantitation Range/Estimated Value
- J Analyte detected below quantitation limits
- P Sample pH Not In Range
- RL Reporting Limit

Page 2 of 2

#### ANALYTICAL SUMMARY REPORT

July 20, 2023

Hall Environmental 4901 Hawkins St NE Ste D Albuquerque, NM 87109-4372

Work Order:

B23071208

Quote ID: B15626

Project Name:

Not Indicated

Energy Laboratories Inc Billings MT received the following 1 sample for Hall Environmental on 7/18/2023 for analysis.

Lab ID	Client Sample ID	Collect Date Receive	e Date Matrix	Test
B23071208-001	2307628-001B, Howell M#1 Influent	07/13/23 12:55 07/	18/23 Air	Air Correction Calculations Appearance and Comments Calculated Properties GPM @ std cond,/1000 cu. ft., moist. Free Natural Gas Analysis Specific Gravity @ 60/60

The analyses presented in this report were performed by Energy Laboratories, Inc., 1120 S 27th St., Billings, MT 59101, unless otherwise noted. Any exceptions or problems with the analyses are noted in the report package. Any issues encountered during sample receipt are documented in the Work Order Receipt Checklist.

The results as reported relate only to the item(s) submitted for testing. This report shall be used or copied only in its entirety. Energy Laboratories, Inc. is not responsible for the consequences arising from the use of a partial report.

If you have any questions regarding these test results, please contact your Project Manager.

Report Approved By:

#### LABORATORY ANALYTICAL REPORT

Prepared by Billings, MT Branch

Client: Hall Environmental
Project: Not Indicated
Lab ID: B23071208-001

Client Sample ID: 2307628-001B, Howell M#1 Influent

Report Date: 07/20/23 Collection Date: 07/13/23 12:55 DateReceived: 07/18/23

Matrix: Air

Analyses	Result	Units	Qualifiers	RL	MCL/ QCL	Method	Analysis Date / By
GAS CHROMATOGRAPHY ANALYSIS	REPORT						
Oxygen	21.38	Mol %		0.01		GPA 2261-95	07/19/23 09:40 / ikc
Nitrogen	77.44	Mol %		0.01		GPA 2261-95	07/19/23 09:40 / ikc
Carbon Dioxide	0.49	Mol %		0.01		GPA 2261-95	07/19/23 09:40 / ikc
Hydrogen Sulfide	<0.01	Mol %		0.01		GPA 2261-95	07/19/23 09:40 / ikc
Methane	< 0.01	Mol %		0.01		GPA 2261-95	07/19/23 09:40 / ikc
Ethane	< 0.01	Mol %		0.01		GPA 2261-95	07/19/23 09:40 / ikc
Propane	< 0.01	Mol %		0.01		GPA 2261-95	07/19/23 09:40 / ikc
Isobutane	< 0.01	Mol %		0.01		GPA 2261-95	07/19/23 09:40 / ikc
n-Butane	< 0.01	Mol %		0.01		GPA 2261-95	07/19/23 09:40 / ikc
Isopentane	< 0.01	Mol %		0.01		GPA 2261-95	07/19/23 09:40 / ikc
n-Pentane	< 0.01	Mol %		0.01		GPA 2261-95	07/19/23 09:40 / ikc
Hexanes plus	0.69	Mol %		0.01		GPA 2261-95	07/19/23 09:40 / ikc
Propane	< 0.001	gpm		0.001		GPA 2261-95	07/19/23 09:40 / ikc
Isobutane	< 0.001	gpm		0.001		GPA 2261-95	07/19/23 09:40 / ikc
n-Butane	< 0.001	gpm		0.001		GPA 2261-95	07/19/23 09:40 / ikc
Isopentane	< 0.001	gpm		0.001		GPA 2261-95	07/19/23 09:40 / ikc
n-Pentane	< 0.001	gpm		0.001		GPA 2261-95	07/19/23 09:40 / ikc
Hexanes plus	0.291	gpm		0.001		GPA 2261-95	07/19/23 09:40 / ikc
GPM Total	0.291	gpm		0.001		GPA 2261-95	07/19/23 09:40 / ikc
GPM Pentanes plus	0.291	gpm		0.001		GPA 2261-95	07/19/23 09:40 / ikc
CALCULATED PROPERTIES							
Gross BTU per cu ft @ Std Cond. (HHV)	33			1		GPA 2261-95	07/19/23 09:40 / ikc
Net BTU per cu ft @ std cond. (LHV)	30			1		GPA 2261-95	07/19/23 09:40 / ikc
Pseudo-critical Pressure, psia	546			1		GPA 2261-95	07/19/23 09:40 / ikc
Pseudo-critical Temperature, deg R	245			1		GPA 2261-95	07/19/23 09:40 / ikc
Specific Gravity @ 60/60F	1.01			0.001		D3588-81	07/19/23 09:40 / ikc
Air, %	97.70			0.01		GPA 2261-95	07/19/23 09:40 / ikc
Air, % - The analysis was not corrected for air.	97.70			0.01		GPA 2261-95	07/19/23 0

**COMMENTS** 

- 07/19/23 09:40 / ikc

Report RL - Analyte Reporting Limit

MCL - Maximum Contaminant Level

**Definitions:** QCL - Quality Control Limit

ND - Not detected at the Reporting Limit (RL)

<sup>-</sup> BTU, GPM, and specific gravity are corrected for deviation from ideal gas behavior.

<sup>-</sup> GPM = gallons of liquid at standard conditions per 1000 cu. ft. of moisture free gas @ standard conditions.

<sup>-</sup> To convert BTU to a water-saturated basis @ standard conditions, multiply by 0.9825.

<sup>-</sup> Standard conditions: 60 F & 14.73 psi on a dry basis.



## **QA/QC Summary Report**

Prepared by Billings, MT Branch

Client: Hall Environmental Work Order: B23071208 Report Date: 07/20/23

							Поро	Duto.	01720720	
Analyte		Count Result	Units	RL	%REC L	ow Limit	High Limit	RPD	RPDLimit	Qual
Method:	GPA 2261-95								Batch:	R405676
Lab ID:	B23071208-001ADUP	12 Sample Dupli	cate		R	un: GCNG	A-B_230719A		07/19	/23 10:05
Oxygen		21.4	Mol %	0.01				0.1	20	
Nitrogen		77.5	Mol %	0.01				0	20	
Carbon D	Dioxide	0.48	Mol %	0.01				2.1	20	
Hydroger	n Sulfide	<0.01	Mol %	0.01					20	
Methane		0.01	Mol %	0.01					20	
Ethane		<0.01	Mol %	0.01					20	
Propane		<0.01	Mol %	0.01					20	
Isobutane	е	<0.01	Mol %	0.01					20	
n-Butane		<0.01	Mol %	0.01					20	
Isopentar	ne	<0.01	Mol %	0.01					20	
n-Pentan	е	<0.01	Mol %	0.01					20	
Hexanes	plus	0.65	Mol %	0.01				6.0	20	
Lab ID:	LCS071923	11 Laboratory Co	ontrol Sample		R	un: GCNG	A-B_230719A		07/19	/23 15:40
Oxygen		0.60	Mol %	0.01	120	70	130			
Nitrogen		5.99	Mol %	0.01	100	70	130			
Carbon D	Dioxide	1.00	Mol %	0.01	101	70	130			
Methane		74.4	Mol %	0.01	99	70	130			
Ethane		6.04	Mol %	0.01	101	70	130			
Propane		5.27	Mol %	0.01	107	70	130			
Isobutane	е	1.99	Mol %	0.01	99	70	130			
n-Butane		1.99	Mol %	0.01	99	70	130			
Isopentar	ne	1.00	Mol %	0.01	100	70	130			
n-Pentan	е	1.01	Mol %	0.01	101	70	130			
Hexanes	plus	0.75	Mol %	0.01	94	70	130			

Qualifiers:

RL - Analyte Reporting Limit

ND - Not detected at the Reporting Limit (RL)



Trust our People. Trust our Data. www.energylab.com Billings, MT 406.252.6325 • Casper, WY 307.235.0515 Gillette, WY 307.686.7175 • Helena, MT 406.442.0711

## **Work Order Receipt Checklist**

#### Hall Environmental

Login completed by: Leslie S. Cadreau

#### B23071208

Date Received: 7/18/2023

3 11 1 11 17					
Reviewed by:	gmccartney		Re	eceived by: lel	
Reviewed Date:	7/19/2023		Car	rrier name: FedEx	
Shipping container/cooler in	good condition?	Yes 🗹	No 🗌	Not Present	
Custody seals intact on all sh	nipping container(s)/cooler(s)?	Yes ✓	No 🗌	Not Present	
Custody seals intact on all sa	ample bottles?	Yes	No 🗌	Not Present ✓	
Chain of custody present?		Yes ✓	No 🗌		
Chain of custody signed whe	en relinquished and received?	Yes ✓	No 🗌		
Chain of custody agrees with	sample labels?	Yes ✓	No 🗌		
Samples in proper container	/bottle?	Yes ✓	No 🗌		
Sample containers intact?		Yes ✓	No 🗌		
Sufficient sample volume for	indicated test?	Yes ✓	No 🗌		
All samples received within h (Exclude analyses that are couch as pH, DO, Res Cl, Su	onsidered field parameters	Yes 🔽	No 🗌		
Temp Blank received in all sl	hipping container(s)/cooler(s)?	Yes	No 🗸	Not Applicable	
Container/Temp Blank tempe	erature:	22.6°C No Ice			
Containers requiring zero heabubble that is <6mm (1/4").	adspace have no headspace or	Yes	No 🗌	No VOA vials submitted	
Water - pH acceptable upon	receipt?	Yes	No 🗌	Not Applicable ✓	

#### **Standard Reporting Procedures:**

Lab measurement of analytes considered field parameters that require analysis within 15 minutes of sampling such as pH, Dissolved Oxygen and Residual Chlorine, are qualified as being analyzed outside of recommended holding time.

Solid/soil samples are reported on a wet weight basis (as received) unless specifically indicated. If moisture corrected, data units are typically noted as –dry. For agricultural and mining soil parameters/characteristics, all samples are dried and ground prior to sample analysis.

The reference date for Radon analysis is the sample collection date. The reference date for all other Radiochemical analyses is the analysis date. Radiochemical precision results represent a 2-sigma Total Measurement Uncertainty.

#### **Contact and Corrective Action Comments:**

None

ENVIRONMENTAL LABORATORY MANALYSIS

OF: CHAIN OF CUSTODY RECORD PAGE: 1

Hall Environmental Analysis Laboratory Albuquerque, NAI 87109 4901 Hankins NE TEL: 505-345-3975 FAX: 505-345-4107 Website: www.hallenvironmental.com

(406) 252-6069 EMAIL FAX (406) 869-6253 ACCOUNT # PHONE **Energy Laboratories** COMPANY 1120 South 27th Street SUBCONTRATOR Energy Labs -Billings

ANALYTICAL COMMENTS 7/13/2023 12:55:00 PM 1 \*\*5 DAY TAT\*\* Natural Gas Analysis 02,CO2 # CONTAINERS COLLECTION MATRIX Air BOTTLE TEDLAR CLIENT SAMPLE ID 2307628-001B Howell M#1 Influent SAMPLE

SPECIAL INSTRUCTIONS / COMMENTS:

Please include the LAB ID and the CLIENT SAMPLE ID on all final reports. Please e-mail results to lab@hallenvironmental.com. Please return all coolers and blue ice. Thank you.

Received By: Date: Time: Report TRANSMITTAL DESIRED:	Received By EAX EMAIL ONLINE		Keened By Lime 1 11me 1300 Tenn of samples C Attenut to Cool 7	Conductor to disease	Сопшенту
Received By:	Received By	0 . 0	Kecewed By Lyde, Lek	1	)
	Date. Time:		Date	Standard	,
Relinquished By:	Relinquished By:	Dollars inhaid Do	Nemdusied by	TAT: Star	

CITY, STATE, ZIP. Billings, MT 59107

ITEM

ADDRESS



Hall Environmental Analysis Laboratory 4901 Hawkins NE Albuquerque, NM 87109

TEL: 505-345-3975 FAX: 505-345-4107 Website: www.hallenvironmental.com

## Sample Log-In Check List

Released to Imaging: 7/3/2024 7:35:04 AM

Client Name:	Hilcorp Energy	Work Order Number	2307628		RcptNo:	1
Received By:	Tracy Casarrubias	7/14/2023 6:30:00 AM	i			
Completed By:	Tracy Casarrubias	7/14/2023 7:00:09 AM	1			
Reviewed By:	A 7-14-23					
Chain of Custo	odv					
1. Is Chain of Cus			Yes 🗌	No 🗹	Not Present	
2. How was the sa	ample delivered?		Courier			
Log In						
	ot made to cool the sam	ples?	Yes 🗌	No 🗌	NA 🗹	
4. Were all sample	es received at a temper	rature of >0° C to 6.0°C	Yes 🗌	No 🗌	NA 🗹	
5. Sample(s) in pi	roper container(s)?		Yes 🗹	No 🗌		
6. Sufficient samp	le volume for indicated	test(s)?	Yes 🗹	No 🗌		
7. Are samples (e	xcept VOA and ONG) p	roperly preserved?	Yes 🗹	No 🗌		
8. Was preservati	ve added to bottles?		Yes 🗌	No 🗹	na 🗆	
9. Received at lea	st 1 vial with headspace	e <1/4" for AQ VOA?	Yes 🗌	No 🗌	NA 🗹	
10. Were any sam	ple containers received	broken?	Yes	No 🗹	# of preserved	
· ·	k match bottle labels? ncies on chain of custoo	tv)	Yes 🗹	No 🗆	bottles checked for pH: (<2 or	>12 unless noted)
	prectly identified on Cha		Yes 🗹	No 🗀	Adjusted?	
	analyses were requeste		Yes 🗸	No 🗌		\ l =
14. Were all holding	g times able to be met? stomer for authorization		Yes 🗹	No 🗆	checked by:	1~714/2
Special Handli	ng (if applicable)					
15. Was client noti	ified of all discrepancies	s with this order?	Yes 🗌	No 🗌	NA 🗹	
Person N	Notified:	Date:				
By Whor	n:	Via:	eMail	Phone  Fax	☐ In Person	
Regardir	ng:		VIVOUS BRAD BRADE		***************************************	
Client Ins	structions: Mailing add	dress.phone number, and Ema	il/Fax are miss	sing on COC- TM	IC 7/14/23	
16. Additional rem	narks:					
17. Cooler Inform Cooler No	nation Temp °C Condition N/A Good	n Seal Intact Seal No Yes	Seal Date	Signed By		

13/2023 9:29:22 A
3/2023 9:29:22
3/2023 9:29:22
3/2023 9:29:22
3/2023 9:29:22
3/2023 9:29
3/2023 9:29
3/2023 9:29
3/2023 9:29
3/2023 9:29
3/2023 9:2
3/2023 9:2
3/2023 9:
3/2023 9.
3/2023 9.
3/2023
3/2023
3/202
3/202
3/202
3/202
3/20
3/20
3/2
3/2
3
3
5.3
5.3
5.3
0
-
-
- 1
٠.
F 3
C 1
0
_
-
~
~
~
Ē.
Ē.
Ę.
eiv
eiv
ceive
ceive
eceiva
eceiva
eceiva
ceive

Chain-of-Custody Record	l urn-Around I line:	HALL ENVIRONMENTAL
Client: I lan Kate Kaufman	☑ Standard □ Rush	
8	Project Name:	www.hallenvironmental.com
ddress:	Howell M#1	4901 Hawkins NE - Albuquerque, NM 87109
,	Project #:	Tel. 505-345-3975 Fax 505-345-4107
Phone #:		Analysis Request
email or Fax#:	Project Manager: Sturt Hyde	<sup>†</sup> O9
QA/QC Package:	shyde ansolum.com	8'83 8MI 8MI
☐ Standard ☐ Level 4 (Full Validation)		708 o PC
Accreditation:   Az Compliance	Sampler:	3808 (1:1) (1:1) (1:1)
□ NELAC □ Other	On Ice:	09 50 8 3, 1 3, 1
□ EDD (Type)	# of Coolers:	od By Od By Od By Od By Od
	Cooler Temp(including cF): N/A (°C)	deth Meth yy 8: 8 M8 8 M3r, 76 AOV
	Preservative	TEX / PH:80 PB (// PH:80 CRA PI:1, F, I CRA PI:1, F
Date Time Matrix Sample Name	1 ype and # 1 ype	8 O B B
المسترا اللباء الدارمة		
	7	
Date: Time: Relinquished by:	Regelved by: Via: Date Time	Remarks:
3	Date Ti	
	E/N/+	
The manual section of the section of	subcontracted to other accredited laboratories. This serves as notice of this	This serves as notice of this possibility. Any sub-contracted data will be clearly notated on the analytical report.

Released to Imaging: 7/3/2024 7:35:04 AM



Hall Environmental Analysis Laboratory 4901 Hawkins NE Albuquerque, NM 87109 TEL: 505-345-3975 FAX: 505-345-4107 Website: www.hallenvironmental.com

August 10, 2023

Kate Kaufman HILCORP ENERGY PO Box 4700 Farmington, NM 87499

TEL: (505) 564-0733

FAX:

RE: Howell M1 OrderNo.: 2307D98

#### Dear Kate Kaufman:

Hall Environmental Analysis Laboratory received 1 sample(s) on 7/28/2023 for the analyses presented in the following report.

These were analyzed according to EPA procedures or equivalent. To access our accredited tests please go to www.hallenvironmental.com or the state specific web sites. In order to properly interpret your results, it is imperative that you review this report in its entirety. See the sample checklist and/or the Chain of Custody for information regarding the sample receipt temperature and preservation. Data qualifiers or a narrative will be provided if the sample analysis or analytical quality control parameters require a flag. When necessary, data qualifiers are provided on both the sample analysis report and the QC summary report, both sections should be reviewed. All samples are reported, as received, unless otherwise indicated. Lab measurement of analytes considered field parameters that require analysis within 15 minutes of sampling such as pH and residual chlorine are qualified as being analyzed outside of the recommended holding time.

Please don't hesitate to contact HEAL for any additional information or clarifications.

ADHS Cert #AZ0682 -- NMED-DWB Cert #NM9425 -- NMED-Micro Cert #NM0901

Sincerely,

Andy Freeman

Laboratory Manager

Indes

4901 Hawkins NE

Albuquerque, NM 87109

#### **Analytical Report** Lab Order 2307D98

Date Reported: 8/10/2023

### Hall Environmental Analysis Laboratory, Inc.

**CLIENT: HILCORP ENERGY** Client Sample ID: Howell M#1 Influent **Project:** Howell M1 **Collection Date:** 7/27/2023 1:40:00 PM Lab ID: 2307D98-001 Matrix: AIR Received Date: 7/28/2023 7:00:00 AM

EPA METHOD 8260B: VOLATILES  Benzene Toluene Ethylbenzene	49 340 27 ND 11 12	5.0 5.0 5.0 5.0	µg/L µg/L µg/L	50 50	Analyst: <b>CCM</b> 8/2/2023 2:02:00 PM 8/2/2023 2:02:00 PM
Toluene	340 27 ND 11	5.0 5.0 5.0	μg/L		
	27 ND 11	5.0 5.0		50	0/2/2022 2:02:00 DM
Ethylhenzene	ND 11	5.0	μg/L		0/2/2023 2:U2:UU PIVI
211/1001120110	11			50	8/2/2023 2:02:00 PM
Methyl tert-butyl ether (MTBE)			μg/L	50	8/2/2023 2:02:00 PM
1,2,4-Trimethylbenzene	12	5.0	μg/L	50	8/2/2023 2:02:00 PM
1,3,5-Trimethylbenzene		5.0	μg/L	50	8/2/2023 2:02:00 PM
1,2-Dichloroethane (EDC)	ND	5.0	μg/L	50	8/2/2023 2:02:00 PM
1,2-Dibromoethane (EDB)	ND	5.0	μg/L	50	8/2/2023 2:02:00 PM
Naphthalene	ND	10	μg/L	50	8/2/2023 2:02:00 PM
1-Methylnaphthalene	ND	20	μg/L	50	8/2/2023 2:02:00 PM
2-Methylnaphthalene	ND	20	μg/L	50	8/2/2023 2:02:00 PM
Acetone	ND	50	μg/L	50	8/2/2023 2:02:00 PM
Bromobenzene	ND	5.0	μg/L	50	8/2/2023 2:02:00 PM
Bromodichloromethane	ND	5.0	μg/L	50	8/2/2023 2:02:00 PM
Bromoform	ND	5.0	μg/L	50	8/2/2023 2:02:00 PM
Bromomethane	ND	10	μg/L	50	8/2/2023 2:02:00 PM
2-Butanone	ND	50	μg/L	50	8/2/2023 2:02:00 PM
Carbon disulfide	ND	50	μg/L	50	8/2/2023 2:02:00 PM
Carbon tetrachloride	ND	5.0	μg/L	50	8/2/2023 2:02:00 PM
Chlorobenzene	ND	5.0	μg/L	50	8/2/2023 2:02:00 PM
Chloroethane	ND	10	μg/L	50	8/2/2023 2:02:00 PM
Chloroform	ND	5.0	μg/L	50	8/2/2023 2:02:00 PM
Chloromethane	ND	5.0	μg/L	50	8/2/2023 2:02:00 PM
2-Chlorotoluene	ND	5.0	μg/L	50	8/2/2023 2:02:00 PM
4-Chlorotoluene	ND	5.0	μg/L	50	8/2/2023 2:02:00 PM
cis-1,2-DCE	ND	5.0	μg/L	50	8/2/2023 2:02:00 PM
cis-1,3-Dichloropropene	ND	5.0	μg/L	50	8/2/2023 2:02:00 PM
1,2-Dibromo-3-chloropropane	ND	10	μg/L	50	8/2/2023 2:02:00 PM
Dibromochloromethane	ND	5.0	μg/L	50	8/2/2023 2:02:00 PM
Dibromomethane	ND	10	μg/L	50	8/2/2023 2:02:00 PM
1,2-Dichlorobenzene	ND	5.0	μg/L	50	8/2/2023 2:02:00 PM
1,3-Dichlorobenzene	ND	5.0	μg/L	50	8/2/2023 2:02:00 PM
1,4-Dichlorobenzene	ND	5.0	μg/L	50	8/2/2023 2:02:00 PM
Dichlorodifluoromethane	ND	5.0	μg/L	50	8/2/2023 2:02:00 PM
1,1-Dichloroethane	ND	5.0	μg/L	50	8/2/2023 2:02:00 PM
1,1-Dichloroethene	ND	5.0	μg/L	50	8/2/2023 2:02:00 PM
1,2-Dichloropropane	ND	5.0	μg/L	50	8/2/2023 2:02:00 PM
1,3-Dichloropropane	ND	5.0	μg/L	50	8/2/2023 2:02:00 PM
2,2-Dichloropropane	ND	5.0	μg/L	50	8/2/2023 2:02:00 PM

Refer to the QC Summary report and sample login checklist for flagged QC data and preservation information.

#### Qualifiers:

- Value exceeds Maximum Contaminant Level.
- D Sample Diluted Due to Matrix
- Н Holding times for preparation or analysis exceeded
- ND Not Detected at the Reporting Limit
- Practical Quanitative Limit
- % Recovery outside of standard limits. If undiluted results may be estimated.
- Analyte detected in the associated Method Blank
- Above Quantitation Range/Estimated Value Ε
- J Analyte detected below quantitation limits
- Sample pH Not In Range
- RL Reporting Limit

Page 1 of 2

# **Analytical Report**Lab Order **2307D98**

Date Reported: 8/10/2023

### Hall Environmental Analysis Laboratory, Inc.

CLIENT: HILCORP ENERGY

Project: Howell M1

Collection Date: 7/27/2023 1:40:00 PM

Lab ID: 2307D98-001

Matrix: AIR

Received Date: 7/28/2023 7:00:00 AM

Analyses	Result	RL Q	Qual 1	Units	DF	Date Analyzed
EPA METHOD 8260B: VOLATILES						Analyst: CCM
1,1-Dichloropropene	ND	5.0		μg/L	50	8/2/2023 2:02:00 PM
Hexachlorobutadiene	ND	5.0		μg/L	50	8/2/2023 2:02:00 PM
2-Hexanone	ND	50		μg/L	50	8/2/2023 2:02:00 PM
Isopropylbenzene	ND	5.0		μg/L	50	8/2/2023 2:02:00 PM
4-Isopropyltoluene	ND	5.0		μg/L	50	8/2/2023 2:02:00 PM
4-Methyl-2-pentanone	ND	50		μg/L	50	8/2/2023 2:02:00 PM
Methylene chloride	ND	15		μg/L	50	8/2/2023 2:02:00 PM
n-Butylbenzene	ND	15		μg/L	50	8/2/2023 2:02:00 PM
n-Propylbenzene	ND	5.0		μg/L	50	8/2/2023 2:02:00 PM
sec-Butylbenzene	ND	5.0		μg/L	50	8/2/2023 2:02:00 PM
Styrene	ND	5.0		μg/L	50	8/2/2023 2:02:00 PM
tert-Butylbenzene	ND	5.0		μg/L	50	8/2/2023 2:02:00 PM
1,1,1,2-Tetrachloroethane	ND	5.0		μg/L	50	8/2/2023 2:02:00 PM
1,1,2,2-Tetrachloroethane	ND	5.0		μg/L	50	8/2/2023 2:02:00 PM
Tetrachloroethene (PCE)	ND	5.0		μg/L	50	8/2/2023 2:02:00 PM
trans-1,2-DCE	ND	5.0		μg/L	50	8/2/2023 2:02:00 PM
trans-1,3-Dichloropropene	ND	5.0		μg/L	50	8/2/2023 2:02:00 PM
1,2,3-Trichlorobenzene	ND	5.0		μg/L	50	8/2/2023 2:02:00 PM
1,2,4-Trichlorobenzene	ND	5.0		μg/L	50	8/2/2023 2:02:00 PM
1,1,1-Trichloroethane	ND	5.0		μg/L	50	8/2/2023 2:02:00 PM
1,1,2-Trichloroethane	ND	5.0		μg/L	50	8/2/2023 2:02:00 PM
Trichloroethene (TCE)	ND	5.0		μg/L	50	8/2/2023 2:02:00 PM
Trichlorofluoromethane	ND	5.0		μg/L	50	8/2/2023 2:02:00 PM
1,2,3-Trichloropropane	ND	10		μg/L	50	8/2/2023 2:02:00 PM
Vinyl chloride	ND	5.0		μg/L	50	8/2/2023 2:02:00 PM
Xylenes, Total	310	7.5		μg/L	50	8/2/2023 2:02:00 PM
Surr: Dibromofluoromethane	109	70-130		%Rec	50	8/2/2023 2:02:00 PM
Surr: 1,2-Dichloroethane-d4	105	70-130		%Rec	50	8/2/2023 2:02:00 PM
Surr: Toluene-d8	141	70-130	S	%Rec	50	8/2/2023 2:02:00 PM
Surr: 4-Bromofluorobenzene	130	70-130		%Rec	50	8/2/2023 2:02:00 PM
EPA METHOD 8015D: GASOLINE RANGE						Analyst: CCM
Gasoline Range Organics (GRO)	24000	250		μg/L	50	8/2/2023 2:02:00 PM
Surr: BFB	98.6	70-130		%Rec	50	8/2/2023 2:02:00 PM

Refer to the QC Summary report and sample login checklist for flagged QC data and preservation information.

Qualifiers:

- Value exceeds Maximum Contaminant Level.
- D Sample Diluted Due to Matrix
- H Holding times for preparation or analysis exceeded
- ND Not Detected at the Reporting Limit
- PQL Practical Quanitative Limit
- S % Recovery outside of standard limits. If undiluted results may be estimated.
- B Analyte detected in the associated Method Blank
- E Above Quantitation Range/Estimated Value
- J Analyte detected below quantitation limits
- P Sample pH Not In Range
- RL Reporting Limit

Page 2 of 2

#### ANALYTICAL SUMMARY REPORT

August 09, 2023

Hall Environmental 4901 Hawkins St NE Ste D Albuquerque, NM 87109-4372

Work Order: B23080296 Quote ID: B15626

Project Name: Not Indicated

Energy Laboratories Inc Billings MT received the following 1 sample for Hall Environmental on 8/2/2023 for analysis.

Lab ID	Client Sample ID	Collect Date Receive	Date Matrix	Test
B23080296-001	2307D98-001B, Howell M#1 Influent	07/27/23 13:40 08/02	/23 Air	Air Correction Calculations Appearance and Comments Calculated Properties GPM @ std cond,/1000 cu. ft., moist. Free Natural Gas Analysis Specific Gravity @ 60/60

The analyses presented in this report were performed by Energy Laboratories, Inc., 1120 S 27th St., Billings, MT 59101, unless otherwise noted. Any exceptions or problems with the analyses are noted in the report package. Any issues encountered during sample receipt are documented in the Work Order Receipt Checklist.

The results as reported relate only to the item(s) submitted for testing. This report shall be used or copied only in its entirety. Energy Laboratories, Inc. is not responsible for the consequences arising from the use of a partial report.

If you have any questions regarding these test results, please contact your Project Manager.

Report Approved By:

Matrix: Air

#### LABORATORY ANALYTICAL REPORT

Prepared by Billings, MT Branch

Client: Hall Environmental Report Date: 08/09/23 Project: Not Indicated Collection Date: 07/27/23 13:40 Lab ID: B23080296-001 DateReceived: 08/02/23 Client Sample ID: 2307D98-001B, Howell M#1 Influent

MCL/ RL QCL Method Analysis Date / By **Analyses Result Units** Qualifiers GAS CHROMATOGRAPHY ANALYSIS REPORT Oxygen 20.97 Mol % 0.01 GPA 2261-95 08/03/23 09:33 / jrj Nitrogen 77.40 Mol % 0.01 GPA 2261-95 08/03/23 09:33 / iri 0.72 Mol % 0.01 08/03/23 09:33 / jrj Carbon Dioxide GPA 2261-95 Hydrogen Sulfide <0.01 Mol % 0.01 GPA 2261-95 08/03/23 09:33 / jrj Methane <0.01 Mol % 0.01 GPA 2261-95 08/03/23 09:33 / jrj Ethane <0.01 Mol % 0.01GPA 2261-95 08/03/23 09:33 / jrj <0.01 Mol % 08/03/23 09:33 / jrj Propane 0.01 GPA 2261-95 GPA 2261-95 08/03/23 09:33 / jrj Isobutane <0.01 Mol % 0.01 <0.01 Mol % 0.01 GPA 2261-95 08/03/23 09:33 / jrj n-Butane <0.01 Mol % 0.01 GPA 2261-95 08/03/23 09:33 / jrj Isopentane n-Pentane <0.01 Mol % 0.01 GPA 2261-95 08/03/23 09:33 / jrj Hexanes plus 0.91 Mol % 0.01 GPA 2261-95 08/03/23 09:33 / jrj Propane < 0.001 gpm 0.001 GPA 2261-95 08/03/23 09:33 / jrj GPA 2261-95 08/03/23 09:33 / jrj Isobutane < 0.001 gpm 0.001 n-Butane 0.001 GPA 2261-95 08/03/23 09:33 / iri < 0.001 gpm 08/03/23 09:33 / jrj Isopentane < 0.001 gpm 0.001 GPA 2261-95 n-Pentane < 0.001 gpm 0.001 GPA 2261-95 08/03/23 09:33 / jrj Hexanes plus 0.001 GPA 2261-95 08/03/23 09:33 / jrj 0.383 gpm **GPM Total** 0.383 gpm 0.001 GPA 2261-95 08/03/23 09:33 / jrj **GPM Pentanes plus** 0.383 gpm 0.001 GPA 2261-95 08/03/23 09:33 / jrj **CALCULATED PROPERTIES** Gross BTU per cu ft @ Std Cond. (HHV) 43 GPA 2261-95 08/03/23 09:33 / jrj 1 Net BTU per cu ft @ std cond. (LHV) 40 GPA 2261-95 08/03/23 09:33 / jrj 1 Pseudo-critical Pressure, psia 546 GPA 2261-95 08/03/23 09:33 / jrj 1 Pseudo-critical Temperature, deg R 247 GPA 2261-95 08/03/23 09:33 / jrj 1 Specific Gravity @ 60/60F 1.02 0.001 D3588-81 08/03/23 09:33 / jrj Air. % 95.79 0.01 GPA 2261-95 08/03/23 09:33 / jrj - The analysis was not corrected for air.

**COMMENTS** 

**Definitions:** 

08/03/23 09:33 / jrj

Report RL - Analyte Reporting Limit

QCL - Quality Control Limit

MCL - Maximum Contaminant Level

ND - Not detected at the Reporting Limit (RL)

<sup>-</sup> BTU, GPM, and specific gravity are corrected for deviation from ideal gas behavior.

<sup>-</sup> GPM = gallons of liquid at standard conditions per 1000 cu. ft. of moisture free gas @ standard conditions.

<sup>-</sup> To convert BTU to a water-saturated basis @ standard conditions, multiply by 0.9825.

<sup>-</sup> Standard conditions: 60 F & 14.73 psi on a dry basis.



## **QA/QC Summary Report**

Prepared by Billings, MT Branch

Client: Hall Environmental Work Order: B23080296 Report Date: 08/09/23

Analyte		Count	Result	Units	RL	%REC L	ow Limit	High Limit	RPD	RPDLimit	Qual
Method:	GPA 2261-95									Batch:	R406457
Lab ID:	B23080296-001ADUP	12 Sar	mple Duplic	ate		F	Run: GCNG	A-B_230803A		08/03/	23 10:00
Oxygen			21.0	Mol %	0.01				0.1	20	
Nitrogen			77.4	Mol %	0.01				0.1	20	
Carbon Di	ioxide		0.72	Mol %	0.01				0.0	20	
Hydrogen	Sulfide		<0.01	Mol %	0.01					20	
Methane			0.01	Mol %	0.01					20	
Ethane			< 0.01	Mol %	0.01					20	
Propane			< 0.01	Mol %	0.01					20	
Isobutane			< 0.01	Mol %	0.01					20	
n-Butane			< 0.01	Mol %	0.01					20	
Isopentan	е		< 0.01	Mol %	0.01					20	
n-Pentane	)		< 0.01	Mol %	0.01					20	
Hexanes p	olus		0.97	Mol %	0.01				6.4	20	
Lab ID:	LCS080323	11 Lab	oratory Cor	ntrol Sample		F	Run: GCNG	A-B_230803A		08/03/	23 12:42
Oxygen			0.59	Mol %	0.01	118	70	130			
Nitrogen			5.92	Mol %	0.01	99	70	130			
Carbon Di	ioxide		1.01	Mol %	0.01	102	70	130			
Methane			74.3	Mol %	0.01	99	70	130			
Ethane			6.07	Mol %	0.01	101	70	130			
Propane			5.16	Mol %	0.01	105	70	130			
Isobutane			2.02	Mol %	0.01	101	70	130			
n-Butane			2.03	Mol %	0.01	101	70	130			
Isopentan	е		1.03	Mol %	0.01	103	70	130			
n-Pentane	•		1.04	Mol %	0.01	104	70	130			
Hexanes p	olus		0.82	Mol %	0.01	103	70	130			

Qualifiers:

RL - Analyte Reporting Limit

ND - Not detected at the Reporting Limit (RL)

Billings, MT 406.252.6325 • Casper, WY 307.235.0515 Gillette, WY 307.686.7175 • Helena, MT 406.442.0711

### **Work Order Receipt Checklist**

#### Hall Environmental

Login completed by: Leslie S. Cadreau

#### B23080296

Date Received: 8/2/2023

_og cop.otca.b).				
Reviewed by:	gmccartney		Red	ceived by: yes
Reviewed Date:	8/4/2023		Carı	rier name: FedEx
Shipping container/cooler in	good condition?	Yes ✓	No 🗌	Not Present
Custody seals intact on all s	hipping container(s)/cooler(s)?	Yes ✓	No 🗌	Not Present
Custody seals intact on all s	ample bottles?	Yes	No 🗌	Not Present ✓
Chain of custody present?		Yes ✓	No 🗌	
Chain of custody signed who	en relinquished and received?	Yes ✓	No 🗌	
Chain of custody agrees with	h sample labels?	Yes ✓	No 🗌	
Samples in proper container	/bottle?	Yes ✓	No 🗌	
Sample containers intact?		Yes ✓	No 🗌	
Sufficient sample volume for	r indicated test?	Yes ✓	No 🗌	
All samples received within (Exclude analyses that are c such as pH, DO, Res CI, St	onsidered field parameters	Yes ✓	No 🗌	
Temp Blank received in all s	hipping container(s)/cooler(s)?	Yes	No 🗹	Not Applicable
Container/Temp Blank temp	erature:	23.4°C No Ice		
Containers requiring zero he bubble that is <6mm (1/4").	adspace have no headspace or	Yes	No 🗌	No VOA vials submitted
Water - pH acceptable upon	receipt?	Yes	No 🗌	Not Applicable

#### **Standard Reporting Procedures:**

Lab measurement of analytes considered field parameters that require analysis within 15 minutes of sampling such as pH, Dissolved Oxygen and Residual Chlorine, are qualified as being analyzed outside of recommended holding time.

Solid/soil samples are reported on a wet weight basis (as received) unless specifically indicated. If moisture corrected, data units are typically noted as –dry. For agricultural and mining soil parameters/characteristics, all samples are dried and ground prior to sample analysis.

The reference date for Radon analysis is the sample collection date. The reference date for all other Radiochemical analyses is the analysis date. Radiochemical precision results represent a 2-sigma Total Measurement Uncertainty.

#### **Contact and Corrective Action Comments:**

None

HALL
ENVIRONMENTAL
ANALYSIS
LABORATORY

CHAIN OF CUSTODY RECORD PAGE: 1 OPE 1

Hall Environmental Analysis Laboratory 4901 Hawkins NE 4901 Hawkins NE Albuquerque, NM 87109 7EL: 505-345-3975 FAX: 505-345-4107 Website: www.hallenvironmental.com

1 \*\*5 DAY TAT\*\* Natural Gas Analysis- CO2 +02 (\$72.080) ANALYTICAL COMMENTS (406) 252-6069 EMAIL FAX (406) 869-6253 # CONTAINERS 7/27/2023 1:40:00 PM COLLECTION ACCOUNT # PHONE DATE MATRIX Air Energy Laboratories BOTTLE TYPE TEDLAR COMPANY CLIENT SAMPLE ID 2307D98-001B Howell M#1 Influent 1120 South 27th Street SUB CONTRATOR Energy Labs -Billings CITY, STATE, ZIP. Billings, MT 59107 SAMPLE ADDRESS ITEM

	Date. 7/28/2023	Time: 9:06 AM	Received By:	Date:	Time:	ORT TRANSMITTAL	D;
	Date:	Time:	Received By	Date	Time:	HARDCOPY (extra cost) FAX EMAIL	L ONLINE
	Date:	Time:	Hodie By My 8 12 10025	812	TU925	FOR LAB USE ONLY  Terms of samples C Attempt to Cool ?	6
TAT:	Standard	RUSH	Next BD 2nd BD	3rd BD			

Hall Environmental Analysis Laboratory 4901 Hawkins NE Albuquerque, NM 87109

TEL: 505-345-3975 FAX: 505-345-4107 Website: www.hallenvironmental.com

## Sample Log-In Check List

Released to Imaging: 7/3/2024 7:35:04 AM

Client Name: HILCORP E	NERGY Work Orde	er Number: 230	7D98		RcptNo: 1	
Received By: Tracy Case	arrubias 7/28/2023 7	:00:00 AM				
Completed By: Tracy Case	arrubias 7/28/2023 9	:04:59 AM				
Reviewed By: 7-7	78-23					
Chain of Custody						
Is Chain of Custody compl	ete?	Yes		No 🗹	Not Present	
2. How was the sample delive	ered?	Cou	rier			
<u>Log In</u>						
3. Was an attempt made to c	ool the samples?	Yes		No 🗌	NA 🗹	
4. Were all samples received	at a temperature of >0° C to 6.0	0°C Yes		No 🗌	NA 🗹	
5. Sample(s) in proper contain	ner(s)?	Yes	<b>✓</b>	No 🗌		
6. Sufficient sample volume for	or indicated test(s)?	Yes	<b>✓</b>	No 🗌		
7. Are samples (except VOA	and ONG) properly preserved?	Yes	<b>✓</b>	No 🗌		
8. Was preservative added to	bottles?	Yes		No 🗹	NA $\square$	
9. Received at least 1 vial with	n headspace <1/4" for AQ VOA?	Yes		No 🗌	NA 🗹	
10. Were any sample containe	rs received broken?	Yes		No 🗹	# of preserved	
11. Does paperwork match bot (Note discrepancies on cha		Yes	$\checkmark$	No 🗆	bottles checked for pH: (£2 or >12 unle	ess noted)
12. Are matrices correctly ident		Yes	<b>✓</b>	No 🗌	Adjusted?	
13. Is it clear what analyses we	ere requested?	Yes	<b>✓</b>	No 🗌	1 5cm	07/28
<ol><li>Were all holding times able (If no, notify customer for a</li></ol>		Yes	$\checkmark$	No 🗆	Checked by:	01107
Special Handling (if app	licable)					
15. Was client notified of all di	screpancies with this order?	Yes		No 🗌	NA 🗹	
Person Notified:		Date:		Manager Committee		
By Whom:		Via: ☐ eM	ail 🗌 Pho	ne 🗌 Fax	☐ In Person	
Regarding:						
Client Instructions:	Mailing address,phone number,	and Email/Fax	are missing o	on COC- TM	C 7/28/23	
16. Additional remarks:						
17. Cooler Information  Cooler No Temp °C	Condition   Seal Intact   Se	al No Seal D	note Ci	gned By		

N/A

Good

Yes

HALL ENVIRONMENTAL ANALYSIS LABORATORY www.hallenvironmental.com 4901 Hawkins NE - Albuquerque, NM 87109 Tel. 505-345-3975 Fax 505-345-4107 Analysis Request	BTEX / MTBE / TMB's (8021)  (PH:8015D(GRO) DRO / MRO)  8081 Pesticides/8082 PCB's  EDB (Method 504.1)  PAHs by 8310 or 8270SIMS  RCRA 8 Metals  CI, F, Br, NO <sub>3</sub> , NO <sub>2</sub> , PO <sub>4</sub> , SO <sub>4</sub> 8260 (VOA) CI, F, Br, OA <sub>3</sub> Total Coliform (Present/Absent)			Time Remarks: 2borns  12 145 CC: 2henchann Reasolum, con Time C: 2 myers 3.3
Turn-Around Time: S-day  ■ Standard Project Name: H ave N	Project Manager: Stoat Hyde Shyde ensolum, com sampler: Lah Mycz On Ice: # Yes No Heal Ni Cooler Temp(including cPr. Z + 2 + 2 + 2 + 2 + 2 + 2 + 2 + 2 + 2 +	2x tellar		Via: Date Via: Lawn C Date  Ya: Lawn C Date  **Total Information of This serves a
Chain-of-Custody Record Client: Hillor Kate Kathuan Kkautuan hiloro com Mailing Address:	rekage: ard	72/23 13:40 Air Howell M#1 Influent		Date: Time: Relinquished by:  Date: Time: Relinquished by:  Received by:

Released to Imaging: 7/3/2024 7:35:04 AM



Hall Environmental Analysis Laboratory 4901 Hawkins NE Albuquerque, NM 87109 TEL: 505-345-3975 FAX: 505-345-4107 Website: www.hallenvironmental.com

August 25, 2023

Stuart Hyde HILCORP ENERGY PO Box 4700 Farmington, NM 87499

TEL: (505) 564-0733

FAX:

RE: Howell M 1 OrderNo.: 2308659

#### Dear Stuart Hyde:

Hall Environmental Analysis Laboratory received 1 sample(s) on 8/11/2023 for the analyses presented in the following report.

These were analyzed according to EPA procedures or equivalent. To access our accredited tests please go to www.hallenvironmental.com or the state specific web sites. In order to properly interpret your results, it is imperative that you review this report in its entirety. See the sample checklist and/or the Chain of Custody for information regarding the sample receipt temperature and preservation. Data qualifiers or a narrative will be provided if the sample analysis or analytical quality control parameters require a flag. When necessary, data qualifiers are provided on both the sample analysis report and the QC summary report, both sections should be reviewed. All samples are reported, as received, unless otherwise indicated. Lab measurement of analytes considered field parameters that require analysis within 15 minutes of sampling such as pH and residual chlorine are qualified as being analyzed outside of the recommended holding time.

Please don't hesitate to contact HEAL for any additional information or clarifications.

ADHS Cert #AZ0682 -- NMED-DWB Cert #NM9425 -- NMED-Micro Cert #NM0901

Sincerely,

Andy Freeman

Laboratory Manager

Indest

4901 Hawkins NE

Albuquerque, NM 87109

# Analytical Report Lab Order 2308659

Date Reported: 8/25/2023

### Hall Environmental Analysis Laboratory, Inc.

CLIENT: HILCORP ENERGY Client Sample ID: Influent

 Project:
 Howell M 1
 Collection Date: 8/9/2023 11:48:00 AM

 Lab ID:
 2308659-001
 Matrix: AIR
 Received Date: 8/11/2023 6:15:00 AM

Analyses	Result	RL Qua	al Units	DF	Date Analyzed
EPA METHOD 8260B: VOLATILES					Analyst: CCM
Benzene	34	5.0	μg/L	50	8/14/2023 1:04:00 PM
Toluene	230	5.0	μg/L	50	8/14/2023 1:04:00 PM
Ethylbenzene	16	5.0	μg/L	50	8/14/2023 1:04:00 PM
Methyl tert-butyl ether (MTBE)	ND	5.0	μg/L	50	8/14/2023 1:04:00 PM
1,2,4-Trimethylbenzene	ND	5.0	μg/L	50	8/14/2023 1:04:00 PM
1,3,5-Trimethylbenzene	5.0	5.0	μg/L	50	8/14/2023 1:04:00 PM
1,2-Dichloroethane (EDC)	ND	5.0	μg/L	50	8/14/2023 1:04:00 PM
1,2-Dibromoethane (EDB)	ND	5.0	μg/L	50	8/14/2023 1:04:00 PM
Naphthalene	ND	10	μg/L	50	8/14/2023 1:04:00 PM
1-Methylnaphthalene	ND	20	μg/L	50	8/14/2023 1:04:00 PM
2-Methylnaphthalene	ND	20	μg/L	50	8/14/2023 1:04:00 PM
Acetone	ND	50	μg/L	50	8/14/2023 1:04:00 PM
Bromobenzene	ND	5.0	μg/L	50	8/14/2023 1:04:00 PM
Bromodichloromethane	ND	5.0	μg/L	50	8/14/2023 1:04:00 PM
Bromoform	ND	5.0	μg/L	50	8/14/2023 1:04:00 PM
Bromomethane	ND	10	μg/L	50	8/14/2023 1:04:00 PM
2-Butanone	ND	50	μg/L	50	8/14/2023 1:04:00 PM
Carbon disulfide	ND	50	μg/L	50	8/14/2023 1:04:00 PM
Carbon tetrachloride	ND	5.0	μg/L	50	8/14/2023 1:04:00 PM
Chlorobenzene	ND	5.0	μg/L	50	8/14/2023 1:04:00 PM
Chloroethane	ND	10	μg/L	50	8/14/2023 1:04:00 PM
Chloroform	ND	5.0	μg/L	50	8/14/2023 1:04:00 PM
Chloromethane	ND	5.0	μg/L	50	8/14/2023 1:04:00 PM
2-Chlorotoluene	ND	5.0	μg/L	50	8/14/2023 1:04:00 PM
4-Chlorotoluene	ND	5.0	μg/L	50	8/14/2023 1:04:00 PM
cis-1,2-DCE	ND	5.0	μg/L	50	8/14/2023 1:04:00 PM
cis-1,3-Dichloropropene	ND	5.0	μg/L	50	8/14/2023 1:04:00 PM
1,2-Dibromo-3-chloropropane	ND	10	μg/L	50	8/14/2023 1:04:00 PM
Dibromochloromethane	ND	5.0	μg/L	50	8/14/2023 1:04:00 PM
Dibromomethane	ND	10	μg/L	50	8/14/2023 1:04:00 PM
1,2-Dichlorobenzene	ND	5.0	μg/L	50	8/14/2023 1:04:00 PM
1,3-Dichlorobenzene	ND	5.0	μg/L	50	8/14/2023 1:04:00 PM
1,4-Dichlorobenzene	ND	5.0	μg/L	50	8/14/2023 1:04:00 PM
Dichlorodifluoromethane	ND	5.0	μg/L	50	8/14/2023 1:04:00 PM
1,1-Dichloroethane	ND	5.0	μg/L	50	8/14/2023 1:04:00 PM
1,1-Dichloroethene	ND	5.0	μg/L	50	8/14/2023 1:04:00 PM
1,2-Dichloropropane	ND	5.0	μg/L	50	8/14/2023 1:04:00 PM
1,3-Dichloropropane	ND	5.0	μg/L	50	8/14/2023 1:04:00 PM
2,2-Dichloropropane	ND	5.0	μg/L	50	8/14/2023 1:04:00 PM

Refer to the QC Summary report and sample login checklist for flagged QC data and preservation information.

#### Qualifiers:

- \* Value exceeds Maximum Contaminant Level.
- D Sample Diluted Due to Matrix
- H Holding times for preparation or analysis exceeded
- ND Not Detected at the Reporting Limit
- PQL Practical Quanitative Limit
- S % Recovery outside of standard limits. If undiluted results may be estimated.
- B Analyte detected in the associated Method Blank
- E Above Quantitation Range/Estimated Value
- J Analyte detected below quantitation limits
- P Sample pH Not In Range
- RL Reporting Limit

Page 1 of 5

# Analytical Report Lab Order 2308659

Date Reported: 8/25/2023

### Hall Environmental Analysis Laboratory, Inc.

CLIENT: HILCORP ENERGY Client Sample ID: Influent

**Project:** Howell M 1
 Collection Date: 8/9/2023 11:48:00 AM

 **Lab ID:** 2308659-001
 Matrix: AIR
 Received Date: 8/11/2023 6:15:00 AM

Analyses	Result	RL Q	Qual Units	DF	Date Analyzed
EPA METHOD 8260B: VOLATILES					Analyst: CCM
1,1-Dichloropropene	ND	5.0	μg/L	50	8/14/2023 1:04:00 PM
Hexachlorobutadiene	ND	5.0	μg/L	50	8/14/2023 1:04:00 PM
2-Hexanone	ND	50	μg/L	50	8/14/2023 1:04:00 PM
Isopropylbenzene	ND	5.0	μg/L	50	8/14/2023 1:04:00 PM
4-Isopropyltoluene	ND	5.0	μg/L	50	8/14/2023 1:04:00 PM
4-Methyl-2-pentanone	ND	50	μg/L	50	8/14/2023 1:04:00 PM
Methylene chloride	ND	15	μg/L	50	8/14/2023 1:04:00 PM
n-Butylbenzene	ND	15	μg/L	50	8/14/2023 1:04:00 PM
n-Propylbenzene	ND	5.0	μg/L	50	8/14/2023 1:04:00 PM
sec-Butylbenzene	ND	5.0	μg/L	50	8/14/2023 1:04:00 PM
Styrene	ND	5.0	μg/L	50	8/14/2023 1:04:00 PM
tert-Butylbenzene	ND	5.0	μg/L	50	8/14/2023 1:04:00 PM
1,1,1,2-Tetrachloroethane	ND	5.0	μg/L	50	8/14/2023 1:04:00 PM
1,1,2,2-Tetrachloroethane	ND	5.0	μg/L	50	8/14/2023 1:04:00 PM
Tetrachloroethene (PCE)	ND	5.0	μg/L	50	8/14/2023 1:04:00 PM
trans-1,2-DCE	ND	5.0	μg/L	50	8/14/2023 1:04:00 PM
trans-1,3-Dichloropropene	ND	5.0	μg/L	50	8/14/2023 1:04:00 PM
1,2,3-Trichlorobenzene	ND	5.0	μg/L	50	8/14/2023 1:04:00 PM
1,2,4-Trichlorobenzene	ND	5.0	μg/L	50	8/14/2023 1:04:00 PM
1,1,1-Trichloroethane	ND	5.0	μg/L	50	8/14/2023 1:04:00 PM
1,1,2-Trichloroethane	ND	5.0	μg/L	50	8/14/2023 1:04:00 PM
Trichloroethene (TCE)	ND	5.0	μg/L	50	8/14/2023 1:04:00 PM
Trichlorofluoromethane	ND	5.0	μg/L	50	8/14/2023 1:04:00 PM
1,2,3-Trichloropropane	ND	10	μg/L	50	8/14/2023 1:04:00 PM
Vinyl chloride	ND	5.0	μg/L	50	8/14/2023 1:04:00 PM
Xylenes, Total	180	7.5	μg/L	50	8/14/2023 1:04:00 PM
Surr: Dibromofluoromethane	106	70-130	%Rec	50	8/14/2023 1:04:00 PM
Surr: 1,2-Dichloroethane-d4	101	70-130	%Rec	50	8/14/2023 1:04:00 PM
Surr: Toluene-d8	132	70-130	S %Rec	50	8/14/2023 1:04:00 PM
Surr: 4-Bromofluorobenzene	126	70-130	%Rec	50	8/14/2023 1:04:00 PM
EPA METHOD 8015D: GASOLINE RANGE					Analyst: CCM
Gasoline Range Organics (GRO)	17000	250	μg/L	50	8/14/2023 1:04:00 PM
Surr: BFB	92.8	70-130	%Rec	50	8/14/2023 1:04:00 PM

Refer to the QC Summary report and sample login checklist for flagged QC data and preservation information.

Qualifiers:

- \* Value exceeds Maximum Contaminant Level.
- D Sample Diluted Due to Matrix
- H Holding times for preparation or analysis exceeded
- ND Not Detected at the Reporting Limit
- PQL Practical Quanitative Limit
- S % Recovery outside of standard limits. If undiluted results may be estimated.
- B Analyte detected in the associated Method Blank
- E Above Quantitation Range/Estimated Value
- J Analyte detected below quantitation limits
- P Sample pH Not In Range
- RL Reporting Limit

Page 2 of 5

#### ANALYTICAL SUMMARY REPORT

August 24, 2023

Hall Environmental 4901 Hawkins St NE Ste D Albuquerque, NM 87109-4372

Work Order:

B23081529

Quote ID: B15626

Project Name:

Not Indicated

Energy Laboratories Inc Billings MT received the following 1 sample for Hall Environmental on 8/15/2023 for analysis.

Lab ID	Client Sample ID	Collect Date R	eceive Date	Matrix	Test
B23081529-001	2308659-001B, Influent	08/09/23 11:48	08/15/23	Air	Air Correction Calculations Appearance and Comments Calculated Properties GPM @ std cond,/1000 cu. ft., moist Free Natural Gas Analysis Specific Gravity @ 60/60

The analyses presented in this report were performed by Energy Laboratories, Inc., 1120 S 27th St., Billings, MT 59101, unless otherwise noted. Any exceptions or problems with the analyses are noted in the report package. Any issues encountered during sample receipt are documented in the Work Order Receipt Checklist.

The results as reported relate only to the item(s) submitted for testing. This report shall be used or copied only in its entirety. Energy Laboratories, Inc. is not responsible for the consequences arising from the use of a partial report.

If you have any questions regarding these test results, please contact your Project Manager.

Report Approved By:

Matrix: Air

Client Sample ID: 2308659-001B, Influent

#### LABORATORY ANALYTICAL REPORT

Prepared by Billings, MT Branch

 Client:
 Hall Environmental
 Report Date: 08/24/23

 Project:
 Not Indicated
 Collection Date: 08/09/23 11:48

 Lab ID:
 B23081529-001
 DateReceived: 08/15/23

GAS CHROMATOGRAPHY ANALYSIS REPONSAMENTALYSIS RE	21.35 77.36 0.60 <0.01 <0.01 <0.01	Mol % Mol % Mol % Mol % Mol % Mol %	Qualifiers	0.01 0.01 0.01 0.01 0.01	GPA 2261-95 GPA 2261-95 GPA 2261-95 GPA 2261-95	08/17/23 12:10 / jrj 08/17/23 12:10 / jrj 08/17/23 12:10 / jrj 08/17/23 12:10 / jrj
Dxygen Nitrogen Carbon Dioxide Hydrogen Sulfide Wethane Ethane Propane sobutane n-Butane sopentane Hexanes plus Propane sobutaneButanePentane Hexanes plusPopane sobutanePopane sobutanePopane sobutanePopane sobutanePopane sobutanePopane sobutanePopane sopentane	21.35 77.36 0.60 <0.01 <0.01 <0.01	Mol % Mol % Mol % Mol % Mol %		0.01 0.01 0.01	GPA 2261-95 GPA 2261-95	08/17/23 12:10 / jrj 08/17/23 12:10 / jrj
Altirogen Carbon Dioxide Altydrogen Sulfide Althane Ethane Propane Sobutane I-Butane I-Pentane I-exanes plus Propane Sobutane I-exanes plus Propane Sobutane I-exanes plus I-exanes plus I-exanes plus I-exanes Sobutane I-exanes Sobutane I-exanes Sopentane I-exanes Sopentane I-exanes Sopentane I-exanes Sopentane I-exanes Sopentane I-example Sopent	77.36 0.60 <0.01 <0.01 <0.01 <0.01	Mol % Mol % Mol % Mol % Mol %		0.01 0.01 0.01	GPA 2261-95 GPA 2261-95	08/17/23 12:10 / jrj 08/17/23 12:10 / jrj
Carbon Dioxide Hydrogen Sulfide Methane Ethane Propane sobutane n-Butane sopentane Hexanes plus Propane sobutanePentaneButane sopentanePentanePentanePentanePentane	0.60 <0.01 <0.01 <0.01 <0.01	Mol % Mol % Mol % Mol %		0.01 0.01	GPA 2261-95	08/17/23 12:10 / jrj
Hydrogen Sulfide Methane Ethane Propane sobutane n-Butane sopentane Hexanes plus Propane sobutanePentaneButane sopentane	<0.01 <0.01 <0.01 <0.01	Mol % Mol % Mol %		0.01	-	• • •
Methane Ethane Propane Sobutane -Butane Sopentane -Pentane Hexanes plus Propane Sobutane -Sobutane -Pentane -Pentane -Pentane -Pentane -Pentane -Pentane -Pentane -Pentane -Pentane	<0.01 <0.01 <0.01	Mol % Mol %			CDA 2261-05	
Ethane Propane sobutane I-Butane sopentane I-Pentane Idexanes plus Propane sobutane I-Butane Sobutane I-Butane Sopentane I-Butane	<0.01 <0.01	Mol %		0.01	OI A 2201-33	08/17/23 12:10 / jrj
Propane Sobutane -Butane Sopentane -Pentane lexanes plus Propane Sobutane -Butane -Butane -Pentane -Pentane -Pentane	<0.01				GPA 2261-95	08/17/23 12:10 / jrj
sobutane -Butane sopentane -Pentane lexanes plus ropane sobutane -Butane -Butane -Pentane -Pentane		NA-LO/		0.01	GPA 2261-95	08/17/23 12:10 / jrj
-Butane sopentane -Pentane lexanes plus ropane sobutane -Butane sopentane -Pentane -Pentane -Pentane	< 0.01	IVIOI %		0.01	GPA 2261-95	08/17/23 12:10 / jrj
sopentane -Pentane lexanes plus Propane sobutane -Butane sopentane -Pentane -Pentane		Mol %		0.01	GPA 2261-95	08/17/23 12:10 / jrj
Pentane dexanes plus Propane sobutane -Butane sopentane -Pentane -Pentane -Pentane	<0.01	Mol %		0.01	GPA 2261-95	08/17/23 12:10 / jrj
lexanes plus  ropane	<0.01	Mol %		0.01	GPA 2261-95	08/17/23 12:10 / jrj
ropane < sobutane < sopentane < -Pentane < -Pentane < -Pentane <	<0.01	Mol %		0.01	GPA 2261-95	08/17/23 12:10 / jrj
obutane < -Butane < -opentane < -Pentane <	0.69	Mol %		0.01	GPA 2261-95	08/17/23 12:10 / jrj
Butane < opentane < Pentane <	0.001	gpm		0.001	GPA 2261-95	08/17/23 12:10 / jrj
opentane <	0.001	gpm		0.001	GPA 2261-95	08/17/23 12:10 / jrj
-Pentane <	0.001	gpm		0.001	GPA 2261-95	08/17/23 12:10 / jrj
	0.001	gpm		0.001	GPA 2261-95	08/17/23 12:10 / jrj
exanes plus	0.001	gpm		0.001	GPA 2261-95	08/17/23 12:10 / jrj
	0.291	gpm		0.001	GPA 2261-95	08/17/23 12:10 / jrj
SPM Total	0.291	gpm		0.001	GPA 2261-95	08/17/23 12:10 / jrj
PM Pentanes plus	0.291	gpm		0.001	GPA 2261-95	08/17/23 12:10 / jrj
ALCULATED PROPERTIES						
Gross BTU per cu ft @ Std Cond. (HHV)	33			1	GPA 2261-95	08/17/23 12:10 / jrj
let BTU per cu ft @ std cond. (LHV)	30			1	GPA 2261-95	08/17/23 12:10 / jrj
seudo-critical Pressure, psia	547			1	GPA 2261-95	08/17/23 12:10 / jrj
seudo-critical Temperature, deg R	245			1	GPA 2261-95	08/17/23 12:10 / jrj
specific Gravity @ 60/60F	1.01			0.001	D3588-81	08/17/23 12:10 / jrj
Air, %	97.57			0.01	GPA 2261-95	08/17/23 12:10 / jrj
- The analysis was not corrected for air.						
COMMENTS						

<sup>-</sup>  $\ensuremath{\mathsf{BTU}},$  GPM, and specific gravity are corrected for deviation from ideal gas behavior.

Report RL - Analyte Reporting Limit MCL - Maximum Contaminant Level

**Definitions:** QCL - Quality Control Limit ND - Not detected at the Reporting Limit (RL)

08/17/23 12:10 / jrj

<sup>-</sup> GPM = gallons of liquid at standard conditions per 1000 cu. ft. of moisture free gas @ standard conditions.

<sup>-</sup> To convert BTU to a water-saturated basis @ standard conditions, multiply by 0.9825.

<sup>-</sup> Standard conditions: 60 F & 14.73 psi on a dry basis.



# **QA/QC Summary Report**

Prepared by Billings, MT Branch

Client: Hall Environmental Work Order: B23081529 Report Date: 08/24/23

Analyte		Count Res	ult Unit	s RL	%REC	Low Limit	High Limit	RPD	RPDLimit	Qual
Method:	GPA 2261-95								Batch:	R407236
Lab ID:	B23081332-018ADUP	12 Sample D	uplicate			Run: GCNG	GA-B_230817A		08/17	/23 10:08
Oxygen		1	4.2 Mol %	6 0.01				0.0	20	
Nitrogen		5	2.5 Mol %	6 0.01				0.2	20	
Carbon D	ioxide	0	.17 Mol %	6 0.01				0.0	20	
Hydrogen	Sulfide	<0	.01 Mol 9	6 0.01					20	
Methane		3	0.7 Mol 9	6 0.01				0.3	20	
Ethane		1	.51 Mol 9	6 0.01				0.0	20	
Propane		0	.37 Mol %	6 0.01				0.0	20	
Isobutane	e	0	.14 Mol %	6 0.01				0.0	20	
n-Butane		0	.22 Mol %	6 0.01				0.0	20	
Isopentar	ne	0	.08 Mol %	6 0.01				0.0	20	
n-Pentane	е	0	.05 Mol %	6 0.01				0.0	20	
Hexanes	plus	0	.08 Mol %	% 0.01				13	20	
Lab ID:	LCS081723	11 Laborator	y Control Sa	ımple		Run: GCNG	SA-B_230817A		08/17	/23 15:02
Oxygen		0	.60 Mol %	6 0.01	120	70	130			
Nitrogen		6	.04 Mol %	6 0.01	101	70	130			
Carbon D	ioxide	0	.99 Mol %	6 0.01	100	70	130			
Methane		7	4.2 Mol 9	6 0.01	99	70	130			
Ethane		6	.01 Mol %	6 0.01	100	70	130			
Propane		5	.31 Mol 9	6 0.01	108	70	130			
Isobutane	)	1	.99 Mol %	6 0.01	99	70	130			
n-Butane		2	.01 Mol %	6 0.01	100	70	130			
Isopentar	ne	1	.01 Mol 9	6 0.01	101	70	130			
n-Pentane	е	1	.01 Mol 9	6 0.01	101	70	130			
Hexanes	plus	0	.78 Mol %	6 0.01	98	70	130			
	•									

Qualifiers:

RL - Analyte Reporting Limit

ND - Not detected at the Reporting Limit (RL)

Trust our People. Trust our Data. www.energylab.com Billings, MT 406.252.6325 • Casper, WY 307.235.0515 Gillette, WY 307.686.7175 • Helena, MT 406.442.0711

# **Work Order Receipt Checklist**

## Hall Environmental

Login completed by: Leslie S. Cadreau

B23081529

Date Received: 8/15/2023

_og oop.otoa					
Reviewed by:	lleprowse		Re	eceived by: lel	
Reviewed Date:	8/19/2023		Ca	rrier name: FedEx	
Shipping container/cooler	in good condition?	Yes √	No 🗌	Not Present	
Custody seals intact on all	shipping container(s)/cooler(s)?	Yes ✓	No 🗌	Not Present	
Custody seals intact on all	sample bottles?	Yes	No 🗌	Not Present ✓	
Chain of custody present?		Yes ✓	No 🗌		
Chain of custody signed w	hen relinquished and received?	Yes ✓	No 🗌		
Chain of custody agrees v	vith sample labels?	Yes ✓	No 🗌		
Samples in proper contain	er/bottle?	Yes 🗹	No 🗌		
Sample containers intact?		Yes 🔽	No 🗌		
Sufficient sample volume	for indicated test?	Yes ✓	No 🗌		
All samples received withi (Exclude analyses that are such as pH, DO, Res Cl,	e considered field parameters	Yes ✓	No 🗌		
Temp Blank received in al	I shipping container(s)/cooler(s)?	Yes	No 🗹	Not Applicable	
Container/Temp Blank ten	nperature:	22.4°C No Ice			
Containers requiring zero bubble that is <6mm (1/4")	headspace have no headspace or ).	Yes	No 🗌	No VOA vials submitted 🗸	
Water - pH acceptable up	on receipt?	Yes 🗌	No 🗌	Not Applicable 🗹	

## **Standard Reporting Procedures:**

Lab measurement of analytes considered field parameters that require analysis within 15 minutes of sampling such as pH, Dissolved Oxygen and Residual Chlorine, are qualified as being analyzed outside of recommended holding time.

Solid/soil samples are reported on a wet weight basis (as received) unless specifically indicated. If moisture corrected, data units are typically noted as –dry. For agricultural and mining soil parameters/characteristics, all samples are dried and ground prior to sample analysis.

The reference date for Radon analysis is the sample collection date. The reference date for all other Radiochemical analyses is the analysis date. Radiochemical precision results represent a 2-sigma Total Measurement Uncertainty.

#### **Contact and Corrective Action Comments:**

None

ENVIRONMENTAL ANALYSIS HALL

Hall Environmental Analysis Laboratory Albuquerque, NM 87109 TEL: 505-345-3975 FAX: 505-345-4107 4901 Hawkims NE Website: www.hallenvironmental.com OF: CHAIN OF CUSTODY RECORD PAGES |

SUB CONTRATOR	Energy La	SUB CONTRATOR Energy Labs - Billings	COMPANY	Energy Laboratories	ies	PHONE	(406) 869-6253	FAX	(406) 252-6069
ADDRESS	1120 South	1120 South 27th Street				ACCOUNT #		EMAIL	
CITY, STATE, ZIP Billings, MT 59107	Billings, M	T 59107							
ITEM SAMPLE		CLIENT SAMPLE ID	EID	BOTTLE	BOTTLE TYPE MATRIX	COLLECTION	#CONTAINERS	IALYTICAL	ANALYTICAL COMMENTS
1 230865	1 2308659-001B Influent	ent		TEDLAR	Air	8/9/2023 11:48:00 AM	8/9/2023 11:48:00 AM 1 Natural Gas Analysis - O2+ CO2	2+ CO2	625080528

ntal.com. Please return all coolers and blue ice. Thank you.	REPORT TRANSMITTAL DESIRED:	HARDCOPY (extra cost) FAX EMAIL ONLINE	FOR LAB USE ONLY	Temp of samples C Attempt to Cool ?	
SPECIAL INSTRUCTIONS / COMMENTS: Please include the LAB ID and the CLIENT SAMPLE ID on all final reports. Please e-mail results to lab@hallenvironmental.com. Please return all coolers and blue ice. Thank you.	Refinquished By Date Time Time Received By Date Time	Relinanished By Date Time Received By Date Time	Date		TAT: Standard RUSH Next BD 2nd BD 3rd BD

## Hall Environmental Analysis Laboratory, Inc.

WO#: **2308659** 

25-Aug-23

**Client:** HILCORP ENERGY

**Project:** Howell M 1

Sample ID: 2308659-001adup SampType: DUP TestCode: EPA Method 8260B: Volatiles

Client ID: Influent	Batch	h ID: <b>R9</b> 8	8960	F	RunNo: 98	3960				
Prep Date:	Analysis D	)ate: <b>8/</b> 1	14/2023	\$	SeqNo: 36	606424	Units: µg/L			
Analyte	Result	PQL	SPK value	SPK Ref Val	%REC	LowLimit	HighLimit	%RPD	RPDLimit	Qual
Benzene	34	5.0						0.175	20	
Toluene	230	5.0						0.751	20	
Ethylbenzene	16	5.0						0.979	20	
Methyl tert-butyl ether (MTBE)	ND	5.0						0	20	
1,2,4-Trimethylbenzene	ND	5.0						0	20	
1,3,5-Trimethylbenzene	5.2	5.0						3.34	20	
1,2-Dichloroethane (EDC)	ND	5.0						0	20	
1,2-Dibromoethane (EDB)	ND	5.0						0	20	
Naphthalene	ND	10						0	20	
1-Methylnaphthalene	ND	20						0	20	
2-Methylnaphthalene	ND	20						0	20	
Acetone	ND	50						0	20	
Bromobenzene	ND	5.0						0	20	
Bromodichloromethane	ND	5.0						0	20	
Bromoform	ND	5.0						0	20	
Bromomethane	ND	10						0	20	
2-Butanone	ND	50						0	20	
Carbon disulfide	ND	50						0	20	
Carbon tetrachloride	ND	5.0						0	20	
Chlorobenzene	ND	5.0						0	20	
Chloroethane	ND	10						0	20	
Chloroform	ND	5.0						0	20	
Chloromethane	ND	5.0						0	20	
2-Chlorotoluene	ND	5.0						0	20	
4-Chlorotoluene	ND	5.0						0	20	
cis-1,2-DCE	ND	5.0						0	20	
cis-1,3-Dichloropropene	ND	5.0						0	20	
1,2-Dibromo-3-chloropropane	ND	10						0	20	
Dibromochloromethane	ND	5.0						0	20	
Dibromomethane	ND	10						0	20	
1,2-Dichlorobenzene	ND	5.0						0	20	
1,3-Dichlorobenzene	ND	5.0						0	20	
1,4-Dichlorobenzene	ND	5.0						0	20	
Dichlorodifluoromethane	ND	5.0						0	20	
1,1-Dichloroethane	ND	5.0						0	20	
1,1-Dichloroethene	ND	5.0						0	20	
1,2-Dichloropropane	ND	5.0						0	20	
1,3-Dichloropropane	ND	5.0						0	20	
2,2-Dichloropropane	ND	5.0						0	20	
• •										

#### Qualifiers:

- \* Value exceeds Maximum Contaminant Level.
- D Sample Diluted Due to Matrix
- H Holding times for preparation or analysis exceeded
- ND Not Detected at the Reporting Limit
- PQL Practical Quanitative Limit
- S % Recovery outside of standard limits. If undiluted results may be estimated.
- B Analyte detected in the associated Method Blank
- E Above Quantitation Range/Estimated Value
- J Analyte detected below quantitation limits
- P Sample pH Not In Range
- RL Reporting Limit

Page 3 of 5

# Hall Environmental Analysis Laboratory, Inc.

WO#: **2308659** 

25-Aug-23

**Client:** HILCORP ENERGY

**Project:** Howell M 1

Sample ID: 2308659-001adup	SampT	ype: <b>DU</b>	P	Tes	tCode: <b>EF</b>	PA Method	8260B: Volati	les		
Client ID: Influent	Batch	n ID: <b>R9</b>	8960	R	RunNo: <b>98</b>	3960				
Prep Date:	Analysis D	)ate: <b>8/</b>	14/2023	S	SeqNo: 36	606424	Units: µg/L			
Analyte	Result	PQL	SPK value	SPK Ref Val	%REC	LowLimit	HighLimit	%RPD	RPDLimit	Qual
1,1-Dichloropropene	ND	5.0						0	20	
Hexachlorobutadiene	ND	5.0						0	20	
2-Hexanone	ND	50						0	20	
Isopropylbenzene	ND	5.0						0	20	
4-Isopropyltoluene	ND	5.0						0	20	
4-Methyl-2-pentanone	ND	50						0	20	
Methylene chloride	ND	15						0	20	
n-Butylbenzene	ND	15						0	20	
n-Propylbenzene	ND	5.0						0	20	
sec-Butylbenzene	ND	5.0						0	20	
Styrene	ND	5.0						0	20	
tert-Butylbenzene	ND	5.0						0	20	
1,1,1,2-Tetrachloroethane	ND	5.0						0	20	
1,1,2,2-Tetrachloroethane	ND	5.0						0	20	
Tetrachloroethene (PCE)	ND	5.0						0	20	
trans-1,2-DCE	ND	5.0						0	20	
trans-1,3-Dichloropropene	ND	5.0						0	20	
1,2,3-Trichlorobenzene	ND	5.0						0	20	
1,2,4-Trichlorobenzene	ND	5.0						0	20	
1,1,1-Trichloroethane	ND	5.0						0	20	
1,1,2-Trichloroethane	ND	5.0						0	20	
Trichloroethene (TCE)	ND	5.0						0	20	
Trichlorofluoromethane	ND	5.0						0	20	
1,2,3-Trichloropropane	ND	10						0	20	
Vinyl chloride	ND	5.0						0	20	
Xylenes, Total	180	7.5						2.18	20	
Surr: Dibromofluoromethane	54		50.00		108	70	130	0	0	
Surr: 1,2-Dichloroethane-d4	51		50.00		102	70	130	0	0	
Surr: Toluene-d8	65		50.00		131	70	130	0	0	S
Surr: 4-Bromofluorobenzene	63		50.00		125	70	130	0	0	

#### Qualifiers:

- \* Value exceeds Maximum Contaminant Level.
- D Sample Diluted Due to Matrix
- H Holding times for preparation or analysis exceeded
- ND Not Detected at the Reporting Limit
- PQL Practical Quanitative Limit
- S % Recovery outside of standard limits. If undiluted results may be estimated.
- B Analyte detected in the associated Method Blank
- E Above Quantitation Range/Estimated Value
- J Analyte detected below quantitation limits
- P Sample pH Not In Range
- RL Reporting Limit

Page 4 of 5

## Hall Environmental Analysis Laboratory, Inc.

2308659 25-Aug-23

WO#:

**Client:** HILCORP ENERGY

**Project:** Howell M 1

Sample ID: 2308659-001adup SampType: DUP TestCode: EPA Method 8015D: Gasoline Range

Client ID: Influent Batch ID: G98960 RunNo: 98960

Prep Date: Analysis Date: 8/14/2023 SeqNo: 3606455 Units: μg/L

Analyte Result **PQL** SPK value SPK Ref Val %REC LowLimit HighLimit %RPD **RPDLimit** Qual Gasoline Range Organics (GRO) 17000 250 0.175 20 Surr: BFB 46000 50000 92.7 70 130 0

### Qualifiers:

Value exceeds Maximum Contaminant Level.

D Sample Diluted Due to Matrix

H Holding times for preparation or analysis exceeded

ND Not Detected at the Reporting Limit

PQL Practical Quanitative Limit

S % Recovery outside of standard limits. If undiluted results may be estimated.

- B Analyte detected in the associated Method Blank
- E Above Quantitation Range/Estimated Value
- J Analyte detected below quantitation limits
- P Sample pH Not In Range
- RL Reporting Limit

Page 5 of 5



Hall Environmental Analysis Laboratory 4901 Hawkins NE Albuquerque, NM 87109

TEL: 505-345-3975 FAX: 505-345-4107 Website: www.hallenvironmental.com

# Sample Log-In Check List

Client Name:	HILCORP ENERGY	Work Order Numbe	r: 230865	9	RcptNo:	1
Received By:	Tracy Casarrubias	8/11/2023 6:15:00 AM	Л			
Completed By:	Tracy Casarrubias	8/11/2023 7:14:25 AN	Л			
Reviewed By:	JA 8-11-23					
Chain of Cu	stodv					
	Custody complete?		Yes [	No ✓	Not Present	
2. How was the	e sample delivered?		Courier			
Log In						
	empt made to cool the samp	les?	Yes	] No [	NA ✓	
4. Were all san	nples received at a tempera	ture of >0° C to 6.0°C	Yes	] <b>N</b> o [	NA 🗹	
5. Sample(s) in	n proper container(s)?		Yes 🔽	No 🗆	]	
6. Sufficient sa	mple volume for indicated to	est(s)?	Yes 🗹	No 🗆		
7. Are samples	(except VOA and ONG) pro	pperly preserved?	Yes 🗹	No 🗆		
8. Was preserv	vative added to bottles?		Yes 🗌	No 🗸	NA 🗆	
9. Received at	least 1 vial with headspace	<1/4" for AQ VOA?	Yes 🗌	No 🗆	na ☑ /	
10. Were any sa	ample containers received b	roken?	Yes 🗌	No ✓	# of preserved	
	work match bottle labels? pancies on chain of custody	)	Yes 🗹	No 🗆	bottles checked for pH:	12 unless noted)
	s correctly identified on Chai		Yes 🗹	No 🗆	A	- A 1
13. Is it clear wh	nat analyses were requested	?	Yes 🗹	No 🗆	160	m 12/11/23
	ding times able to be met? customer for authorization.)		Yes 🗸	No 🗆	Checked by: X	00/1902
Special Hand	dling (if applicable)					
	notified of all discrepancies	with this order?	Yes [	No [	NA 🗹	
Perso	on Notified:	Date:			_	
By W	hom:	Via:	eMail	☐ Phone ☐ Fa	ax 🗌 In Person	
Rega	rding:					<u>K</u>
Client	Instructions: Mailing addre	ess and phone number are n	nissing on	COC- TMC 8/11/2	23	2:04
16. Additional	remarks:					7.3
17. Cooler Info	ormation					024
Cooler N	· ·	Seal Intact Seal No	Seal Date	Signed By		/3/2
1	NA Good	Yes				Released to Imaging: 7/3/2024 7:35:04 AM
						nign
						Imo
Page 1	of I					d to
-20						ease
						Rel

Received by OCD: 10/13/2023 9:29:22 AM

Chain-of-Custody Record	Turn-Around Time:	HALL ENVIRONMENTAL
Client: 14:1627	X Standard □ Rush	ANALYSIS LABORATORY
4th. Kate Kanfman	Project Name: Howell M#	www.hallenvironmental.com
Mailing Address:		4901 Hawkins NE - Albuquerque, NM 87109
	Project #:	Tel. 505-345-3975 Fax 505-345-4107
Phone #:		sis Requ
email or Fax#: KKoufmin @ hilisg.com	Project Manager: ろもいなった けっしん	FOS
QA/QC Package:		VMFI
☐ Standard ☐ Level 4 (Full Validation)		OS P. C. P. P. C. P. P. C. P. C. P. C. P. C. P. P. C. P. P. C. P. P. C. P. C. P. P. P. C. P.
Accreditation:	Sampler: ((eece Hanson	O / O; 808/s 808/10 (1.400 28 ro 28 ro (AC)
EDD (Type)	olers:	Helpings (GF)  Side  Most (Most (Mos
	Cooler Temp(including CF): N/A (°C)	15D estidethy y 83 y Md 3r, I yOA sem
	Preservative	TEX / PH:80 (N PH:80
Matrix	Type and # Type 7.508(65)	1
8/1/23 1148 Gns InFluent	2, Tedler _ 001	× × × ×
Date: Time: Relinquished by:	Received by: Via: Date Time	Remarks:
Relinquished by:	Received by: Via: coupies Date	John
716 33 11 86 4 MINON WOODLAND	This canoe as	notice of this possibility. Any sub-contracted data will be clearly notated on the analytical report.

Released to Imaging: 7/8/2024 7:33:04 AM



Hall Environmental Analysis Laboratory 4901 Hawkins NE Albuquerque, NM 87109 TEL: 505-345-3975 FAX: 505-345-4107 Website: www.hallenvironmental.com

September 07, 2023

Stuart Hyde HILCORP ENERGY PO Box 4700 Farmington, NM 87499

TEL: (505) 564-0733

FAX:

RE: Howell M 1 OrderNo.: 2308E03

#### Dear Stuart Hyde:

Hall Environmental Analysis Laboratory received 1 sample(s) on 8/25/2023 for the analyses presented in the following report.

These were analyzed according to EPA procedures or equivalent. To access our accredited tests please go to www.hallenvironmental.com or the state specific web sites. In order to properly interpret your results, it is imperative that you review this report in its entirety. See the sample checklist and/or the Chain of Custody for information regarding the sample receipt temperature and preservation. Data qualifiers or a narrative will be provided if the sample analysis or analytical quality control parameters require a flag. When necessary, data qualifiers are provided on both the sample analysis report and the QC summary report, both sections should be reviewed. All samples are reported, as received, unless otherwise indicated. Lab measurement of analytes considered field parameters that require analysis within 15 minutes of sampling such as pH and residual chlorine are qualified as being analyzed outside of the recommended holding time.

Please don't hesitate to contact HEAL for any additional information or clarifications.

ADHS Cert #AZ0682 -- NMED-DWB Cert #NM9425 -- NMED-Micro Cert #NM0901

Sincerely,

Andy Freeman

Laboratory Manager

Indes

4901 Hawkins NE

Albuquerque, NM 87109

# Analytical Report Lab Order 2308E03

Date Reported: 9/7/2023

## Hall Environmental Analysis Laboratory, Inc.

CLIENT: HILCORP ENERGY

Client Sample ID: Howell M#1 Influent

Collection Date: 8/24/2023 12:00:00 PM

Lab ID: 2308E03-001

Matrix: AIR

Received Date: 8/25/2023 7:10:00 AM

EPA METHOD 8260B: VOLATILES           Benzene         32         5.0         µg/L         50           Toluene         230         5.0         µg/L         50           Ethylbenzene         19         5.0         µg/L         50           Methyl tert-butyl ether (MTBE)         ND         5.0         µg/L         50           Methyl tert-butyl ether (MTBE)         ND         5.0         µg/L         50           1,2,4-Trimethylbenzene         6.0         5.0         µg/L         50           1,3,5-Trimethylbenzene         6.9         5.0         µg/L         50           1,2-Dibloroethane (EDC)         ND         5.0         µg/L         50           1,2-Dibromoethane (EDB)         ND         5.0         µg/L         50           Naphthalene         ND         10         µg/L         50           1-Methylnaphthalene         ND         20         µg/L         50           2-Methylnaphthalene         ND         5.0         µg/L         50           Bromobenzene         ND         5.0         µg/L         50           Bromodichloromethane         ND         5.0         µg/L         50           Bromoform	Date Analyzed
Toluene         230         5.0         μg/L         50           Ethylbenzene         19         5.0         μg/L         50           Methyl tert-butyl ether (MTBE)         ND         5.0         μg/L         50           1,2,4-Trimethylbenzene         6.0         5.0         μg/L         50           1,3,5-Trimethylbenzene         6.9         5.0         μg/L         50           1,2-Dichloroethane (EDC)         ND         5.0         μg/L         50           1,2-Dibromoethane (EDB)         ND         5.0         μg/L         50           Naphthalene         ND         10         μg/L         50           1-Methylnaphthalene         ND         20         μg/L         50           2-Methylnaphthalene         ND         20         μg/L         50           Acetone         ND         50         μg/L         50           Bromobenzene         ND         5.0         μg/L         50           Bromodichloromethane         ND         5.0         μg/L         50	Analyst: CCN
Ethylbenzene         19         5.0         µg/L         50           Methyl tert-butyl ether (MTBE)         ND         5.0         µg/L         50           1,2,4-Trimethylbenzene         6.0         5.0         µg/L         50           1,3,5-Trimethylbenzene         6.9         5.0         µg/L         50           1,2-Dichloroethane (EDC)         ND         5.0         µg/L         50           1,2-Dibromoethane (EDB)         ND         5.0         µg/L         50           Naphthalene         ND         10         µg/L         50           1-Methylnaphthalene         ND         20         µg/L         50           2-Methylnaphthalene         ND         20         µg/L         50           Acetone         ND         50         µg/L         50           Bromobenzene         ND         5.0         µg/L         50           Bromodichloromethane         ND         5.0         µg/L         50	8/30/2023 2:35:00 PM
Methyl tert-butyl ether (MTBE)         ND         5.0         μg/L         50           1,2,4-Trimethylbenzene         6.0         5.0         μg/L         50           1,3,5-Trimethylbenzene         6.9         5.0         μg/L         50           1,2-Dichloroethane (EDC)         ND         5.0         μg/L         50           1,2-Dibromoethane (EDB)         ND         5.0         μg/L         50           Naphthalene         ND         10         μg/L         50           1-Methylnaphthalene         ND         20         μg/L         50           2-Methylnaphthalene         ND         20         μg/L         50           Acetone         ND         50         μg/L         50           Bromobenzene         ND         5.0         μg/L         50           Bromodichloromethane         ND         5.0         μg/L         50	8/30/2023 2:35:00 PM
1,2,4-Trimethylbenzene       6.0       5.0       μg/L       50         1,3,5-Trimethylbenzene       6.9       5.0       μg/L       50         1,2-Dichloroethane (EDC)       ND       5.0       μg/L       50         1,2-Dibromoethane (EDB)       ND       5.0       μg/L       50         Naphthalene       ND       10       μg/L       50         1-Methylnaphthalene       ND       20       μg/L       50         2-Methylnaphthalene       ND       20       μg/L       50         Acetone       ND       50       μg/L       50         Bromobenzene       ND       5.0       μg/L       50         Bromodichloromethane       ND       5.0       μg/L       50	8/30/2023 2:35:00 PM
1,3,5-Trimethylbenzene       6.9       5.0       μg/L       50         1,2-Dichloroethane (EDC)       ND       5.0       μg/L       50         1,2-Dibromoethane (EDB)       ND       5.0       μg/L       50         Naphthalene       ND       10       μg/L       50         1-Methylnaphthalene       ND       20       μg/L       50         2-Methylnaphthalene       ND       20       μg/L       50         Acetone       ND       50       μg/L       50         Bromobenzene       ND       5.0       μg/L       50         Bromodichloromethane       ND       5.0       μg/L       50	8/30/2023 2:35:00 PM
1,2-Dichloroethane (EDC)       ND       5.0       μg/L       50         1,2-Dibromoethane (EDB)       ND       5.0       μg/L       50         Naphthalene       ND       10       μg/L       50         1-Methylnaphthalene       ND       20       μg/L       50         2-Methylnaphthalene       ND       20       μg/L       50         Acetone       ND       50       μg/L       50         Bromobenzene       ND       5.0       μg/L       50         Bromodichloromethane       ND       5.0       μg/L       50	8/30/2023 2:35:00 PM
1,2-Dibromoethane (EDB)       ND       5.0       μg/L       50         Naphthalene       ND       10       μg/L       50         1-Methylnaphthalene       ND       20       μg/L       50         2-Methylnaphthalene       ND       20       μg/L       50         Acetone       ND       50       μg/L       50         Bromobenzene       ND       5.0       μg/L       50         Bromodichloromethane       ND       5.0       μg/L       50	8/30/2023 2:35:00 PM
Naphthalene         ND         10         μg/L         50           1-Methylnaphthalene         ND         20         μg/L         50           2-Methylnaphthalene         ND         20         μg/L         50           Acetone         ND         50         μg/L         50           Bromobenzene         ND         5.0         μg/L         50           Bromodichloromethane         ND         5.0         μg/L         50	8/30/2023 2:35:00 PM
1-Methylnaphthalene         ND         20         μg/L         50           2-Methylnaphthalene         ND         20         μg/L         50           Acetone         ND         50         μg/L         50           Bromobenzene         ND         5.0         μg/L         50           Bromodichloromethane         ND         5.0         μg/L         50	8/30/2023 2:35:00 PM
2-Methylnaphthalene         ND         20         μg/L         50           Acetone         ND         50         μg/L         50           Bromobenzene         ND         5.0         μg/L         50           Bromodichloromethane         ND         5.0         μg/L         50	8/30/2023 2:35:00 PM
$ \begin{array}{cccccccccccccccccccccccccccccccccccc$	8/30/2023 2:35:00 PM
$ \begin{array}{cccccccccccccccccccccccccccccccccccc$	8/30/2023 2:35:00 PM
Bromodichloromethane ND 5.0 µg/L 50	8/30/2023 2:35:00 PM
10	8/30/2023 2:35:00 PM
Bromoform ND 5.0 ua/L 50	8/30/2023 2:35:00 PM
Fig	8/30/2023 2:35:00 PM
Bromomethane ND 10 $\mu g/L$ 50	8/30/2023 2:35:00 PM
2-Butanone ND 50 μg/L 50	8/30/2023 2:35:00 PM
Carbon disulfide ND 50 µg/L 50	8/30/2023 2:35:00 PM
Carbon tetrachloride ND 5.0 µg/L 50	8/30/2023 2:35:00 PM
Chlorobenzene ND 5.0 µg/L 50	8/30/2023 2:35:00 PM
Chloroethane ND 10 µg/L 50	8/30/2023 2:35:00 PM
Chloroform ND 5.0 μg/L 50	8/30/2023 2:35:00 PM
Chloromethane ND 5.0 µg/L 50	8/30/2023 2:35:00 PM
2-Chlorotoluene ND 5.0 $\mu$ g/L 50	8/30/2023 2:35:00 PM
4-Chlorotoluene ND 5.0 $\mu$ g/L 50	8/30/2023 2:35:00 PM
cis-1,2-DCE ND 5.0 μg/L 50	8/30/2023 2:35:00 PM
cis-1,3-Dichloropropene ND 5.0 $\mu$ g/L 50	8/30/2023 2:35:00 PM
1,2-Dibromo-3-chloropropane ND 10 $\mu$ g/L 50	8/30/2023 2:35:00 PM
Dibromochloromethane ND 5.0 µg/L 50	8/30/2023 2:35:00 PM
Dibromomethane ND 10 $\mu g/L$ 50	8/30/2023 2:35:00 PM
1,2-Dichlorobenzene ND 5.0 $\mu$ g/L 50	8/30/2023 2:35:00 PM
1,3-Dichlorobenzene ND 5.0 $\mu$ g/L 50	8/30/2023 2:35:00 PM
1,4-Dichlorobenzene ND 5.0 $\mu$ g/L 50	8/30/2023 2:35:00 PM
Dichlorodifluoromethane ND 5.0 µg/L 50	8/30/2023 2:35:00 PM
1,1-Dichloroethane ND 5.0 $\mu g/L$ 50	8/30/2023 2:35:00 PM
1,1-Dichloroethene ND 5.0 $\mu$ g/L 50	8/30/2023 2:35:00 PM
1,2-Dichloropropane ND 5.0 $\mu$ g/L 50	8/30/2023 2:35:00 PM
1,3-Dichloropropane ND 5.0 $\mu$ g/L 50	0/00/2020 2:00:00 T III
2,2-Dichloropropane ND 5.0 $\mu$ g/L 50	8/30/2023 2:35:00 PM

Refer to the QC Summary report and sample login checklist for flagged QC data and preservation information.

Qualifiers:

- \* Value exceeds Maximum Contaminant Level.
- D Sample Diluted Due to Matrix
- H Holding times for preparation or analysis exceeded
- ND Not Detected at the Reporting Limit
- PQL Practical Quanitative Limit
- B Analyte detected in the associated Method Blank
- E Above Quantitation Range/Estimated Value
- J Analyte detected below quantitation limits
- P Sample pH Not In Range
- RL Reporting Limit

Page 1 of 5

# Analytical Report Lab Order 2308E03

Date Reported: 9/7/2023

## Hall Environmental Analysis Laboratory, Inc.

CLIENT: HILCORP ENERGY
Client Sample ID: Howell M#1 Influent

Project: Howell M 1
Collection Date: 8/24/2023 12:00:00 PM

Lab ID: 2308E03-001
Matrix: AIR
Received Date: 8/25/2023 7:10:00 AM

Analyses	Result	RL Qu	al Units	DF	Date Analyzed
EPA METHOD 8260B: VOLATILES					Analyst: CCM
1,1-Dichloropropene	ND	5.0	μg/L	50	8/30/2023 2:35:00 PM
Hexachlorobutadiene	ND	5.0	μg/L	50	8/30/2023 2:35:00 PM
2-Hexanone	ND	50	μg/L	50	8/30/2023 2:35:00 PM
Isopropylbenzene	ND	5.0	μg/L	50	8/30/2023 2:35:00 PM
4-Isopropyltoluene	ND	5.0	μg/L	50	8/30/2023 2:35:00 PM
4-Methyl-2-pentanone	ND	50	μg/L	50	8/30/2023 2:35:00 PM
Methylene chloride	ND	15	μg/L	50	8/30/2023 2:35:00 PM
n-Butylbenzene	ND	15	μg/L	50	8/30/2023 2:35:00 PM
n-Propylbenzene	ND	5.0	μg/L	50	8/30/2023 2:35:00 PM
sec-Butylbenzene	ND	5.0	μg/L	50	8/30/2023 2:35:00 PM
Styrene	ND	5.0	μg/L	50	8/30/2023 2:35:00 PM
tert-Butylbenzene	ND	5.0	μg/L	50	8/30/2023 2:35:00 PM
1,1,1,2-Tetrachloroethane	ND	5.0	μg/L	50	8/30/2023 2:35:00 PM
1,1,2,2-Tetrachloroethane	ND	5.0	μg/L	50	8/30/2023 2:35:00 PM
Tetrachloroethene (PCE)	ND	5.0	μg/L	50	8/30/2023 2:35:00 PM
trans-1,2-DCE	ND	5.0	μg/L	50	8/30/2023 2:35:00 PM
trans-1,3-Dichloropropene	ND	5.0	μg/L	50	8/30/2023 2:35:00 PM
1,2,3-Trichlorobenzene	ND	5.0	μg/L	50	8/30/2023 2:35:00 PM
1,2,4-Trichlorobenzene	ND	5.0	μg/L	50	8/30/2023 2:35:00 PM
1,1,1-Trichloroethane	ND	5.0	μg/L	50	8/30/2023 2:35:00 PM
1,1,2-Trichloroethane	ND	5.0	μg/L	50	8/30/2023 2:35:00 PM
Trichloroethene (TCE)	ND	5.0	μg/L	50	8/30/2023 2:35:00 PM
Trichlorofluoromethane	ND	5.0	μg/L	50	8/30/2023 2:35:00 PM
1,2,3-Trichloropropane	ND	10	μg/L	50	8/30/2023 2:35:00 PM
Vinyl chloride	ND	5.0	μg/L	50	8/30/2023 2:35:00 PM
Xylenes, Total	220	7.5	μg/L	50	8/30/2023 2:35:00 PM
Surr: Dibromofluoromethane	105	70-130	%Rec	50	8/30/2023 2:35:00 PM
Surr: 1,2-Dichloroethane-d4	96.4	70-130	%Rec	50	8/30/2023 2:35:00 PM
Surr: Toluene-d8	124	70-130	%Rec	50	8/30/2023 2:35:00 PM
Surr: 4-Bromofluorobenzene	123	70-130	%Rec	50	8/30/2023 2:35:00 PM
EPA METHOD 8015D: GASOLINE RANGE					Analyst: CCM
Gasoline Range Organics (GRO)	16000	250	μg/L	50	8/30/2023 2:35:00 PM
Surr: BFB	100	70-130	%Rec	50	8/30/2023 2:35:00 PM

Refer to the QC Summary report and sample login checklist for flagged QC data and preservation information.

Qualifiers:

- Value exceeds Maximum Contaminant Level.
- D Sample Diluted Due to Matrix
- H Holding times for preparation or analysis exceeded
- ND Not Detected at the Reporting Limit
- PQL Practical Quanitative Limit
- S % Recovery outside of standard limits. If undiluted results may be estimated.
- B Analyte detected in the associated Method Blank
- E Above Quantitation Range/Estimated Value
- J Analyte detected below quantitation limits
- P Sample pH Not In Range
- RL Reporting Limit

Page 2 of 5

### ANALYTICAL SUMMARY REPORT

September 06, 2023

Hall Environmental 4901 Hawkins St NE Ste D Albuquerque, NM 87109-4372

Work Order:

B23082662

Quote ID: B15626

Project Name:

Not Indicated

Energy Laboratories Inc Billings MT received the following 1 sample for Hall Environmental on 8/29/2023 for analysis.

Lab ID	Client Sample ID	Collect Date Red	ceive Date	Matrix	Test
B23082662-001	2308E03-001B, Howell M#1 Influent	08/24/23 12:00	08/29/23	Air	Air Correction Calculations Appearance and Comments Calculated Properties GPM @ std cond,/1000 cu. ft., moist. Free Natural Gas Analysis Specific Gravity @ 60/60

The analyses presented in this report were performed by Energy Laboratories, Inc., 1120 S 27th St., Billings, MT 59101, unless otherwise noted. Any exceptions or problems with the analyses are noted in the report package. Any issues encountered during sample receipt are documented in the Work Order Receipt Checklist.

The results as reported relate only to the item(s) submitted for testing. This report shall be used or copied only in its entirety. Energy Laboratories, Inc. is not responsible for the consequences arising from the use of a partial report.

If you have any questions regarding these test results, please contact your Project Manager.

Report Approved By:

Client Sample ID: 2308E03-001B, Howell M#1 Influent

Billings, MT 406.252.6325 • Casper, WY 307.235.0515 Gillette, WY 307.686.7175 • Helena, MT 406.442.0711

Matrix: Air

#### LABORATORY ANALYTICAL REPORT

Prepared by Billings, MT Branch

 Client:
 Hall Environmental
 Report Date: 09/06/23

 Project:
 Not Indicated
 Collection Date: 08/24/23 12:00

 Lab ID:
 B23082662-001
 DateReceived: 08/29/23

MCL/ RL QCL Method Analysis Date / By **Analyses** Result Units Qualifiers GAS CHROMATOGRAPHY ANALYSIS REPORT Oxygen 21.40 Mol % 0.01 GPA 2261-95 08/30/23 09:10 / jrj 77.46 Mol % Nitrogen 0.01 GPA 2261-95 08/30/23 09:10 / jrj Carbon Dioxide 0.55 Mol % 0.01 GPA 2261-95 08/30/23 09:10 / jrj Hydrogen Sulfide <0.01 Mol % 0.01GPA 2261-95 08/30/23 09:10 / jrj Methane <0.01 Mol % 0.01 GPA 2261-95 08/30/23 09:10 / jrj Ethane <0.01 Mol % 0.01 GPA 2261-95 08/30/23 09:10 / jrj <0.01 Mol % Propane 0.01GPA 2261-95 08/30/23 09:10 / jrj <0.01 Mol % 08/30/23 09:10 / jrj Isobutane 0.01 GPA 2261-95 n-Butane <0.01 Mol % 0.01 GPA 2261-95 08/30/23 09:10 / jrj Isopentane <0.01 Mol % 0.01 GPA 2261-95 08/30/23 09:10 / jrj 0.01 n-Pentane <0.01 Mol % GPA 2261-95 08/30/23 09:10 / jrj Hexanes plus 0.59 Mol % 0.01 GPA 2261-95 08/30/23 09:10 / jrj < 0.001 gpm 0.001 GPA 2261-95 Propane 08/30/23 09:10 / jrj < 0.001 0.001 GPA 2261-95 08/30/23 09:10 / jrj Isobutane gpm < 0.001 gpm n-Butane 0.001 GPA 2261-95 08/30/23 09:10 / jrj Isopentane < 0.001 gpm 0.001 GPA 2261-95 08/30/23 09:10 / jrj n-Pentane < 0.001 gpm 0.001 GPA 2261-95 08/30/23 09:10 / jrj 0.001 Hexanes plus 0.249 gpm GPA 2261-95 08/30/23 09:10 / jrj **GPM Total** 0.249 gpm 0.001 GPA 2261-95 08/30/23 09:10 / jrj **GPM Pentanes plus** 0.249 gpm 0.001 GPA 2261-95 08/30/23 09:10 / jrj **CALCULATED PROPERTIES** Gross BTU per cu ft @ Std Cond. (HHV) 28 1 GPA 2261-95 08/30/23 09:10 / jrj Net BTU per cu ft @ std cond. (LHV) 26 1 GPA 2261-95 08/30/23 09:10 / jrj Pseudo-critical Pressure, psia 546 1 GPA 2261-95 08/30/23 09:10 / jrj Pseudo-critical Temperature, deg R 244 1 GPA 2261-95 08/30/23 09:10 / jrj 1.01 0.001 D3588-81 Specific Gravity @ 60/60F 08/30/23 09:10 / jrj Air, % 97.77 0.01 GPA 2261-95 08/30/23 09:10 / jrj - The analysis was not corrected for air.

- BTU, GPM, and specific gravity are corrected for deviation from ideal gas behavior.

- GPM = gallons of liquid at standard conditions per 1000 cu. ft. of moisture free gas @ standard conditions.

- To convert BTU to a water-saturated basis @ standard conditions, multiply by 0.9825.

- Standard conditions: 60 F & 14.73 psi on a dry basis.

Report RL - Analyte Reporting Limit MCL - Maximum Contaminant Level

**Definitions:** QCL - Quality Control Limit ND - Not detected at the Reporting Limit (RL)

08/30/23 09:10 / jrj

COMMENTS



# **QA/QC Summary Report**

Prepared by Billings, MT Branch

Client: Hall Environmental Work Order: B23082662 Report Date: 09/06/23

Analyte		Count	Result	Units	RL	%REC	Low Limit	High Limit	RPD	RPDLimit	Qual
Method:	GPA 2261-95									Batch:	R408000
Lab ID:	B23082662-001ADUP	12 Sai	mple Duplic	ate			Run: GCNG	A-B_230830A		08/30/	23 09:44
Oxygen			21.4	Mol %	0.01				0.1	20	
Nitrogen			77.4	Mol %	0.01				0.1	20	
Carbon Di	oxide		0.54	Mol %	0.01				1.8	20	
Hydrogen	Sulfide		<0.01	Mol %	0.01					20	
Methane			0.01	Mol %	0.01					20	
Ethane			<0.01	Mol %	0.01					20	
Propane			<0.01	Mol %	0.01					20	
Isobutane			<0.01	Mol %	0.01					20	
n-Butane			< 0.01	Mol %	0.01					20	
Isopentan	е		< 0.01	Mol %	0.01					20	
n-Pentane	<b>;</b>		< 0.01	Mol %	0.01					20	
Hexanes p	olus		0.66	Mol %	0.01				11	20	
Lab ID:	LCS083023	11 Lat	oratory Co	ntrol Sample			Run: GCNG	A-B_230830A		08/30/	23 12:42
Oxygen			0.62	Mol %	0.01	124	70	130			
Nitrogen			6.05	Mol %	0.01	101	70	130			
Carbon Di	oxide		1.00	Mol %	0.01	101	70	130			
Methane			74.2	Mol %	0.01	99	70	130			
Ethane			6.02	Mol %	0.01	100	70	130			
Propane			5.37	Mol %	0.01	109	70	130			
Isobutane			1.99	Mol %	0.01	99	70	130			
n-Butane			2.01	Mol %	0.01	100	70	130			
Isopentan	е		1.00	Mol %	0.01	100	70	130			
n-Pentane	•		1.00	Mol %	0.01	100	70	130			
Hexanes p	olus		0.76	Mol %	0.01	95	70	130			

Qualifiers:

RL - Analyte Reporting Limit

 $\ensuremath{\mathsf{ND}}$  - Not detected at the Reporting Limit (RL)

Trust our People. Trust our Data. www.energylab.com

Billings, MT 406.252.6325 • Casper, WY 307.235.0515 Gillette, WY 307.686.7175 • Helena, MT 406.442.0711

# **Work Order Receipt Checklist**

## Hall Environmental

## B23082662

Login completed by:	Lyndsi E. LeProwse		Date	Received: 8/29/2023
Reviewed by:	darcy		Re	ceived by: dnh
Reviewed Date:	8/30/2023		Car	rier name: FedEx
Shipping container/cooler in	good condition?	Yes 🗸	No 🗌	Not Present
Custody seals intact on all sh	nipping container(s)/cooler(s)?	Yes ✓	No 🗌	Not Present
Custody seals intact on all sa	ample bottles?	Yes	No 🗌	Not Present 🗹
Chain of custody present?		Yes ✓	No 🗌	
Chain of custody signed whe	n relinquished and received?	Yes 🔽	No 🗌	
Chain of custody agrees with	sample labels?	Yes ✓	No 🗌	
Samples in proper container/	bottle?	Yes ✓	No 🗌	
Sample containers intact?		Yes ✓	No 🗌	
Sufficient sample volume for	indicated test?	Yes ✓	No 🗌	
All samples received within h (Exclude analyses that are co such as pH, DO, Res Cl, Su	onsidered field parameters	Yes 🔽	No 🗌	
Temp Blank received in all sh	nipping container(s)/cooler(s)?	Yes	No 🗹	Not Applicable
Container/Temp Blank tempe	erature:	24.2°C No Ice		
Containers requiring zero heabubble that is <6mm (1/4").	adspace have no headspace or	Yes	No 🗌	No VOA vials submitted
Water - pH acceptable upon	receipt?	Yes	No 🗌	Not Applicable

## **Standard Reporting Procedures:**

Lab measurement of analytes considered field parameters that require analysis within 15 minutes of sampling such as pH, Dissolved Oxygen and Residual Chlorine, are qualified as being analyzed outside of recommended holding time.

Solid/soil samples are reported on a wet weight basis (as received) unless specifically indicated. If moisture corrected, data units are typically noted as –dry. For agricultural and mining soil parameters/characteristics, all samples are dried and ground prior to sample analysis.

The reference date for Radon analysis is the sample collection date. The reference date for all other Radiochemical analyses is the analysis date. Radiochemical precision results represent a 2-sigma Total Measurement Uncertainty.

#### **Contact and Corrective Action Comments:**

None

HALL
ENVIRONMENTAL
ANALYSIS
LABORATORY

CHAIN OF CUSTODY RECORD PAGE 1 OFF 1

Hall Environmental Analysis Laboratory 4901 Hawkins NE Albuquerque, NM 87109 TEL: 505-345-4107 Website, www.hallenvironmental.com

823682662 ANALYTICAL COMMENTS (406) 252-6069 1 \*\*5 DAY TAT\*\* Natural Gas Analysis. 02+CO2 EMML FAX (406) 869-6253 # CONTAINER 8/24/2023 12:00:00 PM ACCOUNT # COLLECTION PHONE MATRIX Air Energy Laboratories BOTTLE TEDLAR COMPANY. CLIENT SAMPLE ID 2308E03-001B Howell M#1 Influent 1120 South 27th Street SUB CONTRATOR Energy Labs -Billings Billings, MT 59107 SAMPLE CITY, STATE, ZIP. ADDRESS LEM

ONLINE Attempt to Cool? REPORT TRANSMITTAL DESIRED EMAIL Please include the LAB ID and the CLIENT SAMPLE ID on all final reports. Please e-mail results to lab@hallenvironmental.com. Please return all coolers and blue ice. Thank you. FOR LAB USE ONLY HARDCOPY (extra cost) Temp of samples 0.00 Time 3rd BD \$169/23 Date Date. 2nd BD Next BD Received By Received By 8:05 AM Time 8/25/2023 Date Date Date Standard TAT

SPECIAL INSTRUCTIONS / COMMENTS:

## Hall Environmental Analysis Laboratory, Inc.

2308E03 07-Sep-23

WO#:

**Client:** HILCORP ENERGY

**Project:** Howell M<sub>1</sub>

Sample ID: 2308E03-001adup SampType: **DUP** TestCode: EPA Method 8260B: Volatiles

Client ID: Howell M#1 Influent Batch ID: R99345 RunNo: 99345

Prep Date:	Analysis D	)ate: 8/3	30/2023	٤	SeqNo: 36	326080	Units: µg/L			
Analyte	Result	PQL	SPK value	SPK Ref Val	%REC	LowLimit	HighLimit	%RPD	RPDLimit	Qual
Benzene	34	5.0						4.40	20	_ <del>_</del> _
Toluene	240	5.0						2.09	20	
Ethylbenzene	19	5.0						1.32	20	
Methyl tert-butyl ether (MTBE)	ND	5.0						0	20	
1,2,4-Trimethylbenzene	5.8	5.0						3.05	20	
1,3,5-Trimethylbenzene	6.6	5.0						3.86	20	
1,2-Dichloroethane (EDC)	ND	5.0						0	20	
1,2-Dibromoethane (EDB)	ND	5.0						0	20	
Naphthalene	ND	10						0	20	
1-Methylnaphthalene	ND	20						0	20	
2-Methylnaphthalene	ND	20						0	20	
Acetone	ND	50						0	20	
Bromobenzene	ND	5.0						0	20	
Bromodichloromethane	ND	5.0						0	20	
Bromoform	ND	5.0						0	20	
Bromomethane	ND	10						0	20	
2-Butanone	ND	50						0	20	
Carbon disulfide	ND	50						0	20	
Carbon tetrachloride	ND	5.0						0	20	
Chlorobenzene	ND	5.0						0	20	
Chloroethane	ND	10						0	20	
Chloroform	ND	5.0						0	20	
Chloromethane	ND	5.0						0	20	
2-Chlorotoluene	ND	5.0						0	20	
4-Chlorotoluene	ND	5.0						0	20	
cis-1,2-DCE	ND	5.0						0	20	
cis-1,3-Dichloropropene	ND	5.0						0	20	
1,2-Dibromo-3-chloropropane	ND	10						0	20	
Dibromochloromethane	ND	5.0						0	20	
Dibromomethane	ND	10						0	20	
1,2-Dichlorobenzene	ND	5.0						0	20	
1,3-Dichlorobenzene	ND	5.0						0	20	
1,4-Dichlorobenzene	ND	5.0						0	20	
Dichlorodifluoromethane	ND	5.0						0	20	
1,1-Dichloroethane	ND	5.0						0	20	
1,1-Dichloroethene	ND	5.0						0	20	
1,2-Dichloropropane	ND	5.0						0	20	
1,3-Dichloropropane	ND	5.0						0	20	
2,2-Dichloropropane	ND	5.0						0	20	
, = =o. op. opano	140	5.0						J	20	

#### Qualifiers:

- Value exceeds Maximum Contaminant Level.
- D Sample Diluted Due to Matrix
- Н Holding times for preparation or analysis exceeded
- Not Detected at the Reporting Limit
- PQL Practical Quanitative Limit
- % Recovery outside of standard limits. If undiluted results may be estimated.
- Analyte detected in the associated Method Blank
- Above Quantitation Range/Estimated Value
- Analyte detected below quantitation limits
- Sample pH Not In Range
- Reporting Limit

Page 3 of 5

## Hall Environmental Analysis Laboratory, Inc.

2308E03 07-Sep-23

WO#:

Client: HILCORP ENERGY

**Project:** Howell M 1

Sample ID: 2308E03-001adup SampType: DUP TestCode: EPA Method 8260B: Volatiles

Client ID: Howell M#1 Influe	ent Batch	h ID: <b>R99</b>	)345	R	RunNo: 99	)345				
Prep Date:	Analysis D	)ate: <b>8/3</b>	0/2023	S	SeqNo: 36	326080	Units: µg/L			
Analyte	Result	PQL	SPK value	SPK Ref Val	%REC	LowLimit	HighLimit	%RPD	RPDLimit	Qual
1,1-Dichloropropene	ND	5.0						0	20	
Hexachlorobutadiene	ND	5.0						0	20	
2-Hexanone	ND	50						0	20	
Isopropylbenzene	ND	5.0						0	20	
4-Isopropyltoluene	ND	5.0						0	20	
4-Methyl-2-pentanone	ND	50						0	20	
Methylene chloride	ND	15						0	20	
n-Butylbenzene	ND	15						0	20	
n-Propylbenzene	ND	5.0						0	20	
sec-Butylbenzene	ND	5.0						0	20	
Styrene	ND	5.0						0	20	
tert-Butylbenzene	ND	5.0						0	20	
1,1,1,2-Tetrachloroethane	ND	5.0						0	20	
1,1,2,2-Tetrachloroethane	ND	5.0						0	20	
Tetrachloroethene (PCE)	ND	5.0						0	20	
trans-1,2-DCE	ND	5.0						0	20	
trans-1,3-Dichloropropene	ND	5.0						0	20	
1,2,3-Trichlorobenzene	ND	5.0						0	20	
1,2,4-Trichlorobenzene	ND	5.0						0	20	
1,1,1-Trichloroethane	ND	5.0						0	20	
1,1,2-Trichloroethane	ND	5.0						0	20	
Trichloroethene (TCE)	ND	5.0						0	20	
Trichlorofluoromethane	ND	5.0						0	20	
1,2,3-Trichloropropane	ND	10						0	20	
Vinyl chloride	ND	5.0						0	20	
Xylenes, Total	220	7.5						0.266	20	
Surr: Dibromofluoromethane	52		50.00		104	70	130	0	0	
Surr: 1,2-Dichloroethane-d4	49		50.00		97.4	70	130	0	0	
Surr: Toluene-d8	61		50.00		123	70	130	0	0	
Surr: 4-Bromofluorobenzene	62		50.00		123	70	130	0	0	

#### Qualifiers:

- Value exceeds Maximum Contaminant Level.
- D Sample Diluted Due to Matrix
- H Holding times for preparation or analysis exceeded
- ND Not Detected at the Reporting Limit
- PQL Practical Quanitative Limit
- S % Recovery outside of standard limits. If undiluted results may be estimated.
- B Analyte detected in the associated Method Blank
- E Above Quantitation Range/Estimated Value
- J Analyte detected below quantitation limits
- P Sample pH Not In Range
- RL Reporting Limit

Page 4 of 5

## Hall Environmental Analysis Laboratory, Inc.

50000

WO#: **2308E03** *07-Sep-23* 

**Client:** HILCORP ENERGY

**Project:** Howell M 1

Surr: BFB

Sample ID: 2308E03-001adup SampType: DUP TestCode: EPA Method 8015D: Gasoline Range

Client ID: Howell M#1 Influent Batch ID: G99345 RunNo: 99345

Prep Date: Analysis Date: 8/30/2023 SeqNo: 3625901 Units: µg/L

50000

Analyte Result PQL SPK value SPK Ref Val %REC LowLimit HighLimit %RPD RPDLimit Qual Gasoline Range Organics (GR0) 17000 250 2.30 20

100

70

130

0

0

Qualifiers:

Value exceeds Maximum Contaminant Level.

D Sample Diluted Due to Matrix

H Holding times for preparation or analysis exceeded

ND Not Detected at the Reporting Limit

PQL Practical Quanitative Limit

S % Recovery outside of standard limits. If undiluted results may be estimated.

B Analyte detected in the associated Method Blank

E Above Quantitation Range/Estimated Value

J Analyte detected below quantitation limits

P Sample pH Not In Range

RL Reporting Limit

Page 5 of 5

Hall Environmental Analysis Laboratory 4901 Hawkins NE Albuquerque, NM 87109

TEL: 505-345-3975 FAX: 505-345-4107 Website: www.hallenvironmental.com

# Sample Log-In Check List

Released to Imaging: 7/3/2024 7:35:04 AM

Client Name:	HILCORP ENERGY	Work Order Number	: 2308E03		RcptNo: 1
Received By:	Juan Rojas	8/25/2023 7:10:00 AM		Harray	
Completed By:	Tracy Casarrubias	8/25/2023 8:01:15 AM			
Reviewed By:	ft 8.25.23				
Chain of Cus	todv				
	ustody complete?		Yes 🗌	No 🗸	Not Present
2. How was the	sample delivered?		Courier		
Log In					
	pt made to cool the sample	s?	Yes 🗌	No 🗌	NA 🗹
4. Were all samp	oles received at a temperatu	re of >0° C to 6.0°C	Yes	No 🗌	NA 🗹
5. Sample(s) in	proper container(s)?		Yes 🗹	No 🗌	
6. Sufficient sam	ple volume for indicated tes	t(s)?	Yes 🗸	No 🗌	
7. Are samples (	except VOA and ONG) prop	erly preserved?	Yes 🔽	No 🗌	
8. Was preserval	tive added to bottles?		Yes	No 🗸	NA 🗌
9. Received at le	ast 1 vial with headspace <	/4" for AQ VOA?	Yes 🗌	No 🗌	na 🔽
10. Were any san	nple containers received bro	ken?	Yes	No 🔽	# of preserved
	ork match bottle labels? ancies on chain of custody)		Yes 🗸	No 🗌	for pH: (<2 or >12 unless note
12. Are matrices o	correctly identified on Chain	of Custody?	Yes 🗸	No 🗌	Adjusted?
13. Is it clear what	t analyses were requested?		Yes 🗸	No 🗌	1 acm 4/29
	ng times able to be met? ustomer for authorization.)		Yes 🗸	No 🗌	Checked by
Special Handl	ing (if applicable)				•
15. Was client no	tified of all discrepancies wit	h this order?	Yes 🗌	No 🗌	NA 🗹
Person	Notified:	Date:			
By Who	om:	Via:	eMail [	Phone 🗌 Fax	☐ In Person
Regardi	ng:		demonstrates transc		
Client Ir	nstructions: Mailing addres	s,phone number, and Emai	/Fax are miss	ing on COC- TM	C 8/25/23
16. Additional rer	marks:				
17. Cooler Infor	mation				
Cooler No	Temp °C Condition		Seal Date	Signed By	
1	N/A Good	'es			

Received by OCD: 10/13/2023 9:29:22 AM

dy Record	Turn-Around Time:	HALL ENVIRONMENTAL
Client: Hilcorp - Kate Kaufman	☑ Standard ☐ Rush	
roscom	Project Name:	www.hallenvironmental.com
Mailing Address:	112	4901 Hawkins NE - Albuquerque, NM 87109
	Project #:	Tel. 505-345-3975 Fax 505-345-4107
Phone #:	William State of the State of t	Analysis Request
email or Fax#:	Project Manager: Stuart Hyde	POS
QA/QC Package:     Standard		PO4, F
creditation: ☐ Az Compliance	Sampler: Zach Mycys On Ice:	5!/  /s
(ed/	lers	etal)
	Cooler Temp(including CF): V/A (°C)	estic Meth 8 Ma 8 Ma 18 Ma 18 Ma
	Container Preservative HEAL No.	PH:80 CRA CRA 1, F, 1 1, F, 1 1, F, 1
ime	Type and # Type 2308E03	8 8 C C B B B B B B B B B B B B B B B B
8/24/22 12:00 Air Howell M#1 Inpluent	2x ted/ar - 0001	>
DESCRIPTION OF THE PERSON OF T	and the control of th	Action with a first to the firs
		The state of the s
	production of the production of the second sections of	The state of the s
	The plane was seed to self-respond to the control of the control o	
	Company of the Compan	
	Action of the control	
	the second secon	The second secon
	The second secon	
	and the second	(1) (1) (1) (1) (1) (1) (1) (1) (1) (1)
Date: Time: Relinquished by	Received by: Via: Date Time	Remarks: Q LournS
M	Date	CC: & NEW CMANN ( ENSON M: LOW)
3	Colsola alasin	
VI WALAM II	Coloco Chi	o noncibility. Any sub-contracted data will be clearly notated on the analytical report.

Released to Imaging: 7/3/2024 7:35:04 AM



Hall Environmental Analysis Laboratory 4901 Hawkins NE Albuquerque, NM 87109 TEL: 505-345-3975 FAX: 505-345-4107 Website: www.hallenvironmental.com

September 28, 2023

Mitch Killough HILCORP ENERGY PO Box 4700 Farmington, NM 87499 TEL: (505) 564-0733

FAX:

RE: Howell M 1 OrderNo.: 2309464

#### Dear Mitch Killough:

Hall Environmental Analysis Laboratory received 1 sample(s) on 9/9/2023 for the analyses presented in the following report.

These were analyzed according to EPA procedures or equivalent. To access our accredited tests please go to www.hallenvironmental.com or the state specific web sites. In order to properly interpret your results, it is imperative that you review this report in its entirety. See the sample checklist and/or the Chain of Custody for information regarding the sample receipt temperature and preservation. Data qualifiers or a narrative will be provided if the sample analysis or analytical quality control parameters require a flag. When necessary, data qualifiers are provided on both the sample analysis report and the QC summary report, both sections should be reviewed. All samples are reported, as received, unless otherwise indicated. Lab measurement of analytes considered field parameters that require analysis within 15 minutes of sampling such as pH and residual chlorine are qualified as being analyzed outside of the recommended holding time.

Please don't hesitate to contact HEAL for any additional information or clarifications.

ADHS Cert #AZ0682 -- NMED-DWB Cert #NM9425 -- NMED-Micro Cert #NM0901

Sincerely,

Andy Freeman

Laboratory Manager

Indes

4901 Hawkins NE

Albuquerque, NM 87109

# **Analytical Report**Lab Order **2309464**

Date Reported: 9/28/2023

## Hall Environmental Analysis Laboratory, Inc.

CLIENT: HILCORP ENERGY Client Sample ID: Howell Influent

 Project:
 Howell M 1
 Collection Date: 9/8/2023 12:40:00 PM

 Lab ID:
 2309464-001
 Matrix: AIR
 Received Date: 9/9/2023 9:30:00 AM

Analyses	Result	RL Qua	al Units	DF	Date Analyzed
EPA METHOD 8260B: VOLATILES					Analyst: CCM
Benzene	23	5.0	μg/L	50	9/14/2023 2:18:00 PM
Toluene	250	5.0	μg/L	50	9/14/2023 2:18:00 PM
Ethylbenzene	25	5.0	μg/L	50	9/14/2023 2:18:00 PM
Methyl tert-butyl ether (MTBE)	ND	5.0	μg/L	50	9/14/2023 2:18:00 PM
1,2,4-Trimethylbenzene	11	5.0	μg/L	50	9/14/2023 2:18:00 PM
1,3,5-Trimethylbenzene	12	5.0	μg/L	50	9/14/2023 2:18:00 PM
1,2-Dichloroethane (EDC)	ND	5.0	μg/L	50	9/14/2023 2:18:00 PM
1,2-Dibromoethane (EDB)	ND	5.0	μg/L	50	9/14/2023 2:18:00 PM
Naphthalene	ND	10	μg/L	50	9/14/2023 2:18:00 PM
1-Methylnaphthalene	ND	20	μg/L	50	9/14/2023 2:18:00 PM
2-Methylnaphthalene	ND	20	μg/L	50	9/14/2023 2:18:00 PM
Acetone	ND	50	μg/L	50	9/14/2023 2:18:00 PM
Bromobenzene	ND	5.0	μg/L	50	9/14/2023 2:18:00 PM
Bromodichloromethane	ND	5.0	μg/L	50	9/14/2023 2:18:00 PM
Bromoform	ND	5.0	μg/L	50	9/14/2023 2:18:00 PM
Bromomethane	ND	10	μg/L	50	9/14/2023 2:18:00 PM
2-Butanone	ND	50	μg/L	50	9/14/2023 2:18:00 PM
Carbon disulfide	ND	50	μg/L	50	9/14/2023 2:18:00 PM
Carbon tetrachloride	ND	5.0	μg/L	50	9/14/2023 2:18:00 PM
Chlorobenzene	ND	5.0	μg/L	50	9/14/2023 2:18:00 PM
Chloroethane	ND	10	μg/L	50	9/14/2023 2:18:00 PM
Chloroform	ND	5.0	μg/L	50	9/14/2023 2:18:00 PM
Chloromethane	ND	5.0	μg/L	50	9/14/2023 2:18:00 PM
2-Chlorotoluene	ND	5.0	μg/L	50	9/14/2023 2:18:00 PM
4-Chlorotoluene	ND	5.0	μg/L	50	9/14/2023 2:18:00 PM
cis-1,2-DCE	ND	5.0	μg/L	50	9/14/2023 2:18:00 PM
cis-1,3-Dichloropropene	ND	5.0	μg/L	50	9/14/2023 2:18:00 PM
1,2-Dibromo-3-chloropropane	ND	10	μg/L	50	9/14/2023 2:18:00 PM
Dibromochloromethane	ND	5.0	μg/L	50	9/14/2023 2:18:00 PM
Dibromomethane	ND	10	μg/L	50	9/14/2023 2:18:00 PM
1,2-Dichlorobenzene	ND	5.0	μg/L	50	9/14/2023 2:18:00 PM
1,3-Dichlorobenzene	ND	5.0	μg/L	50	9/14/2023 2:18:00 PM
1,4-Dichlorobenzene	ND	5.0	μg/L	50	9/14/2023 2:18:00 PM
Dichlorodifluoromethane	ND	5.0	μg/L	50	9/14/2023 2:18:00 PM
1,1-Dichloroethane	ND	5.0	μg/L	50	9/14/2023 2:18:00 PM
1,1-Dichloroethene	ND	5.0	μg/L	50	9/14/2023 2:18:00 PM
1,2-Dichloropropane	ND	5.0	μg/L	50	9/14/2023 2:18:00 PM
1,3-Dichloropropane	ND	5.0	μg/L	50	9/14/2023 2:18:00 PM
2,2-Dichloropropane	ND	5.0	μg/L	50	9/14/2023 2:18:00 PM

Refer to the QC Summary report and sample login checklist for flagged QC data and preservation information.

Qualifiers:

- Value exceeds Maximum Contaminant Level.
- D Sample Diluted Due to Matrix
- H Holding times for preparation or analysis exceeded
- ND Not Detected at the Reporting Limit
- PQL Practical Quanitative Limit
- S % Recovery outside of standard limits. If undiluted results may be estimated.
- B Analyte detected in the associated Method Blank
- E Above Quantitation Range/Estimated Value
- J Analyte detected below quantitation limits
- P Sample pH Not In Range
- RL Reporting Limit

Page 1 of 2

# **Analytical Report**Lab Order **2309464**

Date Reported: 9/28/2023

# Hall Environmental Analysis Laboratory, Inc.

CLIENT: HILCORP ENERGY Client Sample ID: Howell Influent

 Project:
 Howell M 1
 Collection Date: 9/8/2023 12:40:00 PM

 Lab ID:
 2309464-001
 Matrix: AIR
 Received Date: 9/9/2023 9:30:00 AM

Analyses	Result	RL Qua	al Units	DF	Date Analyzed
EPA METHOD 8260B: VOLATILES					Analyst: CCM
1,1-Dichloropropene	ND	5.0	μg/L	50	9/14/2023 2:18:00 PM
Hexachlorobutadiene	ND	5.0	μg/L	50	9/14/2023 2:18:00 PM
2-Hexanone	ND	50	μg/L	50	9/14/2023 2:18:00 PM
Isopropylbenzene	ND	5.0	μg/L	50	9/14/2023 2:18:00 PM
4-Isopropyltoluene	ND	5.0	μg/L	50	9/14/2023 2:18:00 PM
4-Methyl-2-pentanone	ND	50	μg/L	50	9/14/2023 2:18:00 PM
Methylene chloride	ND	15	μg/L	50	9/14/2023 2:18:00 PM
n-Butylbenzene	ND	15	μg/L	50	9/14/2023 2:18:00 PM
n-Propylbenzene	ND	5.0	μg/L	50	9/14/2023 2:18:00 PM
sec-Butylbenzene	ND	5.0	μg/L	50	9/14/2023 2:18:00 PM
Styrene	ND	5.0	μg/L	50	9/14/2023 2:18:00 PM
tert-Butylbenzene	ND	5.0	μg/L	50	9/14/2023 2:18:00 PM
1,1,1,2-Tetrachloroethane	ND	5.0	μg/L	50	9/14/2023 2:18:00 PM
1,1,2,2-Tetrachloroethane	ND	5.0	μg/L	50	9/14/2023 2:18:00 PM
Tetrachloroethene (PCE)	ND	5.0	μg/L	50	9/14/2023 2:18:00 PM
trans-1,2-DCE	ND	5.0	μg/L	50	9/14/2023 2:18:00 PM
trans-1,3-Dichloropropene	ND	5.0	μg/L	50	9/14/2023 2:18:00 PM
1,2,3-Trichlorobenzene	ND	5.0	μg/L	50	9/14/2023 2:18:00 PM
1,2,4-Trichlorobenzene	ND	5.0	μg/L	50	9/14/2023 2:18:00 PM
1,1,1-Trichloroethane	ND	5.0	μg/L	50	9/14/2023 2:18:00 PM
1,1,2-Trichloroethane	ND	5.0	μg/L	50	9/14/2023 2:18:00 PM
Trichloroethene (TCE)	ND	5.0	μg/L	50	9/14/2023 2:18:00 PM
Trichlorofluoromethane	ND	5.0	μg/L	50	9/14/2023 2:18:00 PM
1,2,3-Trichloropropane	ND	10	μg/L	50	9/14/2023 2:18:00 PM
Vinyl chloride	ND	5.0	μg/L	50	9/14/2023 2:18:00 PM
Xylenes, Total	290	7.5	μg/L	50	9/14/2023 2:18:00 PM
Surr: Dibromofluoromethane	81.9	70-130	%Rec	50	9/14/2023 2:18:00 PM
Surr: 1,2-Dichloroethane-d4	74.4	70-130	%Rec	50	9/14/2023 2:18:00 PM
Surr: Toluene-d8	119	70-130	%Rec	50	9/14/2023 2:18:00 PM
Surr: 4-Bromofluorobenzene	110	70-130	%Rec	50	9/14/2023 2:18:00 PM
EPA METHOD 8015D: GASOLINE RANGE					Analyst: CCM
Gasoline Range Organics (GRO)	18000	250	μg/L	50	9/14/2023 2:18:00 PM
Surr: BFB	94.0	70-130	%Rec	50	9/14/2023 2:18:00 PM

Refer to the QC Summary report and sample login checklist for flagged QC data and preservation information.

Qualifiers:

- Value exceeds Maximum Contaminant Level.
- D Sample Diluted Due to Matrix
- H Holding times for preparation or analysis exceeded
- ND Not Detected at the Reporting Limit
- PQL Practical Quanitative Limit
- S % Recovery outside of standard limits. If undiluted results may be estimated.
- B Analyte detected in the associated Method Blank
- E Above Quantitation Range/Estimated Value
- J Analyte detected below quantitation limits
- P Sample pH Not In Range
- RL Reporting Limit

Page 2 of 2

### ANALYTICAL SUMMARY REPORT

September 28, 2023

Hall Environmental 4901 Hawkins St NE Ste D Albuquerque, NM 87109-4372

Work Order: B23090882

Quote ID: B15626

Project Name: N

Not Indicated

Energy Laboratories Inc Billings MT received the following 1 sample for Hall Environmental on 9/12/2023 for analysis.

Lab ID	Client Sample ID	Collect Date Receive D	Date Matrix	Test
B23090882-001	2309464-001B, Howell Influent	09/08/23 12:40 09/12/2	23 Air	Air Correction Calculations Appearance and Comments Calculated Properties GPM @ std cond,/1000 cu. ft., moist. Free Natural Gas Analysis Specific Gravity @ 60/60

The analyses presented in this report were performed by Energy Laboratories, Inc., 1120 S 27th St., Billings, MT 59101, unless otherwise noted. Any exceptions or problems with the analyses are noted in the report package. Any issues encountered during sample receipt are documented in the Work Order Receipt Checklist.

The results as reported relate only to the item(s) submitted for testing. This report shall be used or copied only in its entirety. Energy Laboratories, Inc. is not responsible for the consequences arising from the use of a partial report.

If you have any questions regarding these test results, please contact your Project Manager.

Report Approved By:

#### LABORATORY ANALYTICAL REPORT

Prepared by Billings, MT Branch

Client: Hall Environmental
Project: Not Indicated
Lab ID: B23090882-001

Client Sample ID: 2309464-001B, Howell Influent

Report Date: 09/28/23

Collection Date: 09/08/23 12:40

DateReceived: 09/12/23

Matrix: Air

					MCL/		
Analyses	Result	Units	Qualifiers	RL	QCL	Method	Analysis Date / By
GAS CHROMATOGRAPHY ANALYSIS	REPORT						
Oxygen	21.48	Mol %		0.01		GPA 2261-95	09/13/23 11:45 / jrj
Nitrogen	77.52	Mol %		0.01		GPA 2261-95	09/13/23 11:45 / jrj
Carbon Dioxide	0.46	Mol %		0.01		GPA 2261-95	09/13/23 11:45 / jrj
Hydrogen Sulfide	< 0.01	Mol %		0.01		GPA 2261-95	09/13/23 11:45 / jrj
Methane	< 0.01	Mol %		0.01		GPA 2261-95	09/13/23 11:45 / jrj
Ethane	< 0.01	Mol %		0.01		GPA 2261-95	09/13/23 11:45 / jrj
Propane	< 0.01	Mol %		0.01		GPA 2261-95	09/13/23 11:45 / jrj
Isobutane	< 0.01	Mol %		0.01		GPA 2261-95	09/13/23 11:45 / jrj
n-Butane	< 0.01	Mol %		0.01		GPA 2261-95	09/13/23 11:45 / jrj
Isopentane	< 0.01	Mol %		0.01		GPA 2261-95	09/13/23 11:45 / jrj
n-Pentane	< 0.01	Mol %		0.01		GPA 2261-95	09/13/23 11:45 / jrj
Hexanes plus	0.54	Mol %		0.01		GPA 2261-95	09/13/23 11:45 / jrj
Propane	< 0.001	gpm		0.001		GPA 2261-95	09/13/23 11:45 / jrj
Isobutane	< 0.001	gpm		0.001		GPA 2261-95	09/13/23 11:45 / jrj
n-Butane	< 0.001	gpm		0.001		GPA 2261-95	09/13/23 11:45 / jrj
sopentane	< 0.001	gpm		0.001		GPA 2261-95	09/13/23 11:45 / jrj
n-Pentane	< 0.001	gpm		0.001		GPA 2261-95	09/13/23 11:45 / jrj
Hexanes plus	0.228	gpm		0.001		GPA 2261-95	09/13/23 11:45 / jrj
GPM Total	0.228	gpm		0.001		GPA 2261-95	09/13/23 11:45 / jrj
GPM Pentanes plus	0.228	gpm		0.001		GPA 2261-95	09/13/23 11:45 / jrj
CALCULATED PROPERTIES							
Gross BTU per cu ft @ Std Cond. (HHV)	26			1		GPA 2261-95	09/13/23 11:45 / jrj
Net BTU per cu ft @ std cond. (LHV)	24			1		GPA 2261-95	09/13/23 11:45 / jrj
Pseudo-critical Pressure, psia	546			1		GPA 2261-95	09/13/23 11:45 / jrj
Pseudo-critical Temperature, deg R	244			1		GPA 2261-95	09/13/23 11:45 / jrj
Specific Gravity @ 60/60F	1.01			0.001		D3588-81	09/13/23 11:45 / jrj
Air, %	98.12			0.01		GPA 2261-95	09/13/23 11:45 / jrj
- The analysis was not corrected for air.							
COMMENTS							

<sup>-</sup> BTU, GPM, and specific gravity are corrected for deviation from ideal gas behavior.

Report RL - Analyte Reporting Limit

Definitions: QCL - Quality Control Limit

MCL - Maximum Contaminant Level

ND - Not detected at the Reporting Limit (RL)

09/13/23 11:45 / jrj

<sup>-</sup> GPM = gallons of liquid at standard conditions per 1000 cu. ft. of moisture free gas @ standard conditions.

<sup>-</sup> To convert BTU to a water-saturated basis @ standard conditions, multiply by 0.9825.

<sup>-</sup> Standard conditions: 60 F & 14.73 psi on a dry basis.



# **QA/QC Summary Report**

Prepared by Billings, MT Branch

Client: Hall Environmental Work Order: B23090882 Report Date: 09/28/23

Analyte		Count	Result	Units	RL	%REC	Low Limit	High Limit	RPD	RPDLimit	Qual
Method:	GPA 2261-95									Batch:	R408732
Lab ID:	B23090881-001ADUP	12 Sa	mple Duplic	ate		F	Run: GCNG	A-B_230913A		09/13/	23 11:18
Oxygen			21.7	Mol %	0.01				0.1	20	
Nitrogen			78.1	Mol %	0.01				0	20	
Carbon Di	ioxide		0.20	Mol %	0.01				0.0	20	
Hydrogen	Sulfide		< 0.01	Mol %	0.01					20	
Methane			< 0.01	Mol %	0.01					20	
Ethane			< 0.01	Mol %	0.01					20	
Propane			< 0.01	Mol %	0.01					20	
Isobutane			< 0.01	Mol %	0.01					20	
n-Butane			< 0.01	Mol %	0.01					20	
Isopentan	е		< 0.01	Mol %	0.01					20	
n-Pentane	9		< 0.01	Mol %	0.01					20	
Hexanes <sub>I</sub>	plus		<0.01	Mol %	0.01					20	
Lab ID:	LCS091323	11 Lat	ooratory Cor	ntrol Sample		F	Run: GCNG	A-B_230913A		09/13/	23 15:06
Oxygen			0.59	Mol %	0.01	118	70	130			
Nitrogen			5.89	Mol %	0.01	98	70	130			
Carbon D	ioxide		1.00	Mol %	0.01	101	70	130			
Methane			74.4	Mol %	0.01	100	70	130			
Ethane			6.02	Mol %	0.01	100	70	130			
Propane			5.23	Mol %	0.01	106	70	130			
Isobutane			2.00	Mol %	0.01	100	70	130			
n-Butane			2.00	Mol %	0.01	100	70	130			
Isopentan	е		0.99	Mol %	0.01	99	70	130			
n-Pentane	e		1.01	Mol %	0.01	101	70	130			
Hexanes	plus		0.84	Mol %	0.01	105	70	130			

Qualifiers:

RL - Analyte Reporting Limit

ND - Not detected at the Reporting Limit (RL)

Trust our People. Trust our Data. www.energylab.com Billings, MT 406.252.6325 • Casper, WY 307.235.0515 Gillette, WY 307.686.7175 • Helena, MT 406.442.0711

# **Work Order Receipt Checklist**

### Hall Environmental

## B23090882

Login completed by:	Leslie S. Cadreau		Date F	Received: 9/12/2023
Reviewed by:	gmccartney		Rec	eived by: lel
Reviewed Date:	9/16/2023		Carri	er name: FedEx
Shipping container/cooler in	good condition?	Yes ✓	No 🗌	Not Present
Custody seals intact on all sh	nipping container(s)/cooler(s)?	Yes 🗸	No 🗌	Not Present
Custody seals intact on all sa	ample bottles?	Yes	No 🗌	Not Present 🗸
Chain of custody present?		Yes √	No 🗌	
Chain of custody signed whe	n relinquished and received?	Yes √	No 🗌	
Chain of custody agrees with	sample labels?	Yes √	No 🗌	
Samples in proper container/	bottle?	Yes √	No 🗌	
Sample containers intact?		Yes √	No 🗌	
Sufficient sample volume for	indicated test?	Yes √	No 🗌	
All samples received within h (Exclude analyses that are co such as pH, DO, Res Cl, Su	onsidered field parameters	Yes ✓	No 🗌	
Temp Blank received in all sh	nipping container(s)/cooler(s)?	Yes	No 🔽	Not Applicable
Container/Temp Blank tempe	erature:	18.6°C No Ice		
Containers requiring zero heabubble that is <6mm (1/4").	adspace have no headspace or	Yes	No 🗌	No VOA vials submitted
Water - pH acceptable upon	receipt?	Yes [	No 🗌	Not Applicable 🗹

## **Standard Reporting Procedures:**

Lab measurement of analytes considered field parameters that require analysis within 15 minutes of sampling such as pH, Dissolved Oxygen and Residual Chlorine, are qualified as being analyzed outside of recommended holding time.

Solid/soil samples are reported on a wet weight basis (as received) unless specifically indicated. If moisture corrected, data units are typically noted as –dry. For agricultural and mining soil parameters/characteristics, all samples are dried and ground prior to sample analysis.

The reference date for Radon analysis is the sample collection date. The reference date for all other Radiochemical analyses is the analysis date. Radiochemical precision results represent a 2-sigma Total Measurement Uncertainty.

#### **Contact and Corrective Action Comments:**

None

Website: www.hallenvironmental.com

HALL
ENVIRONMENTAL
ANALYSIS
LABORATORY

CHAIN OF CUSTODY RECORD PAGE: 1 OFF 1

Hall Environmental Analysis Laboratory

4901 Hawkins NE

Albuquerque, NA 87109 TEL: 505-345-3975 FAX: 505-345-4107

ANALYTICAL COMMENTS (406) 252-6069 EMAIL. 1 Natural Gas Analysis- 02+C02 (406) 869-6253 # CONTAINER: 9/8/2023 12:40:00 PM ACCOUNT # COLLECTION PHONE MATRIX Air Energy Laboratories BOTTLE TYPE TEDLAR COMPANY CLIENT SAMPLE ID 1120 South 27th Street SUBCONTRATOR Energy Labs -Billings Billings, MT 59107 2309464-001B Howell Influent SAMPLE CITY, STATE, ZIP. ADDRESS: ITEM -

PECIAL INSTRUCTIONS/COMMENTS: Please include the LAB ID and the CLIENT SAMPLE ID on all final reports. Please e-mail results to lab@hallenvironmental.com. Please return all coolers and blue ice. Thank you.	T TRANSMITTAL DESIRED:	Date: Time: Received By: Date: Time: HARDXODY (extra cost) LFAX LEMAIL LONLINE	FOR LAB USE ONLY	Date: Time: Registed By: Lesson Affent to Cool?  Temp of samples C. Affent to Cool?		Comments
E CLIENT SAMPLE I	9/9/2023					
SPECIAL INSTRUCTIONS / COMMENTS: Please include the L.AB ID and the	Relinquished By W	Relinquished By:	2	Relinquished By:	TAT: Standar	



Hall Environmental Analysis Laboratory 4901 Hawkins NE

Albuquerque, NM 87109

TEL: 505-345-3975 FAX: 505-345-4107

# Sample Log-In Check List

Released to Imaging: 7/3/2024 7:35:04 AM

	Website: www	v.hallenvironmental	.com		
Client Name: HILCORP ENERGY	Work Order Num	ber: 2309464		RcptNo: 1	
Received By: Cheyenne Cason	9/9/2023 9:30:00 A	.M	Chenl		
Completed By: Cheyenne Cason	9/9/2023 10:27:39		Chul		
Reviewed By: 749/1/23	0/0/2020 10:2/100	• •••	(miles		
Chain of Custody			(-7		
1. Is Chain of Custody complete?		Yes 🗹	No 🗌	Not Present	
2. How was the sample delivered?		Courier			
Log In  3. Was an attempt made to cool the samples	?	Yes 🗌	No 🗌	NA 🗹	
Were all samples received at a temperature.	e of >0° C to 6.0°C	Yes 🗌	No 🗌	na 🗹	
5. Sample(s) in proper container(s)?		Yes 🗸	No 🗌		
6. Sufficient sample volume for indicated test	(s)?	Yes 🗹	No 🗌		
7. Are samples (except VOA and ONG) proper	erly preserved?	Yes 🗹	No 🗌		
8. Was preservative added to bottles?		Yes 🗌	No 🗹	NA 🗌	
9. Received at least 1 vial with headspace <1	/4" for AQ VOA?	Yes 🗌	No 🗆	na 🗹	
10. Were any sample containers received brol	ken?	Yes	No 🗹	# of preserved bottles checked	
11. Does paperwork match bottle labels? (Note discrepancies on chain of custody)		Yes 🗹	No 🗆	for pH:	inless noted)
12. Are matrices correctly identified on Chain of	of Custody?	Yes 🗹	No 🗌	Adjusted?	
13. Is it clear what analyses were requested?		Yes 🗹	No 📙	Charles I IM	_ 9/9/·
14. Were all holding times able to be met? (If no, notify customer for authorization.)		Yes 🗹	No 🗌	Checked by MY	
Special Handling (if applicable)					
15. Was client notified of all discrepancies wit	h this order?	Yes 🗌	No 🗆	NA 🗹	
Person Notified:	Date	e: [			
By Whom:	Via:	eMail	Phone 🗌 Fax	☐ In Person	
Regarding: Client Instructions:					
16. Additional remarks:					
17. Cooler Information					
Cooler No Temp °C Condition	Seal Intact   Seal No	Seal Date	Signed By		
1 N/A Good N	res NA				

parties.
~
1
~~
0
( A
0
1
_
9
0
r
- 2
~
0
- 1
9
Ci
9
-
$\mathcal{L}\mathcal{A}$
<-
~
9
_ '
-
1
0
$\sim$
-
_
7 3
( )
$\sim$
_
-
~
~
-
0
4
-
· Provi
· Provi
ei
ei
cei
ei
ecei
ecei
cei
ecei
ecei
ecei
ecei

Chain	Chain-of-Custody Record	i urn-Around i ime:				Ì	HALL		Z	S	ENVIRONMENT	Z	AL	
Client: Hilcorp	010	尽 Standard □ Rush				A	AL	YS	S	AB	ANALYSIS LABORATOR	ATC	N.	
		Project Name:			The same	>	www.hallenvironmental.com	lenviro	nmer	tal.co	Ε			
Mailing Address:		Howell M #7		4	4901 Hawkins NE	awkins	N.	Albu	herd	Je, NI	Albuquerque, NM 87109			
		Project #:		_	Tel. 505-345-3975	5-345	3975	Fa	x 505	Fax 505-345-4107	4107	and district		
Phone #:							٩	Analysis Request	s Rec	quest				
email or Fax#: 🤉	email or Fax#: พาเก็เผ <sub>ง</sub> ก & hilGorp. com	Project Manager:						†OS	1800	(jue				
QA/QC Package:	, -	Stillet High DErsolan	2			- SY41	CIAII	S '⁵C		esq\	e,	1		
以 Standard	☐ Level 4 (Full Validation)						100	)d '		//jue	のフ			
Accreditation:	☐ Az Compliance	Sampler: E. Carroll					170	- 201	(		CO			
□ NELAC	□ Other	125	Logi					1 'E	AC	100				
☐ EDD (Type)_		# of Coolers: ( MA-	0								50			
		Cooler Temp(Including CF): 2 6-63-	(O.) -9-7								G			
		Container Preservative HE	4 63 AL No.	H:80	91 P	M) 8	d eH 3 AЯ:	E' E	s) 02 n) 09	al C	<b>ወ</b> ቅ ረ			
Date Time	Matrix Sample Name	Type and # Type	460								1		$\dashv$	
04:61 8-6	Air Howell influent			X				^	×	1	X			
			7.			2.1								
							1.							
							- 5	11						
												í		
										-				
							-				- 1			
												1		
		×												
								a liveril			1			
			16.			= 4	1					123		
Date: Time:	Relinquished by:	Received by: Via: Date	Time	Remarks					Į.					
	200	100	3		Ü	(; O	CC: & burns @ ensolum.com	500	05/2	C.M.	20m			
Date: Time:	Relinquished by:	y: Via:				$\widetilde{\mathfrak{O}}$	ecorrolle ensolum, com	1180	m501	6 78	COM			
100000	2 20	contracted to other econodited laboratories. This service	ves as notice of this	noesibility	Any St	h-contra	ted data	will be c	early not	ated on	Any sub-contracted data will be clearly notated on the analytical report	sal report		7

Released to Imaging 73/2024 7:35:04 AM



Hall Environmental Analysis Laboratory 4901 Hawkins NE Albuquerque, NM 87109 TEL: 505-345-3975 FAX: 505-345-4107 Website: www.hallenvironmental.com

October 03, 2023

Kate Kaufman HILCORP ENERGY PO Box 4700 Farmington, NM 87499

TEL: (505) 564-0733

FAX:

RE: Howell M 1 OrderNo.: 2309D09

#### Dear Kate Kaufman:

Hall Environmental Analysis Laboratory received 1 sample(s) on 9/23/2023 for the analyses presented in the following report.

These were analyzed according to EPA procedures or equivalent. To access our accredited tests please go to www.hallenvironmental.com or the state specific web sites. In order to properly interpret your results, it is imperative that you review this report in its entirety. See the sample checklist and/or the Chain of Custody for information regarding the sample receipt temperature and preservation. Data qualifiers or a narrative will be provided if the sample analysis or analytical quality control parameters require a flag. When necessary, data qualifiers are provided on both the sample analysis report and the QC summary report, both sections should be reviewed. All samples are reported, as received, unless otherwise indicated. Lab measurement of analytes considered field parameters that require analysis within 15 minutes of sampling such as pH and residual chlorine are qualified as being analyzed outside of the recommended holding time.

Please don't hesitate to contact HEAL for any additional information or clarifications.

ADHS Cert #AZ0682 -- NMED-DWB Cert #NM9425 -- NMED-Micro Cert #NM0901

Sincerely,

Andy Freeman

Laboratory Manager

Indes

4901 Hawkins NE

Albuquerque, NM 87109

# **Analytical Report**Lab Order **2309D09**

Date Reported: 10/3/2023

# Hall Environmental Analysis Laboratory, Inc.

CLIENT: HILCORP ENERGY

Project: Howell M 1

Collection Date: 9/21/2023 11:55:00 AM

Lab ID: 2309D09-001

Matrix: AIR

Received Date: 9/23/2023 7:00:00 AM

Analyses	Result	RL Qua	al Units	DF	Date Analyzed
EPA METHOD 8260B: VOLATILES					Analyst: CCM
Benzene	25	5.0	μg/L	50	9/25/2023 3:13:00 PM
Toluene	240	5.0	μg/L	50	9/25/2023 3:13:00 PM
Ethylbenzene	22	5.0	μg/L	50	9/25/2023 3:13:00 PM
Methyl tert-butyl ether (MTBE)	ND	5.0	μg/L	50	9/25/2023 3:13:00 PM
1,2,4-Trimethylbenzene	8.2	5.0	μg/L	50	9/25/2023 3:13:00 PM
1,3,5-Trimethylbenzene	9.4	5.0	μg/L	50	9/25/2023 3:13:00 PM
1,2-Dichloroethane (EDC)	ND	5.0	μg/L	50	9/25/2023 3:13:00 PM
1,2-Dibromoethane (EDB)	ND	5.0	μg/L	50	9/25/2023 3:13:00 PM
Naphthalene	ND	10	μg/L	50	9/25/2023 3:13:00 PM
1-Methylnaphthalene	ND	20	μg/L	50	9/25/2023 3:13:00 PM
2-Methylnaphthalene	ND	20	μg/L	50	9/25/2023 3:13:00 PM
Acetone	ND	50	μg/L	50	9/25/2023 3:13:00 PM
Bromobenzene	ND	5.0	μg/L	50	9/25/2023 3:13:00 PM
Bromodichloromethane	ND	5.0	μg/L	50	9/25/2023 3:13:00 PM
Bromoform	ND	5.0	μg/L	50	9/25/2023 3:13:00 PM
Bromomethane	ND	10	μg/L	50	9/25/2023 3:13:00 PM
2-Butanone	ND	50	μg/L	50	9/25/2023 3:13:00 PM
Carbon disulfide	ND	50	μg/L	50	9/25/2023 3:13:00 PM
Carbon tetrachloride	ND	5.0	μg/L	50	9/25/2023 3:13:00 PM
Chlorobenzene	ND	5.0	μg/L	50	9/25/2023 3:13:00 PM
Chloroethane	ND	10	μg/L	50	9/25/2023 3:13:00 PM
Chloroform	ND	5.0	μg/L	50	9/25/2023 3:13:00 PM
Chloromethane	ND	5.0	μg/L	50	9/25/2023 3:13:00 PM
2-Chlorotoluene	ND	5.0	μg/L	50	9/25/2023 3:13:00 PM
4-Chlorotoluene	ND	5.0	μg/L	50	9/25/2023 3:13:00 PM
cis-1,2-DCE	ND	5.0	μg/L	50	9/25/2023 3:13:00 PM
cis-1,3-Dichloropropene	ND	5.0	μg/L	50	9/25/2023 3:13:00 PM
1,2-Dibromo-3-chloropropane	ND	10	μg/L	50	9/25/2023 3:13:00 PM
Dibromochloromethane	ND	5.0	μg/L	50	9/25/2023 3:13:00 PM
Dibromomethane	ND	10	μg/L	50	9/25/2023 3:13:00 PM
1,2-Dichlorobenzene	ND	5.0	μg/L	50	9/25/2023 3:13:00 PM
1,3-Dichlorobenzene	ND	5.0	μg/L	50	9/25/2023 3:13:00 PM
1,4-Dichlorobenzene	ND	5.0	μg/L	50	9/25/2023 3:13:00 PM
Dichlorodifluoromethane	ND	5.0	μg/L	50	9/25/2023 3:13:00 PM
1,1-Dichloroethane	ND	5.0	μg/L	50	9/25/2023 3:13:00 PM
1,1-Dichloroethene	ND	5.0	μg/L	50	9/25/2023 3:13:00 PM
1,2-Dichloropropane	ND	5.0	μg/L	50	9/25/2023 3:13:00 PM
1,3-Dichloropropane	ND	5.0	μg/L	50	9/25/2023 3:13:00 PM
2,2-Dichloropropane	ND	5.0	μg/L	50	9/25/2023 3:13:00 PM

Refer to the QC Summary report and sample login checklist for flagged QC data and preservation information.

#### Qualifiers:

- \* Value exceeds Maximum Contaminant Level.
- D Sample Diluted Due to Matrix
- H Holding times for preparation or analysis exceeded
- ND Not Detected at the Reporting Limit
- PQL Practical Quanitative Limit
- S % Recovery outside of standard limits. If undiluted results may be estimated.
- B Analyte detected in the associated Method Blank
- E Above Quantitation Range/Estimated Value
- J Analyte detected below quantitation limits
- P Sample pH Not In Range
- RL Reporting Limit

Page 1 of 2

# **Analytical Report**Lab Order **2309D09**

Date Reported: 10/3/2023

## Hall Environmental Analysis Laboratory, Inc.

CLIENT:HILCORP ENERGYClient Sample ID: Howell M#1 InfluentProject:Howell M 1Collection Date: 9/21/2023 11:55:00 AMLab ID:2309D09-001Matrix: AIRReceived Date: 9/23/2023 7:00:00 AM

Analyses	Result	RL Qu	al Units	DF	Date Analyzed
EPA METHOD 8260B: VOLATILES					Analyst: CCM
1,1-Dichloropropene	ND	5.0	μg/L	50	9/25/2023 3:13:00 PM
Hexachlorobutadiene	ND	5.0	μg/L	50	9/25/2023 3:13:00 PM
2-Hexanone	ND	50	μg/L	50	9/25/2023 3:13:00 PM
Isopropylbenzene	ND	5.0	μg/L	50	9/25/2023 3:13:00 PM
4-Isopropyltoluene	ND	5.0	μg/L	50	9/25/2023 3:13:00 PM
4-Methyl-2-pentanone	ND	50	μg/L	50	9/25/2023 3:13:00 PM
Methylene chloride	ND	15	μg/L	50	9/25/2023 3:13:00 PM
n-Butylbenzene	ND	15	μg/L	50	9/25/2023 3:13:00 PM
n-Propylbenzene	ND	5.0	μg/L	50	9/25/2023 3:13:00 PM
sec-Butylbenzene	ND	5.0	μg/L	50	9/25/2023 3:13:00 PM
Styrene	ND	5.0	μg/L	50	9/25/2023 3:13:00 PM
tert-Butylbenzene	ND	5.0	μg/L	50	9/25/2023 3:13:00 PM
1,1,1,2-Tetrachloroethane	ND	5.0	μg/L	50	9/25/2023 3:13:00 PM
1,1,2,2-Tetrachloroethane	ND	5.0	μg/L	50	9/25/2023 3:13:00 PM
Tetrachloroethene (PCE)	ND	5.0	μg/L	50	9/25/2023 3:13:00 PM
trans-1,2-DCE	ND	5.0	μg/L	50	9/25/2023 3:13:00 PM
trans-1,3-Dichloropropene	ND	5.0	μg/L	50	9/25/2023 3:13:00 PM
1,2,3-Trichlorobenzene	ND	5.0	μg/L	50	9/25/2023 3:13:00 PM
1,2,4-Trichlorobenzene	ND	5.0	μg/L	50	9/25/2023 3:13:00 PM
1,1,1-Trichloroethane	ND	5.0	μg/L	50	9/25/2023 3:13:00 PM
1,1,2-Trichloroethane	ND	5.0	μg/L	50	9/25/2023 3:13:00 PM
Trichloroethene (TCE)	ND	5.0	μg/L	50	9/25/2023 3:13:00 PM
Trichlorofluoromethane	ND	5.0	μg/L	50	9/25/2023 3:13:00 PM
1,2,3-Trichloropropane	ND	10	μg/L	50	9/25/2023 3:13:00 PM
Vinyl chloride	ND	5.0	μg/L	50	9/25/2023 3:13:00 PM
Xylenes, Total	260	7.5	μg/L	50	9/25/2023 3:13:00 PM
Surr: Dibromofluoromethane	86.3	70-130	%Rec	50	9/25/2023 3:13:00 PM
Surr: 1,2-Dichloroethane-d4	80.5	70-130	%Rec	50	9/25/2023 3:13:00 PM
Surr: Toluene-d8	118	70-130	%Rec	50	9/25/2023 3:13:00 PM
Surr: 4-Bromofluorobenzene	110	70-130	%Rec	50	9/25/2023 3:13:00 PM
EPA METHOD 8015D: GASOLINE RANGE					Analyst: CCM
Gasoline Range Organics (GRO)	18000	250	μg/L	50	9/25/2023 3:13:00 PM
Surr: BFB	93.8	70-130	%Rec	50	9/25/2023 3:13:00 PM

Refer to the QC Summary report and sample login checklist for flagged QC data and preservation information.

Qualifiers:

- Value exceeds Maximum Contaminant Level.
- D Sample Diluted Due to Matrix
- H Holding times for preparation or analysis exceeded
- ND Not Detected at the Reporting Limit
- PQL Practical Quanitative Limit
- S % Recovery outside of standard limits. If undiluted results may be estimated.
- B Analyte detected in the associated Method Blank
- E Above Quantitation Range/Estimated Value
- J Analyte detected below quantitation limits
- P Sample pH Not In Range
- RL Reporting Limit

Page 2 of 2

### ANALYTICAL SUMMARY REPORT

October 02, 2023

Hall Environmental 4901 Hawkins St NE Ste D Albuquerque, NM 87109-4372

Work Order:

B23092176

Quote ID: B15626

Project Name: Not Indicated

Energy Laboratories Inc Billings MT received the following 1 sample for Hall Environmental on 9/26/2023 for analysis.

Lab ID	Client Sample ID	Collect Date Rec	eive Date	Matrix	Test
B23092176-001	2309D09-001B, Howell M#1 Influent	09/21/23 11:55 0	9/26/23	Air	Air Correction Calculations Appearance and Comments Calculated Properties GPM @ std cond,/1000 cu. ft., moist. Free Natural Gas Analysis Specific Gravity @ 60/60

The analyses presented in this report were performed by Energy Laboratories, Inc., 1120 S 27th St., Billings, MT 59101, unless otherwise noted. Any exceptions or problems with the analyses are noted in the report package. Any issues encountered during sample receipt are documented in the Work Order Receipt Checklist.

The results as reported relate only to the item(s) submitted for testing. This report shall be used or copied only in its entirety. Energy Laboratories, Inc. is not responsible for the consequences arising from the use of a partial report.

If you have any questions regarding these test results, please contact your Project Manager.

Report Approved By:

Matrix: Air

Client Sample ID: 2309D09-001B, Howell M#1 Influent

#### LABORATORY ANALYTICAL REPORT

Prepared by Billings, MT Branch

 Client:
 Hall Environmental
 Report Date: 10/02/23

 Project:
 Not Indicated
 Collection Date: 09/21/23 11:55

 Lab ID:
 B23092176-001
 DateReceived: 09/26/23

MCL/ RL QCL Method Analysis Date / By **Analyses** Result Units Qualifiers GAS CHROMATOGRAPHY ANALYSIS REPORT Oxygen 21.48 Mol % 0.01 GPA 2261-95 09/27/23 10:52 / jrj 77.60 Mol % Nitrogen 0.01 GPA 2261-95 09/27/23 10:52 / jrj Carbon Dioxide 0.48 Mol % 0.01 GPA 2261-95 09/27/23 10:52 / jrj Hydrogen Sulfide <0.01 Mol % 0.01GPA 2261-95 09/27/23 10:52 / jrj Methane 0.01 Mol % 0.01 GPA 2261-95 09/27/23 10:52 / jrj Ethane <0.01 Mol % 0.01 GPA 2261-95 09/27/23 10:52 / jrj <0.01 Mol % Propane 0.01GPA 2261-95 09/27/23 10:52 / jrj <0.01 Mol % GPA 2261-95 09/27/23 10:52 / jrj Isobutane 0.01 n-Butane <0.01 Mol % 0.01 GPA 2261-95 09/27/23 10:52 / jrj Isopentane <0.01 Mol % 0.01 GPA 2261-95 09/27/23 10:52 / jrj 0.01 n-Pentane <0.01 Mol % GPA 2261-95 09/27/23 10:52 / jrj Hexanes plus 0.43 Mol % 0.01 GPA 2261-95 09/27/23 10:52 / jrj < 0.001 gpm 0.001 GPA 2261-95 Propane 09/27/23 10:52 / jrj < 0.001 0.001 GPA 2261-95 09/27/23 10:52 / jrj Isobutane gpm n-Butane < 0.001 gpm 0.001 GPA 2261-95 09/27/23 10:52 / jrj Isopentane < 0.001 gpm 0.001 GPA 2261-95 09/27/23 10:52 / jrj n-Pentane < 0.001 gpm 0.001 GPA 2261-95 09/27/23 10:52 / jrj 0.001 Hexanes plus 0.181 gpm GPA 2261-95 09/27/23 10:52 / jrj **GPM Total** 0.181 gpm 0.001 GPA 2261-95 09/27/23 10:52 / jrj **GPM Pentanes plus** 0.181 gpm 0.001 GPA 2261-95 09/27/23 10:52 / jrj **CALCULATED PROPERTIES** Gross BTU per cu ft @ Std Cond. (HHV) 21 1 GPA 2261-95 09/27/23 10:52 / jrj Net BTU per cu ft @ std cond. (LHV) 19 1 GPA 2261-95 09/27/23 10:52 / jrj Pseudo-critical Pressure, psia 546 1 GPA 2261-95 09/27/23 10:52 / jrj Pseudo-critical Temperature, deg R 243 1 GPA 2261-95 09/27/23 10:52 / jrj 0.001 D3588-81 Specific Gravity @ 60/60F 1.01 09/27/23 10:52 / jrj Air, % 98.15 0.01 GPA 2261-95 09/27/23 10:52 / jrj - The analysis was not corrected for air.

- BTU, GPM, and specific gravity are corrected for deviation from ideal gas behavior.

- GPM = gallons of liquid at standard conditions per 1000 cu. ft. of moisture free gas @ standard conditions.

- To convert BTU to a water-saturated basis @ standard conditions, multiply by 0.9825.

- Standard conditions: 60 F & 14.73 psi on a dry basis.

**COMMENTS** 

Report RL - Analyte Reporting Limit MCL - Maximum Contaminant Level

**Definitions:** QCL - Quality Control Limit ND - Not detected at the Reporting Limit (RL)

09/27/23 10:52 / jrj



# **QA/QC Summary Report**

Prepared by Billings, MT Branch

Client: Hall Environmental Work Order: B23092176 Report Date: 10/02/23

Analyte		Count	Result	Units	RL	%REC I	Low Limit	High Limit	RPD	RPDLimit	Qual
Method:	GPA 2261-95									Batch:	R409565
Lab ID:	B23092155-001ADUP	12 Sai	mple Duplic	ate		ı	Run: GCNG	A-B_230927A		09/27/	23 09:43
Oxygen			21.9	Mol %	0.01				0	20	
Nitrogen			78.1	Mol %	0.01				0	20	
Carbon Di	oxide		0.05	Mol %	0.01				0.0	20	
Hydrogen	Sulfide		< 0.01	Mol %	0.01					20	
Methane			< 0.01	Mol %	0.01					20	
Ethane			< 0.01	Mol %	0.01					20	
Propane			< 0.01	Mol %	0.01					20	
Isobutane			< 0.01	Mol %	0.01					20	
n-Butane			< 0.01	Mol %	0.01					20	
Isopentan	е		< 0.01	Mol %	0.01					20	
n-Pentane	)		< 0.01	Mol %	0.01					20	
Hexanes p	olus		<0.01	Mol %	0.01					20	
Lab ID:	LCS092723	11 Lat	ooratory Co	ntrol Sample		ı	Run: GCNG	A-B_230927A		09/27/	23 15:27
Oxygen			0.62	Mol %	0.01	124	70	130			
Nitrogen			6.02	Mol %	0.01	100	70	130			
Carbon Di	oxide		1.00	Mol %	0.01	101	70	130			
Methane			74.3	Mol %	0.01	99	70	130			
Ethane			6.04	Mol %	0.01	101	70	130			
Propane			5.35	Mol %	0.01	108	70	130			
Isobutane			1.98	Mol %	0.01	99	70	130			
n-Butane			1.98	Mol %	0.01	99	70	130			
Isopentan	е		1.02	Mol %	0.01	102	70	130			
n-Pentane	;		1.00	Mol %	0.01	100	70	130			
Hexanes p	olus		0.73	Mol %	0.01	91	70	130			

Qualifiers:

RL - Analyte Reporting Limit

ND - Not detected at the Reporting Limit (RL)

Trust our People. Trust our Data. www.energylab.com Billings, MT 406.252.6325 • Casper, WY 307.235.0515 Gillette, WY 307.686.7175 • Helena, MT 406.442.0711

# **Work Order Receipt Checklist**

## Hall Environmental

Login completed by: Addison A. Gilbert

## B23092176

Date Received: 9/26/2023

3 1 1 1 1 1 1 1 1 1 1 1 1 1 1 1 1 1 1 1				
Reviewed by:	gmccartney		Re	ceived by: dnh
Reviewed Date:	9/27/2023		Car	rier name: FedEx
Shipping container/cooler in	good condition?	Yes ✓	No 🗌	Not Present
Custody seals intact on all sl	hipping container(s)/cooler(s)?	Yes	No 🗌	Not Present ✓
Custody seals intact on all sa	ample bottles?	Yes	No 🗌	Not Present 🗸
Chain of custody present?		Yes √	No 🗌	
Chain of custody signed whe	en relinquished and received?	Yes √	No 🗌	
Chain of custody agrees with	n sample labels?	Yes 🗸	No 🗌	
Samples in proper container	/bottle?	Yes 🗸	No 🗌	
Sample containers intact?		Yes 🗸	No 🗌	
Sufficient sample volume for	indicated test?	Yes ✓	No 🗌	
All samples received within h (Exclude analyses that are c such as pH, DO, Res CI, Su	onsidered field parameters	Yes 🔽	No 🗌	
Temp Blank received in all s	hipping container(s)/cooler(s)?	Yes	No 🗹	Not Applicable
Container/Temp Blank tempe	erature:	17.4°C No Ice		
Containers requiring zero he bubble that is <6mm (1/4").	adspace have no headspace or	Yes	No 🗌	No VOA vials submitted
Water - pH acceptable upon	receipt?	Yes	No 🗌	Not Applicable ✓

## **Standard Reporting Procedures:**

Lab measurement of analytes considered field parameters that require analysis within 15 minutes of sampling such as pH, Dissolved Oxygen and Residual Chlorine, are qualified as being analyzed outside of recommended holding time.

Solid/soil samples are reported on a wet weight basis (as received) unless specifically indicated. If moisture corrected, data units are typically noted as –dry. For agricultural and mining soil parameters/characteristics, all samples are dried and ground prior to sample analysis.

The reference date for Radon analysis is the sample collection date. The reference date for all other Radiochemical analyses is the analysis date. Radiochemical precision results represent a 2-sigma Total Measurement Uncertainty.

#### **Contact and Corrective Action Comments:**

None

HALL ENVIRONMENTAL ANALYSIS LABORATORY

CHAIN OF CUSTODY RECORD PAGE: 1 OF: 1

Hall Environmental Analysis Laboratory.

4901 Hawkins NE
Albuquerque, NM 87109
TEL; 505-345-39-5
FAX: 505-345-4107
Website: www.hallenvironmental.com

SUBCC	DNIRATOR Energ	SUB CONTRATOR. Energy Labs -Billings COMPANY.	Energy Laboratories	ies	PHONE	(406) 869-6253 FAN	(406) 252-6069
ADDRESS		1120 South 27th Street			ACCOUNT #:	EMAILS	
CITY, S	CHTY, STATE, ZIP. Billings, MT 59107	zs, MT 59107					
						#CON	
ITEM	SAMPLE	CLIENT SAMPLE ID	BOTILE	MATRIX	COLLECTION DATE	ANALYTICAI	ANALYTICAL COMMENTS
1	2309D09-001B	1   2309D09-001B   Howell M#1 Influent	TEDLAR	Air	9/21/2023 11:55:00 AM	9/21/2023 11:55:00 AM   1 Natural Gas analysis *5 Day TAT*	
		1 1 1 1 1 1 1 1 1 1 1 1 1 1 1 1 1 1 1	C off	II sa		823092176 NO 1656923	46 26 Sep 23

Please include the LAB ID and the CLIENT SAMPLE ID on all final reports. Please e-mail results to lab@hallenvironmental.com. Please return all coolers and blue ice. Thank you. SPECIAL INSTRUCTIONS / COMMENTS:

	HARDCOPY (extra cost) FAX EMAIE ONLINE	V TWO BOTT BE TO BE		sauthus vi authore	Comments	
Тіте:	Time:		Time	aded [	- 4	
Date:	Date:		Calledon Carre			
Received By:	Received By:		Red bolly Jung	New		
9/25/2023 Time. 9:24 AM	Time		Time	RUSH		
Date: 9/25/2023	Date:		Date:	Standard		
m				TAT: Stanc		
Relinquished By.	Relinquished By.		Relinquished By:	E		



Hall Environmental Analysis Laboratory 4901 Hawkins NE Albuquerque, NM 87109 TEL: 505-345-3975 FAX: 505-345-4107

# Sample Log-In Check List

Released to Imaging: 7/3/2024 7:35:04 AM

	Website: www.hai	lenvironmenta	d.com	
Client Name: HILCORP ENERGY	Work Order Number:	2309D09		RcptNo: 1
Received By: Juan Rojas	9/23/2023 7:00:00 AM		Marky)	
Completed By: Cheyenne Cason	9/25/2023 9:19:52 AM		Jan Eng	
Reviewed By: SCM 7/35/75	3		Carro	
Chain of Custody				
1. Is Chain of Custody complete?		Yes 🗹	No 🗌	Not Present 🗔
2. How was the sample delivered?		Client		
<b>Log In</b> 3. Was an attempt made to cool the sample	es?	Yes 🗌	No 🗌	na 🗹
4. Were all samples received at a temperate	ure of >0° C to 6.0°C	Yes 🗌	No 🗌	NA 🗹
5. Sample(s) in proper container(s)?		Yes 🗹	No 🗌	
6. Sufficient sample volume for indicated te	st(s)?	Yes 🗸	No 🗌	
7. Are samples (except VOA and ONG) pro	perly preserved?	Yes 🗸	No 🗌	
8. Was preservative added to bottles?		Yes 🗌	No 🗹	NA L
9. Received at least 1 vial with headspace <	:1/4" for AQ VOA?	Yes 🗌	No 🗌	NA 🗹
0. Were any sample containers received br	oken?	Yes U	No 🗹	# of preserved bottles checked
11. Does paperwork match bottle labels?		Yes 🗸	No 🗆	for pH: (<2 or >12 unless no
(Note discrepancies on chain of custody)  2. Are matrices correctly identified on Chain		Yes 🗹	No 🗌	Adjusted?
3. Is it clear what analyses were requested?		Yes 🗹	No 🗆	
4. Were all holding times able to be met?  (If no, notify customer for authorization.)		Yes 🗹	No 🗆	Checked by: 7h 4 25
Special Handling (if applicable)				
15. Was client notified of all discrepancies w	vith this order?	Yes 🗌	No 🗌	NA 🗹
Person Notified:	Date:	and the second second	and the second	
By Whom:	Via: [	eMail	Phone 🗌 Fax	In Person
Regarding:	The second secon			
Client Instructions:				
16. Additional remarks:				
17. Cooler Information				
Cooler No Temp °C Condition	Seal Intact Seal No	Seal Date	Signed By	

-
$\nabla$
~~
0
a
~
, 4
٠.
9
C
1.1
0
- 1
-
c s
Oi
7.4
0
_
$\mathcal{L}_{\mathbf{J}}$
1
00
123
-
$\sim$
0
-
-
٠.
- 7
$\sim$
_
$\overline{}$
$\sim$
_
-
Ž
~
~
ē
-
· Imai
0
~
$\circ$
Ph. 1
0
Re

Chain-of-Custody Record	I urn-Around Imae:	HALL ENVIRONMENTAL
Client: Hilcorp-Kate Kautmann	⊠ Standard ☐ Rush	
kkautmann@hilcorp.com		www.hallenvironmental.com
Mailing Address:	Howell Mt #1	4901 Hawkins NE - Albuquerque, NM 87109
	Project #:	Tel. 505-345-3975 Fax 505-345-4107
Phone #:	C	Analysis Request
email or Fax#:	Project Manager: Stury Hydo	†OS
DA/QC Package:		S(802)
		1 282 I
Accreditation: AZ Compilance	On Ice: TYS THO	08/26 504. 8 10 (8 8 10 (8 1) 15 115 115 115 115 115 115 115 115 115
be)		oide bod 310 NO ')
	Cooler Temp(including cF): V/P (°C)	osticesticesticesticesticesticesticestice
	Preservative	PH:80 PH:80 PH:8 F CRA I, F, I
Date Time Matrix Sample Name	Type and # Type 73000	88 80 81 81 81 81
13/33 1155 air Havell NAU Influent	2xted of	\rangle \rangl
Person		
CM2 4 15/65		
	and a second	
Dațe: Time: Relinquished by:	Time	Remarks:
1505 July	Arounder a 23/17 7600	Sporas
Date: Time: Relinquished by:	Date Time	Co dhenchanh @ onsolom. com
		2 myars
	ide to the second of the secon	is assertibility. Any sub-contracted data will be clearly notated on the analytical report.

If pecessery, samples submitted to Hall Environmental may be subcontracted to other accredited laboratories. This serves as notice of this possibility. Any sub-Released to Imaging: 7/3/2024 7:35:04 AM



APPENDIX D

NMOCD Correspondence

From: <u>Velez, Nelson, EMNRD</u>

To: Stuart Hyde

Cc: <u>Kate Kaufman</u>; <u>Matt Henderson</u>; <u>Devin Hencmann</u>

Subject: Re: [EXTERNAL] Hare 14M and Howell M#1 Quarterly Reports

**Date:** Wednesday, July 5, 2023 7:51:15 AM

Attachments: image001.png image002.png

image003.png image004.png Outlook-gf0i1snp.png

## [ \*\*EXTERNAL EMAIL\*\*]

Good morning Stuart,

Thanks for the correspondence. Hilcorp can submit the first quarterly report summarizing both Q2 and Q3 activities (due October 15, 2023).

Hilcorp must submit quarterly reports similar to the current active SVE sites, no later than the 15<sup>th</sup> in April (1Q), July (2Q), October (3Q), and January (4Q).

Please keep a copy of this communication for inclusion within the appropriate report submittal. Thanks again.

Regards,

Nelson Velez • Environmental Specialist - Adv Environmental Bureau | EMNRD - Oil Conservation Division 1000 Rio Brazos Road | Aztec, NM 87410 (505) 469-6146 | nelson.velez@emnrd.nm.gov http://www.emnrd.state.nm.us/OCD/



From: Stuart Hyde <shyde@ensolum.com>

**Sent:** Monday, July 3, 2023 12:05 PM

To: Velez, Nelson, EMNRD < Nelson. Velez@emnrd.nm.gov>

**Cc:** Kate Kaufman < kkaufman@hilcorp.com>; Matt Henderson < mhenderson@hilcorp.com>; Devin

Hencmann < dhencmann@ensolum.com>

Subject: [EXTERNAL] Hare 14M and Howell M#1 Quarterly Reports

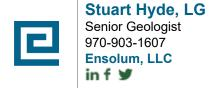
CAUTION: This email originated outside of our organization. Exercise caution prior to clicking on links or opening attachments.

Nelson,

Two things I wanted to clarify regarding the quarterly reports for the Hare 14M and Howell M#1 sites.

- 1. Both systems were started at the beginning of June and we only have a few data points for the second quarter 2023. Can we submit the first quarterly report summarizing both Q2 and Q3 activities? Or should we prepare a Q2 2023 report for the June data?
- 2. I did not see due dates associated with the quarterly reports in the conditions of approval. When are the quarterly reports due after the end of the subject quarter?

Thanks and happy 4<sup>th</sup>!



District I
1625 N. French Dr., Hobbs, NM 88240
Phone: (575) 393-6161 Fax: (575) 393-0720 District II

811 S. First St., Artesia, NM 88210 Phone:(575) 748-1283 Fax:(575) 748-9720 District III

1000 Rio Brazos Rd., Aztec, NM 87410 Phone:(505) 334-6178 Fax:(505) 334-6170

1220 S. St Francis Dr., Santa Fe, NM 87505 Phone:(505) 476-3470 Fax:(505) 476-3462

**State of New Mexico Energy, Minerals and Natural Resources Oil Conservation Division** 1220 S. St Francis Dr. **Santa Fe, NM 87505** 

CONDITIONS

Action 275359

#### **CONDITIONS**

Operator:	OGRID:
HILCORP ENERGY COMPANY	372171
1111 Travis Street	Action Number:
Houston, TX 77002	275359
	Action Type:
	[UF-GWA] Ground Water Abatement (GROUND WATER ABATEMENT)

#### CONDITIONS

Created	Condition	Condition
Ву		Date
nvelez	Accepted for the record. Please see App ID 333281 for most updated status.	7/3/2024