BW - ___004____

BRINE PRODUCTION

May 10, 2018

NM Oil Conservation Division 1220 S. Saint Francis Santa Fe, NM 87505

Fresh Water injected at the Wasserhund Brine Station (BW-004)

April 2018 16387

Brine Water sold at the Wasserhund Brine Station (BW-004)

April 2018 16182

Average Pressure on Wasserhund Brine Station was 280 psi

Dopmy Collins

April 13, 2018

NM Oil Conservation Division 1220 S. Saint Francis Santa Fe, NM 87505

Fresh Water injected at the Wasserhund Brine Station (BW-004)

March 2018 23164

Brine Water sold at the Wasserhund Brine Station (BW-004)

March 2018 23054

Average Pressure on Wasserhund Brine Station was 280 psi

Sincerely Yours:

March 09, 2018

NM Oil Conservation Division 1220 S. Saint Francis Santa Fe, NM 87505

Fresh Water injected at the Wasserhund Brine Station (BW-004)

February 2018 25375

Brine Water sold at the Wasserhund Brine Station (BW-004)

February 2018 25298

Average Pressure on Wasserhund Brine Station was 280 psi

27/26-

Donny Collins

FEB 12 2018 PH03:27

WASSERHUND, INC. P.O. Box 2140 Lovington, NM 88260-2140

February 09, 2018

NM Oil Conservation Division 1220 S. Saint Francis Santa Fe, NM 87505

Fresh Water injected at the Wasserhund Brine Station (BW-004)

January 2018 36627

Brine Water sold at the Wasserhund Brine Station (BW-004)

January 2018 36552

Average Pressure on Wasserhund Brine Station was 280 psi

Sincerely Yours:

Dycele



January 11, 2018

NM Oil Conservation Division 1220 S. Saint Francis Santa Fe, NM 87505

Fresh Water injected at the Wasserhund Brine Station (BW-004)

December 2017 27351

Brine Water sold at the Wasserhund Brine Station (BW-004)

December 2017 27249

Average Pressure on Wasserhund Brine Station was 280 psi

Dale

Donny Collins

RECEIVED OCD

December 11, 2017

NM Oil Conservation Division 1220 S. Saint Francis Santa Fe, NM 87505

Fresh Water injected at the Wasserhund Brine Station (BW-004)

November 2017 15050

Brine Water sold at the Wasserhund Brine Station (BW-004)

November 2017 14999

Average Pressure on Wasserhund Brine Station was 280 psi

Sincerely Yours:

Les

November 10, 2017

NM Oil Conservation Division 1220 S. Saint Francis Santa Fe, NM 87505 RECEIVED OCD

Fresh Water injected at the Wasserhund Brine Station (BW-004)

October 2017 20615

Brine Water sold at the Wasserhund Brine Station (BW-004)

October 2017 20572

Average Pressure on Wasserhund Brine Station was 280 psi

Sincerely Yours:

Dall-

July 07, 2017

NM Oil Conservation Division 1220 S. Saint Francis Santa Fe, NM 87505

Fresh Water injected at the Wasserhund Brine Station (BW-004)

June 2017 23882

Brine Water sold at the Wasserhund Brine Station (BW-004)

June 2017 23767

Average Pressure on Wasserhund Brine Station was 280 psi

Dille

Dopny Collins

June 08, 2017

NM Oil Conservation Division 1220 S. Saint Francis Santa Fe, NM 87505

Fresh Water injected at the Wasserhund Brine Station (BW-004)

May 2017 21130

Brine Water sold at the Wasserhund Brine Station (BW-004)

May 2017 21026

Average Pressure on Wasserhund Brine Station was 280 psi

Sincerely Yours:

Duck

May 09, 2017

NM Oil Conservation Division 1220 S. Saint Francis Santa Fe, NM 87505

Fresh Water injected at the Wasserhund Brine Station (BW-004)

April 2017 16420

Brine Water sold at the Wasserhund Brine Station (BW-004)

April 2017 16302

Average Pressure on Wasserhund Brine Station was 280 psi

Sincerely Yours:

y Colle

Domy Collins

April 06, 2017

NM Oil Conservation Division 1220 S. Saint Francis Santa Fe, NM 87505

Fresh Water injected at the Wasserhund Brine Station (BW-004)

March 2017 29515

Brine Water sold at the Wasserhund Brine Station (BW-004)

March 2017 29421

Average Pressure on Wasserhund Brine Station was 280 psi

ell-

Donny Collins

RECEIVED OC

2011 MAR 13 P 1: 1/1

March 09, 2017

NM Oil Conservation Division 1220 S. Saint Francis Santa Fe, NM 87505

Fresh Water injected at the Wasserhund Brine Station (BW-004)

February 2017 26730

Brine Water sold at the Wasserhund Brine Station (BW-004)

February 2017 26586

Average Pressure on Wasserhund Brine Station was 280 psi

n Coller Donry Collins

WASSERHUND, INC. P.O. Box 2140 Lovington, NM 88260-2140 2013 DOT 17 P 1: 42

October 11, 2013

NM Oil Conservation Division 1220 S. Saint Francis Santa Fe, NM 87505

Fresh Water injected at the Wasserhund Brine Station (BW-004)

July 2013	59550
August 2013	65775
September 2	54294

Brine Water sold at the Wasserhund Brine Station (BW-004)

July 2013	59405
August 2013	65676
September 2	54094

2 Cle Dopny Collins

July 10, 2013

NM Oil Conservation Division 1220 S. Saint Francis Santa Fe, NM 87505

Fresh Water injected at the Wasserhund Brine Station (BW-004)

April 2013	67935
May 2013	58590
June 2013	61150

Brine Water sold at the Wasserhund Brine Station (BW-004)

April 2013	67760
May 2013	58395
June 2013	60925

Sincerely Yours:

Dopny Collins

RECEIVED OCD

December 09, 2016

NM Oil Conservation Division 1220 S. Saint Francis Santa Fe, NM 87505

Fresh Water injected at the Wasserhund Brine Station (BW-004)

November 2016 21,723

Brine Water sold at the Wasserhund Brine Station (BW-004)

November 2016 21,508

Average Pressure on Wasserhund Brine Station was 280 psi

la

Dønny Collins

February 09, 2017

NM Oil Conservation Division 1220 S. Saint Francis Santa Fe, NM 87505

Fresh Water injected at the Wasserhund Brine Station (BW-004)

January 2017 36370

Brine Water sold at the Wasserhund Brine Station (BW-004)

January 2017 36210

Average Pressure on Wasserhund Brine Station was 280 psi

7 Culo

Donny Collins

p.c

·. ·

January 09, 2017

NM Oil Conservation Division 1220 S. Saint Francis Santa Fe, NM 87505

Fresh Water injected at the Wasserhund Brine Station (BW-004)

December 2016 25425

Brine Water sold at the Wasserhund Brine Station (BW-004)

December 2016 25320

Average Pressure on Wasserhund Brine Station was 280 psi

Dopny Collins

WASSERHUND, INC.	F			CI	D
P.O. Box 2140				5	
Lovington, NM 88260-2140	2016 00	and the second	P	3:	42

October 07, 2016

٤

NM Oil Conservation Division 1220 S. Saint Francis Santa Fe, NM 87505

Fresh Water injected at the Wasserhund Brine Station (BW-004)

22955 September 2016

Brine Water sold at the Wasserhund Brine Station (BW-004)

September 2016 22730

Average Pressure on Wasserhund Brine Station was 280 psi

~ 19.

Dorny Collins

October 07, 2016

NM Oil Conservation Division 1220 S. Saint Francis Drive Santa Fe, NM 87505

Fresh Water injected at the Tatum Brine Station (BW-022)

205

September 2016

Brine Water Sold at the Tatum Brine Station (BW-02)²²

September 2016 200

Pressure on Tatum Brine Station Averaged 260 psi

Cult

Donny Collins

November 09, 2016

NM Oil Conservation Division 1220 S. Saint Francis Santa Fe, NM 87505

Fresh Water injected at the Wasserhund Brine Station (BW-004)

October 2016 14179

Brine Water sold at the Wasserhund Brine Station (BW-004)

October 2016 14084

Average Pressure on Wasserhund Brine Station was 280 psi

Sincerely Yours:

DyCale

September 09, 2016

NM Oil Conservation Division 1220 S. Saint Francis Santa Fe, NM 87505

Fresh Water injected at the Wasserhund Brine Station (BW-004)

August 2016 22572

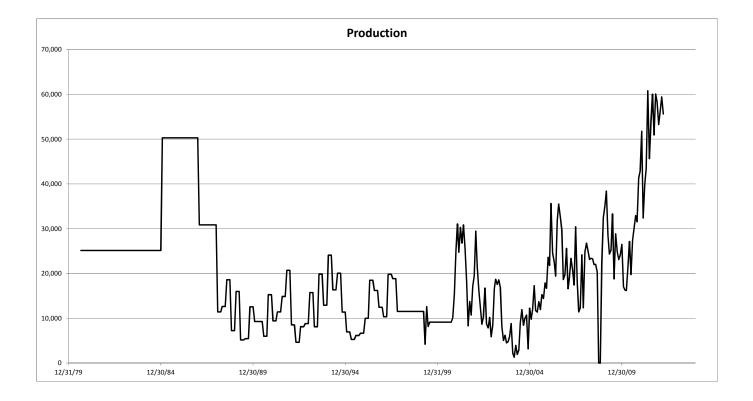
Brine Water sold at the Wasserhund Brine Station (BW-004)

August 2016 22449

Average Pressure on Wasserhund Brine Station was 280 psi

Sincerely Yours:

Defale



'ear	Month	Date	Production	Quarterly Brine Production
980	August	8/31/80	25147	1 iouuction
500	September	9/30/80	25147	
	October	10/31/80	25147	
	November	11/30/80	25147	
	December	12/31/80	25147	
981	January	1/31/81	25147	
501	February	2/28/81	25147	
	March	3/31/81	25147	
	April	4/30/81	25147	
	May	5/31/81	25147	
	June	6/30/81	25147	
	July	7/31/81	25147	
	August	8/31/81	25147	
	September	9/30/81	25147	
	October	10/31/81	25147	
	November	11/30/81	25147	
	December	12/31/81	25147	
982	January	1/31/82	25147	
902	February	2/28/82	25147	
	March	3/31/82	25147	
	April	4/30/82	25147	
	May	5/31/82	25147	
	June	6/30/82	25147	
			25147	
	July	7/31/82 8/31/82	25147	
	August September	9/30/82	25147	
	October		25147	
	November	10/31/82 11/30/82	25147	
002	December	12/31/82	25147	
983	January	1/31/83	25147	
	February	2/28/83	25147	
	March	3/31/83	25147	
	April	4/30/83	25147	
	May	5/31/83	25147	
	June	6/30/83	25147	
	July	7/31/83	25147	
	August	8/31/83	25147	
	September	9/30/83	25147	
	October	10/31/83	25147	
	November	11/30/83	25147	
004	December	12/31/83	25147	
984	January	1/31/84	25147	
	February	2/28/84	25147 25147	
		2/21/2/	75147	
	March April	3/31/84 4/30/84	25147	

	May	5/31/84	25147	
	June	6/30/84	25147	
	July	7/31/84	25147	
	August	8/31/84	25147	
	September	9/30/84	25147	
	October	10/31/84	25147	
	November	11/30/84	25147	
	December	12/31/84	25147	
1985	January	1/31/85	50293	
	February	2/28/85	50293	
	March	3/31/85	50293	150,879
	April	4/30/85	50293	,
	May	5/31/85	50293	
	June	6/30/85	50293	150,879
	July	7/31/85	50293	
	August	8/31/85	50293	
	September	9/30/85	50293	150,879
	October	10/31/85	50293	
	November	11/30/85	50293	
	December	12/31/85	50293	150,879
1986	January	1/31/86	50293	
	February	2/28/86	50293	
	March	3/31/86	50293	150,879
	April	4/30/86	50293	
	May	5/31/86	50293	
	June	6/30/86	50293	150,879
	July	7/31/86	50293	
	August	8/31/86	50293	
	September	9/30/86	50293	150,879
	October	10/31/86	50293	
	November	11/30/86	50293	
	December	12/31/86	50293	150,879
1987	January	1/31/87	30862	
	February	2/28/87	30862	
	March	3/31/87	30862	
	April	4/30/87	30862	
	May	5/31/87	30862	
	June	6/30/87	30862	
	July	7/31/87	30862	
	August	8/31/87	30862	
	September	9/30/87	30862	
	October	10/31/87	30862	
	November	11/30/87	30862	
1000	December	12/31/87	30862	
1988	January	1/31/88	11430	
	February	2/28/88	11430	24.200
	March	3/31/88	11430	34,290

	A	1/20/00	10017	
	April	4/30/88	12647	
	May	5/31/88	12647	
	June	6/30/88	12647	37,941
	July	7/31/88	18612	
	August	8/31/88	18612	
	September	9/30/88	18612	55,836
	October	10/31/88	7250	
	November	11/30/88	7250	
	December	12/31/88	7250	21,750
1989	January	1/31/89	16009	
	February	2/28/89	16009	
	March	3/31/89	16009	48,027
	April	4/30/89	5167	
	May	5/31/89	5167	
	June	6/30/89	5167	15,501
	July	7/31/89	5433	
	August	8/31/89	5433	
	September	9/30/89	5433	16,299
	October	10/31/89	12559	10,233
	November	11/30/89	12559	
				27 (77
1000	December	12/31/89	12559	37,677
1990	January	1/31/90	9265	
	February	2/28/90	9265	
	March	3/31/90	9265	
	April	4/30/90	9265	
	May	5/31/90	9265	
	June	6/30/90	9265	
	July	7/31/90	5970	
	August	8/31/90	5970	
	September	9/30/90	5970	17,910
	October	10/31/90	15257	
	November	11/30/90	15257	
	December	12/31/90	15257	45,771
1991	January	1/31/91	9430	
	February	2/28/91	9430	
	March	3/31/91	9430	28,290
	April	4/30/91	11416	
	May	5/31/91	11416	
	June	6/30/91	11416	34,248
	July	7/31/91	14862	0 1)2 10
	August	8/31/91	14862	
	-	9/30/91		11 EOC
	September		14862	44,586
	October	10/31/91	20692	
	November	11/30/91	20692	
	December	12/31/91	20692	62,076
1992	January	1/31/92	8532	
	February	2/28/92	8532	

	March	3/31/92	8532	25,596
	April	4/30/92	4639	23,350
	May	5/31/92	4639	
	June	6/30/92	4639	13,917
	July	7/31/92	8117	- , -
	August	8/31/92	8117	
	September	9/30/92	8117	24,351
	October	10/31/92	8808	
	November	11/30/92	8808	
	December	12/31/92	8808	26,424
1993	January	1/31/93	15750	
	February	2/28/93	15750	
	March	3/31/93	15750	47,250
	April	4/30/93	8101	
	May	5/31/93	8101	
	June	6/30/93	8101	24,303
	July	7/31/93	19876	
	August Sontombor	8/31/93	19876	F0 639
	September October	9/30/93 10/31/93	19876 12918	59,628
	November	11/30/93	12918	
	December	12/31/93	12918	38,754
1994	January	1/31/94	24085	30,734
1001	February	2/28/94	24085	
	March	3/31/94	24085	72,255
	April	4/30/94	16328	,
	May	5/31/94	16328	
	June	6/30/94	16328	48,984
	July	7/31/94	20068	
	August	8/31/94	20068	
	September	9/30/94	20068	60,204
	October	10/31/94	11365	
	November	11/30/94	11365	
	December	12/31/94	11365	34,095
1995	January	1/31/95	6957	
	February	2/28/95	6957	20.071
	March	3/31/95 4/30/95	6957 5290	20,871
	April May	4/30/95 5/31/95	5290	
	June	6/30/95	5290	15,870
	July	7/31/95	6147	15,870
	August	8/31/95	6147	
	September	9/30/95	6147	18,441
	October	10/31/95	6685	-,
	November	11/30/95	6685	
	December	12/31/95	6685	20,055
1996	January	1/31/96	9995	

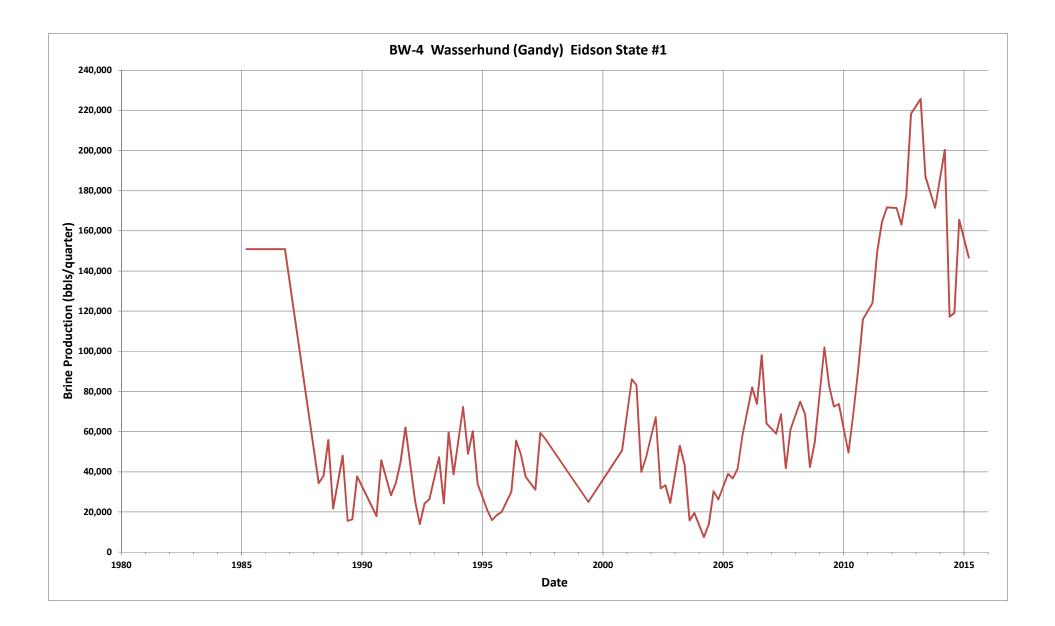
	February	2/28/96	9995	
	March	3/31/96	9995	29,985
	April	4/30/96	18492	,
	May	5/31/96	18492	
	, June	6/30/96	18492	55,476
	July	7/31/96	16223	
	August	8/31/96	16223	
	September	9/30/96	16223	48,669
	October	10/31/96	12450	
	November	11/30/96	12450	
	December	12/31/96	12450	37,350
1997	January	1/31/97	10352	
	February	2/28/97	10352	
	March	3/31/97	10352	31,056
	April	4/30/97	19817	
	May	5/31/97	19817	
	June	6/30/97	19817	59,451
	July	7/31/97	18851	
	August	8/31/97	18851	
	September	9/30/97	18851	56,553
	October	10/31/97	11531	
	November	11/30/97	11531	
	December	12/31/97	11531	
1998	January	1/31/98	11531	
	February	2/28/98	11531	
	March	3/31/98	11531	
	April	4/30/98	11531	
	May	5/31/98	11531	
	June	6/30/98	11531	
	July	7/31/98	11531	
	August	8/31/98	11531	
	September	9/30/98	11531	
	October	10/31/98	11531	
	November	11/30/98	11531	
	December	12/31/98	11531	
1999	January	1/31/99	11531	
	February	2/28/99	11531	
	March	3/31/99	11531	
	April	4/30/99	4210	
	May	5/31/99	12608	
	June	6/30/99	8150	24,968
	July	7/31/99	9140	
	August	8/31/99	9140	
	September	9/30/99	9140	
	October	10/31/99	9140	
	November	11/30/99	9140	
	December	12/31/99	9140	

2000	January	1/31/00	9140	
2000	February	2/28/00	9140	
	March	3/31/00	9140	
	April	4/30/00	9140	
	May	5/31/00	9140	
	June	6/30/00	9140	
	July	7/31/00	9140	
	August	8/31/00	9140	
	September	9/30/00	9140	
	October	10/31/00	10130	
	November	11/30/00	15312	
	December	12/31/00	25155	50,597
2001	January	1/31/01	31083	,
	February	2/28/01	24755	
	, March	3/31/01	30260	86,098
	April	4/30/01	26770	
	May	5/31/01	30848	
	, June	6/30/01	25495	83,113
	July	7/31/01	17955	,
	August	8/31/01	8300	
	September	9/30/01	13725	39,980
	October	10/31/01	10727	
	November	11/30/01	17175	
	December	12/31/01	19425	47,327
2002	January	1/31/02	29445	
	February	2/28/02	21497	
	March	3/31/02	16250	67,192
	April	4/30/02	12685	
	May	5/31/02	8680	
	June	6/30/02	10345	31,710
	July	7/31/02	16755	
	August	8/31/02	8695	
	September	9/30/02	7835	33,285
	October	10/31/02	10199	
	November	11/30/02	5875	
	December	12/31/02	8440	24,514
2003	January	1/31/03	16670	
	February	2/28/03	18700	
	March	3/31/03	17547	52,917
	April	4/30/03	18548	
	May	5/31/03	16727	
	June	6/30/03	8102	43,377
	July	7/31/03	5075	
	August	8/31/03	6188	
	September	9/30/03	4505	15,768
	October	10/31/03	4780	
	November	11/30/03	5886	

	December	12/31/03	8825	19,491
2004	January	1/31/04	2230	·
	February	2/28/04	1302	
	March	3/31/04	3959	7,491
	April	4/30/04	1905	
	May	5/31/04	2920	
	June	6/30/04	8925	13,750
	July	7/31/04	11915	
	August	8/31/04	8450	
	September	9/30/04	10010	30,375
	October	10/31/04	10705	
	November	11/30/04	3165	
	December	12/31/04	12260	26,130
2005	January	1/31/05	9770	
	February	2/28/05	11955	
	March	3/31/05	17277	39,002
	April	4/30/05	11680	
	May	5/31/05	11365	
	June	6/30/05	13690	36,735
	July	7/31/05	11940	
	August	8/31/05	15266	
	September	9/30/05	14420	41,626
	October	10/31/05	17880	
	November	11/30/05	16695	
	December	12/31/05	23610	58,185
2006	January	1/31/06	21794	
	February	2/28/06	35635	
	March	3/31/06	24568	81,997
	April	4/30/06	22625	
	May	5/31/06	19419	
	June	6/30/06	31800	73,844
	July	7/31/06	35508	
	August	8/31/06	32715	
	September	9/30/06	29785	98,008
	October	10/31/06	18645	
	November	11/30/06	19741	
	December	12/31/06	25592	63,978
2007	January	1/31/07	16583	
	February	2/28/07	19040	
	March	3/31/07	23362	58,985
	April	4/30/07	20815	
	May	5/31/07	17425	
	June	6/30/07	30415	68,655
	July	7/31/07	18012	
	August	8/31/07	11435	
	September	9/30/07	12346	41,793
	October	10/31/07	24164	

	November	11/30/07	12332	
	December	12/31/07	24808	61,304
2008	January	1/31/08	26746	01,504
2000	February	2/28/08	25112	
	March	3/31/08	23112	74,973
	April	4/30/08	23408	, 1,575
	May	5/31/08	23270	
	June	6/30/08	22000	68,678
	July	7/31/08	22018	00,070
	August	8/31/08	20334	
	September	9/30/08	30	42,382
	October	10/31/08	0	/
	November	11/30/08	22161	
	December	12/31/08	32470	54,631
2009	January	1/31/09	35094	,
	, February	2/28/09	38395	
	, March	3/31/09	28510	101,999
	April	4/30/09	24340	
	May	5/31/09	25220	
	June	6/30/09	33295	82,855
	July	7/31/09	18790	
	August	8/31/09	28845	
	September	9/30/09	24857	72,492
	October	10/31/09	23092	
	November	11/30/09	24152	
	December	12/31/09	26482	73,726
2010	January	1/31/10	17095	
	February	2/28/10	16329	
	March	3/31/10	16203	49,627
	April	4/30/10	21515	
	May	5/31/10	27130	
	June	6/30/10	19750	68,395
	July	7/31/10	27485	
	August	8/31/10	30040	
	September	9/30/10	32920	90,445
	October	10/31/10	31540	
	November	11/30/10	41305	
	December	12/31/10	43017	115,862
2011	January	1/31/11	51764	
	February	2/28/11	32383	
	March	3/31/11	39860	124,007
	April	4/30/11	43421	
	May	5/31/11	60807	
	June	6/30/11	45645	149,873
	July	7/31/11	53719	
	August	8/31/11	60035	
	September	9/30/11	50941	164,695

	October	10/31/11	60060	
	November	11/30/11	58349	
	December	12/31/11	53272	171,681
2012	January	1/31/12	56363	
	February	2/28/12	59406	
	March	3/31/12	55617	171,386
	April	4/30/12		
	May	5/31/12		
	June	6/30/12		
	July	7/31/12		
	August	8/31/12		
	September	9/30/12		
	October	10/31/12		
	November	11/30/12		
	December	12/31/12		



150,879 150,879 150,879 150,879 150,879 150,879 150,879 34,290 37,941 55,836 21,750 48,027 15,501 16,299 37,477 17,500 45,771 32,509 44,508 44,508 45,509 32,509 44,500 44,500 32,500 44,500 30 24,958

Quarterly Brine Production

 and
 2010

- Albert and a state of a state o 31221 24845
- 31071 24732

3.3.37
 3.3.30
 3.3.30
 3.3.30
 3.3.30
 3.3.30
 3.3.30
 3.3.30
 3.3.30
 3.3.30
 3.3.30
 3.3.30
 3.3.30
 3.3.30
 3.3.30
 3.3.30
 3.3.30
 3.3.30
 3.3.30
 3.3.30
 3.3.30
 3.3.30
 3.3.30
 3.3.30
 3.3.30
 3.3.30
 3.3.30
 3.3.30
 3.3.30
 3.3.30
 3.3.30
 3.3.30
 3.3.30
 3.3.30
 3.3.30
 3.3.30
 3.3.30
 3.3.30
 3.3.30
 3.3.30
 3.3.30
 3.3.30
 3.3.30
 3.3.30
 3.3.30
 3.3.30
 3.3.30
 3.3.30
 3.3.30
 3.3.30
 3.3.30
 3.3.30
 3.3.30
 3.3.30
 3.3.30
 3.3.30
 3.3.30
 3.3.30
 3.3.30
 3.3.30
 3.3.30
 3.3.30
 3.3.30
 3.3.30
 3.3.30
 3.3.30
 3.3.30
 3.3.30
 3.3.30
 3.3.30
 3.3.30
 3.3.30
 3.3.30
 3.3.30
 3.3.30
 3.3.30
 3.3.30
 3.3.30
 3.3.30
 3.3.30
 3.3.30
 3.3.30
 3.3.30
 3.3.30
 3.3.30
 3.3.30
 3.3.30
 3.3.30
 3.3.30
 3.3.30
 3.3.30
 3.3.30
 3.3.30
 3.3.30
 3.3.30
 3.3.30
 3.3.30
 3.3.30
 3.3.30
 3.3.30
 3.3.30
 3.3.30

May 12, 2015

NM Oil Conservation Division 1220 S. Saint Francis Santa Fe, NM 87505

Fresh Water injected at the Wasserhund Brine Station (BW-004)

28175 April 2015

Brine Water sold at the Wasserhund Brine Station (BW-004)

28060 April 2015

Average Pressure on Wasserhund Brine Station was 280 psi

Donny Collins

May 12, 2015

NM Oil Conservation Division 1220 S. Saint Francis Drive Santa Fe, NM 87505

Fresh Water injected at the Tatum Brine Station (BW-022)


April 2015 2103

Brine Water Sold at the Tatum Brine Station (BW-022)

April 2015 2043

Pressure on Tatum Brine Station Averaged 260 psi

Donny Collins



Date	Quarterly Brine Production	Freshwater Injection
1985.2	150,879	
1985.4	150,879	
1985.6	150,879	
1985.8	150,879	
1986.2	150,879	
1986.4	150,879	
1986.6	150,879	
1986.8	150,879	
1988.2	34,290	
1988.4	37,941	
1988.6	55,836	
1988.8	21,750	
1989.2	48,027	
1989.4	15,501	
1989.6	16,299	
1989.8	37,677	
1990.6	17,910	
1990.8	45,771	
1991.2	28,290	
1991.4		
1991.6	44,586	
1991.8		
1992.2		
1992.4		
1992.6		
1992.8		
1993.2		
1993.4		
1993.6	,	
1993.8	38,754	
1994.2		
1994.4		
1994.6		
1994.8		
1995.2		
1995.4		
1995.6		
1995.8		
1996.2		
1996.4		
1996.6		
1996.8		
1997.2		
1997.4		
1997.6	56,553	

1999.4	24,968		
2000.8	50,597		
2000.8	86,098		
2001.2	83,113		
2001.4	39,980		
2001.8	47,327		
2001.8	67,192		
2002.2	31,710		
2002.4	33,285		
2002.8	24,514		
2002.8	52,917		
2003.2	43,377		
2003.6	15,768		
2003.8	19,491		
2003.8	7,491		
2004.2	13,750		
2004.4	30,375		
2004.8			
2004.8	26,130		
	39,002		
2005.4	36,735		
2005.6	41,626		
2005.8	58,185		
2006.2	81,997		
2006.4	73,844		
2006.6	98,008		
2006.8	63,978		
2007.2	58,985		
2007.4	68,655		
2007.6	41,793		
2007.8	61,304		
2008.2	74,973		
2008.4	68,678		
2008.6	42,382		
2008.8	54,631	54961	
2009.2	101,999	103204	
2009.4	82,855	83289	
2009.6	72,492	72835	
2009.8	73,726	74185	3363671
2010.2	49,627		
2010.4	68,395		
2010.6	90,445		
2010.8	115,862	116189	
2011.2	124,007	124377	
2011.4	149,873	150224	
2011.6	164,695	164775	
2011.8	171,681	171981	

2012.2	171,386
2012.4	163,042
2012.6	177,290
2012.8	218,323
2013.2	225,658
2013.4	187,080
2013.6	179,175
2013.8	171,487
2014.2	200,363
2014.4	117,188
2014.6	119,163
2014.8	165,482
2015.2	146,681