## 3R - 310

### REPORTS

DATE: MAY 7, 1996

Public Service Company of New Mexico Alvarado Square MS. 0408 Albuquerque, NM 87158

May 7, 1996

MAY 0 8 1996

Environmental Bureau

Oil Conservation Division

PN

Mr. William Olson Hydrogeologist Oil Conservation Division 2040 So. Pacheco Santa Fe. New Mexico 87505

COZZENS B1 GROUNDWATER INVESTIGATION REPORT

Dear Bill:

RE:

PNM herein submits the report summarizing our findings of the recent installation and well point sampling at the Cozzens B1 gas wellhead site. PNM excavated the former unlined earthen pit at the site, removed contaminated soil and backfilled with clean fill to surface. The site was then regraded. During and following excavation, PNM installed five well points in order to determine the extent of groundwater contamination, verify groundwater gradient and provide a means for compliance monitoring. This report presents the results of our activities on site related to groundwater and proposes recommendations for future activities at the site.

Please note that the attached hardcopy of the analytical results are a faxed copy of the originals. We are still waiting on the original version but have been told by the laboratory that the results are final. If you require the originals or have any questions, please call me at (505) 241-2974. Thank you, as always.

Sincerely,

Maureen D. Gannon

Maureen Gannon Project Manager MDG/COZB104.LTR

Attachments

cc:

Colin Adams, PNM
Craig Bock, Meridian Oil
Denver Bearden, PNMGS
Denny Foust, OCD-Aztec Office
Leigh Gooding, WFS
Toni Ristau, PNM

### 1.0 Introduction

PNM has completed the installation and sampling of five groundwater monitoring wells at the Cozzens B1 gas wellhead site located in section 19, township 29 north, range 11 W. The site is immediately downgradient of the Citizen's Ditch, a clay-lined irrigation channel. Meridian Oil operates this site.

On November 1, 1995, PNM conducted a site assessment at the Cozzens B1. During soil sampling in the pit, groundwater was encountered at approximately 3 feet in depth. We collected a groundwater sample at that time; analytical results provided by On Site Technologies, Farmington, New Mexico, revealed a BTEX concentration of 53 ppm. On December 5, 1995, PNM reported a potential groundwater impact at the site to OCD.

On December 19, PNM performed a second assessment of the site using a backhoe to define the vertical extent of soil contamination. We provided the results of the second investigation and proposed procedures for installing/sampling groundwater monitoring wells to OCD in a letter dated February 15, 1996. We now provide the findings of the installation and sampling of these monitoring wells.

### 2.0 Soil Remediation

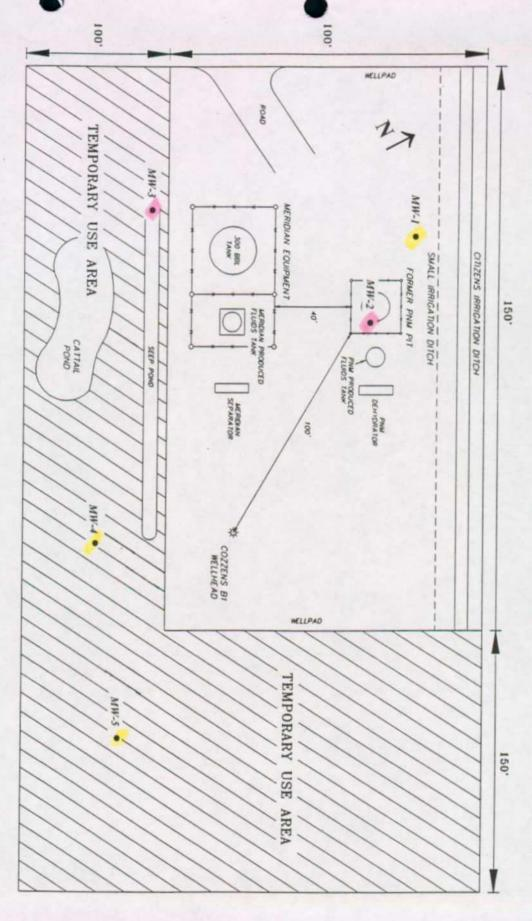
PNM completed source removal of contaminated soil at the Cozzens B1 on February 22, 1996. The final pit excavation was approximately 36 feet by 26 feet by 8 feet. We removed a total of 370 cubic yards of soil; the soil was transported to the Cozzens 5 and Cozzens 2 well pads for landfarming. We excavated a series of trenches to the north, south and southwest of the former pit location and laid 4-inch schedule 80 polyvinyl chloride (PVC) leach line in the bottom of the trenches and excavated pit. Metal turbine caps were installed above grade on each line to complete the passive soil venting network.

### 3.0 Monitoring Well Installation and Sampling

PNM completed the installation of permanent well points at the Cozzens B1 site on April 10, 1996. Figure 1 provides locations of the new wells and the placement of equipment and operations on site. Where possible, we installed the well points during excavation of contaminated soil. This allowed wells to be strategically placed along and outside the boundaries of the contaminated area. Monitor wells, MW-1 and MW-2 are located on the well pad. Monitor wells, MW-3, MW-4 and MW-5 are located within a 100-foot radius off the well pad to the south and southeast directions, respectively. The Bureau of Land Management granted a temporary use permit for the installation of these wells on March 15, 1996.

Four of the wells (MW-1, MW-2, MW-4 and MW-5) were completed with 2-inch diameter, threaded joint, schedule 40 PVC pipe, precleaned and prepackaged by the manufacturer. The well screens were each 5 feet in length and consisted of 2-inch, 0.020-inch slotted PVC. PNM placed the screens such that the complete saturated zone was screened with an additional 2 to 3 feet of

<sup>&</sup>lt;sup>1</sup> Installation of Monitoring Wells at the Cozzens B1 Well Site, February 15, 1996.





		-	-	Petitioner.		PNM GAS SERVICES
				No. of Street, or other	SWAGMAN WANDONYS	AS SE
				Tentiment Selections	S PAGBS	PNM GAS SERVICES P.O. BOX 4750 FARMINGTON , NEW MEXICO 87499
			-	A ref		
PAGE 1	-	Mit be chem larg	Debert 2x as wead	M(4) 122 aues (4) (4)	SCALE	PK 324-3749
PAGE 1 of 1		-	Distant	4 M-40)	MONE	ane
I	1	1		ALABA Es	Ī	, c
				Perchaser And Sections Sections	AE W	COZZENS BI MONITOR WELL LOCATIONS
				A 10 Perchaser	REVISION APPROVALS	MELL B1
				Terchange Swell Jacket	STRAC	LOCATI
				Name of Street		SNC

FIGURE 1

screen above the air/water interface. Monitor well, MW-3, was completed with a 2-inch diameter, stainless steel drive point attached to a 5-foot screen of 2-inch, 0.020-inch stainless steel wire wrap construction, precleaned and prepackaged by the manufacturer. The screen with endpoint was driven across the air/water interface. A 5 foot-long, 2-inch diameter galvanized steel blank pipe was then connected to the well screen.

PNM poured precleaned 10/20 silica sand around the auger annulus to fill the void. We then brought the sand filter pack to a level approximately 2 feet above the top of the well screen. We placed a bentonite pellet seal on top of the filter pack all the way to the surface. Each well was fitted with locking cap above the ground surface. Figure 2 provides a typical groundwater monitoring well diagram.

PNM purged the standard three well volumes from each well until indicator parameters of pH, temperature and electrical conductance of water stabilized over three consecutive measurements. We sampled the wells. One well, MW-2, was duplicated on all parameters as a quality assurance measure. Samples were stored in a cooler and hand-delivered to On Site Laboratories and analyzed for the following WQCC parameters:

### In the source area:

BTEX (EPA Method 8020)

Major Cations/Anions (various EPA or standard methods)

PAHs (EPA or standard method)

WQCC metals (As, Ba, Cd, Cr, Pb, Se, Ag, and Hg [inductively coupled plasma (ICP) for heavy metals, atomic absorption spectroscopy (AAS) for Hg and Se]

### Outside the source area:

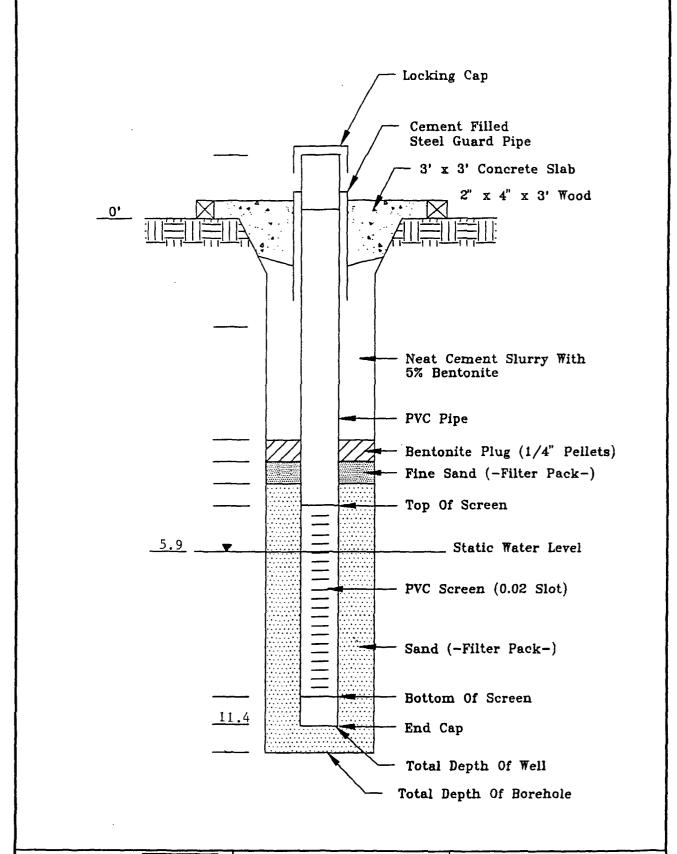
BTEX (EPA Method 8020)

Major Cations/Anions (various EPA or standard methods)

### 3.0 Groundwater Sampling Results

PNM collected water level measurements in each of the five new wells. Free product was not encountered in any well. A land survey was conducted to obtain monitoring well elevations. From the water level measurements and the survey, we developed a groundwater contour map of the site that is presented in figure 3. The groundwater gradient lies in a southerly direction beneath the site.

Table 1 provides the groundwater sampling results and the Water Quality Control Commission (WQCC) standard for each measured constituent.





CLIENT: PNM	
DATE: 5/02/96	REV. NO.: 0
AUTHOR: M.D.G.	DRAWN BY: M.P.
CK'D BY: M.D.G.	FILE:DWG

FIGURE 2 MONITOR WELL DESIGN

COZZENS B1

Figure 3. COZZENS B1 GROUNDWATER CONTOUR MAP, April 1996 (Water level in feet above mean sea level)

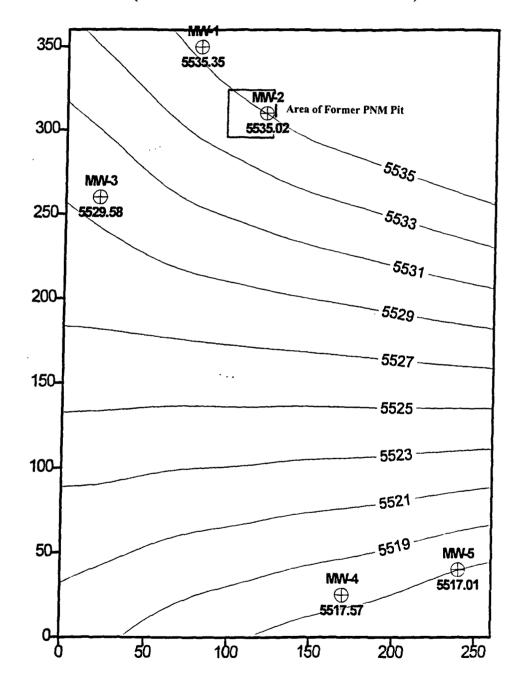


Table 1. COZZENS B1 GROUNDWATER SAMPLING RESULTS, mg/l

	WQCC Stds.	MW-1	MW-2	MW-2	MW-3	MW-4	MW-5
	<u> </u>			(dup)			
В	0.01	BDL	0.0523	0.0539	0.1817	BDL	BDL
T	0.75	BDL	0.0106	0.0106	0.0263	BDL	0.0002
E	0.75	BDL	0.0343	0.0366	0.1596	BDL	BDL
X	0.62	0.9	0.6423	0.6544	0.7011	0.0004	0.0004
PAHs	0.3	NS	0.004	BDL	NS	NS	NS
As	0.1	NS	BDL	BDL	NS	NS	NS
Ba	1	NS	3.8	2.13	NS	NS	NS
Cd	0.01	NS	0.003	0.002	NS	NS	NS
Cr	0.05	NS	0.08	0.05	NS	NS	NS
Pb	0.05	NS	0.14	0.11	NS	NS	NS
Se	0.05	NS	BDL	BDL	NS	NS	NS
Ag	0.05	NS	BDL	BDL	NS	NS	NS
Hg	0.002	NS	0.0012	0.0015	NS	NS	NS
Anions	NA	3.45	16.86	18.50	2.10	2.61	0.84
Cations	NA	1,313.48	1,395.04	1,390.48	26.93	1,163.35	671.96

NA:

Not Applicable

BDL:

Below Detection Limit

NS:

Not Sampled

Bold:

Concentration Above WQCC Standard

### 6.0 Conclusions and Recommendations

BTEX contamination above WQCC standards is present in groundwater samples taken from MW-2 and MW-3. MW-2 lies in the area of the former pit and elevated BTEX levels can be expected for some time in this location. MW-3 is located downgradient of Meridian's equipment and operations that, in turn, are downgradient of PNM's former pit location. BTEX concentrations from this well are higher than expected considering the well's location relative to PNM's former pit location. We believe this may indicate that there is another source of contamination at the site.

PNM concludes that remediation of our former pit has been addressed by performing source removal of contaminated soil and taking the additional measure of installing a soil venting network. We recommend the initiation of quarterly monitoring for BTEX. Monitoring BTEX in groundwater will provide a means to ensure the plume is not migrating and serves as a measure of the natural attenuation of BTEX at the site.

To address the elevated metals concentrations, PNM will resample groundwater in MW-2 for barium, chromium and lead during the next sampling event. After retrieving the sample from the well, PNM will filter the sample in the field prior to submittal to the laboratory for analysis. This methodology was not applied during the April event. The presence of barium, chromium and lead appears to be the result of naturally-occurring background concentrations in groundwater within this region. We have observed similar levels of these metals at some of the other sites currently undergoing groundwater investigation/remediation in the San Juan Basin. 1 2

<sup>&</sup>lt;sup>1</sup> Gas Company of New Mexico Gas/Com L1 Groundwater Investigation Report: Abrams Gas/Com L1, July 31, 1995.

<sup>&</sup>lt;sup>2</sup> Results & Recommendations of McCoy A1A Monitoring Well Installation and Sampling, April 4, 1996.



LAB: (505) 325-5667

### WATER ANALYSIS

Attn:

Maureen Gannon

Company: PNM Gas Services

Address:

Alevardo Square, Mail Stop 0408

City, State: Albuquerque, NM 87158

Date:

2-May-96

COC No.:

4644

Sample ID: Job No.:

10615 2-1000

Project Name:

PNM Gas Services - Cozzens B1

**Project Location:** 

9604101800; MW-1

MG/MS

Date: Date: 10-Apr-96 Time:

18:00

Sampled by: Analyzed by: Sample Matrix:

OSL/IML/MWL Water

30-Apr-96

### Laboratory Analysis

Parameter	B74	Detection	Unit of	16ah d
Parameter	Result	Limit	Measure	Method
Copper (Cu), Total	<0.05	0.05	mg/L	EPA Method 220.1
Iron (Fe), Total	0.25	0.05	mg/L	EPA Method 236.1
Manganese (Mn), Total	3.20	0.05	mg/L	EPA Method 243.1
Zinc (Zn), Total	<0.05	0.05	mg/L	EPA Method 289.1
Chloride (Cl)	3.7	0.5	mg/L	EPA Method 325.3
Fluoride (F)	0.78	0.01	mg/L	EPA Method 340.2
Nitrate (NO3 as N)	<0.05	0.05	mg/L	EPA Method 352.1
Sulfate (SO4)	1309	1	mg/L	EPA Method 375.3
Cyanide (CN), Total	< 0.02	0.02	mg/L	EPA Method 335.2
Total Dissolved Solids	2158	1	mg/L	EPA Method 160.1
pН	7.14			EPA Method 150.1

Approved by.

LAB: (505) 325-5667

2-May-96

4644

10616

2-1000

18:30

505 325 6256

Date:

COC No.:

Job No.:

Sample ID:

### WATER ANALYSIS

Attn:

Maureen Gannon

Company: PNM Gas Services

Address:

Alevardo Square, Mail Stop 0408

City, State: Albuquerque, NM 87158

Project Name:

PNM Gas Services - Cozzens B1

Project Location:

9604101830; MW-2

Sampled by: Analyzed by: MG/MS

OSL/IML/MWL

Date: Date: 10-Apr-96 Time:

30-Apr-96

Sample Matrix:

Water

### Laboratory Analysis

		Detection	Unit of	
Parameter	Result	Lìmit	Measure	Method
Copper (Cu), Total	<0.05	0.05	mg/L	EPA Method 220.1
Iron (Fe), Total	1.16	0.05	mg/L	EPA Method 236.1
Manganese (Mn), Total	15.7	0.05	mg/L	EPA Method 243.1
Zinc (Zn), Total	< 0.05	0.05	mg/L	EPA Method 289.1
Chloride (Cl)	8.7	0.5	mg/L	EPA Method 325.3
Fluoride (F)	0.34	0.01	mg/L	EPA Method 340.2
Nitrate (NO3 as N)	< 0.05	0.05	mg/L	EPA Method 352.1
Sulfate (SO4)	1386	1	mg/L	EPA Method 375.3
Cyanide (CN), Total	<0.02	0.02	mg/L	EPA Method 335.2
Total Dissolved Solids	2312	1	mg/L	EPA Method 160.1
pH	6.98			EPA Method 150.1

Approved by: Date:

Date:

COC No.:

Job No.:

Sample ID:

OFF: (505) 325-8786

LAB: (505) 325-5667

2-May-96

4644

10617

2-1000

9:30

### WATER ANALYSIS

Attn:

Maureen Gannon

Company: PNM Gas Services

Alevardo Square, Mail Stop 0408 City, State: Albuquerque, NM 87158

Project Name:

PNM Gas Services - Cozzens B1

**Project Location:** 

9604110930; MW-3

MG/MS

OSL/IML/MWL

Date: Date: 11-Apr-96 Time:

30-Apr-96

Analyzed by: Sample Matrix:

Sampled by:

Water

### Laboratory Analysis

		Detection	Unit of	
Parameter	Result	Limit	Measure	Method
Copper (Cu), Total	<0.05	0.05	mg/L	EPA Method 220.1
Iron (Fe), Total	0.72	0.05	mg/L	EPA Method 236.1
Manganese (Mn), Total	1.10	0.05	mg/L	EPA Method 243.1
Zinc (Zn), Total	0.28	0.05	mg/L	EPA Method 289.1
Chloride (Cl)	7.8	0.5	mg/L	EPA Method 325.3
Fluoride (F)	1.13	0.01	mg/L	EPA Method 340.2
Nitrate (NO3 as N)	< 0.05	0.05	mg/L	EPA Method 352.1
Sulfate (SO4)	18	1	mg/L	EPA Method 375.3
Cyanide (CN), Total	< 0.02	0.02	mg/L	EPA Method 335.2
Total Dissolved Solids	415	1	mg/L	EPA Method 160.1
pH	7.19			EPA Method 150.1

Approved by:

Date:

COC No.:

Job No.:

Sample ID:



OFF: (505) 325-8786

LAB: (505) 325-5667

2-May-96

4644

10618

2-1000

9:45

### **WATER ANALYSIS**

Attn:

Maureen Gannon

Company: PNM Gas Services

Address:

Project Name:

Alevardo Square, Mail Stop 0408 City, State: Albuquerque, NM 87158

PNM Gas Services - Cozzens B1

Project Location:

9604110945; MW-4

Sampled by: Analyzed by: MG/MS

OSL/IML/MWL

Date:

Date:

11-Apr-96 Time:

30-Apr-96

Sample Matrix:

Water

### Laboratory Analysis

		Detection	Unit of	
Parameter	Result	Limit	Measure	Method
Copper (Cu), Total	< 0.05	0.05	mg/L	EPA Method 220.1
Iron (Fe), Total	0.08	0.05	mg/L	EPA Method 236.1
Manganese (Mn), Total	2.46	0.05	mg/L	EPA Method 243.1
Zinc (Zn), Total	0.07	0.05	mg/L	EPA Method 289.1
Chloride (Cl)	9.0	0.5	mg/L	EPA Method 325.3
Fluoride (F)	1.35	0.01	mg/L	EPA Method 340.2
Nitrate (NO3 as N)	< 0.05	0.05	mg/L	EPA Method 352.1
Sulfate (SO4)	1153	1	mg/L	EPA Method 375.3
Cyanide (CN), Total	<0.02	0.02	mg/L	EPA Method 335.2
Total Dissolved Solids	1963	1	mg/L	EPA Method 160.1
рĦ	7.13			EPA Method 150.1

Approved by: Date:

LAB: (505) 325-5667

### **WATER ANALYSIS**

Attn:

Maureen Gannon

Company: PNM Gas Services

Alevardo Square, Mail Stop 0408

City, State: Albuquerque, NM 87158

Date:

2-May-96

COC No.:

4644

Sample ID:

10619

Job No.:

2-1000

Project Name:

PNM Gas Services - Cozzens B1

**Project Location:** 

9604111000; MW-5 MG/MS

Date: Date:

11-Apr-96 Time:

10:00

Sampled by: Analyzed by: Sample Matrix:

Water

OSL/IML/MWL

30-Apr-96

### Laboratory Analysis

		Detection	Unit of	
Parameter	Result	Limit	Measure	Method
Copper (Cu), Total	<0.05	0.05	mg/L	EPA Method 220.1
Iron (Fe), Total	0.27	0.05	mg/L	EPA Method 236.1
Manganese (Mn), Total	0.32	0.05	mg/L	EPA Method 243.1
Zinc (Zn), Total	0.25	0.05	mg/L	EPA Method 289.1
Chloride (Cl)	22.1	0.5	mg/L	EPA Method 325.3
Fluoride (F)	1.68	0.01	mg/L	EPA Method 340.2
Nitrate (NO3 as N)	0.18	0.05	mg/L	EPA Method 352.1
Sulfate (SO4)	648	1	mg/L	EPA Method 375.3
Cyanide (CN), Total	<0.02	0.02	mg/L	EPA Method 335.2
Total Dissolved Solids	1381	1	mg/L	EPA Method 160.1
pН	8.03			EPA Method 150.1

Approved by: Date:

P. O. BOX 2606 • FARMINGTON, NM 87499



Duplicate HWZ

LAB: (505) 325-5667

2-May-96

4644 10620

2-1000

18:35

OFF: (505) 325-8786

### **WATER ANALYSIS**

Attn:

Maureen Gannon

Company: PNM Gas Services

Address:

Alevardo Square, Mail Stop 0408

City, State: Albuquerque, NM 87158

PNM Gas Services - Cozzens B1

Project Name: **Project Location:** 

9604101835; MW-6

Sampled by: Analyzed by: MG/MS OSL/IML/MWL Date: Date: 10-Apr-96 Time:

Date:

COC No.:

Job No.:

Sample ID:

30-Apr-96

Sample Matrix:

Water

### Laboratory Analysis

		Detection	Unit of	Method
Parameter	Result	Limit	Measure	Methoa
Copper (Cu), Total	< 0.05	0.05	mg/L	EPA Method 220.1
Iron (Fe), Total	1.90	0.05	mg/L	EPA Method 236.1
Manganese (Mn), Total	16.6	0.05	mg/L	EPA Method 243.1
Zinc (Zn), Total	<0.05	0.05	mg/L	EPA Method 289.1
Chloride (Cl)	9.0	0.5	mg/L	EPA Method 325.3
Fluoride (F)	0.32	0.01	mg/L	EPA Method 340.2
Nitrate (NO3 as N)	0.16	0.05	mg/L	EPA Method 352.1
Sulfate (SO4)	1381	1	mg/L	EPA Method 375.3
Cyanide (CN), Total	<0.02	0.02	mg/L	EPA Method 335.2
Total Dissolved Solids	2298	1	mg/L	EPA Method 160.1
pH	6.95			EPA Method 150.1

Approved by:

LAB: (505) 325-5667

### **QUALITY ASSURANCE REPORT**

Water Analysis

Date:

30-Apr-96

Quality Control Sample

Parameter	Laboratory Identification	True Value	Analyzed Value	Units of Measure	% Diff	Limit % Diff
Copper, Cu	0422-QC	2.00	2.07	mg/L	3	10
Iron, Fe	0422-QC	2.00	2.14	mg/L	7	10
Manganese, Mn	0422-QC	1.00	0.98	mg/L	-2	10
Zinc, Zn	0422-QC	0.40	0.42	mg/L	5	10
Chloride, Cl	0437-QC	50.0	63.5	mg/L	7	10
Fluoride, F	IML-429	0.40	0.34	mg/L	-15	30
Nitrate, NO3 as N	IML-429	10.30	9.84	mg/L	-4	10
Sulfate, SO4	0456-QC	105	104	mg/L	-1	10
Cyanide, CN	MWL-502	0.20	0.19	mg/L	-6	16
Total Dissolved Solids	0443-QC	1661	1730	mg/L	4	10
рН	0456-QC	9.09	8.90		-2	5

Matrix Spike

Parameter	Laboratory Identification	Analyzed Value	Matrix Spike	Spike Volue	Units of Measure	Spike Recovery
Copper (Cu), Total	10620-4644	0.00	1.00	1,00	mg/L	100%
fron (Fe), Total	10620-4644	1.90	1.00	2.91	mg/L	100%
Manganese (Mn), Total	10620-4644	1.66	1,00	1.86	mg/L	70%
Zinc (Zn), Total	10620-4644	0.00	1.00	0.99	mg/L	99%

Method Blank

	Laboratory	Analyzed	Units of
Parameter	Identification	Value	Measure
Copper (Cu), Total	LF-Blank	<0.05	mg/L
Iron (Fe), Total	LF-Blank	<0.05	mg/L
Manganese (Mn), Total	LF-Blank	<0.05	mg/L
Zinc (Zn), Total	LF-Blank	<0.05	mg/L
Chloride, Cl	LF-Blank	<2 X DL	mg/L
Fluoride, F	LF-Blank	<0.01	mg/L
Mitrate, NO3 as N	LF-Blank	<0.05	mg/L
Sulfate, SO4	LF-Blank	<1	mg/L
Cyanide (CN), Total	LF-Blank	<0.02	mg/L
Total Dissolved Solids	LF-Blank	<1	mg/L

Date:

COC No.:

Sample No.

Job No.



OFF: (505) 325-8786

LAB: (505) 325-5667

30-Apr-96

4644

10616

2-1000

18:30

### **METALS ANALYSIS**

Attn:

Maureen Gannon

Company: PNM Gas Services

Address:

Alevardo Square, Mail Stop 0408

City, State: Albuquerque, NM 87158

Project Name: Project Location: PNM Gas Services - Cozzens B1 9604101830; MW-2

Sampled by:

MG/MS

Date: Date:

10-Apr-96 Time:

30-Apr-96

Analyzed by: Sample Matrix: MWL Water

### Laboratory Analysis

	T	Detection	Units of	
Parameter	Result	Limit	Measure	Method
Arsenic (As), Total	<0.002	0.10	mg/L	EPA Method 200.7
Barium (Ba), Total	3.80	0.005	mg/L	EPA Method 200.7
Cadmium (Cd), Total	0.003	0.002	mg/L	EPA Method 200.7
Chromium (Cr), Total	0.08	0.01	mg/L	EPA Method 200.7
Lead (Pb), Total	0.14	0.05	mg/L	EPA Method 200.7
Selenium (Se), Total	<0.002	0.002	mg/L	EPA Method 270.2
Silver (Ag), Total	<0.01	0.01	mg/L	EPA Method 200.7
Mercury (Hg), Total	0.0012	0.0004	mg/L	EPA Method 245.1

Approved by: Dare:

P. O. BOX 2606 • FARMINGTON, NM 87499

- Definere " But and Lausing land



I.AB: (505) 325-5667

23-Apr-96

4644

10616

2-1000

### POLYNUCLEAR AROMATIC HYDROCARBONS

Attn:

Maureen Gannon

Company: PNM Gas Services

Address:

City, State: Albuquerque, NM 87158

Alevardo Square, Mail Stop 0408

PNM Gas Services - Cozzens B1

Project Name: Project Location: Sampled by:

9604101830; MW-2

MG/MS

Date: Date: 10-Apr-96 Time:

Date:

Lab ID:

Job No.

Sample ID:

18:30

Analyzed by: Sample Matrix: ILFC Water 23-Apr-96

### Laboratory Analysis

Component	Result	Unit of Measure	Detection Limit	Unit of Measure
		,,		
Acenaphthene	<1	ug/L	1	ug/L
Acenaphthylene	<1	ug/L	1	ug/L
Benzo (a) anthracene	<1	ug/L	1	ug/L
Benzo (a) pyrene	<1	ug/L	1	ug/L
Pyrene	<1	ug/L	1	ug/L
Benzo (b) fluoranthene	<1	ug/L	1	ug/L
Benzo (ghi) perylene	<5	ug/L	5	ug/ <b>L</b>
Benzo (k) flouranthene	<1	ug/L	1	ug/L
Chrysene	<1	ug/L	1	ug/L
Dibenzo (a,h) anthrace	<5	ug/L	5	ug/L
Flouranthene	<1	ug/L	1	ug/L
Fluorene	<1	ug/L	1	ug/L
Indeno (1,2,3-cd) pyre	<5	ug/L	5	ug/L
Naphthalene	4	ug/L	1	ug/L
Phenanthrene	<1	ug/L	1	ug/L

Method - SW-846 EPA Method 8100 - Polynuclear Aromatic Hydrocarbons

Approved by:

P. O. BOX 2606 • FARMINGTON, NM 87499



Duplicate 4WZ LAB: (505) 325-5667

### POLYNUCLEAR AROMATIC HYDROCARBONS

Attn:

Maureen Gannon

Date:

23-Apr-96

Company: PNM Gas Services

Lab ID:

Sample ID:

4644 10620

Address:

Alevardo Square, Mail Stop 0408 City, State: Albuquerque, NM 87158

Job No.

2-1000

Project Name:

PNM Gas Services - Cozzens B1

Project Location:

9604101835; MW-6 MG/MS

Date:

10-Apr-96 Time:

18:35

Sampled by: Analyzed by:

ILFC

Date:

23-Apr-96

Sample Matrix:

Water

### Laboratory Analysis

	at	Unit of	Detection Limit	Unit of
Component	Result	Measure	Limit	Measure
Acenaphthene	<1	ug/L	1	ug/L
Acenaphthylene	<1	ug/L	1	ug/L
Benzo (a) anthracene	<1	ug/L	1	ug/L
Benzo (a) pyrene	<1	ug/L	1	ug/L
Pyrene	<1	ug/L	1	ug/L
Benzo (b) fluoranthene	<1	ug/L	1	ug/L
Benzo (ghi) perylene	<5	ug/L	5	ug/L
Benzo (k) flouranthene	<1	ug/L	1	ug/L
Chrysene	<1	ug/L	1	ug/L
Dibenzo (a,h) anthrace	<5	ug/L	5	ug/I.
Flouranthene	<1	ug/L	1	ug/L
Fluorene	<1	ug/L	1	ug/L
Indeno (1,2,3-cd) pyre	<5	ug/L	5	ug/L
Naphthalene	<1	ug/L	1	ug/L
Phenanthrene	<1	ug/L	1	ug/L

Method - SW-846 EPA Method 8100 - Polynuclear Aromatic Hydrocarbons

Approved by:

P. O. BOX 2606 • FARMINGTON, NM 87499

- Tronnorody Brinoing Endistry with the Engine Month-



LAB: (505) 325-5667

### QUALITY ASSURANCE REPORT

EPA Method 8100

Date:

23-Apr-96

Method Blank		Calibration Check		
Cemponent	Result	Unit of Measure	% RPD	Limit
Acenaphthene	<1	ug/L	11%	25%
Acenaphthylene	<1	ug/L	6%	25%
Benzo (a) anthracene	<1	ug/L	9%	25%
Benzo (a) pyrene	<1	ug/L	3%	25%
Pyrene	<1	ug/L	9%	25%
Benzo (b) fluoranthene	<1	ug/L	25%	25%
Benzo (ghi) perylene	<5	ug/L	5%	25%
Benzo (k) flouranthene	<1	ug/L	5%	25%
Chrysene	<1	ug/L	18%	25%
Dibenzo (a,h) anthrace	<5	ug/L	10%	25%
Flouranthene	<1	ug/L	5%	25%
Fluorene	<1	ug/L	1%	25%
Indeno (1,2,3-cd) pyre	<5	ug/L	2%	25%
Naphthalene	<1	ug/L	2%	25%
Phenanthrene	<1	ug/L	1%	25%

Matrix Spike

Component	1- Percent Recovered	2 - Percent Recovered	% RSD
Acenaphthene	34%	34%	0%
Pyrene	36%	34%	6%

Surrogate Recoveries

	\$1	S2	\$3	
Laboratory Identification	Mitrobenzene-dS	2-Fluorbiphenyl	Terphanyl-114	
10616-4644	85%	89%	80%	
10620-4644	84%	90%	81%	



LAB: (505) 325-5667

### AROMATIC VOLATILE ORGANICS

Attn:

Maureen Gannon

Company: PNM Gas Services

Address: Aleva

Alevardo Square, Mail Stop 0408

City, State: Albuquerque, NM 87158

Date:

12-Apr-96

COC No.:

4644

Sample No.

10615

Job No.

2-1000

Project Name:

PNM Gas Services - Cozzens B1

Project Location:

Type of Sample:

*9604101800; MW-1* MG/MS

Date:

10-Apr-96 Time:

18:00

Sampled by: Analyzed by:

DC *Liquid* 

Date:

11-Apr-96

Aromatic Volatile Organics

Component		Result	Units of Measure	Detection Limit	Units of Measure
Benzene		<0.2	ug/L	0.2	ug/L
Toluene		<0.2	ug/L	0.2	ug/L
Ethylbenzene		<0.2	ug/L	0.2	ug/L
m,p-Xylene		0.9	ug/L	0.2	ug/L
o-Xylene		<0.2	ug/L	0.2	ug/L
	TOTAL	0.9	ug/L		

Method - SW-846 EPA Method 8020 Aromatic Volatile Organics by Gas Chromatography

Approved by: )~{/
Date: 4/12/5

P. O. BOX 2606 • FARMINGTON, NM 87499

- TECHNOLOGY BLENDING INDUSTRY WHITE THE ANY TO SHE SEED



LAB: (505) 325-5667

### AROMATIC VOLATILE ORGANICS

· Attn:

Maureen Gannon

Company: PNM Gas Services

Address:

Alevardo Square, Mail Stop 0408

City, State: Albuquerque, NM 87158

Date:

12-Apr-96

COC No.:

4644

Sample No.

10616

Job No.

2-1000

Project Name:

PNM Gas Services - Cozzens B1

**Project Location:** Sampled by:

9604101830; MW-2

MG/MS

Date:

10-Apr-96 Time:

18:30

Analyzed by:

DC

Date:

11-Apr-96

Type of Sample:

Liquid

### Aromatic Volatile Organics

Companent		Result	Units of Measure	Detection Limit	Units of Meesure
Benzene		52.3	ug/L	0.2	ug/L
Toluene		10.6	ug/L	0.2	ug/L
Ethylbenzene		34.3	ug/L	0.2	ug/L
m,p-Xylene		519.1	ug/L	0.2	ug/L
o-Xylene •		123.2	ug/L	0.2	ug/L
	TOTAL	739.5	ug/L		

Method - SW-846 EPA Method 8020 Aromatic Voletile Organics by Gas Chromatography

Approved by:

P. O. BOX 2606 • FARMINGTON, NM 87499

- Transology Burnding Industry with the Environment -

Date:

COC No.:

Job No.

Sample No.



OFF: (505) 325-8786

LAB: (505) 325-5667

12-Apr-96

4644

10617

2-1000

9:30

### AROMATIC VOLATILE ORGANICS

Attn:

Maureen Gannon

Company: PNM Gas Services

Address:

Alevardo Square, Mail Stop 0408

City, State: Albuquerque, NM 87158

PNM Gas Services - Cozzens B1 9604110930; MW-3

Project Location: Sampled by:

Project Name:

MG/MS

Date:

Date:

11-Apr-96 Time:

11-Apr-96

Analyzed by: Type of Sample: DC Liquid

### Aromatic Volatile Organics

Component		Result	Units of Measure	Detection Limit	Units of Measure
Benzene		181.7	ug/L	0.2	ug/L
Toluene		26.3	ug/L	0.2	ug/L
Ethylbenzene		159.6	ug/L	0.2	ug/L
m,p-Xylene		651.2	ug/L	0.2	ug/L
o-Xylene		49.9	ug/L	0.2	ug/L
	TOTAL	1068.7	ug/L		

Method - SW-846 EPA Method 8020 Aromatic Volatile Organics by Gas Chromatography

Approved by: ) ~ 4/12/96

P. O. BOX 2606 • FARMINGTON, NM 87499

- TECHNOLOGY BUSINESS AND SECTION OF THE SECTION OF A SECTION OF THE SECTION OF T



LAB: (505) 325-5667

### AROMATIC VOLATILE ORGANICS

Attn:

Maureen Gannon

Company: PNM Gas Services

Address:

Alevardo Square, Mail Stop 0408

City, State: Albuquerque, NM 87158

Date:

12-Apr-96

COC No.:

4644

Sample No.

10618

Job No.

2-1000

Project Name:

PNM Gas Services - Cozzens B1

Project Location:

9604110945; MW-4

MG/MS

Date:

11-Apr-96 Time:

9:45

Sampled by: Analyzed by:

DC

Date:

11-Apr-96

· Type of Sample:

Liquid

### Aromatic Volatile Organics

Component		Result	Units of Measure	Detection Limit	Units of Measure
Benzene		<0.2	υg/L	0.2	ug/L
Toluene		<0.2	ug/L	0.2	ug/L
Ethylbenzene •		<0.2	ug/L	0.2	ug/L
m,p-Xylene		0.4	ug/L	0.2	ug/L
o-Xylene		<0.2	ug/L	0.2	ug/L
•	TOTAL	0.4	ug/L	<u> </u>	

Method - SW-846 EPA Method 8020 Aromatic Volatila Organics by Gas Chromatography

Approved by:

P. O. BOX 2606 • FARMINGTON, NM 87499

- Fecunology Brending Industry with the Fnuron want -



LAB: (505) 325-5667

### AROMATIC VOLATILE ORGANICS

Attn:

Maureen Gannon

Company: PNM Gas Services

Address:

Alevardo Square, Mail Stop 0408

City, State: Albuquerque, NM 87158

Date:

12-Apr-96

COC No.:

4644

Sample No.

10619

Job No.

2-1000

Project Name:

PNM Gas Services - Cozzens B1

**Project Location:** 

Type of Sample:

MG/MS

MS

9604111000; MW-5

Date:

11-Apr-96 Time:

10:00

Sampled by: Analyzed by:

DC *Liquid*  Date:

11-Apr-96

### Aromatic Volatile Organics

Component		Result	Units of Measure	Detection Limit	Units of Measure
Benzene		<0.2	ug/L	0.2	ug/L
Toluene		0.2	ug/L	0.2	ug/L
Ethylbenzene	1.	< 0.2	ug/L	0.2	ug/L
m,p-Xylene		0.4	ug/L	0.2	ug/L
o-Xylene		<0.2	ug/L	0.2	ug/L
	TOTAL	0.6	ug/L		

Method - SW-846 EPA Method 8020 Aromatic Volatila Organics by Gas Chromatography

Approved by: Date: 4/12/66

P. O. BOX 2606 • FARMINGTON, NM 87499

-Treinopolis Brenoing Problem and the flags of the re-



Duplicate HWZ LAB: (505) 325-5667

### AROMATIC VOLATILE ORGANICS

Attn:

Maureen Gannon

Company: PNM Gas Services

Address:

Alevardo Square, Mail Stop 0408

City, State: Albuquerque, NM 87158

PNM Gas Services - Cozzens B1

Project Name: Project Location: Sampled by:

9604101835; MW-6

MG/MS

Date:

10-Apr-96 Time:

Date:

COC No.:

Sample No.

Job No.

18:35

12-Apr-96

4644

10620

2-1000

Analyzed by: Type of Sample: DC Liquid Date:

11-Apr-96

Aromatic Volatile Organics

Component		Result	Units of Measure	Detection Limit	Units of Measure
Benzene		53.9	ug/L	0.2	ug/L
Toluene '		10.6	ug/L	0.2	ug/L
Ethylbenzene		36.6	ug/L	0.2	ug/L
m,p-Xylene		529.5	ug/L	0.2	ug/L
o-Xylene		124.9	ug/L	0.2	ug/L
	TOTAL	755.5	ug/L		

Method - SW-846 EPA Method 8020 Aromatic Volatile Organics by Gas Chromatography

Approved by: Da 4
Date: 4/12/96

P. O. BOX 2606 • FARMINGTON, NM 87499

- Tremoveds Bunding Industry with the Undergoven's -

Date:

COC No.:

Sample No.

Job No.



OFF: (505) 325-8786

LAB: (505) 325-5667

12-Apr-96

4644

10621

2-1000

### AROMATIC VOLATILE ORGANICS

Attn:

Maureen Gannon

Company: PNM Gas Services

Address:

Alevardo Square, Mail Stop 0408

City, State: Albuquerque, NM 87158

Project Name: **Project Location:**  PNM Gas Services - Cozzens B1 Trip Blank

Sampled by:

DC

Date: Date:

19-Mar-96 Time:

16:00

Analyzed by: Type of Sample: DC Liquid

11-Apr-96

### Aromatic Volatile Organics

Companent		Rosult	Units of Mossure	Detection Limit	Units of Meazure
Benzene		<0.2	ug/L	0.2	ug/L
Toluene		<0.2	ug/L	_0.2	ug/L
Ethylbenzene		<0.2	ug/L	0.2	ug/L
m,p-Xylene		0.8	ug/L	0.2	ug/L
o-Xylene		0.3	ug/L	0.2	ug/L
	TOTAL	1.1	ug/L		

Method - SW-846 EPA Method 8020 Aromatic Volatile Organics by Gas Chromatography

Approved by: )a

P. O. BOX 2606 • FARMINGTON, NM 87499

- Technology Bunding Industry with the Environment -



LAB: (505) 325-5667

### QUALITY ASSURANCE REPORT for EPA Method 8020

Date Analyzed: 11-Apr-96

Internal QC No.:

0444-STD

Surrogate QC No.:

0445-STD

Reference Standard QC No.:

0355-STD

Method Blank

		Units of
Analyte	Result	Measure
Average Amount of All Analytes In Blank	<0.2	ppb

Calibration Check

	Units of	True	Analyzed		
Analyte	Meesure	Value	Value	% Diff	Limit
Benzene	ppb	20.0	20.0	0	15%
Toluene	ppb	20.0	19.8	7	15%
Ethylbenzene	ppb	20.0	20.0	0	15%
m,p-Xylene	ppb	40.0	39.4	1	15%
o-Xylene	ppb	20.0	19.9	1	15%

Matrix Spike

Analyte	1- Percent Recovered	2 - Percent Recovered	Umit	%RSD	Umit
Benzene	111	113	(39-150)	2	20%
Toluene	111	114	(46-148)	2	20%
Ethylbenzene	. 111	114	(32-160)	2	20%
m,p-Xylene	107	112	(35-145)	3	20%
o-Xylene	105	107	(35-145)	1	20%

Surrogate Recoveries

	<b>S1</b>	\$2
	Percent	Percent
Laboratory Identification	Recovered	Recovered
Limit Percent Recovered	(70-130)	
10615-4644	95	
10616-4644	90	
10617-4644	89	
10618-4644	93	
10619-4644	94	
10620-4644	90	
10621-4644	93	

S1: Flourobenzene

P. O. BOX 2606 • FARMINGTON, NM 87499

ŀ

•

.:

505 325 6256

# CHAIN OF CUSTODY RECORD

Date: 4-11-96

Page \_\_

657 W. Maple • P. O. Box 2606 • Farmington NM 87499 LAB: (505) 325-5667 • FAX: (505) 325-6256

TECHNOLOGIES, LTD.

Name	Name Company Address City, State, Zip					
Company   PANS Gas Services   Doby 224-3763   Doby 224-3764	Company Address City, State, Zip		TF OT 8		PNM Gas Services	
Actions   Both W. Elm Street	Address City, State, Zip		IO4		Alverado Square, Mail Ste	op 0408
CON. State, To Fermington, NM 87401   Teleforch 10. SGE-949-2974   Telef	City, State, Zip		1531 34	<u> </u>	Albuquerque, NM 87158	
ANALYSIS PEQUESTED  ANALYS			<b>4</b>			elefax No.
ALCO STORES SANTE UNITED TO THE STORES SANTE UNI	Sampling Location:					
SAMPE WATER PRES.   SAMPE	COZZENS BI		£		ANALYSIS REQUE	ESTED
Sample   Color   Col			o 19	',		
SAMPLE LIBENTIFICATION    AND   AND	Sampler. Handulhauan 1827 7		Number Frence	0208 A		
94004101800 94004101820 94004101820 940041101930 94004111000 940041110000 940041110000 940041110000 940041110000 940041110000 940041110000 940041100000 94004110000 940041100000 940041100000 94004110000 940041100000 94004110000 940041100000 940041100000 940041100000 940041100000 940041100000 940041100000 940041100000 940041100000 940041100000 940041100000 940041100000 9400411000000 9400411000000 940041100000 940041100000 940041100000 9400411000000 9400411000000 9400411000000 9400411000000 9400411000000000 9400411000000 94004110000000000	IDENTIFICATION DA	MPLE MATRIX	RES.	3763 SATA3	200	LABID
4604101830  4604101830  460411000  4604110000  4604110000  4604110000  4604110000  4604110000  4604110000  4604110000  4604110000  4604110000  4604110000  4604110000  4604101835  4604101835  4604101835  4604101835  4604101835  4604101835  4604101835  4604101835  4604101835  4604101835  4604101835  4604101835  460410183  4604101835  4604101835  4604101835  4604101835  4604101835  4604101835  4604101835  4604101835  4604101835  4604101835  4604110000  4604134  460410183  4604101835		i l	34	×	748	10615-4644
46.04 104630  46.04 10000  46.04 10000  46.04 10000  46.04 10000  40.04 10000  40.04 10000  40.04 10000  40.04 10000  40.04 10 835  40.04 10 8	-2		576	×		7 9 90
460411000  4604101635  420 1004 3 X X X X X X X X X X X X X X X X X X			5 3 3Hc	×	_	41%
4604101635 4004101635	4		]			81901
96.04101835         (m. 3)/4 ft. 16e2 H20 Maue 1 X X X X X X X X X X X X X X X X X X	'n		- 1			5/90)
	9604101835			×		10620
	BLAUX	1600 HZO	Sue 1	7		1 17901
Date/Time 4/11/94, Received by:   And Hours   10 Working Days   Pecaline   Pase   Pecaline   Pase   Pecaline			_			
Date/Time   Date			+			
Date/Time   Date						
Date/Time Received by: 1 At Hours 10 Working Days Special Instructions: Results to be serviced by: 2448 Hours 10 Working Days Special Instructions: Results to be serviced by the Signature Must Accompany Request)	3	Date/Time 4/11/0/	R S S	aired by:		
And the first of t		Date/Time	Rex.	sived by:	A Mario	181
Plant Signature Must Accompany Request)  1 Rush 24-48 Hours 10 Working Days Special Instructions:  Results to be set to both parties.	(()) = / (m)	E 433		sived by:	)6	
MUNITY Date 4-11-96 Chent Signature Must Accompany Request)	Method of Shipment.		Rust			
	7	Date 4-11-96				Results to be sent to both parties.