	D7) DEPARTMENT OF THE INTERIOR				FORM APPROVED OMB NO. 1004-0135 Expires: July 31, 2010	
BUREAU OF LAND MANAGEMENT OCD Hobbs SUNDRY NOTICES AND REPORTS ON WELLS Do not use this form for proposals to drill or to re-enter an abandoned well. Use form 3160-3 (APD) for such proposals.				5. Lease Serial No. NMNM120908		
				6. If Indian, Allottee or Tribe Name		
SUBMIT IN TR	IPLICATE - Other instructio	ons on reverse side. HOB	BSOCD	7. If Unit or CA/Agree	ement, Name and/or No.	
1. Type of Well Image: Sign Oil Well Image: Sign Oil Well	her /	VAAA	1 9 2014	8. Well Name and No. KING TUT FEDE	RAL 2H	
2. Name of Operator COG PRODUCTION LLC	E-Mail: mreyes1@con	ncho.com		9. API Well No. 30-025-41558-0	0-X1	
3a. Address 2208 W MAIN STREET ARTESIA, NM 88210	3 F	b. Phone No. (include area coda) Ph: 575-748-6945	ECEIVED	10. Field and Pool, or COTTON DRAV		
4. Location of Well (Footage, Sec., 7	T., R., M., or Survey Description).			11. County or Parish,	and State	
Sec 30 T24S R32E NENW 190FNL 1650FWL 32.194962 N Lat, 103.717159 W Lon				LEA COUNTY, NM		
12. CHECK APP	ROPRIATE BOX(ES) TO I	NDICATE NATURE OF N	NOTICE, RE	EPORT, OR OTHE	R DATA	
TYPE OF SUBMISSION		TYPE OF	FACTION			
Notice of Intent	☐ Acidize ☐ Alter Casing	Deepen Fracture Treat	□ Producti □ Reclama	on (Start/Resume)	□ Water Shut-Off □ Well Integrity	
□ Subsequent Report	\Box Casing Repair	New Construction			Other	
Final Abandonment Notice	Change Plans	Plug and Abandon		arily Abandon	Önshore Order Varian ce	
13. Describe Proposed or Completed Op	Convert to Injection	Plug Back	U Water D			
following completion of the involved testing has been completed. Final A determined that the site is ready for f COG Production LLC respect original approved APD.	bandonment Notices shall be filed (final inspection.) fully requests approval to ad	only after all requirements, incluc	ling reclamatior	n, have been completed,	and the operator has	
Flex Hose Variance attached.						
	SEE	ATTACHED FOR				
	CON	DITIONS OF APPR	OVAL			
14. Thereby certify that the foregoing is	s true and correct.					
Commi	Electronic Submission #245 For COG PRC tted to AFMSS for processing	DUCTION LLC, sent to the	Hobbs	•		
Name(Printed/Typed) MAYTE X		ATORY ANA	. ,			
Signature (Electronic S	Date 05/09/2	Date 05/09/2014				
	THIS SPACE FOR	FEDERAL OR STATE	OFFICE US	ξE		
Approved By /s/ Chris V	Vells	Title Eng.			Date 5/9/14	
Conditions of approval, if any, are attached certify that the applicant holds legal or eq which would entitle the applicant to cond	ed. Approval of this notice does no uitable title to those rights in the su	t warrant or bject lease Office CFC	>			
Title 18 U.S.C. Section 1001 and Title 43 States any false, fictitious or fraudulent	U.S.C. Section 1212, make it a cri statements or representations as to	me for any person knowingly and any matter within its jurisdiction	l willfully to ma	ake to any department or	agency of the United	
** BLM REV		* BLM REVISED ** BLN 000 5/19/2014	I REVISED			
	,			MAT	9 2014	

Choke & Kill, BOP

•	
hoke & Kill, BOP	₽Mw™ Choke
Rotary hose	 Designed as a flexible to the choke manifol Tube: petroleum resi
Hydraulic hose	based drilling fluids Cover: ozone, petrole
lammer Unions	abrasion resistant Reinforcement: high
ndustrial hose	wire spiral layers Thermal Blanket: 150
Fire hose	continuous ratings, non-flammable, non-
Metal hose, xpansion Joints	Armor Wall: .144" Max Length: 150 feet
Ducting hose	-20 -29
utomotive hose	

Crimp Fittings & Machines Frac Fittings, Notched KCs. lam & Groove,

Universal, Shank Fittings

Valves

Black Pipe

uick Couplings

Gauges

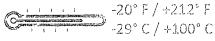
ielts, Sheaves, & Bushings

teel Adapters

rass Adapters

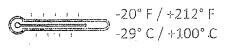
e & Kill

e connection d. stant for oil eum, and tensile steel 00° -conductive Ť



Mw BOP Control Line

For blowbut preventer lines. Tube: for hydraulic BOP actuation Thermal Blanket: 1500° continuous rating, non-flammable, non-conductive Armor Wall: .08" Popular with a larger hex and longer threads for easier installation of hammer unions.



North States					1
Item	ID inch	OD inch	() WP psi	Test psi	Weit
CK-48 Red	3	4.94	5,000	10,000	1 145
CK-56 Red	31/2	5.44			
CK-64 Red	<u>4</u> .	6.31			254
CK-48 Armor	3	6.5			
CK-56 Armor	31⁄2	7			131
CK-64 Armor	4	8			
CK-4810K Red	3	5.31		15.000	
CK-5610K Red	31/2	5.81	10,000 15,0		231
CK-6410K Red	<i>4</i> .	4.75			35.
CK-4810K Armor	3	6,5		115,000	
CK-5610K Armor	31/2	7			
CK-6410K Armor	4	8			

ST HOSE

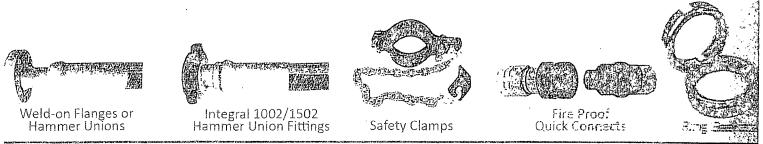
TTE TETTET I CALL AN ASPECT FOR BALLAR STATES

CHOKE AND KILL HOSE FIRE RESISTANT IN ISO 14693 H2S SOUR GAS ST

TIP ENONOURIESSUESS

ltem .	EO ID inch	DD inch	WP psi	Test psi	
BOP-16 Armor	1	2.06	5,000	10,000	
BOP-32 Armor	2	3.75			· · · · ·
BOP-16	1-	1.77			ار مر ام ار مر ام
BOP-32	2	3.09			<u>ب</u> جر ۲

Carbon or stainless steel nipples are available and 1/2", 3/4", 1-1/4", and 1-1/2" sizes are ave lebue to



Ą

www.midwesthose.com/oilfieldhose

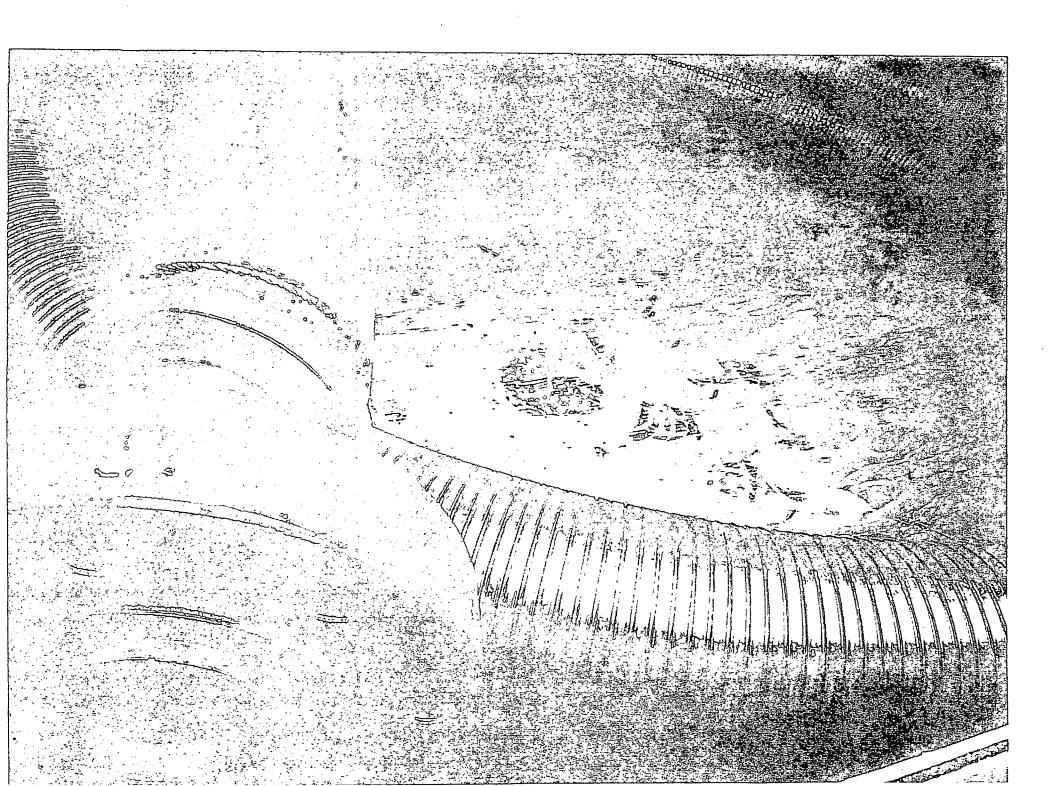
ł SMAGA WAYA TONY KELLINGTON ≫10Z/9/€ (рахонисту :paisel :5;8(] isjuouruo;) าวจะเกา เกษณ์การ 153 BHYDD THE LUTLICE CONTRACTOR par Pedaloann cheor and an array of the second second ; ; ; ; 5 S. S. 1150511 . . ļ ţ1 4 ų, \cdot

> N_{i}

LESS 1. 34 AMERICAN

<u>.</u>





<u>Co-Flex line</u> Conditions of Approval

Variance approved to use flex line from BOP to choke manifold. Check condition of flexible line from BOP to choke manifold, replace if exterior is damaged or if line fails test. Line to be as straight as possible with no hard bends and is to be anchored according to Manufacturer's requirements. The flexible hose can be exchanged with a hose of equal size and equal or greater pressure rating. Anchor requirements, specification sheet and hydrostatic pressure test certification matching the hose in service, to be onsite for review. If the BLM inspector questions the straightness of the hose, a BLM engineer will be contacted and will review in the field or via picture supplied by inspector to determine if changes are required (operator shall expect delays if this occurs).