Form 3160-3 FORM APPROVED OMB No. 1004-0137 (June 2015) Expires: January 31, 2018 **UNITED STATES** DEPARTMENT OF THE INTERIOR 5. Lease Serial No. BUREAU OF LAND MANAGEMENT APPLICATION FOR PERMIT TO DRILL OR REENTER 6. If Indian, Allotee or Tribe Name 7. If Unit or CA Agreement, Name and No. DRILL REENTER 1a. Type of work: 1b. Type of Well: Oil Well Gas Well Other 8. Lease Name and Well No. 1c. Type of Completion: Hydraulic Fracturing Single Zone Multiple Zone 2. Name of Operator 3a. Address 3b. Phone No. (include area code) 10. Field and Pool, or Exploratory 4. Location of Well (Report location clearly and in accordance with any State requirements.*) 11. Sec., T. R. M. or Blk. and Survey or Area At surface At proposed prod. zone 14. Distance in miles and direction from nearest town or post office* 12. County or Parish 13. State 15. Distance from proposed* 16. No of acres in lease 17. Spacing Unit dedicated to this well location to nearest property or lease line, ft. (Also to nearest drig. unit line, if any) 18. Distance from proposed location* 19. Proposed Depth 20. BLM/BIA Bond No. in file to nearest well, drilling, completed, applied for, on this lease, ft. 21. Elevations (Show whether DF, KDB, RT, GL, etc.) 22. Approximate date work will start* 23. Estimated duration 24. Attachments The following, completed in accordance with the requirements of Onshore Oil and Gas Order No. 1, and the Hydraulic Fracturing rule per 43 CFR 3162.3-3 (as applicable) 1. Well plat certified by a registered surveyor. 4. Bond to cover the operations unless covered by an existing bond on file (see 2. A Drilling Plan. Item 20 above). 3. A Surface Use Plan (if the location is on National Forest System Lands, the 5. Operator certification. 6. Such other site specific information and/or plans as may be requested by the SUPO must be filed with the appropriate Forest Service Office). 25. Signature Name (Printed/Typed) Date Title Approved by (Signature) Date Name (Printed/Typed) Title Office Application approval does not warrant or certify that the applicant holds legal or equitable title to those rights in the subject lease which would entitle the applicant to conduct operations thereon. Conditions of approval, if any, are attached. Title 18 U.S.C. Section 1001 and Title 43 U.S.C. Section 1212, make it a crime for any person knowingly and willfully to make to any department or agency

of the United States any false, fictitious or fraudulent statements or representations as to any matter within its jurisdiction



<u>District I</u> 1625 N. French Dr., Hobbs, NM 88240 Phone: (575) 393-6161 Fax: (575) 393-0720 District II 811 S. First St., Artesia, NM 88210 Phone: (575) 748-1283 Fax: (575) 748-9720

District III 1000 Rio Brazos Road, Aztec, NM 87410 Phone: (505) 334-6178 Fax: (505) 334-6170

1220 S. St. Francis Dr., Santa Fe, NM 87505 Phone: (505) 476-3460 Fax: (505) 476-3462

640

Infill

State of New Mexico Energy, Minerals & Natural Resources Department OIL CONSERVATION DIVISION 1220 South St. Francis Dr. Santa Fe, NM 87505

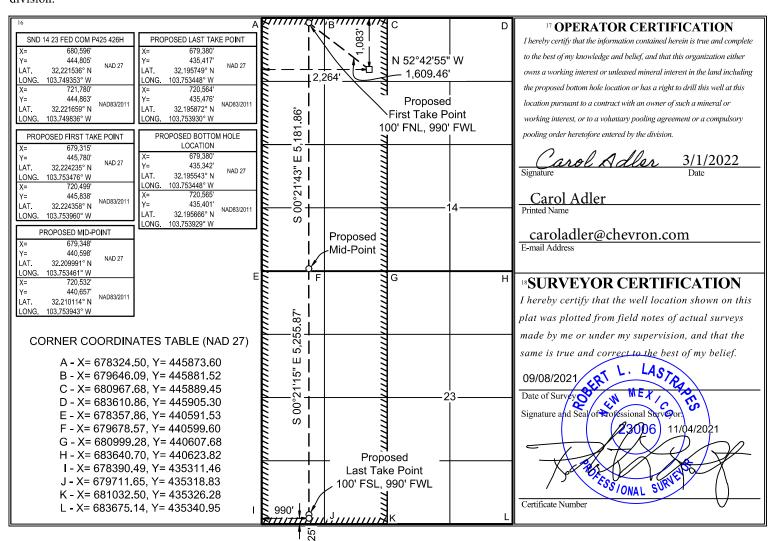
Form C-102 Revised August 1, 2011 Submit one copy to appropriate District Office

AMENDED REPORT

WELL LOCATION AND ACREAGE DEDICATION PLAT

	¹ API Num		² Pool C	ode	³ Pool Name									
30-0	15-5340)2	13367	7		COTT	ON DRAW;B	ONE SPRI	NG					
⁴ Proper			•	⁵ Property Name										
3337	85			SND 14 23 FED COM P425										
7 OGRI	D No.			⁸ Operator Name										
432	23			CHEVRON U.S.A. INC. 3552'										
¹⁰ Surface Location														
UL or lot no.	Section	Township	Range	Lot Idn	Feet from the	North/South line	Feet from the	East/West line		County				
С	14	24 SOUTH	31 EAST, N.M.P.M.		1083'	NORTH	2264'	WEST		EDDY				
	¹¹ Bottom Hole Location If Different From Surface													
UL or lot no.	Section	Township	Range	Lot Idn	Feet from the	North/South line	Feet from the	East/W	est line	County				
M	23	24 SOUTH	31 EAST, N.M.P.M.		25'	SOUTH	990'	WES	ST	EDDY				
12 Dedicated A	cres 13 Join	t or Infill	⁴ Consolidation Code 15	Order No.										

No allowable will be assigned to this completion until all interests have been consolidated or a non-standard unit has been approved by the division.



State of New Mexico Energy, Minerals and Natural Resources Department

Submit Electronically Via E-permitting

Oil Conservation Division 1220 South St. Francis Dr. Santa Fe, NM 87505

NATURAL GAS MANAGEMENT PLAN

This Natural Gas Management Plan must be submitted with each Application for Permit to Drill (APD) for a new or recompleted well.

Section 1 – Plan Description Effective May 25, 2021

I. Operator:Chevron USA	<u>Inc</u>	0	GRID:	4323	Date: _1_/_31	
II. Type: ⊠ Original □ Amend	dment due to \Box	19.15.27.9.D(6)(a) NMAC □ 19	9.15.27.9.D(6)(b)	NMAC □ Other.	
If Other, please describe:						
III. Well(s): Provide the followi be recompleted from a single we				ll or set of wells p	roposed to be drill	led or proposed to
Well Name	API	ULSTR	Footages	Anticipated Oil BBL/D	Anticipated Gas MCF/D	Anticipated Produced Water BBL/D
SND 14 23 FED COM 425H	Pending	UL:C, Sec 14, T24S-R31E	1082' FNL, 2239' FWL	2230 BBL/D	3980 MCF/D	3220 BBL/D
SND 14 23 FED COM 426H	Pending	UL:C, Sec 14, T24S-R31E	1083' FNL, 2264' FWL	2230 BBL/D	3980 MCF/D	3220 BBL/D
SND 14 23 FED COM 427H	Pending	UL:C, Sec 14, T24S-R31E	1082' FNL, 2289' FWL	2230 BBL/D	3980 MCF/D	3220 BBL/D
SND 14 23 FED COM 428H	Pending	UL:C, Sec 14, T24S-R31E	1083' FNL, 2314' FWL	2230 BBL/D	3980 MCF/D	3220 BBL/D
IV. Central Delivery Point Nan	ne: <u>S</u>	and Dunes CTB 1	2	[S	ee 19.15.27.9(D)(l) NMAC]

V. Anticipated Schedule: Provide the following information for each new or recompleted well or set of wells proposed to be drilled or proposed to be recompleted from a single well pad or connected to a central delivery point.

Well Name	API	Spud Date	TD Reached	Completion	Initial Flow	First Production
			Date	Commencement	Back Date	Date
				Date		
SND 14 23 FED COM 425H	Pending	1/29/2024	<u>N/A</u>	<u>N/A</u>	<u>N/A</u>	<u>N/A</u>
SND 14 23 FED COM 426H	Pending	<u>2/16/2024</u>	<u>N/A</u>	<u>N/A</u>	<u>N/A</u>	<u>N/A</u>
SND 14 23 FED COM 427H	Pending	<u>3/5/2024</u>	<u>N/A</u>	<u>N/A</u>	<u>N/A</u>	<u>N/A</u>
SND 14 23 FED COM 428H	Pending	<u>3/23/2024</u>	<u>N/A</u>	<u>N/A</u>	<u>N/A</u>	<u>N/A</u>

VI. Separation Equipment: ⊠ Attach a complete description of how Operator will size separation equipment to optimize gas capture.

VII. Operational Practices: ⊠ Attach a complete description of the actions Operator will take to comply with the requirements of Subsection A through F of 19.15.27.8 NMAC.

VIII. Best Management Practices: ⊠ Attach a complete description of Operator's best management practices to minimize venting during active and planned maintenance.

Section 2 – Enhanced Plan EFFECTIVE APRIL 1, 2022

Beginning April 1, 2022, an operator that is not in compliance with its statewide natural gas capture requirement for the applicable reporting area must complete this section.

☑ Operator certifies that it is not required to complete this section because Operator is in compliance with its statewide natural gas capture requirement for the applicable reporting area.

IX. Anticipated Natural Gas Production:

	Natural Gas Rate MCF/D	Gas for the First Year MCF

X. Natural Gas Gathering System (NGGS):

Operator	System	ULSTR of Tie-in	Anticipated Gathering Start Date	Available Maximum Daily Capacity of System Segment Tie-in

XI. Map. Attach an accurate and legible map depicting the location of the well(s), the anticipated pipeline route(s) connecting the
production operations to the existing or planned interconnect of the natural gas gathering system(s), and the maximum daily capacity of
the segment or portion of the natural gas gathering system(s) to which the well(s) will be connected.

XII. Line Capacity. The natural	gas gathering system] will □ will not	have capacity to	gather 100%	% of the anticipated	natural gas
production volume from the well	prior to the date of first	production.				

XIII. Line Pressure. Operator \square does \square does not anticipate that its existing well(s) connected to the same segment, or portion	on, of the
natural gas gathering system(s) described above will continue to meet anticipated increases in line pressure caused by the new	well(s).

ı	Ш.	Attacl	h (Operator	's ɒ	lan to	o manage	product	ion in	respons	e to 1	he in	creased	line 1	oressure

XIV. Confidentiality: \square Operator asserts confidentiality pursuant to Section 71-2-8 NMSA 1978 for the information pro-	vided in
Section 2 as provided in Paragraph (2) of Subsection D of 19.15.27.9 NMAC, and attaches a full description of the specific info	rmation
for which confidentiality is asserted and the basis for such assertion.	

(i)

Section 3 - Certifications <u>Effective May 25, 2021</u>

Operator certifies that, after reasonable inquiry and based on the available information at the time of submittal: 🗵 Operator will be able to connect the well(s) to a natural gas gathering system in the general area with sufficient capacity to transport one hundred percent of the anticipated volume of natural gas produced from the well(s) commencing on the date of first production, taking into account the current and anticipated volumes of produced natural gas from other wells connected to the pipeline gathering system: or ☐ Operator will not be able to connect to a natural gas gathering system in the general area with sufficient capacity to transport one hundred percent of the anticipated volume of natural gas produced from the well(s) commencing on the date of first production, taking into account the current and anticipated volumes of produced natural gas from other wells connected to the pipeline gathering system. If Operator checks this box, Operator will select one of the following: Well Shut-In. ☐ Operator will shut-in and not produce the well until it submits the certification required by Paragraph (4) of Subsection D of 19.15.27.9 NMAC; or Venting and Flaring Plan.

Operator has attached a venting and flaring plan that evaluates and selects one or more of the potential alternative beneficial uses for the natural gas until a natural gas gathering system is available, including: power generation on lease: (a) **(b)** power generation for grid; compression on lease; (c) (d) liquids removal on lease; reinjection for underground storage; (e) **(f)** reinjection for temporary storage; **(g)** reinjection for enhanced oil recovery; fuel cell production; and (h)

Section 4 - Notices

1. If, at any time after Operator submits this Natural Gas Management Plan and before the well is spud:

other alternative beneficial uses approved by the division.

- (a) Operator becomes aware that the natural gas gathering system it planned to connect the well(s) to has become unavailable or will not have capacity to transport one hundred percent of the production from the well(s), no later than 20 days after becoming aware of such information, Operator shall submit for OCD's approval a new or revised venting and flaring plan containing the information specified in Paragraph (5) of Subsection D of 19.15.27.9 NMAC; or
- (b) Operator becomes aware that it has, cumulatively for the year, become out of compliance with its baseline natural gas capture rate or natural gas capture requirement, no later than 20 days after becoming aware of such information, Operator shall submit for OCD's approval a new or revised Natural Gas Management Plan for each well it plans to spud during the next 90 days containing the information specified in Paragraph (2) of Subsection D of 19.15.27.9 NMAC, and shall file an update for each Natural Gas Management Plan until Operator is back in compliance with its baseline natural gas capture rate or natural gas capture requirement.
- 2. OCD may deny or conditionally approve an APD if Operator does not make a certification, fails to submit an adequate venting and flaring plan which includes alternative beneficial uses for the anticipated volume of natural gas produced, or if OCD determines that Operator will not have adequate natural gas takeaway capacity at the time a well will be spud.

I certify that, after reasonable inquiry, the statements in and attached to this Natural Gas Management Plan are true and correct to the best of my knowledge and acknowledge that a false statement may be subject to civil and criminal penalties under the Oil and Gas Act.

Signature: Cindy Her	rera-Murillo								
	Herrera-Murillo								
Title: Sr HS	E Regulatory affairs Coordinator								
E-mail Address:	of@chevron.com								
Date: 03/07/202	2								
Phone: 575-26	3-0431								
OIL CONSERVATION DIVISION (Only applicable when submitted as a standalone form)									
Approved By:									
Title:									
Approval Date:									
Conditions of Approval:									

VI. Separation Equipment:

Separation equipment installed at each Chevron facility is designed for maximum anticipated throughput and pressure to minimize waste. Separation equipment is designed and built according to ASME Sec VIII Div I to ensure gas is separated from liquid streams according to projected production.

VII./VIII. Operational & Best Management Practices:

- 1. General Requirements for Venting and Flaring of Natural Gas:
 - In all circumstances, Chevron will flare rather than vent unless flaring is technically infeasible and venting of natural gas will avoid a risk of an immediate and substantial adverse impact on safety, public health, or the environment.
 - Chevron installs and operates vapor recovery units (VRUs) in new facilities to minimize venting and flaring.
 If a VRU experiences operating issues, it is quickly assessed so that action can be taken to return the VRU to operation or, if necessary, facilities are shut-in to reduce the venting or flaring of natural gas.

2. During Drilling Operations:

- Flare stacks will be located a minimum of 110 feet from the nearest surface hole location.
- If an emergency or malfunction occurs, gas will be flared or vented to avoid a risk of an immediate and substantial adverse impact on public health, safety or the environment and be properly reported to the NMOCD pursuant to 19.15.27.8.G.
- Natural gas is captured or combusted if technically feasible using best industry practices and control technologies, such as the use of separators (e.g., Sand Commanders) during normal drilling and completions operations.

3. During Completions:

- Chevron typically does not complete traditional flowback, instead Chevron will flow produced oil, water, and gas to a centralized tank battery and continuously recover salable quality gas. If Chevron completes traditional flowback, Chevron conducts reduced emission completions as required by 40 CFR 60.5375a by routing gas to a gas flow line as soon as practicable once there is enough gas to operate a separator.
 Venting does not occur once there is enough gas to operate a separator
- Normally, during completions a flare is not on-site. A Snubbing Unit will have a flare on-site, and the flare volume will be estimated.
- If natural gas does not meet pipeline quality specification, the gas is sampled twice per week until the gas meets the specifications.

4. During Production:

- An audio, visual and olfactory (AVO) inspection will be performed daily (at minimum) for active wells and
 facilities to confirm that all production equipment is operating properly and there are no leaks or releases
 except as allowed in Subsection D of 19.15.27.8 NMAC. Inactive, temporarily abandoned, or shut-in wells
 and facilities will be inspected weekly. Inspection records will be kept for a minimum of five years and will
 be available upon request by the division.
- Monitor manual liquid unloading for wells on-site, takes all reasonable actions to achieve a stabilized rate
 and pressure at the earliest practical time and takes reasonable actions to minimize venting to the
 maximum extent practicable.
- In all circumstances, Chevron will flare rather than vent unless flaring is technically infeasible and venting of natural gas will avoid a risk of an immediate and substantial adverse impact on safety, public health, or the environment.
- Chevron's design for new facilities utilizes air-activated pneumatic controllers and pumps.
- If natural gas does not meet pipeline quality specification, the gas is sampled twice per week until the gas meets the specifications.
- Chevron does not produce oil or gas until all flowlines, tank batteries, and oil/gas takeaway are installed, tested, and determined operational.

5. Performance Standards

- Equipment installed at each facility is designed for maximum anticipated throughput and pressure to minimize waste. Tank pressure relief systems utilize a soft seated or metal seated PSVs, as appropriate, which are both designed to not leak.
- Flare stack has been designed for proper size and combustion efficiency. New flares will have a continuous pilot and will be located at least 100 feet from the well and storage tanks and will be securely anchored.
- New tanks will be equipped with an automatic gauging system.
- An audio, visual and olfactory (AVO) inspection will be performed daily (at minimum) for active wells and
 facilities to confirm that all production equipment is operating properly and there are no leaks or releases
 except as allowed in Subsection D of 19.15.27.8 NMAC. Inactive, temporarily abandoned, or shut-in wells
 and facilities will be inspected weekly. Inspection records will be kept for a minimum of five years and will
 be available upon request by the division.

6. Measurement or Estimation of Vented and Flared Natural Gas

- Chevron estimates or measures the volume of natural gas that is vented, flared, or beneficially used during drilling, operations, regardless of the reason or authorization for such venting or flaring.
- Where technically practicable, Chevron will install meters on flares installed after May 25, 2021. Meters will conform to industry standards. Bypassing the meter will only occur for inspecting and servicing of the meter.

Well Name: SND 14 23 FED COM P425 Well Number: 426H

BOP test. No BOP components nor any break will ever surpass 21 days between testing. A break test will consist of a 250 psi low / 5,000 psi high for 10 min each test against the connection that was broken when skidding the rig. Upon the first nipple up of the pad a full BOP test will be performed. A full BOP test will be completed prior to drilling the production liner hole sections, unless the BOP connection was not broken prior to drilling that hole section (example: drilling straight from production into production liner hole section). A break test will only be performed on operations where BLM documentation states a 5M or less BOP can be utilized. Break Tests will not be performed on Production hole sections. - Chevron requests a variance to use a FMC Technologies UH-S Multibowl wellhead, which will be run through the rig floor on surface casing. BOPE will be nippled up and tested after cementing surface casing. Subsequent tests will be performed as needed, not to exceed 30 days. The field report from FMC Technologies and BOP test information will be provided in a subsequent report at the end of the well. Please see the attached wellhead schematic. An installation manual has been placed on file with the BLM office and remains unchanged from previous submittal. All tests performed by third party. - Chevron also requests a variance to use a CoFlex hose with a metal protective covering that will be utilized between the BOP and Choke manifold. Please refer to the attached testing and specification documents.

Testing Procedure: Stack will be tested as specified in the attached testing requirements, upon NU and not to exceed 30 days. Test BOP from 250 psi to 5000 psi in Ram and 250 psi to 3500 psi in annular. BOP/BOPE will be tested by an independent service company to 250 psi low and a minimum of the high pressure indicated above. Batch drilling of the surface, intermediates, and production will take place. A full BOP test will be performed each hole section unless approval from the BLM is received otherwise. Flex choke hose will be used for all wells on the pad (see attached specs). BOP test will be conducted by a third party.

Choke Diagram Attachment:

D2.1a_BLM_5M_Choke_Manifold_Diagram_20210823122058.pdf

D2.2a_BLM_Choke_Hose_Test_Specs_and_Pressure_Test_Continental_20210823122144.pdf

BOP Diagram Attachment:

D2.1b_NM_Slim_Hole_Wellhead_6650_psi_UH_S_20210823122152.pdf

D2.3a_BLM_5M_Annular_10M_Rams_Stackup_and_Test_Plan_20210823122216.pdf

Break test Sundry Variance SND P425 20220219080412.pdf

Section 3 - Casing

Casing ID	String Type	Hole Size	Csg Size	Condition	Standard	Tapered String	Top Set MD	Bottom Set MD	Top Set TVD	Bottom Set TVD	Top Set MSL	Bottom Set MSL	Calculated casing length MD	Grade	Weight	Joint Type	Collapse SF	Burst SF	Joint SF Type	Joint SF	Body SF Type	Body SF
1	SURFACE	16	13.375	NEW	API	N	0	946	0	946	3552	2606	946	J-55	54.4	ST&C	3.91	1.98	BUOY	17.6 4	BUOY	1.55
2	INTERMED IATE	12.2 5	9.625	NEW	API	N	0	4600	0	4600	3544	-1048	4600	L-80	40	BUTT	2.24	2.34	BUOY	5.15	BUOY	4.98
3	INTERMED IATE	8.75	7.0	NEW	API	N	0	10116	0	9918	3544	-6366	10116	OTH ER	_	OTHER - BLUE	2.78	3.62	BUOY	3.23	BUOY	3.23
4	PRODUCTI ON	6.12 5	5.0	NEW	API	N	9816	10566	9566	10318	-6014	-6766		P- 110		OTHER - W513	2.14	3.45	BUOY	1.99	BUOY	3.12

Well Name: SND 14 23 FED COM P425

Well Number: 426H

Casing ID	String Type	Hole Size	Csg Size	Condition	Standard	Tapered String	Top Set MD	Bottom Set MD	Top Set TVD	Bottom Set TVD	Top Set MSL	Bottom Set MSL	Calculated casing length MD	Grade	Weight	Joint Type	Collapse SF	Burst SF	Joint SF Type	Joint SF	Body SF Type	Body SF
5	PRODUCTI ON	6.12 5	4.5	NEW	API	N	10566	20931	10318	10473	-6766	-6921	10365	P- 110		OTHER - W521	2.14	3.45	DRY	1.99	DRY	3.12

Casing	Attac	hments
--------	-------	--------

Casing ID: 1

String

SURFACE

Inspection Document:

Spec Document:

Tapered String Spec:

Casing Design Assumptions and Worksheet(s):

3.1_Surface_13.375_54.5ppf_J55_STC_20220219080526.pdf

Casing ID: 2

String

INTERMEDIATE

Inspection Document:

Spec Document:

Tapered String Spec:

Casing Design Assumptions and Worksheet(s):

 $3.2_Int._9.625_40.0lb_L80IC_BTC_20220304104825.pdf$

Well Name: SND 14 23 FED COM P425 Well Number: 426H

Casing ID: 3

String

INTERMEDIATE

Inspection Document:

Spec Document:

Tapered String Spec:

Casing Design Assumptions and Worksheet(s):

 $3.3_Prod1_7_29ppf_TN110SS_TSH_Blue_20220304104849.pdf$

Casing ID: 4

String

PRODUCTION

Inspection Document:

Spec Document:

Tapered String Spec:

Casing Design Assumptions and Worksheet(s):

3.4_Prod2.1_5_18ppf_P110_Flush_W513_20220304104904.pdf

Casing ID: 5

String

PRODUCTION

Inspection Document:

Spec Document:

Tapered String Spec:

Casing Design Assumptions and Worksheet(s):

 $3.5_Prod_2.2_4.5_11.6ppf_P110_TSH_W521_20220304104919.pdf$

Section 4 - Cement

Well Name: SND 14 23 FED COM P425 Well Number: 426H

String Type	Lead/Tail	Stage Tool Depth	Top MD	Bottom MD	Quantity(sx)	Yield	Density	Cu Ft	Excess%	Cement type	Additives
SURFACE	Lead		0	0	0	0	0	0	0	С	NONE
SURFACE	Tail		0	946	613	1.34	14.8	821	100	С	EXTENDER, ANTIFOAM, RETARDER
INTERMEDIATE	Lead		0	3600	641	2.29	11.5	1468	25	CLASS C	Extender, Antifoam, Retarder, Viscosifier
INTERMEDIATE	Tail		3600	4600	263	1.63	13.6	429	25	CLASS C	Extender, Antifoam, Retarder, Viscosifier
INTERMEDIATE	Lead		0	9116	598	2.64	11.5	1578	25	CLASS C	Extender, Antifoam, Retarder, Viscosifier
INTERMEDIATE	Tail		9116	1011 6	134	1.4	14.5	188	25	CLASS C	Extender, Antifoam, Retarder, Viscosifier
PRODUCTION	Lead		9816	2093 1	774	1.69	13.2	1308	25	Class H	Extender, Antifoam, Retarder, Viscosifier

Section 5 - Circulating Medium

Mud System Type: Closed

Will an air or gas system be Used? NO

Description of the equipment for the circulating system in accordance with Onshore Order #2:

Diagram of the equipment for the circulating system in accordance with Onshore Order #2:

Describe what will be on location to control well or mitigate other conditions: If an open reserve pit is not approved by OCD, a closed system will be used consisting of above ground steel tanks and all wastes accumulated during drilling operations will be contained in a portable trash cage and removed from location and deposited in an approved sanitary landfill. If an open reserve pit is in place, pit construction, operation, and closure will follow all applicable rules and regulation. Sanitary wastes will be contained in a chemical porta-toilet and then hauled to an approved sanitary landfill. All fluids and cuttings will be disposed of in accordance with New Mexico Oil Conservation Division rules and regulations. And transporting of E&P waste will follow EPA regulations and accompanying manifests.

Describe the mud monitoring system utilized: A mud test shall be performed every 24 hours after muddling up to determine, as applicable: density, viscosity, gel strength, filtration, and pH. Visual mud monitoring equipment shall be in place to detect volume changes indicating loss or gain of circulating fluid volume. When abnormal pressures are anticipated a PVT, stroke counter, flow sensor will be used to detect volume changes indicating loss or gain of circulating fluid volume in compliance with Onshore Order #2. A weighting agent and lost circulating material (LCM) will be onsite to mitigate pressure or lost circulation as hole conditions dictate.

Circulating Medium Table

Well Name: SND 14 23 FED COM P425 Well Number: 426H

Top Depth	Bottom Depth	Mud Type	Min Weight (lbs/gal)	Max Weight (lbs/gal)	Density (lbs/cu ft)	Gel Strength (lbs/100 sqft)	ЬН	Viscosity (CP)	Salinity (ppm)	Filtration (cc)	Additional Characteristics
1011	2093	OIL-BASED MUD	8.7	10							Viscosity 50-70 Filtrate 5-10 Due to wellbore stability, the mud program may exceed the MW weight window needed to maintain overburden of pore pressure.
4600	1011 6	OTHER: WBM/SALT- STURATED	8.7	9							Viscosity: 26-36 Filtrate: 15-25
0	946	SPUD MUD	8.3	8.9							Viscosity: 26-36 Filtrate: 15-25
946	4600	SALT SATURATED	8.9	10							Viscosity: 26-36 Filtrate: 15-25 10# MIN WILL BE UTILIZED IN THE SALT ZONE

Section 6 - Test, Logging, Coring

List of production tests including testing procedures, equipment and safety measures:

Production tests are not planned.

Logs run include: Gamma Ray Log, Directional Survey

Coring Operations are not planned.

List of open and cased hole logs run in the well:

GAMMA RAY LOG, MUD LOG/GEOLOGIC LITHOLOGY LOG, DIRECTIONAL SURVEY,

Coring operation description for the well:

NONE PLANNED

Section 7 - Pressure

Anticipated Bottom Hole Pressure: 5446 Anticipated Surface Pressure: 3141

Anticipated Bottom Hole Temperature(F): 180

Anticipated abnormal pressures, temperatures, or potential geologic hazards? NO

Describe:

Contingency Plans geoharzards description:

Contingency Plans geohazards

Well Name: SND 14 23 FED COM P425 Well Number: 426H

Hydrogen Sulfide drilling operations plan required? YES

Hydrogen sulfide drilling operations

D8.1_H2S_Contingency_Plan_20210823132430.pdf

Section 8 - Other Information

Proposed horizontal/directional/multi-lateral plan submission:

DefPlan100ft_SND1423FedComP425426H_R0_20220304092651.pdf SND_14_23_FED_COM_P425_426H_v3_20221130123735.pdf

Other proposed operations facets description:

- Authorization to use the spudder rig to spud the well and set surface and intermediate casing. The drilling rig will move in less than 90 days to continue drilling operations. Rig layouts attached.
- Authorization to batch drill all 4 sections. Surface, Intermediate, Production, and production (liner) sections.

Batch drilling will be employed whereby the drilling rig may drill a specific hole section on all wells prior to moving to the next hole section.

Shallow rig may be utilized to drill surface or intermediate sections. The production section will not be drilled by the shallow rig.

Wait on cement duration for surface and intermediate string(s) will be based on time for tail slurry to develop 500 psi compressive strength and will follow rules as laid out in Onshore Order 2

Other proposed operations facets attachment:

CUSA_Spudder_Rig_Data_20210916120314.pdf

D8.2_Rig_layout_20210823132532.pdf

Operational_Best_Management_Practices_V2_20210916120237.pdf

SND_14_23_FED_COM_P425_Gas_Management_Plan_20220304092849.pdf

Other Variance attachment:

Schlumberger

SND 14 23 Fed Com P425 426H R0 mdv 18Oct21 Proposal Geodetic Report

(Def Plan)

Report Date: October 20, 2021 - 11:03 AM Chevron NM, Eddy County (NAD 27 EZ) Client: Field: Structure / Slot: Chevron SND 14 23 Fed Com P425 Pad / 426H

SND 14 23 Fed Com P425 426H Well: Borehole SND 14 23 Fed Com P425 426H

Coordinate Reference System: Location Lat / Long:

Survey / DLS Computation: Vertical Section Azimuth: Vertical Section Origin: TVD Reference Datum: TVD Reference Elevation: Seabed / Ground Elevation:

Minimum Curvature / Lubinski 179.640 ° (Grid North) 0.000 ft, 0.000 ft

Easting

Latitude

(N/S ° ' ") (E/W ° ' ") 32 13 17.53 W 103 44 57.67

Longitude

RKB 3580,000 ft above MSL 3552.000 ft above MSL

UWI / API#: Unknown / Unknown Magnetic Declination: 6.496° SND 14 23 Fed Com P425 426H R0 mdv 18Oct21 Total Gravity Field Strength: 998.4295mgn (9.80665 Based) Survey Name: Survey Date: Tort / AHD / DDI / ERD Ratio: October 19, 2021 121.376 ° / 12128.089 ft / 6.468 / 1.155 Gravity Model: Total Magnetic Field Strength: GARM 47662.847 nT NAD27 New Mexico State Plane, Eastern Zone, US Feet N 32° 13' 17.53319", W 103° 44' 57.66555" Magnetic Dip Angle: Declination Date: 59.852° October 19, 2021 Location Grid N/E Y/X: CRS Grid Convergence Angle: Magnetic Declination Model: North Reference: N 444805.000 ftUS, E 680596.000 ftUS HDGM 2021 0.3114° Grid North Grid Convergence Used: Total Corr Mag North->Grid Grid Scale Factor: 0.99994645 0.3114° Version / Patch: 2.10.824.0 6.1843 ° North: Local Coord Referenced To: Well Head MD Incl Azim Grid TVD VSEC NS FW DI S Northing Comments (°/100ft) N/A (ftUS) 444805.00 (ftUS) 680596.00 (ft) 0.00 (°) 0.00 0.00 (ft) 0.00 (ft) 0.00 (ft) 0.00 (ft) 0.00 Surface 100.00 0.00 308.64 100.00 0.00 0.00 0.00 0.00 444805.00 200.00 300.00 200.00 300.00 444805.00 444805.00 308.64 0.00 0.00 0.00 0.00 0.00

Surface	0.00	0.00	0.00	0.00	0.00	0.00	0.00	N/A	444805.00	680596.00 N 32 13 17.53 W 103 44 57.67
	100.00	0.00	308.64	100.00	0.00	0.00	0.00	0.00	444805.00	680596.00 N 32 13 17.53 W 103 44 57.67
	200.00	0.00	308.64	200.00	0.00	0.00	0.00	0.00	444805.00	680596.00 N 32 13 17.53 W 103 44 57.67
	300.00	0.00	308.64	300.00	0.00	0.00	0.00	0.00	444805.00	680596.00 N 32 13 17.53 W 103 44 57.67
	400.00	0.00	308.64	400.00	0.00	0.00	0.00	0.00	444805.00	680596.00 N 32 13 17.53 W 103 44 57.67
	500.00	0.00	308.64	500.00	0.00	0.00	0.00	0.00	444805.00	680596.00 N 32 13 17.53 W 103 44 57.67
	600.00	0.00	308.64	600.00	0.00	0.00	0.00	0.00	444805.00	680596.00 N 32 13 17.53 W 103 44 57.67
Build 1.5°/100ft	700.00	0.00	308.64	700.00	0.00	0.00	0.00	0.00	444805.00	680596.00 N 32 13 17.53 W 103 44 57.67
Rustler (RSLR)	735.00	0.53	308.64	735.00	-0.10	0.10	-0.13	1.50	444805.10	680595.87 N 32 13 17.53 W 103 44 57.67
, ,	800.00	1.50	308.64	799.99	-0.82	0.82	-1.02	1.50	444805.82	680594.98 N 32 13 17.54 W 103 44 57.68
	900.00	3.00	308.64	899.91	-3.29	3.27	-4.09	1.50	444808.27	680591.91 N 32 13 17.57 W 103 44 57.71
Rustler Los	******									
Medaños	949.18	3.74	308.64	949.00	-5.11	5.07	-6.35	1.50	444810.07	680589.65 N 32 13 17.58 W 103 44 57.74
Member	0.10.10	0.7 7	000.07	0.10.00	0.77	0.07	0.00	7.00	777070.07	00000000 11 02 10 11.00 11 100 11 01.11
Wichiber	1000.00	4.50	308.64	999.69	-7.41	7.35	-9.20	1.50	444812.35	680586.80 N 32 13 17.61 W 103 44 57.77
Saldo (SLDO)	1044.47	5.17	308.64	1044.00	-9.77	9.69	-12.12	1.50	444814.69	680583.88 N 32 13 17.63 W 103 44 57.81
ourdo (OLDO)	1100.00	6.00	308.64	1099.27	-13.17	13.07	-16.34	1.50	444818.07	680579.66 N 32 13 17.66 W 103 44 57.85
	1200.00	7.50	308.64	1198.57	-20.57	20.41	-25.52	1.50	444825.40	680570.48 N 32 13 17.74 W 103 44 57.96
	1300.00	9.00	308.64	1297.54	-29.60	29.37	-36.73	1.50	444834.36	680559.27 N 32 13 17.83 W 103 44 58.09
	1400.00	10.50	308.64	1396.09	-40.25	39.94	-49.96	1.50	444844.94	680546.04 N 32 13 17.93 W 103 44 58.24
	1500.00	12.00	308.64	1494.16	-52.53	52.12	-65.20	1.50	444857.12	680530.81 N 32 13 18.05 W 103 44 58.42
	1600.00	13.50	308.64	1591.70	-66.42	65.90	-82.43	1.50	444870.90	680513.57 N 32 13 18.19 W 103 44 58.62
Hold	1699.74	15.00	308.64	1688.37	-81.87	81.23	-101.61	1.50	444886.23	680494.40 N 32 13 18.34 W 103 44 58.84
11010	1700.00	15.00	308.64	1688.62	-81.91	81.27	-101.66	0.00	444886.27	680494.35 N 32 13 18.34 W 103 44 58.84
	1800.00	15.00	308.64	1785.21	-98.20	97.43	-121.87	0.00	444902.43	680474.14 N 32 13 18.50 W 103 44 59.08
	1900.00	15.00	308.64	1881.80	-114.48	113.59	-142.08	0.00	444918.58	680453.93 N 32 13 18.66 W 103 44 59.31
	2000.00	15.00	308.64	1978.40	-130.77	129.75	-162.29	0.00	444934.74	680433.72 N 32 13 18.83 W 103 44 59.55
	2100.00	15.00	308.64	2074.99	-147.05	145.91	-182.50	0.00	444950.90	680413.51 N 32 13 18.99 W 103 44 59.78
	2200.00	15.00	308.64	2171.59	-163.33	162.06	-202.71	0.00	444967.06	680393.30 N 32 13 19.15 W 103 45 0.01
	2300.00	15.00	308.64	2268.18	-179.62	178.22	-222.92	0.00	444983.21	680373.09 N 32 13 19.31 W 103 45 0.01
	2400.00	15.00	308.64	2364.78	-195.90	194.38	-243.13	0.00	444999.37	680352.88 N 32 13 19.47 W 103 45 0.48
	2500.00	15.00	308.64	2461.37	-212.19	210.54	-263.34	0.00	445015.53	680332.67 N 32 13 19.63 W 103 45 0.72
	2600.00	15.00	308.64	2557.96	-212.19	226.70	-283.55	0.00	445031.68	680312.46 N 32 13 19.79 W 103 45 0.72
	2700.00	15.00	308.64	2654.56	-244.76	242.85	-303.76	0.00	445047.84	680292.25 N 32 13 19.95 W 103 45 1.19
	2800.00	15.00	308.64	2751.15	-244.76	259.01	-323.97	0.00	445064.00	680272.05 N 32 13 19.95 W 103 45 1.19
	2900.00	15.00	308.64	2847.75	-201.04	275.17	-344.18	0.00	445080.15	680251.84 N 32 13 20.27 W 103 45 1.65
			308.64	2944.34	-277.33			0.00		
Contile (CCTL)	3000.00 3036.92	15.00 15.00	308.64	2980.00	-293.61	291.33 297.29	-364.39 -371.85	0.00	445096.31 445102.28	680231.63 N 32 13 20.44 W 103 45 1.89 680224.17 N 32 13 20.49 W 103 45 1.98
Castile (CSTL)	3100.00	15.00	308.64	3040.94	-309.90	307.49	-377.85	0.00	445112.47	680211.42 N 32 13 20.60 W 103 45 2.12
			308.64	3137.53	-326.18	323.64	-404.81	0.00	445112.47	
	3200.00	15.00		3234.12	-342.47	339.80			445144.78	
	3300.00 3400.00	15.00 15.00	308.64 308.64	3330.72	-342.47 -358.75	355.96	-425.02 -445.23	0.00	445144.78	680171.00 N 32 13 20.92 W 103 45 2.59 680150.79 N 32 13 21.08 W 103 45 2.83
	3500.00	15.00	308.64	3427.31	-375.03	372.12	-465.45	0.00	445177.10	680130.58 N 32 13 21.24 W 103 45 3.06
	3600.00	15.00	308.64	3523.91	-391.32 -407.60	388.28 404.43	-485.66	0.00	445193.25 445209.41	680110.37 N 32 13 21.40 W 103 45 3.29 680090.16 N 32 13 21.56 W 103 45 3.53
	3700.00 3800.00	15.00 15.00	308.64 308.64	3620.50 3717.10	-423.89	420.59	-505.87 -526.08	0.00	445209.41	680090.16 N 32 13 21.56 W 103 45 3.53 680069.95 N 32 13 21.72 W 103 45 3.76
	3900.00			3813.69	-423.69	436.75				
		15.00	308.64				-546.29	0.00	445241.73 445257.88	680049.74 N 32 13 21.88 W 103 45 4.00
	4000.00	15.00	308.64	3910.29	-456.46	452.91	-566.50	0.00		680029.53 N 32 13 22.05 W 103 45 4.23 680009.33 N 32 13 22.21 W 103 45 4.47
	4100.00 4200.00	15.00 15.00	308.64 308.64	4006.88 4103.47	-472.74 -489.03	469.07 485.22	-586.71 -606.92	0.00	445274.04 445290.20	679989.12 N 32 13 22.37 W 103 45 4.47
	4300.00	15.00	308.64	4200.07	-469.03 -505.31	501.38	-627.13	0.00	445290.20	679968.91 N 32 13 22.53 W 103 45 4.70
	4400.00	15.00		4296.66	-521.60		-647.34	0.00	445322.51	
			308.64		-537.88	517.54		0.00		
	4500.00 4600.00	15.00 15.00	308.64 308.64	4393.26 4489.85	-557.66 -554.17	533.70 549.85	-667.55 -687.76	0.00	445338.67 445354.82	679928.49 N 32 13 22.85 W 103 45 5.40 679908.28 N 32 13 23.01 W 103 45 5.64
Lamar (LMAR)	4616.72	15.00	308.64	4506.00	-556.89	552.56	-691.14	0.00	445357.53	679904.90 N 32 13 23.04 W 103 45 5.68
Bell Canyon										
(BLCN)	4661.23	15.00	308.64	4549.00	-564.14	559.75	-700.14	0.00	445364.72	679895.90 N 32 13 23.11 W 103 45 5.78
(BLCIV)	4700.00	15.00	308.64	4586.45	-570.45	566.01	-707.97	0.00	445370.98	679888.07 N 32 13 23.17 W 103 45 5.87
	4800.00	15.00	308.64	4683.04	-586.73	582.17	-728.18	0.00	445387.14	679867.86 N 32 13 23.33 W 103 45 6.10
	4900.00	15.00	308.64	4779.63	-603.02	598.33	-748.39	0.00	445403.30	679847.65 N 32 13 23.49 W 103 45 6.34
	5000.00			4876.23	-619.30	614.49	-768.60	0.00	445419.45	679827.44 N 32 13 23.65 W 103 45 6.57
	5100.00	15.00 15.00	308.64 308.64	4972.82	-635.59	630.64	-788.81	0.00	445419.45	679807.23 N 32 13 23.82 W 103 45 6.81
	5200.00	15.00	308.64	5069.42	-651.87	646.80	-809.02	0.00	445451.77	679787.02 N 32 13 23.98 W 103 45 7.04
	5300.00	15.00	308.64	5166.01	-668.16	662.96	-829.23	0.00	445451.77	679766.81 N 32 13 24.14 W 103 45 7.28
	5400.00		308.64	5262.61	-684.44	679.12	-849.44	0.00	445484.08	
	5500.00	15.00 15.00	308.64	5359.20	-700.73	695.28	-869.65	0.00	445500.24	679746.60 N 32 13 24.30 W 103 45 7.51 679726.40 N 32 13 24.46 W 103 45 7.74
Cham. Cam.	5500.00	15.00	308.64	5359.20		095.28	-809.00	0.00	445500.24	6/9/20.40 N 32 13 24.46 W 103 45 7.74
Cherry Canyon (CRCN)	5571.23	15.00	308.64	5428.00	-712.33	706.79	-884.05	0.00	445511.75	679712.00 N 32 13 24.57 W 103 45 7.91
	5600.00	15.00	308.64	5455.79	-717.01	711.43	-889.86	0.00	445516.39	679706.19 N 32 13 24.62 W 103 45 7.98
	5700.00	15.00	308.64	5552.39	-733.30	727.59	-910.07	0.00	445532.55	679685.98 N 32 13 24.78 W 103 45 8.21
	5800.00	15.00	308.64	5648.98	-749.58	743.75	-930.28	0.00	445548.71	679665.77 N 32 13 24.94 W 103 45 8.45
	5900.00	15.00	308.64	5745.58	-765.87	759.91	-950.49	0.00	445564.87	679645.56 N 32 13 25.10 W 103 45 8.68
	6000.00	15.00	308.64	5842.17	-782.15	776.07	-970.70	0.00	445581.02	679625.35 N 32 13 25.26 W 103 45 8.92
	6100.00	15.00	308.64	5938.77	-798.43	792.22	-990.92	0.00	445597.18	679605.14 N 32 13 25.43 W 103 45 9.15
	6200.00	15.00	308.64	6035.36	-814.72	808.38	-1011.13	0.00	445613.34	679584.93 N 32 13 25.59 W 103 45 9.38
	6300.00	15.00	308.64	6131.95	-831.00	824.54	-1031.34	0.00	445629.49	679564.72 N 32 13 25.75 W 103 45 9.62
	6400.00	15.00	308.64	6228.55	-847.29	840.70	-1051.55	0.00	445645.65	679544.51 N 32 13 25.91 W 103 45 9.85
	6500.00	15.00	308.64	6325.14	-863.57	856.86	-1071.76	0.00	445661.81	679524.30 N 32 13 26.07 W 103 45 10.09
Drop .75°/100ft	6530.19	15.00	308.64	6354.30	-868.49	861.73	-1077.86	0.00	445666.69	679518.20 N 32 13 26.12 W 103 45 10.16

Color	Comments	MD	Incl	Azim Grid	TVD	VSEC	NS	EW	DLS	Northing	Easting Latitude Longitude
Company	Comments							(ft) -1091 73			
Reference of the company of the comp		6700.00	13.72	308.64	6518.81	-894.99	888.03	-1110.75	0.75	445692.98	679485.31 N 32 13 26.38 W 103 45 10.54
March Marc	Brushy Canyon										
1 1-25	(BCN)										
1968 1969											
Total		7100.00	10.72	308.64	6909.69	-948.28	940.91	-1176.89	0.75	445745.85	679419.18 N 32 13 26.91 W 103 45 11.31
Professor Prof											
700.00		7400.00	8.47	308.64	7205.48	-979.76	972.14	-1215.95	0.75	445777.08	679380.12 N 32 13 27.22 W 103 45 11.76
1985 1985											
PRODUCT 1.90		7700.00	6.22	308.64	7502.99	-1003.90	996.09	-1245.92	0.75	445801.04	679350.15 N 32 13 27.46 W 103 45 12.11
Mail											
1900-000 2-77		8000.00	3.97	308.64	7801.79	-1020.68	1012.74	-1266.73	0.75	445817.68	679329.34 N 32 13 27.62 W 103 45 12.35
BIRDOR 177											
SSILO 0.20 3064 807.38 1 100.23 100.48 1 100.48		8300.00	1.72	308.64	8101.40	-1030.06	1022.04	-1278.37	0.75	445826.99	679317.70 N 32 13 27.72 W 103 45 12.48
March Marc											
Section Sect	Hold Vertical										
Second S		8582.64	0.00	308.64	8384.00	-1032.23	1024.20	-1281.07	0.00	445829.14	679315.00 N 32 13 27.74 W 103 45 12.51
AMPS March		8600.00	0.00	308.64	8401.36	-1032.23	1024.20	-1281.07	0.00	445829.14	679315.00 N 32 13 27.74 W 103 45 12.51
\$70,000		8636.64	0.00	308.64	8438.00	-1032.23	1024.20	-1281.07	0.00	445829.14	679315.00 N 32 13 27.74 W 103 45 12.51
BROOLD	(AVV)										679315.00 N 32 13 27.74 W 103 45 12.51
900.00 0.00 386.64 801.35 -100.223 1034.07 -100.00 44882.14 679316.00 N 251.27.74 W1084.525 (AVA)											
James Markov		9000.00	0.00	308.64	8801.36	-1032.23	1024.20	-1281.07	0.00	445829.14	679315.00 N 32 13 27.74 W 103 45 12.51
Septe (Septer 1900)	Lower Avalon										
9200.00 0.00 306.64 901.52 -1002.25 1024.00 -1281.07 0.00 44692.14 97815.00 N. 22 127.74 W 1034 51.25 1 90.00 10.00 306.64 901.52 -1002.25 1024.00 -1281.07 0.00 44692.14 97815.00 N. 22 127.74 W 1034 51.25 1 90.00 10.00 306.64 901.52 -1002.25 1024.00 -1281.07 0.00 44692.14 97815.00 N. 22 127.74 W 1034 51.25 1 90.00 10.00 306.64 901.52 -1002.25 1024.00 -1281.07 0.00 44692.14 97815.00 N. 22 127.74 W 1034 51.25 1 90.00 10.00 306.64 901.52 -1002.25 1024.00 -1281.07 0.00 44692.14 97815.00 N. 22 127.74 W 1034 51.25 1 90.00 10.00 306.64 901.52 -1002.25 1024.00 -1281.07 0.00 44692.14 97815.00 N. 22 127.74 W 1034 51.25 1 90.00 10.00 306.64 901.52 -1002.25 1024.00 -1281.07 0.00 44692.14 97815.00 N. 22 127.74 W 1034 51.25 1 90.00 10.00 306.64 901.52 -1002.25 1024.00 -1281.07 0.00 44692.14 97815.00 N. 22 127.74 W 1034 51.25 1 90.00 10.00 306.64 901.52 -1002.25 1024.00 -1281.07 0.00 44692.14 97815.00 N. 22 127.74 W 1034 51.25 1 90.00 10.00 306.64 901.52 -1002.25 1024.00 -1281.07 0.00 44692.14 97815.00 N. 22 127.74 W 1034 51.25 1 90.00 10.00 306.64 901.52 -1002.25 1024.00 -1281.07 0.00 44692.14 97815.00 N. 22 12.77 W 1034 51.25 1 90.00 10.00 306.64 901.52 -1002.25 1024.00 -1281.07 0.00 44692.14 97815.00 N. 22 12.77 W 1034 51.25 1 90.00 10.00 306.64 901.52 -1002.25 1024.00 -1281.07 0.00 44692.14 97815.00 N. 22 12.77 W 1034 51.25 1 90.00 10.00 306.64 901.52 -1002.25 1024.00 -1281.07 0.00 44692.14 97815.00 N. 22 12.77 W 1034 51.25 1 90.00 10.00 306.64 901.52 -1002.25 1024.00 -1281.07 0.00 44692.14 97815.00 N. 22 12.77 W 1034 51.25 1 90.00 10.00 306.64 901.52 -1002.25 1024.00 10.00 306.64 901.52 -1002.25 1024.00 10.00 306.64 901.52 -1002.25 1024.00 306											
94000 0.03 308.64 901.36 - 1002.23 1024.20 - 1281.07 0.00 445829.14 679515.00 N 32 13 7.74 W 103 4 12.55 M 100 100 100 100 100 100 100 100 100 1											
Process Proc						-1032.23					679315.00 N 32 13 27.74 W 103 45 12.51
Fire Bone 9600 64											
First Bone 9800.00	First Bone										
Fire Expers		9620.64	0.00	308.64	9422.00	-1032.23	1024.20	-1281.07	0.00	445829.14	679315.00 N 32 13 27.74 W 103 45 12.51
First Expos Segregation S	(1 53)										679315.00 N 32 13 27.74 W 103 45 12.51
Servey Lover 9888.64 0.00 308.64 9891.00 -1032.23 1024.20 -1281.07 0.00 44529.14 678015.00 N 21 927.74 V103 61.25 1024.20 -1281.07 0.00 44529.14 678015.00 N 32 13 27.14 V103 61.25 1024.20 -1281.07 0.00 44529.14 678015.00 N 32 13 27.14 V103 61.25 1024.20 -1281.07 0.00 44529.14 678015.00 N 32 13 27.14 V103 61.25 1024.20 -1281.07 0.00 44529.14 678015.00 N 32 13 27.14 V103 61.25 1024.20 -1281.07 0.00 44529.14 678015.00 N 32 13 27.14 V103 61.25 1024.20 -1281.07 0.00 44529.14 678015.00 N 32 13 27.14 V103 61.25 1024.20 -1281.07 0.00 44529.14 678015.00 N 32 13 27.14 V103 61.25 1024.20 -1281.07 0.00 44529.14 678015.00 N 32 13 27.14 V103 61.25 1024.20 0.00	First Bone	9800.00	0.00	308.64	9601.36	-1032.23	1024.20	-1281.07	0.00	445829.14	679315.00 N 32 13 27.74 W 103 45 12.51
98000 0 0.00 326.64 9791.36 1-1032.23 1004.20 1-1281.07 0.00 44692.14 67815.00 N 213.277.4 V 103.65.12 1004.00 1.00 1.00 1.00 1.00 1.00 1.00 1		9889.64	0.00	308.64	9691.00	-1032.23	1024.20	-1281.07	0.00	445829.14	679315.00 N 32 13 27.74 W 103 45 12.51
Build (1971)001 10000 0.00 326.44 891.36 1.032.23 1004.20 1.281.07 0.00 44822.14 678015.00 N. 21.327.44 Virgo 45.12.55 Virgo 45.12.55	(FBL)	0000 00	0.00	209.64	0701.26	1022.22	1024.20	1201.07	0.00	445920.14	670345 00 N 32 42 27 74 W 403 45 42 54
Build 1971/1001 1011668 0.00 388.64 9918.04 - 1032.23 1024.20 - 1281.07 0.00 44582.14 678315.00 N 32 13 27.74 W 103 41 25 5											
Second Bane 10200.00 8.33 178.64 10031.07 -1026.16 1018.15 -1281.03 10.00 445823.10 679315.04 N 32 1327.68 W 1034 512.51	Puild 10°/100ft										
Signey (Jupper 1230) 38 1.37 779.64 10031.00 -1020.08 1072.05 -1220.07 1000 446977.00 67031.01 N. 25.127.05 1003.01 1003.0	Build 10 / 1001t										
SBU		10230 38	11 37	179.64	10031.00	-1020 98	1012 95	-1281 00	10.00	445817.00	670315.07 N 32.13.27.63 W 103.45.12.51
FFP Cross 1055.6 of 23.89 779.64 1075.0 rt .993.13 975.10 .1280.76 10.00 445780.06 679315.31 N 2 1327.25 W 104 51.25 10.00 10.											
Bone Spring 10377 79	FTP Cross										
10400.00 28.33 179.64 10774.04 99.08 17 90.06 12 90.05 12 90.05 12 90.00 44570.65 6 F3915.43 N 32 13 22.06 M 1034 51.25 1050.00 38.33 179.64 10340.05 8-80.18 832.15 -1279.86 10.00 44597.11 679316.21 N 32 13 22.84 W 1034 51.25 1050.00 6 83.33 179.64 10400.65 9 70.00 7 72.04 -1279.86 10.00 44597.11 679316.21 N 32 13 22.84 W 1034 51.25 1050.00 6 83.33 179.64 10400.65 9 70.00 7 72.04 -1279.86 10.00 44597.76 F3917.28 N 32 13 22.84 W 1034 51.25 1050.00 8 9.00 1070.00 8 9.00 179.64 10450.51 6 F00.02 8 82.00 1 1279.79 10.00 445467.76 F3917.28 N 32 13 22.84 W 1034 51.25 1050.00 10 1000.00 8 9.00 1 179.64 10491.70 -400.13 452.11 -1277.46 10.00 44567.20 679316.81 N 32 13 22.24 W 1034 51.25 10 1000.00 8 9.00 1 179.64 10491.12 -379.55 36 379.3 -1276.30 0.00 44507.20 679316.81 N 32 13 22.24 W 1034 51.25 11 1200.00 8 9.91 179.64 10491.27 -279.55 26 79.39 -1276.30 0.00 44507.20 679316.81 N 32 13 22.24 W 1034 51.25 11 1200.00 8 9.91 179.64 10491.27 -279.55 26 740.00 44507.20 679316.81 N 32 13 22.22 W 1034 51.25 11 1200.00 8 9.91 179.64 10491.27 -279.55 26 740 4 1276.50 0.00 44507.20 679316.81 N 32 13 22.22 W 1034 51.25 11 1200.00 8 9.91 179.64 10491.72 -279.55 26 740 4 1276.50 0.00 44507.20 6 F3913.77 N 32 13 20.22 W 1034 51.25 11 1200.00 8 9.91 179.64 10491.72 -279.55 26 740 4 1276.50 0.00 44507.20 6 F3913.77 N 32 13 20.22 W 1034 51.25 11 1200.00 8 9.91 179.64 10491.72 -279.55 26 740 4 1276.50 0.00 44507.20 6 F3913.77 N 32 13 20.22 W 1034 51.25 11 1200.00 8 9.91 179.64 10491.72 -279.55 26 740 4 1276.50 0.00 444772.94 6 F392.00 N 32 13 13 13 13 13 13 13 13 13 13 13 13 13	Bone Spring										
19500.00	Upper Target 2										
10700.00 58.33 179.64 10405.69 -760.07 752.04 -1279.35 10.00 44567.00 679316.72 N 32 13 25.04 W 1040 51 10600.00 78.33 179.64 10479.16 -570.14 567.02 -1278.19 10.00 44567.6 679317.20 N 32 13 24.04 W 1045 12.51 1000 1000 1000 1000 1000 1000 1000 1		10500.00	38.33	179.64	10273.40	-908.71	900.69	-1280.29	10.00	445705.64	679315.78 N 32 13 26.51 W 103 45 12.51
16800.00 68.33 179.64 10490.51 -670.82 662.80 -1278.79 10.00 44597.76 679317.28 N 32 13 22.4 lb W100.48 12.55 1100.00 48.53 179.64 10490.76 -755.14 675.12 -1278.19 10.00 44597.29 679317.88 N 32 13 22.21 W100.48 12.55 1100.00 48.50 179.64 10490.76 -755.14 679.39 -1277.65 10.00 44597.29 679318.51 N 32 13 22.23 W100.48 12.55 1100.00 48.50 179.64 10491.03 47.55 1100.00 48.50 179.64 10491.03 47.55 1100.00 48.50 179.64 10491.03 47.55 1100.00 48.50 179.64 10491.03 47.55 1100.00 48.50 179.64 10491.03 47.55 1100.00 48.50 179.64 10491.03 47.55 1100.00 48.50 179.64 10491.03 47.55 1100.00 48.50 179.64 10491.03 47.55 1100.00 48.50 179.64 10491.03 47.55 1100.00 48.50 179.64 10491.03 47.55 1100.00 48.50 179.64 10491.03 47.55 1100.00 48.50 179.64 10491.03 47.55 1100.00 48.50 179.64 10491.03 47.55 1100.00 48.50 179.64 10491.03 47.55 1100.00 48.91 179.64 10491.03 47.55 1100.00 48.50 179.65 1100.00 48.50 179.65 1100.00 48.50 179.65 1100.00 48.50 179.65 1100.00 48.50 179.65 1100.00 48.50 179.65 1100.00 48.50 179.65 1100.00 48.50 179.65 1100.00 48.50 179.65 1100.00 48.50 179.65 1100.00 48.50 179.65 1100.00 48.50 179.65 1100.00 48.50 179.65 1100.00 48.50 179.65 1100.00 48.50 179.65 110											
Landing Point 11015.81 89.91 179.64 10490.76 475.94 467.93 1-277.65 10.00 44527.290 679318.61 N 32 13 2.22.23 W 103 45 12.55 11100.00 89.91 179.64 10491.12 -375.95 367.93 1-276.93 0.00 44507.291 679318.61 N 32 13 2.22.23 W 103 45 12.55 11100.00 89.91 179.64 10491.27 -375.95 267.93 1-276.93 0.00 44507.292 679319.77 N 32 13 20.23 W 103 45 12.55 11100.00 89.91 179.64 10491.62 175.95 167.94 1-275.67 0.00 44407.293 67932.01 N 32 13 19.26 W 103 45 12.55 11100.00 89.91 179.64 10491.88 124.05 132.05 11270.00 44407.295 67932.23 N 32 13 16.27 W 103 45 12.55 11100.00 89.91 179.64 10491.88 124.05 132.05 1272.51 0.00 44407.295 67932.23 N 32 13 16.28 W 103 45 12.55 11100.00 89.91 179.64 10492.83 32 40.05 132.05 1272.51 0.00 44407.296 67932.23 N 32 13 14.22 W 103 45 12.55 11100.00 89.91 179.64 10492.83 32 40.05 132.05 1272.51 0.00 44407.296 67932.25 N 32 13 14.22 W 103 45 12.55 11100.00 89.91 179.64 10492.83 32 40.05 132.05 1272.51 0.00 44407.297 67932.49 N 32 13 13.33 W 103 45 12.55 12000.00 89.91 179.64 10492.83 32 40.05 132.05 1271.25 0.00 44407.299 67932.25 N 32 13 13.23 W 103 45 12.55 12000.00 89.91 179.64 10492.83 52.05 132.05 132.05 1271.25 0.00 44407.299 67932.25 N 32 13 13.23 W 103 45 12.55 12000.00 89.91 179.64 10492.83 52.05 132.05 132.05 132.05 0 132.05 0 132.05 132.05 0 1		10800.00	68.33	179.64	10450.51	-670.82	662.80	-1278.79	10.00	445467.76	679317.28 N 32 13 24.16 W 103 45 12.51
Landing Point 11016.81 89.91 179.64 10491.00 -460.13 452.11 -1277.45 10.00 44527.90 679318.61 N 3213.22.08 W 103.4512.55 11200.00 89.91 179.64 10491.27 -275.95 267.93 -1276.93 0.00 44507.29 679319.77 N 3213.20.25 W 103.4512.55 11200.00 89.91 179.64 10491.57 -75.95 67.94 -1275.67 0.00 444672.93 67932.00 N 3213.19.27 W 103.4512.55 11200.00 89.91 179.64 10491.57 -75.95 67.94 -1275.04 0.00 444672.93 67932.03 N 3213.16.27 W 103.4512.55 11200.00 89.91 179.64 10491.68 124.05 -132.06 -1273.78 0.00 444672.93 67932.23 N 3213.16.29 W 103.4512.55 11200.00 89.91 179.64 10491.88 124.05 -132.06 -1273.78 0.00 444672.93 67932.25 N 3213.16.29 W 103.4512.55 11200.00 89.91 179.64 10492.33 424.05 -332.05 -1274.88 0.00 444672.95 67932.25 N 3213.16.29 W 103.4512.55 11200.00 89.91 179.64 10492.83 624.05 -632.05 -1276.89 0.00 444472.99 67932.45 N 3213.13.33 W 103.4512.55 11200.00 89.91 179.64 10492.83 624.05 -632.05 -1276.62 0.00 444472.99 67932.65 N 3213.13.33 W 103.4512.55 11200.00 89.91 179.64 10492.83 624.05 -632.05 -1276.62 0.00 444472.99 67932.65 N 3213.13.33 W 103.4512.55 11200.00 89.91 179.64 10492.83 824.05 -832.04 -1286.89 0.00 444672.99 67932.65 N 3213.13.55 W 103.4512.55 11200.00 89.91 179.64 10492.83 824.05 -832.04 -1286.89 0.00 444672.99 67932.65 N 3213.13.55 W 103.4512.55 1200.00 89.91 179.64 10492.83 824.05 -832.04 -1286.80 0.00 444672.99 67932.65 N 3213.13.55 W 103.4512.65 1200.00 89.91 179.64 10492.83 824.05 -832.04 -1286.80 0.00 444672.99 67932.65 N 3213.13.55 W 103.4512.65 W 103											
11200.00 89.91 179.64 10491.27 -275.95 267.93 1-276.30 0.00 445072.92 67391.977 N 2213.20.25 V 1703.45 12.55 11400.00 89.91 179.64 10491.57 -75.95 67.94 1-275.64 0.00 444872.93 67392.00 N 32.13 19.26 V 103.45 12.55 11400.00 89.91 179.64 10491.73 24.05 -32.06 1-273.78 0.00 444772.94 67392.16 N 32.13 17.28 V 103.45 12.55 11600.00 89.91 179.64 10491.88 12.40.5 -132.06 1-273.78 0.00 444672.95 67392.23 N 32.13 16.29 V 103.45 12.55 11600.00 89.91 179.64 10491.88 12.40.5 -132.06 1-273.78 0.00 444672.95 67392.23 N 32.13 16.29 V 103.45 12.55 11600.00 89.91 179.64 10492.13 32.40.65 -322.06 1-273.78 0.00 44472.96 67392.23 N 32.13 16.29 V 103.45 12.55 11600.00 89.91 179.64 10492.13 32.40.65 32.20.65 1272.75 0.00 44472.96 67392.23 N 32.13 16.29 V 103.45 12.55 12.00 0.00 42.00 12.00	Landing Point	11015.81	89.91	179.64	10491.00	-460.13	452.11	-1277.46	10.00	445257.09	679318.61 N 32 13 22.08 W 103 45 12.51
11300.00 89.91 179.64 10491.57 -75.95 67.94 -1275.67 0.00 444872.93 67932.04 N 32 13 18.27 W 103 45 12.55 1150.00 89.91 179.64 10491.57 -75.95 67.94 -1275.67 0.00 444872.93 67932.04 N 32 13 18.27 W 103 45 12.55 1150.00 89.91 179.64 10491.88 124.05 -132.06 -1273.74 0.00 444672.95 67932.30 N 32 13 18.27 W 103 45 12.55 1170.00 89.91 179.64 10492.03 224.05 -332.06 -1273.14 0.00 444672.96 67932.23 N 32 13 16.29 W 103 45 12.55 11800.00 89.91 179.64 10492.03 224.05 -332.06 -1273.14 0.00 444672.96 67932.23 N 32 13 16.32 W 103 45 12.55 11800.00 89.91 179.64 10492.03 224.05 -332.05 -1272.61 0.00 444472.96 67932.23 N 32 13 16.32 W 103 45 12.55 11800.00 89.91 179.64 10492.03 244.05 -432.05 -1271.65 0.00 444472.97 67932.46 N 32 13 13.32 W 103 45 12.55 1200.00 89.91 179.64 10492.48 524.05 -552.05 -1271.62 0.00 444472.99 67932.65 N 32 13 12.34 W 103 45 12.55 1200.00 89.91 179.64 10492.65 624.05 -532.05 -1271.62 0.00 444472.99 67932.65 N 32 13 13.33 W 103 45 12.55 1200.00 89.91 179.64 10492.65 624.05 -632.05 -1271.62 0.00 444472.99 67932.65 N 32 13 13.03 W 103 45 12.55 1200.00 89.91 179.64 10492.65 624.05 -732.05 1200.00 89.91 179.64 10492.65 624.05 -732.05 1200.00 89.91 179.64 10492.65 624.05 -732.05 1200.00 89.91 179.64 10492.65 624.05 -732.05 1200.00 89.91 179.64 10492.65 624.05 -732.05 1200.00 89.91 179.64 10492.65 624.05 624.05 632.05 1200.00 89.91 179.64 10492.65 624.05 624.05 632.05 1200.00 89.91 179.64 10492.65 624.05 624.05 632.05 1200.00 89.91 179.64 10492.65 624.05 6											
11500.00 89.91 179.64 10491.73 24.05 132.06 -127.47 18 0.00 444772.94 679321.66 N 2313 17.28 W 103 45 12.55 11700.00 89.91 179.64 10492.18 324.05 132.06 1273.14 0.00 444672.95 679322.93 N 3213 16.31 W 103 45 12.55 11900.00 89.91 179.64 10492.18 324.05 132.05 1271.25 1 0.00 44472.96 679322.95 N 3213 16.31 W 103 45 12.55 11900.00 89.91 179.64 10492.48 524.05 132.06 1271.25 0.00 44472.98 679324.91 N 32 13 13.33 W 103 45 12.55 12000.00 89.91 179.64 10492.48 524.05 132.05 12700.00 89.91 179.64 10492.48 524.05 12000.00 89.91 179.64 10492.78 724.05 12000.00 89.91 179.64 10492.78 724.05 12000.00 89.91 179.64 10492.78 724.05 12000.00 89.91 179.64 10492.78 724.05 12000.00 89.91 179.64 10492.78 724.05 12000.00 89.91 179.64 10492.78 724.05 12000.00 89.91 179.64 10492.78 724.05 12000.00 89.91 179.64 10492.78 12000.00 89.91 179.64 10492.78 12000.00 89.91 179.64 10492.78 12000.00 89.91 179.64 10492.78 12000.00 89.91 179.64 10492.78 12000.00 89.91 179.64 10493.08 92.00 12000.00 89.91 179.64 10493.08 92.00 12000.00 89.91 179.64 10493.08 92.00 12000.00 89.91 179.64 10493.08 92.00 12000.00 89.91 179.64 10493.08 92.00 12000.00 89.91 179.64 10493.08 92.00 12000.00 89.91 179.64 10493.08 92.00 12000.00 89.91 179.64 10493.08 92.00 12000.00 89.91 179.64 10493.08 120000.00 89.91 179.64 10493.08 120000.00 89		11300.00	89.91	179.64	10491.42	-175.95	167.94	-1275.67	0.00	444972.93	679320.40 N 32 13 19.26 W 103 45 12.50
11600.00 89.91 179.64 10491.88 124.05 -132.06 -1273.78 0.00 444672.95 679322.93 N 2313 16.29 W 103 45 12.55 11800.00 89.91 179.64 10492.03 224.05 -232.06 1277.14 0.00 444472.96 679322.95 N 2313 16.29 W 103 45 12.55 11800.00 89.91 179.64 10492.33 424.05 -132.05 -1271.88 0.00 444372.97 679324.96 N 2313 14.32 W 103 45 12.55 12000.00 89.91 179.64 10492.86 524.05 -532.05 -1271.89 0.00 444372.97 679324.98 N 2313 15.32 W 103 45 12.55 12000.00 89.91 179.64 10492.87 724.05 -732.05 -1271.25 0.00 44472.99 679325.68 N 2313 11.32 W 103 45 12.55 12000.00 89.91 179.64 10492.87 724.05 -732.05 -1270.62 0.00 444772.99 679325.68 N 2313 10.38 W 103 45 12.45 12000.00 89.91 179.64 10492.83 824.05 -832.04 -1269.99 0.00 444072.99 679325.68 N 2313 10.38 W 103 45 12.45 12000.00 89.91 179.64 10492.83 824.05 -832.04 -1269.93 0.00 449373.00 679326.71 N 2313 9.37 W 103 45 12.45 12000.00 89.91 179.64 10492.83 824.05 -832.04 -1268.73 0.00 443973.00 679326.71 N 2313 8.38 W 103 45 12.45 12000.00 89.91 179.64 10493.23 1024.05 -1332.04 -1268.73 0.00 443973.00 679326.71 N 2313 8.38 W 103 45 12.45 12000.00 89.91 179.64 10493.23 1024.05 -1332.04 -1268.73 0.00 443973.00 679326.71 N 2313 8.38 W 103 45 12.45 12000.00 89.91 179.64 10493.23 1024.05 -1332.04 -1267.47 0.00 443973.03 679322.94 N 2313 6.40 W 103 45 12.45 12000.00 89.91 179.64 10493.35 1224.05 -1332.04 -1266.24 0.00 443973.03 679329.87 N 2313 7.38 W 103 45 12.45 12000.00 89.91 179.64 10493.83 1124.05 -1332.03 -1266.20 0.00 443973.03 679329.87 N 2313 7.38 W 103 45 12.45 12000.00 89.91 179.64 10493.83 1424.05 -1332.03 -1266.20 0.00 443973.03 679329.87 N 2313 7.38 W 103 45 12.45 12000.00 89.91 179.64 10493.83 1424.05 -1332.03 1266.20 0.00 443973.03 679329.87 N 2313 6.40 W 103 45 12.45 12000.00 89.91 179.64 10494.84 1624.05 -1332.03 1264.44 0.00 443973.03 679333.13 N 23 12 4.44 W 103 45 12.45 12000.00 89.91 179.64 10494.84 1624.05 -1332.03 1264.44 0.00 443973.00 679333.13 N 23 12 5.54 W 103 45 12.45 12000.00 89.91 179.64 10494.84 1624.05 -1332.03 1264.44 0.00 443973.00 679333.13 N 23 12 5.54 W 10											
11800.00 89.91 179.64 10492.18 324.05 -332.05 -1272.51 0.00 444772.95 679323.56 N 32 13 14.32 W 103 45 12.55 11900.00 89.91 179.64 10492.48 524.05 -432.05 -1271.25 0.00 444772.99 679324.19 N 32 13 13.33 W 103 45 12.55 12100.00 89.91 179.64 10492.63 624.05 -632.05 -1270.62 0.00 444772.99 679324.82 N 32 13 11.53 W 103 45 12.55 1200.00 89.91 179.64 10492.63 624.05 -632.05 -1270.62 0.00 444772.99 679324.82 N 32 13 11.55 W 103 45 12.45 12300.00 89.91 179.64 10492.78 724.05 -732.05 -1268.99 0.00 444772.99 679326.08 N 32 13 11.55 W 103 45 12.45 12300.00 89.91 179.64 10492.93 824.05 -832.04 -1268.96 0.00 443073.00 67932.74 N 32 13 8.38 W 103 45 12.45 12500.00 89.91 179.64 10493.08 924.05 -932.04 -1268.73 0.00 443073.00 67932.74 N 32 13 8.38 W 103 45 12.45 12500.00 89.91 179.64 10493.23 1024.05 -132.04 -1268.73 0.00 443073.00 67932.79 N 32 13 7.39 W 103 45 12.45 12500.00 89.91 179.64 10493.28 1124.05 -132.04 -1267.47 0.00 443673.03 67932.96 N 32 13 7.39 W 103 45 12.45 12500.00 89.91 179.64 10493.53 1224.05 -132.04 -1267.47 0.00 443673.03 67932.80 N 32 13 6.40 W 103 45 12.45 12500.00 89.91 179.64 10493.53 1224.05 -132.04 -1268.04 0.00 443673.03 67932.92 N 32 13 5.41 W 103 45 12.45 12500.00 89.91 179.64 10493.83 1324.05 -1332.03 -1268.20 0.00 443473.04 679332.87 N 32 13 5.41 W 103 45 12.45 12500.00 89.91 179.64 10493.83 1224.05 -132.04 -1268.04 0.00 443673.03 679333.05 N 32 13 5.44 W 103 45 12.45 12500.00 89.91 179.64 10493.83 1224.05 -1532.03 -1268.20 0.00 442073.05 679333.05 N 32 13 3.43 W 103 45 12.45 12500.00 89.91 179.64 10493.83 1224.05 -1532.03 -1268.90 0.00 442073.05 679333.05 N 32 13 3.44 W 103 45 12.45 12500.00 89.91 179.64 10494.83 1224.05 -1532.03 -1264.94 0.00 442073.05 679333.05 N 32 13 3.44 W 103 45 12.45 12500.00 89.91 179.64 10494.83 1224.05 -1532.03 -1264.94 0.00 442073.05 679333.05 N 32 13 13.45 W 103 45 12.45 12500.00 89.91 179.64 10494.83 1224.05 -1332.02 -1265.05 0.00 442073.05 679333.05 N 32 13 13.45 W 103 45 12.45 12500.00 89.91 179.64 10494.58 1224.05 -1262.05 0.00 442073.05 679333.05 N 32 13 13.4		11600.00	89.91	179.64	10491.88	124.05	-132.06	-1273.78	0.00	444672.95	679322.30 N 32 13 16.29 W 103 45 12.50
11900.00 89.91 179.64 10492.48 524.05 -432.05 -1271.25 0.00 444772.99 679324.82 N 32 13 12.34 W 103 45 12.55 1200.00 89.91 179.64 10492.63 624.05 -632.05 -1270.62 0.00 444172.99 679326.85 N 32 13 12.34 W 103 45 12.55 1200.00 89.91 179.64 10492.78 724.05 -732.05 -1269.99 0.00 444072.99 679326.85 N 32 13 10.36 W 103 45 12.45 1200.00 89.91 179.64 10492.93 824.05 -832.04 -1269.39 0.00 444072.99 679326.71 N 32 13 0.35 W 103 45 12.45 1200.00 89.91 179.64 10493.08 924.05 -932.04 -1268.73 0.00 443973.00 679326.71 N 32 13 0.35 W 103 45 12.45 1260.00 89.91 179.64 10493.23 1024.05 -1032.04 -1268.10 0.00 443773.02 679327.34 N 32 13 8.38 W 103 45 12.45 1260.00 89.91 179.64 10493.38 1124.05 -1132.04 -1267.47 0.00 443673.03 679328.60 N 32 13 6.40 W 103 45 12.45 1260.00 89.91 179.64 10493.53 1224.05 -1332.04 -1266.84 0.00 443573.03 679328.60 N 32 13 6.40 W 103 45 12.45 1260.00 89.91 179.64 10493.53 1224.05 -1332.03 -1266.20 0.00 443573.03 679328.80 N 32 13 6.40 W 103 45 12.45 1260.00 89.91 179.64 10493.68 1324.05 -1332.03 -1266.20 0.00 44373.04 679328.81 N 32 13 5.44 W 103 45 12.45 1260.00 89.91 179.64 10493.68 1324.05 -1332.03 -1266.20 0.00 44373.05 679330.50 N 32 13 4.24 W 103 45 12.45 1300.00 89.91 179.64 10493.83 1424.05 -1432.03 -1266.57 0.00 44373.04 679328.81 N 32 13 5.44 W 103 45 12.45 1300.00 89.91 179.64 10493.98 1524.05 -1432.03 -1266.30 0.00 44373.06 679331.13 N 32 13 2.44 W 103 45 12.45 1300.00 89.91 179.64 10494.28 1724.05 -1732.02 -1266.60 0.00 44273.09 679333.20 N 32 13 3.44 W 103 45 12.45 1300.00 89.91 179.64 10494.28 1724.05 -1732.02 -1266.60 0.00 44273.09 679333.13 N 32 13 13.04 W 103 45 12.45 1300.00 89.91 179.64 10494.58 1204.05 -1320.02 -1266.00 0.00 44273.09 679333.13 N 32 12 5.65 W 103 45 12.45 1300.00 89.91 179.64 10494.58 1204.05 -1320.02 -1266.00 0.00 44273.09 679333.28 N 32 13 13.04 W 103 45 12.45 1300.00 89.91 179.64 10494.58 1204.05 -1262.03 -1266.50 0.00 44273.09 679333.28 N 32 12 6.65 W 103 45 12.45 1300.00 89.91 179.64 10494.58 1204.05 -1262.05 0.00 0.00 44273.09 67933.88 N 32 12 6.65 W 103 45											
12100.00 89.91 179.64 10492.63 624.05 -632.05 -1270.62 0.00 444172.99 67932.64 N 32 13 11.35 W 103 45 12.45 12300.00 89.91 179.64 10492.93 824.05 -832.04 -1289.36 0.00 449373.00 67932.67 N 32 13 9.37 W 103 45 12.45 12400.00 89.91 179.64 10493.32 1024.05 -932.04 -1288.10 0.00 443873.01 67932.79 N 32 13 9.37 W 103 45 12.45 12500.00 89.91 179.64 10493.33 1024.05 -1032.04 -1288.10 0.00 443873.03 67932.97 N 32 13 7.39 W 103 45 12.45 12500.00 89.91 179.64 10493.38 1124.05 -1232.04 -1268.68 0.00 443873.03 67932.97 N 32 13 7.39 W 103 45 12.45 12500.00 89.91 179.64 10493.38 1224.05 -1232.04 -1266.84 0.00 443873.03 67932.92 N 32 13 5.41 W 103 45 12.45 12500.00 89.91 179.64 10493.88 1324.05 -1332.03 -1266.84 0.00 443873.03 67932.92 N 32 13 5.41 W 103 45 12.45 12500.00 89.91 179.64 10493.89 1324.05 -1332.03 -1266.20 0.00 443873.03 67932.93 N 32 13 4.42 W 103 45 12.45 12500.00 89.91 179.64 10493.89 152.40 13200.00 89.91 179.64 10493.89 152.40 13200.00 89.91 179.64 10493.89 152.40 13200.00 89.91 179.64 10493.89 152.40 13200.00 89.91 179.64 10493.89 152.40 13200.00 89.91 179.64 10493.89 152.40 13200.00 89.91 179.64 10493.89 152.40 1724.05 1732.00 1268.36 0.00 443973.06 679331.75 N 32 13 14.5 W 103 45 12.45 13200.00 89.91 179.64 10494.43 1824.05 1732.00 1268.36 0.00 443973.06 679331.75 N 32 13 14.5 W 103 45 12.45 13200.00 89.91 179.64 10494.89 1724.05 1732.00 1263.05 0.00 442973.06 679333.20 N 32 12 54.4 W 103 45 12.45 13200.00 89.91 179.64 10494.89 1224.05 1732.00 1263.05 0.00 442973.06 679333.20 N 32 12 54.4 W 103 45 12.45 13200.00 89.91 179.64 10494.89 1224.05 1263.05 0.00 442973.06 679333.20 N 32 12 54.4 W 103 45 12.45 13200.00 89.91 179.64 10494.89 1224.05 1263.05 0.00 42273.30 679333.20 N 32 12 54.5 W 103 45 12.45 13200.00 89.91 179.64 10494.88 1224.05 1263.05 0.00 42273.30 679333.20 N 32 12 55.5 W 103 45 12.45 13200.00 89.91 179.64 10494.88 1224.05 1252.00 1263.05 0.00 42273.13 679333.00 N 32 12 55.5 W 103 45 12.45 13200.00 89.91 179.64 10494.88 1224.05 1252.00 1263.05 0.00 42273.13 679333.00 N 32 12 55.5 W 103 45 12.45		11900.00	89.91	179.64	10492.33	424.05	-432.05	-1271.88	0.00	444372.97	679324.19 N 32 13 13.33 W 103 45 12.50
12200.00 89.91 179.64 10492.78 724.05 -732.05 -1269.99 0.00 444077.99 679326.08 N 32 13 10.36 W 103 45 12.48 12400.00 89.91 179.64 10493.08 924.05 -932.04 -1268.73 0.00 443973.01 679327.37 N 32 13 8.38 W 103 45 12.48 12600.00 89.91 179.64 10493.28 1024.05 -1032.04 -1268.73 0.00 443873.01 679327.37 N 32 13 8.38 W 103 45 12.48 12600.00 89.91 179.64 10493.83 1124.05 -1132.04 -1267.47 0.00 4436773.03 679328.60 N 32 13 7.39 W 103 45 12.48 12600.00 89.91 179.64 10493.83 1224.05 -1332.03 -1266.20 0.00 4436773.03 679328.60 N 32 13 5.41 W 103 45 12.48 12600.00 89.91 179.64 10493.88 1324.05 -1332.03 -1266.20 0.00 443673.03 679329.24 N 32 13 5.41 W 103 45 12.48 12600.00 89.91 179.64 10493.88 1324.05 -1432.03 -1266.20 0.00 443673.03 679332.67 N 32 13 4.42 W 103 45 12.48 12600.00 89.91 179.64 10493.88 1244.05 -1432.03 -1266.25 0.00 443673.03 679330.51 N 32 13 4.42 W 103 45 12.48 12600.00 89.91 179.64 10493.88 1524.05 -1432.03 -1266.24 0.00 443673.06 679331.13 N 32 13 2.44 W 103 45 12.48 12600.00 89.91 179.64 10493.81 1524.05 -1632.03 -1264.94 0.00 443673.06 679331.13 N 32 13 2.44 W 103 45 12.48 12600.00 89.91 179.64 10494.28 1724.05 -1632.03 -1264.94 0.00 443673.06 679331.13 N 32 13 2.44 W 103 45 12.48 12600.00 89.91 179.64 10494.43 1624.05 -1632.03 -1264.94 0.00 443673.06 679331.13 N 32 13 1.45 W 103 45 12.48 12600.00 89.91 179.64 10494.43 1624.05 -1632.03 -1264.94 0.00 443673.06 679331.16 N 32 13 1.45 W 103 45 12.48 12600.00 89.91 179.64 10494.43 1624.05 -1632.03 -1264.94 0.00 442673.06 679331.16 N 32 13 1.45 W 103 45 12.48 12600.00 89.91 179.64 10494.48 1624.05 -1832.02 -1263.68 0.00 442673.09 679333.00 N 32 13 140 W 103 45 12.48 12600.00 89.91 179.64 10494.48 1224.05 -1832.02 -1263.68 0.00 442673.09 679333.65 N 32 12 56.50 W 103 45 12.48 13500.00 89.91 179.64 10494.73 2024.05 -2032.00 -1263.68 0.00 442673.10 679334.91 N 32 12 55.51 W 103 45 12.48 13500.00 89.91 179.64 10494.88 2124.05 -2332.01 -1269.68 0.00 442673.10 679334.91 N 32 12 55.55 W 103 45 12.48 13500.00 89.91 179.64 10494.89 2224.05 -2332.01 -1268.68 0.00 442											
12400.00 89.91 179.64 10493.08 924.05 -932.04 -1268.73 0.00 443873.01 679327.34 N 32 13 8.38 W 103 45 12.48 12600.00 89.91 179.64 10493.38 1124.05 -1132.04 -1266.84 0.00 443673.03 679328.60 N 32 13 6.40 W 103 45 12.48 12600.00 89.91 179.64 10493.58 124.05 -1232.04 -1266.84 0.00 443673.03 679328.60 N 32 13 6.40 W 103 45 12.48 12600.00 89.91 179.64 10493.88 1324.05 -1332.03 -1266.20 0.00 443673.03 679329.24 N 32 13 5.43 W 103 45 12.48 12600.00 89.91 179.64 10493.88 1524.05 -1532.03 -1266.20 0.00 443673.03 679329.67 N 32 13 4.42 W 103 45 12.48 13000.00 89.91 179.64 10494.13 1624.05 -1532.03 -1266.49 0.00 443273.06 679331.15 N 32 13 3.43 W 103 45 12.48 13100.00 89.91 179.64 10494.43 1824.05 -1532.02 -1263.68 0.00 443073.07 67933.15 N 32 13 1.45 W 103 45 12.48 13200.00 89.91 179.64 10494.43 1824.05 -1332.02 -1263.68 0.00 443073.07 67933.35 N 32 13 0.48 W 103 45 12.48 13200.00 89.91 179.64 10494.43 1824.05 -1332.02 -1263.68 0.00 443073.07 67933.35 N 32 13 0.48 W 103 45 12.48 13200.00 89.91 179.64 10494.43 1824.05 -1332.02 -1263.05 0.00 442973.08 679333.02 N 32 13 0.48 W 103 45 12.48 13200.00 89.91 179.64 10494.43 1824.05 -1332.02 -1262.42 0.00 442973.08 679333.02 N 32 12 58.48 W 103 45 12.48 13200.00 89.91 179.64 10494.58 1224.05 -1332.02 -1263.05 0.00 442973.09 679334.28 N 32 12 55.49 W 103 45 12.48 13200.00 89.91 179.64 10494.83 1224.05 -1332.02 -1263.05 0.00 442973.09 679334.28 N 32 12 55.51 W 103 45 12.48 13200.00 89.91 179.64 10494.83 1224.05 -2332.01 -1260.53 0.00 442773.09 679334.28 N 32 12 55.51 W 103 45 12.48 13200.00 89.91 179.64 10494.58 1224.05 -2332.01 -1260.53 0.00 442773.13 67933.54 N 32 12 55.51 W 103 45 12.48 13200.00 89.91 179.64 10495.03 2224.05 -2332.01 -1260.53 0.00 442773.13 67933.51 N 32 12 55.51 W 103 45 12.48 13200.00 89.91 179.64 10495.03 2224.05 -2332.01 -1260.53 0.00 42273.13 67933.51 N 32 12 55.51 W 103 45 12.48 13200.00 89.91 179.64 10495.84 2524.05 -2332.01 -1260.53 0.00 42273.13 67933.51 N 32 12 55.51 W 103 45 12.48 13200.00 89.91 179.64 10495.89 2524.05 -2532.01 -1265.63 0.00 42273.13		12200.00	89.91	179.64	10492.78	724.05	-732.05	-1269.99	0.00	444072.99	679326.08 N 32 13 10.36 W 103 45 12.49
12500.00 89.91 179.64 10493.23 1024.05 -1032.04 -1268.10 0.00 443573.02 679328.07 N 3213 7.39 W 103.45 12.48 12600.00 89.91 179.64 10493.63 1224.05 -1232.04 -1266.84 0.00 443573.03 679328.07 N 3213 6.40 W 103.45 12.48 12800.00 89.91 179.64 10493.68 1324.05 -1332.03 -1266.20 0.00 443573.03 679329.24 N 3213 5.41 W 103.45 12.48 12800.00 89.91 179.64 10493.68 1324.05 -1332.03 -1266.57 0.00 443573.04 679329.27 N 3213 4.42 W 103.45 12.48 13000.00 89.91 179.64 10493.98 1524.05 -1432.03 -1266.57 0.00 443573.06 679331.13 N 3213 2.44 W 103.45 12.48 13100.00 89.91 179.64 10493.98 1524.05 -1632.03 -1264.94 0.00 443573.06 679331.13 N 3213 2.44 W 103.45 12.48 13200.00 89.91 179.64 10494.13 1624.05 -1632.03 -1264.94 0.00 443573.06 679331.13 N 3213 2.44 W 103.45 12.48 13200.00 89.91 179.64 10494.28 1724.05 -1732.02 -1263.68 0.00 443073.07 679332.39 N 3212 58.49 W 103.45 12.48 13200.00 89.91 179.64 10494.28 1724.05 -1832.02 -1263.05 0.00 442973.08 679333.02 N 3212 58.49 W 103.45 12.48 13200.00 89.91 179.64 10494.48 1824.05 -1832.02 -1263.05 0.00 442973.09 679333.05 N 3212 58.48 W 103.45 12.48 13200.00 89.91 179.64 10494.88 1924.05 -1932.02 -1261.79 0.00 442873.09 679333.28 N 3212 58.48 W 103.45 12.48 13200.00 89.91 179.64 10494.88 2124.05 -2032.02 -1261.16 0.00 442873.09 679333.28 N 3212 58.48 W 103.45 12.48 13200.00 89.91 179.64 10494.88 2124.05 -2032.02 -1261.16 0.00 442873.09 679333.28 N 3212 55.51 W 103.45 12.48 13200.00 89.91 179.64 10494.88 2124.05 -2332.01 -1250.53 0.00 42273.11 679335.54 N 3212 55.55 W 103.45 12.48 13200.00 89.91 179.64 10495.03 2224.05 -2332.01 -1250.89 0.00 442873.10 679334.28 N 3212 55.55 W 103.45 12.48 13200.00 89.91 179.64 10495.03 2224.05 -2332.01 -1250.89 0.00 442873.13 679338.07 N 3212 55.56 W 103.45 12.48 13200.00 89.91 179.64 10495.03 2224.05 -2332.01 -1250.89 0.00 442873.13 679338.07 N 3212 55.56 W 103.45 12.48 13200.00 89.91 179.64 10495.03 2224.05 -2332.01 -1250.80 0.00 442873.13 679338.07 N 3212 55.56 W 103.45 12.48 13200.00 89.91 179.64 10495.03 2224.05 -2332.00 -1255.63 0.00 442873.13 67											
12600.00 89.91 179.64 10493.38 1124.05 -1132.04 -1267.47 0.00 443673.03 679328.60 N 32 13 6.40 W 103 45 12.48 12800.00 89.91 179.64 10493.68 1324.05 -1332.03 -1266.20 0.00 443473.04 679329.87 N 32 13 5.41 W 103 45 12.48 12800.00 89.91 179.64 10493.83 1424.05 -1432.03 -1265.57 0.00 443373.05 67933.05 N 32 13 3.43 W 103 45 12.48 13100.00 89.91 179.64 10493.89 1524.05 -1532.03 -1264.94 0.00 443273.06 679331.73 N 32 13 2.44 W 103 45 12.48 13100.00 89.91 179.64 10494.13 1624.05 -1632.03 -1264.94 0.00 443173.06 679331.76 N 32 13 1.45 W 103 45 12.48 13300.00 89.91 179.64 10494.28 1724.05 -1732.02 -1263.68 0.00 443073.07 679333.02 N 32 13 0.46 W 103 45 12.48 13300.00 89.91 179.64 10494.43 1824.05 -1832.02 -1263.05 0.00 442973.08 679331.76 N 32 12 59.47 W 103 45 12.48 13300.00 89.91 179.64 10494.43 1824.05 -1832.02 -1263.05 0.00 442973.08 679333.02 N 32 12 59.47 W 103 45 12.48 13400.00 89.91 179.64 10494.73 2024.05 -2032.02 -1263.05 0.00 442973.08 679333.05 N 32 12 59.47 W 103 45 12.48 13500.00 89.91 179.64 10494.73 2024.05 -2032.02 -1261.79 0.00 442873.09 679333.65 N 32 12 58.48 W 103 45 12.48 13500.00 89.91 179.64 10494.88 2124.05 -2132.02 -1261.79 0.00 442873.10 679334.91 N 32 12 56.50 W 103 45 12.48 13500.00 89.91 179.64 10494.88 2124.05 -2132.02 -1261.79 0.00 442873.10 679334.91 N 32 12 55.51 W 103 45 12.48 13500.00 89.91 179.64 10495.03 2224.05 -2332.01 -1260.53 0.00 442873.11 679335.54 N 32 12 55.51 W 103 45 12.48 13500.00 89.91 179.64 10495.68 224.05 -2332.01 -1260.53 0.00 442873.13 679335.84 N 32 12 55.51 W 103 45 12.48 13500.00 89.91 179.64 10495.68 2624.05 -2332.01 -1260.53 0.00 442873.13 679335.84 N 32 12 55.55 W 103 45 12.48 13500.00 89.91 179.64 10495.68 2624.05 -2332.01 -1258.60 0.00 442873.13 679335.84 N 32 12 55.55 W 103 45 12.48 13500.00 89.91 179.64 10495.68 2624.05 -2332.00 -1256.74 0.00 441873.16 679339.30 N 32 12 55.55 W 103 45 12.48 1400.00 89.91 179.64 10496.69 3324.05 -3331.99 -1255.59 0.00 441873.16 679339.30 N 32 12 44.56 W 103 45 12.47 1400.00 89.91 179.64 10496.69 3324.05 -3331.99 -1255.59 0		12500.00	89.91	179.64	10493.23	1024.05	-1032.04	-1268.10	0.00	443773.02	679327.97 N 32 13 7.39 W 103 45 12.49
12800.00 89.91 179.64 10493.68 1324.05 -1332.03 -1266.20 0.00 443473.04 679329.87 N 32.13 4.42 W 103 45 12.45 13000.00 89.91 179.64 10493.83 1424.05 -1532.03 -1264.94 0.00 443273.06 679331.13 N 32.13 2.44 W 103 45 12.45 13000.00 89.91 179.64 10494.13 1624.05 -1632.03 -1264.94 0.00 443273.06 679331.13 N 32.13 2.44 W 103 45 12.46 13200.00 89.91 179.64 10494.28 1724.05 -1632.03 -1264.31 0.00 443173.06 679331.76 N 32.13 1.45 W 103 45 12.46 13200.00 89.91 179.64 10494.28 1724.05 -1732.02 -1263.68 0.00 443073.07 679332.39 N 32.13 0.40 W 103 45 12.46 13300.00 89.91 179.64 10494.43 1824.05 -1832.02 -1263.05 0.00 442973.08 679333.00 N 32 12 59.47 W 103 45 12.46 13400.00 89.91 179.64 10494.73 12024.05 -1332.02 -1263.05 0.00 442973.09 679333.65 N 32 12 59.47 W 103 45 12.46 13500.00 89.91 179.64 10494.73 12024.05 -2032.02 -1261.79 0.00 442773.09 679334.28 N 32 12 56.50 W 103 45 12.46 13700.00 89.91 179.64 10494.88 2124.05 -2132.02 -1261.16 0.00 442673.10 679334.91 N 32 12 56.50 W 103 45 12.46 13700.00 89.91 179.64 10494.88 2124.05 -2332.01 -1269.65 0.00 442673.11 679334.91 N 32 12 56.50 W 103 45 12.46 13900.00 89.91 179.64 10495.03 2224.05 -2332.01 -1269.89 0.00 442673.11 679334.91 N 32 12 56.50 W 103 45 12.46 13900.00 89.91 179.64 10495.03 224.05 -2332.01 -1269.89 0.00 442673.11 679335.61 N 32 12 55.55 W 103 45 12.46 14000.00 89.91 179.64 10495.03 224.05 -2332.01 -1259.86 0.00 442673.13 679336.81 N 32 12 55.55 W 103 45 12.46 14000.00 89.91 179.64 10495.03 224.05 -2532.01 -1258.63 0.00 442273.13 679336.81 N 32 12 55.55 W 103 45 12.46 14000.00 89.91 179.64 10495.78 2724.05 -2532.01 -1258.63 0.00 442273.13 679336.81 N 32 12 55.55 W 103 45 12.46 14000.00 89.91 179.64 10495.78 2724.05 -2532.01 -1258.63 0.00 442273.13 679336.81 N 32 12 55.55 W 103 45 12.46 14000.00 89.91 179.64 10495.78 2724.05 -2532.00 -1255.48 0.00 441773.16 679339.39 N 32 12 45.55 W 103 45 12.47 1400.00 89.91 179.64 10496.69 3024.05 -3331.99 -1255.45 0.00 441673.18 679339.39 N 32 12 45.65 W 103 45 12.47 1400.00 89.91 179.64 10496.69 3024.05 -3331.99 -1255.35										443673.03	679328.60 N 32 13 6.40 W 103 45 12.49
13000.00 89.91 179.64 10494.13 1624.05 -1632.03 -1264.31 0.00 443273.06 679331.13 N 32 13 2.44 W 103 45 12.48 13100.00 89.91 179.64 10494.28 1724.05 -1732.02 -1263.68 0.00 443073.07 679332.29 N 32 13 0.46 W 103 45 12.48 13200.00 89.91 179.64 10494.28 1724.05 -1732.02 -1263.68 0.00 442973.08 679333.00 N 32 12 59.47 W 103 45 12.48 13400.00 89.91 179.64 10494.58 1924.05 -1332.02 -1263.05 0.00 442973.08 679333.00 N 32 12 59.47 W 103 45 12.48 13400.00 89.91 179.64 10494.58 1924.05 -1332.02 -1263.05 0.00 442973.09 679334.28 N 32 12 57.49 W 103 45 12.48 13500.00 89.91 179.64 10494.73 2024.05 -2032.02 -1261.79 0.00 442973.09 679334.28 N 32 12 57.49 W 103 45 12.48 13500.00 89.91 179.64 10495.03 2224.05 -2232.01 -1260.53 0.00 442573.11 679334.91 N 32 12 56.50 W 103 45 12.48 13500.00 89.91 179.64 10495.03 2224.05 -2332.01 -1269.63 0.00 442573.11 679335.54 N 32 12 55.51 W 103 45 12.48 13500.00 89.91 179.64 10495.03 2224.05 -2332.01 -1269.63 0.00 442573.11 679335.64 N 32 12 55.51 W 103 45 12.48 13500.00 89.91 179.64 10495.83 224.05 -2332.01 -1269.63 0.00 442573.11 679335.64 N 32 12 55.55 W 103 45 12.48 13500.00 89.91 179.64 10495.33 224.05 -2332.01 -1259.89 0.00 42273.13 679336.18 N 32 12 55.55 W 103 45 12.47 1400.00 89.91 179.64 10495.33 2624.05 -2532.01 -1258.63 0.00 442273.13 679338.07 N 32 12 55.55 W 103 45 12.47 1400.00 89.91 179.64 10495.63 2624.05 -2532.01 -1258.60 0.00 442173.14 679338.07 N 32 12 55.55 W 103 45 12.47 1400.00 89.91 179.64 10495.78 2724.05 -2332.00 -1257.37 0.00 442073.15 679338.07 N 32 12 55.55 W 103 45 12.47 14500.00 89.91 179.64 10495.78 2724.05 -2332.00 -1255.48 0.00 441873.16 679339.39 N 32 12 48.58 W 103 45 12.47 14500.00 89.91 179.64 10496.89 3024.05 -3032.00 -1255.48 0.00 441873.16 679339.39 N 32 12 48.58 W 103 45 12.47 14500.00 89.91 179.64 10496.89 3024.05 -3032.00 -1255.48 0.00 441873.16 679339.39 N 32 12 48.68 W 103 45 12.47 14500.00 89.91 179.64 10496.69 3024.05 -3032.00 -1255.48 0.00 441873.19 67934.28 N 32 12 48.68 W 103 45 12.47 14500.00 89.91 179.64 10496.89 3024.05 -3032.00 -1255.48											679329.87 N 32 13 4.42 W 103 45 12.49
13100.00 89.91 179.64 10494.28 1724.05 -1632.03 -1264.31 0.00 443173.06 679331.76 N 32.13 1.45 W 103.45 12.48 13200.00 89.91 179.64 10494.48 1724.05 -1732.02 -1263.68 0.00 443073.07 679332.39 N 32.13 0.46 W 103.45 12.48 13300.00 89.91 179.64 10494.48 1824.05 -1832.02 -1263.05 0.00 442873.09 679333.05 N 32.12 56.48 W 103.45 12.48 13500.00 89.91 179.64 10494.68 1924.05 -1932.02 -1261.79 0.00 442873.09 679333.65 N 32.12 56.48 W 103.45 12.48 13500.00 89.91 179.64 10494.88 2124.05 -2132.02 -1261.16 0.00 442873.01 679334.29 N 32.12 56.50 W 103.45 12.48 13700.00 89.91 179.64 10494.88 2124.05 -2132.02 -1261.16 0.00 442873.10 679334.91 N 32.12 56.50 W 103.45 12.48 13700.00 89.91 179.64 10495.03 2224.05 -2232.01 -1265.03 0.00 442573.11 679334.91 N 32.12 56.50 W 103.45 12.48 13800.00 89.91 179.64 10495.03 2224.05 -2232.01 -1269.89 0.00 442573.11 679336.18 N 32.12 54.52 W 103.45 12.48 13800.00 89.91 179.64 10495.03 224.05 -2332.01 -1259.89 0.00 442273.13 679336.81 N 32.12 55.54 W 103.45 12.48 1400.00 89.91 179.64 10495.03 224.05 -2332.01 -1259.89 0.00 442273.13 679336.81 N 32.12 55.54 W 103.45 12.48 1400.00 89.91 179.64 10495.03 2624.05 -2332.01 -1259.80 0.00 442273.13 679336.81 N 32.12 55.54 W 103.45 12.48 1400.00 89.91 179.64 10495.03 2624.05 -2632.01 -1258.63 0.00 42273.13 679336.81 N 32.12 55.54 W 103.45 12.48 1400.00 89.91 179.64 10495.78 2724.05 -2632.01 -1258.00 0.00 442173.14 679338.07 N 32.12 50.57 W 103.45 12.47 1400.00 89.91 179.64 10495.78 2724.05 -2322.00 -1256.74 0.00 441973.16 679339.33 N 32.12 49.58 W 103.45 12.47 1400.00 89.91 179.64 10495.78 2724.05 -2322.00 -1256.74 0.00 441973.16 679339.96 N 32.12 50.57 W 103.45 12.47 1400.00 89.91 179.64 10496.08 2924.05 -2332.00 -1256.74 0.00 441973.16 679339.37 N 32.12 50.57 W 103.45 12.47 1400.00 89.91 179.64 10496.08 2924.05 -2332.00 -1256.74 0.00 441973.16 679339.78 N 32.12 45.69 W 103.45 12.47 1400.00 89.91 179.64 10496.08 2924.05 -2332.00 -1256.74 0.00 441673.18 679339.38 N 32.12 45.69 W 103.45 12.47 1400.00 89.91 179.64 10496.69 3324.05 -3331.99 -1253.59 0.00 4		12900.00	89.91	179.64	10493.83	1424.05	-1432.03	-1265.57		443373.05	679330.50 N 32 13 3.43 W 103 45 12.49
13200.00 89.91 179.64 10494.28 1724.05 -1732.02 -1263.05 0.00 443073.07 679332.39 N 32 13 0.46 W 103 45 12.48 13400.00 89.91 179.64 10494.58 1924.05 -1932.02 -1263.05 0.00 442973.08 679333.05 N 32 12 58.48 W 103 45 12.48 13400.00 89.91 179.64 10494.58 1924.05 -1932.02 -1261.79 0.00 442873.09 679333.65 N 32 12 58.48 W 103 45 12.48 13600.00 89.91 179.64 10494.73 2024.05 -2032.02 -1261.79 0.00 442873.09 679334.28 N 32 12 57.49 W 103 45 12.48 13600.00 89.91 179.64 10494.88 2124.05 -2332.01 -1260.53 0.00 442573.11 679335.54 N 32 12 55.51 W 103 45 12.48 13700.00 89.91 179.64 10495.03 2224.05 -2332.01 -1260.53 0.00 442573.11 679335.54 N 32 12 55.51 W 103 45 12.48 13900.00 89.91 179.64 10495.18 2324.05 -2332.01 -1269.89 0.00 442373.13 679336.18 N 32 12 54.52 W 103 45 12.48 13900.00 89.91 179.64 10495.33 2424.05 -2432.01 -1259.89 0.00 442373.13 679337.44 N 32 12 55.55 W 103 45 12.48 14000.00 89.91 179.64 10495.63 2624.05 -2532.01 -1258.63 0.00 442273.13 679337.44 N 32 12 52.55 W 103 45 12.47 14000.00 89.91 179.64 10495.63 2624.05 -2532.01 -1258.00 0.00 442273.13 679338.07 N 32 12 55.55 W 103 45 12.47 14000.00 89.91 179.64 10495.78 2724.05 -2732.00 -1257.37 0.00 442173.14 679338.07 N 32 12 51.56 W 103 45 12.47 1400.00 89.91 179.64 10495.78 2724.05 -2732.00 -1256.74 0.00 441973.16 679339.37 N N 32 12 51.56 W 103 45 12.47 1400.00 89.91 179.64 10495.78 2724.05 -2732.00 -1256.74 0.00 441973.16 679339.37 N N 32 12 51.56 W 103 45 12.47 1400.00 89.91 179.64 10495.78 2724.05 -2732.00 -1256.74 0.00 441973.16 679339.37 N N 32 12 51.56 W 103 45 12.47 1400.00 89.91 179.64 10495.03 2824.05 -2832.00 -1256.74 0.00 441873.16 679339.38 N N 32 12 49.58 W 103 45 12.47 1400.00 89.91 179.64 10496.08 2924.05 -2832.00 -1256.74 0.00 441873.16 679339.38 N N 32 12 49.58 W 103 45 12.47 1400.00 89.91 179.64 10496.08 2924.05 -2332.00 -1256.74 0.00 441873.16 679339.87 N N 32 12 40.58 W 103 45 12.47 1400.00 89.91 179.64 10496.08 2924.05 -2332.00 -1256.74 0.00 441873.16 679339.37 N N 32 12 40.58 W 103 45 12.47 1400.00 89.91 179.64 10496.08 2924.05 -233											679331.76 N 32 13 2.44 W 103 45 12.49
13400.00 89.91 179.64 10494.58 1924.05 -1932.02 -1261.79 0.00 442873.09 67933.365 N 32 12 58.48 W 103 45 12.48 13600.00 89.91 179.64 10494.88 2124.05 -2132.02 -1261.16 0.00 442873.10 679334.91 N 32 12 55.50 W 103 45 12.48 13800.00 89.91 179.64 10495.03 2224.05 -2232.01 -1260.53 0.00 442573.11 679335.54 N 32 12 55.51 W 103 45 12.48 13800.00 89.91 179.64 10495.83 2224.05 -2332.01 -1260.53 0.00 442573.11 679335.54 N 32 12 55.51 W 103 45 12.48 13800.00 89.91 179.64 10495.83 224.05 -2332.01 -1269.89 0.00 442273.13 679336.81 N 32 12 55.55 W 103 45 12.48 13800.00 89.91 179.64 10495.83 224.05 -2432.01 -1259.26 0.00 442273.13 679337.44 N 32 12 55.55 W 103 45 12.48 14000.00 89.91 179.64 10495.63 2624.05 -2532.01 -1258.63 0.00 442273.13 679337.44 N 32 12 55.55 W 103 45 12.47 14100.00 89.91 179.64 10495.63 2624.05 -2532.01 -1258.00 0.00 442173.14 679338.07 N 32 12 55.65 W 103 45 12.47 14200.00 89.91 179.64 10495.63 2624.05 -2732.00 -1256.74 0.00 441873.16 679338.70 N 32 12 50.57 W 103 45 12.47 14400.00 89.91 179.64 10495.93 2824.05 -2832.00 -1256.74 0.00 441873.16 679338.70 N 32 12 50.57 W 103 45 12.47 14400.00 89.91 179.64 10495.93 2824.05 -2832.00 -1256.74 0.00 441873.16 679339.33 N 32 12 49.58 W 103 45 12.47 14500.00 89.91 179.64 10496.08 2924.05 -2832.00 -1256.74 0.00 441873.16 679339.39 N 32 12 49.58 W 103 45 12.47 14500.00 89.91 179.64 10496.08 2924.05 -2832.00 -1256.74 0.00 441873.16 679339.39 N 32 12 49.58 W 103 45 12.47 14500.00 89.91 179.64 10496.08 324.05 -3032.00 -1256.74 0.00 441873.16 679339.39 N 32 12 49.58 W 103 45 12.47 14500.00 89.91 179.64 10496.08 324.05 -3032.00 -1256.74 0.00 441873.16 679339.39 N 32 12 45.60 W 103 45 12.47 14500.00 89.91 179.64 10496.69 3324.05 -3331.99 -1255.25 0.00 441673.19 67934.28 N 32 12 46.65 W 103 45 12.47 14500.00 89.91 179.64 10496.69 3324.05 -3331.99 -1255.32 0.00 441673.20 67934.12 N 32 12 46.65 W 103 45 12.47 14500.00 89.91 179.64 10496.89 3524.05 -3331.99 -1255.32 0.00 441673.20 67934.12 N 32 12 46.65 W 103 45 12.47 14500.00 89.91 179.64 10496.99 3524.05 -3331.99 -1255.3		13200.00	89.91	179.64	10494.28	1724.05	-1732.02	-1263.68	0.00	443073.07	679332.39 N 32 13 0.46 W 103 45 12.48
13500.00 89.91 179.64 10494.78 2024.05 -2032.02 -1261.79 0.00 442773.09 679334.28 N 32 12 57.49 W 103 45 12.46 13600.00 89.91 179.64 10495.03 2224.05 -2232.01 -1260.53 0.00 442673.10 679335.54 N 32 12 55.51 W 103 45 12.48 13900.00 89.91 179.64 10495.18 2324.05 -2332.01 -1269.89 0.00 442473.12 679336.18 N 32 12 55.51 W 103 45 12.48 13900.00 89.91 179.64 10495.18 2324.05 -2332.01 -1269.89 0.00 442373.13 679336.18 N 32 12 54.52 W 103 45 12.48 14000.00 89.91 179.64 10495.38 2624.05 -2532.01 -1269.89 0.00 442373.13 679337.44 N 32 12 55.55 W 103 45 12.48 14000.00 89.91 179.64 10495.63 2624.05 -2532.01 -1268.63 0.00 442373.13 679337.44 N 32 12 52.55 W 103 45 12.47 14000.00 89.91 179.64 10495.63 2624.05 -2632.01 -1258.00 0.00 442373.13 679337.44 N 32 12 52.55 W 103 45 12.47 14000.00 89.91 179.64 10495.78 2724.05 -2732.00 -1257.37 0.00 442073.15 679338.07 N 32 12 50.57 W 103 45 12.47 14000.00 89.91 179.64 10495.78 2724.05 -2732.00 -1257.37 0.00 442073.15 679338.07 N 32 12 50.57 W 103 45 12.47 14000.00 89.91 179.64 10495.93 2824.05 -2832.00 -1256.74 0.00 441973.16 679339.39 N 32 12 49.58 W 103 45 12.47 14000.00 89.91 179.64 10496.08 2924.05 -2932.00 -1256.11 0.00 441873.16 679339.39 N 32 12 49.58 W 103 45 12.47 14500.00 89.91 179.64 10496.08 2924.05 -2332.00 -1256.14 0.00 441873.16 679339.90 N 32 12 49.58 W 103 45 12.47 14500.00 89.91 179.64 10496.08 2924.05 -2332.00 -1256.14 0.00 441873.16 679339.80 N 32 12 49.58 W 103 45 12.47 14500.00 89.91 179.64 10496.08 2924.05 -2332.00 -1256.14 0.00 441873.16 679339.90 N 32 12 45.60 W 103 45 12.47 14500.00 89.91 179.64 10496.08 2024.05 -2332.00 -1256.14 0.00 441873.16 679334.20 N 32 12 45.60 W 103 45 12.47 14500.00 89.91 179.64 10496.08 2024.05 -2332.00 -1256.14 0.00 441873.16 679334.20 N 32 12 45.60 W 103 45 12.47 14500.00 89.91 179.64 10496.08 2024.05 -2332.00 -1256.14 0.00 441873.16 67934.20 N 32 12 45.60 W 103 45 12.47 14500.00 89.91 179.64 10496.08 2024.05 -2332.00 -1256.14 0.00 441673.19 67934.20 N 32 12 45.60 W 103 45 12.47 14500.00 89.91 179.64 10496.08 2024.05 -2332.00 12											679333.65 N 32 12 58.48 W 103 45 12.48
13700.00 89.91 179.64 10495.03 2224.05 -2232.01 -1260.53 0.00 442573.11 679335.54 N 32 12 55.51 W 103 45 12.48 13800.00 89.91 179.64 10495.33 2424.05 -2332.01 -1259.89 0.00 442373.13 679336.18 N 32 12 55.52 W 103 45 12.48 13900.00 89.91 179.64 10495.48 2524.05 -2432.01 -1259.26 0.00 442373.13 679337.44 N 32 12 55.55 W 103 45 12.48 14100.00 89.91 179.64 10495.63 2624.05 -2532.01 -1258.63 0.00 442273.13 679337.44 N 32 12 55.55 W 103 45 12.47 14100.00 89.91 179.64 10495.63 2624.05 -2632.01 -1258.60 0.00 442173.14 679338.07 N 32 12 51.56 W 103 45 12.47 14200.00 89.91 179.64 10495.78 2724.05 -2732.00 -1256.73 0.00 442073.15 679338.07 N 32 12 50.57 W 103 45 12.47 14400.00 89.91 179.64 10495.93 2824.05 -2832.00 -1256.74 0.00 441973.16 679339.33 N 32 12 49.58 W 103 45 12.47 14400.00 89.91 179.64 10496.08 2924.05 -2332.00 -1256.11 0.00 441873.16 679339.39 N 32 12 49.58 W 103 45 12.47 14500.00 89.91 179.64 10496.08 2924.05 -2332.00 -1256.11 0.00 441873.16 679339.9 N 32 12 49.58 W 103 45 12.47 14500.00 89.91 179.64 10496.08 2924.05 -3032.00 -1255.48 0.00 441673.18 679341.25 N 32 12 45.60 W 103 45 12.47 14600.00 89.91 179.64 10496.39 3124.05 -3032.00 -1255.48 0.00 441673.18 679341.25 N 32 12 45.60 W 103 45 12.47 14600.00 89.91 179.64 10496.39 3124.05 -3331.99 -1255.25 0.00 441673.19 67934.28 N 32 12 46.61 W 103 45 12.47 14600.00 89.91 179.64 10496.69 3324.05 -3331.99 -1255.25 0.00 441673.19 679341.25 N 32 12 46.62 W 103 45 12.47 14900.00 89.91 179.64 10496.69 3324.05 -3331.99 -1255.25 0.00 441673.19 679341.25 N 32 12 46.65 W 103 45 12.47 14900.00 89.91 179.64 10496.69 3324.05 -3331.99 -1255.25 0.00 441673.19 679341.25 N 32 12 45.65 W 103 45 12.47 14900.00 89.91 179.64 10496.99 3524.05 -3331.99 -1255.35 0.00 441473.20 679343.15 N 32 12 45.65 W 103 45 12.47 14900.00 89.91 179.64 10496.99 3524.05 -3331.99 -1255.35 0.00 441273.21 679343.15 N 32 12 45.65 W 103 45 12.47 14900.00 89.91 179.64 10496.99 3524.05 -3331.99 -1255.35 0.00 441273.21 679343.15 N 32 12 45.65 W 103 45 12.47 14900.00 89.91 179.64 10496.99 3524.05 -3331.99 -1		13500.00	89.91	179.64	10494.73	2024.05	-2032.02	-1261.79	0.00	442773.09	679334.28 N 32 12 57.49 W 103 45 12.48
13800.00 89.91 179.64 10495.18 2324.05 -2332.01 -1259.89 0.00 442473.12 679336.18 N 32 12 54.52 W 103 45 12.48 13900.00 89.91 179.64 10495.33 2424.05 -2432.01 -1259.26 0.00 442373.13 679337.41 N 32 12 55.55 W 103 45 12.47 14000.00 89.91 179.64 10495.68 2624.05 -2632.01 -1258.63 0.00 442273.13 679337.44 N 32 12 55.55 W 103 45 12.47 14200.00 89.91 179.64 10495.78 2724.05 -2632.01 -1258.00 0.00 442173.14 679338.07 N 32 12 51.56 W 103 45 12.47 14200.00 89.91 179.64 10495.78 2724.05 -2732.00 -1257.37 0.00 442073.15 679338.07 N 32 12 51.56 W 103 45 12.47 14300.00 89.91 179.64 10495.78 2724.05 -2832.00 -1256.74 0.00 441973.16 679339.39 N 32 12 49.58 W 103 45 12.47 14400.00 89.91 179.64 10496.08 2924.05 -2832.00 -1256.11 0.00 441973.16 679339.96 N 32 12 48.59 W 103 45 12.47 14500.00 89.91 179.64 10496.23 3024.05 -3032.00 -1255.48 0.00 441773.17 679340.59 N 32 12 40.50 W 103 45 12.47 14500.00 89.91 179.64 10496.23 3024.05 -3032.00 -1255.48 0.00 441673.18 679341.25 N 32 12 46.61 W 103 45 12.47 14700.00 89.91 179.64 10496.39 3124.05 -3132.00 -1254.85 0.00 441673.18 679341.22 N 32 12 46.61 W 103 45 12.47 14700.00 89.91 179.64 10496.54 3224.05 -3331.99 -1254.25 0.00 441673.19 67934.48 N 32 12 46.61 W 103 45 12.47 14800.00 89.91 179.64 10496.69 3324.05 -3331.99 -1254.25 0.00 441673.19 67934.48 N 32 12 46.65 W 103 45 12.47 14800.00 89.91 179.64 10496.69 3324.05 -3331.99 -1252.35 0.00 441473.20 679343.12 N 32 12 46.65 W 103 45 12.47 14900.00 89.91 179.64 10496.69 3324.05 -3331.99 -1252.35 0.00 441473.20 679343.12 N 32 12 46.55 W 103 45 12.47 14900.00 89.91 179.64 10496.99 3524.05 -3331.99 -1252.35 0.00 441473.20 679343.15 N 32 12 45.65 W 103 45 12.47 14900.00 89.91 179.64 10496.99 3524.05 -3331.99 -1252.35 0.00 441473.20 679343.15 N 32 12 45.65 W 103 45 12.47 14900.00 89.91 179.64 10496.99 3524.05 -3331.99 -1252.35 0.00 441273.21 679343.15 N 32 12 45.65 W 103 45 12.47 14900.00 89.91 179.64 10496.99 3524.05 -3331.99 -1252.35 0.00 441273.21 679343.15 N 32 12 45.65 W 103 45 12.47 14900.00 89.91 179.64 10496.99 3524.05 -3331.99 -1										442573.11	679335.54 N 32 12 56.50 W 103 45 12.48 679335.54 N 32 12 55.51 W 103 45 12.48
1400.00 89.91 179.64 10495.48 2524.05 -2532.01 -1258.63 0.00 442273.13 679337.44 N 32 12 52.55 W 103 45 12.47 1410.00 89.91 179.64 10495.63 2624.05 -2632.01 -1258.00 0.00 442173.14 679338.07 N 32 12 51.56 W 103 45 12.47 14200.00 89.91 179.64 10495.78 2724.05 -2732.00 -1257.37 0.00 442073.15 679338.70 N 32 12 51.56 W 103 45 12.47 14400.00 89.91 179.64 10495.93 2824.05 -2832.00 -1256.74 0.00 441973.16 679339.83 N 32 12 49.58 W 103 45 12.47 14400.00 89.91 179.64 10496.08 2924.05 -2832.00 -1256.11 0.00 441873.16 679339.39 N 32 12 49.58 W 103 45 12.47 14500.00 89.91 179.64 10496.23 3024.05 -3032.00 -1255.48 0.00 441873.17 679340.59 N 32 12 48.68 W 103 45 12.47 14500.00 89.91 179.64 10496.39 3124.05 -3132.00 -1254.85 0.00 441673.18 679341.25 N 32 12 45.61 W 103 45 12.47 14700.00 89.91 179.64 10496.39 3124.05 -3132.00 -1254.85 0.00 441673.19 679341.25 N 32 12 46.61 W 103 45 12.47 14700.00 89.91 179.64 10496.69 3324.05 -3331.99 -1254.25 0.00 441673.19 679341.25 N 32 12 46.61 W 103 45 12.47 14900.00 89.91 179.64 10496.69 3324.05 -3331.99 -1255.25 0.00 441673.19 679341.25 N 32 12 46.65 W 103 45 12.47 14900.00 89.91 179.64 10496.69 3324.05 -3331.99 -1255.35 0.00 441373.20 679343.15 N 32 12 45.65 W 103 45 12.47 14900.00 89.91 179.64 10496.89 3524.05 -3331.99 -1252.32 0.00 441373.20 679343.15 N 32 12 45.65 W 103 45 12.47 14900.00 89.91 179.64 10496.99 3524.05 -3331.99 -1252.32 0.00 441373.20 679343.15 N 32 12 45.65 W 103 45 12.47 14900.00 89.91 179.64 10496.99 3524.05 -3331.99 -1252.32 0.00 441373.20 679343.15 N 32 12 45.65 W 103 45 12.47 14900.00 89.91 179.64 10496.99 3524.05 -3331.99 -1252.32 0.00 441373.20 679343.15 N 32 12 45.65 W 103 45 12.47 15000.00 89.91 179.64 10496.99 3524.05 -3351.99 -1252.32 0.00 441373.20 679343.15 N 32 12 45.65 W 103 45 12.47 15000.00 89.91 179.64 10496.99 3524.05 -3351.99 -1252.32 0.00 441373.20 679343.57 N 32 12 45.65 W 103 45 12.47 15000.00 89.91 179.64 10496.99 3524.05 -3351.99 -1252.32 0.00 441373.20 679343.57 N 32 12 45.65 W 103 45 12.47 15000.00 89.91 179.64 10496.99 3524.05 -3351.99 -1		13800.00	89.91	179.64	10495.18	2324.05	-2332.01	-1259.89	0.00	442473.12	679336.18 N 32 12 54.52 W 103 45 12.48
14100.00 89.91 179.64 10495.78 2724.05 -2632.01 -1258.00 0.00 442173.14 679338.07 N 32 12 51.56 W 103 45 12.47 14200.00 89.91 179.64 10495.78 2724.05 -2732.00 -1257.37 0.00 442073.15 679338.70 N 32 12 51.56 W 103 45 12.47 14300.00 89.91 179.64 10495.08 2924.05 -2832.00 -1256.74 0.00 441973.16 679339.33 N 32 12 49.58 W 103 45 12.47 14500.00 89.91 179.64 10496.08 2924.05 -2932.00 -1256.11 0.00 441873.16 679339.96 N 32 12 48.59 W 103 45 12.47 14500.00 89.91 179.64 10496.23 3024.05 -3032.00 -1255.48 0.00 441773.17 679340.59 N 32 12 46.61 W 103 45 12.47 14500.00 89.91 179.64 10496.39 3124.05 -3132.00 -1254.85 0.00 441673.18 679341.22 N 32 12 46.61 W 103 45 12.47 14700.00 89.91 179.64 10496.54 3224.05 -3331.99 -1253.59 0.00 441673.19 679341.25 N 32 12 46.61 W 103 45 12.47 14800.00 89.91 179.64 10496.69 3324.05 -3331.99 -1253.59 0.00 441673.19 679341.85 N 32 12 46.50 W 103 45 12.47 14900.00 89.91 179.64 10496.69 3324.05 -3331.99 -1253.59 0.00 441673.19 679341.85 N 32 12 46.55 W 103 45 12.47 14900.00 89.91 179.64 10496.69 3324.05 -3331.99 -1253.59 0.00 441673.19 679341.25 N 32 12 45.65 W 103 45 12.47 14900.00 89.91 179.64 10496.69 3524.05 -3331.99 -1252.35 0.00 441673.20 679343.12 N 32 12 45.65 W 103 45 12.47 14900.00 89.91 179.64 10496.99 3524.05 -3351.99 -1252.35 0.00 441673.21 679343.12 N 32 12 45.65 W 103 45 12.47 14900.00 89.91 179.64 10496.99 3524.05 -3351.99 -1252.35 0.00 441673.21 679343.15 N 32 12 45.65 W 103 45 12.47 14900.00 89.91 179.64 10496.99 3524.05 -3351.99 -1252.35 0.00 441673.21 679343.15 N 32 12 45.65 W 103 45 12.47 14900.00 89.91 179.64 10496.99 3524.05 -3351.99 -1252.35 0.00 441473.21 679343.15 N 32 12 45.65 W 103 45 12.47 14900.00 89.91 179.64 10496.99 3524.05 -3351.99 -1252.35 0.00 441473.21 679343.15 N 32 12 45.65 W 103 45 12.47 14900.00 89.91 179.64 10496.99 3524.05 -3351.99 -1252.35 0.00 441273.21 679343.15 N 32 12 45.65 W 103 45 12.47 14900.00 89.91 179.64 10496.99 3524.05 -3351.99 -1252.35 0.00 441273.21 679343.75 N 32 12 45.65 W 103 45 12.47 14900.00 89.91 179.64 10496.99 3524.05 -3351.99											679336.81 N 32 12 53.54 W 103 45 12.48 679337.44 N 32 12 52.55 W 103 45 12.47
14300.00 89.91 179.64 10495.93 2824.05 -2832.00 -1256.71 0.00 441973.16 679339.33 N 32 12 49.58 W 103 45 12.47 14400.00 89.91 179.64 10496.08 2924.05 -2932.00 -1256.11 0.00 441873.16 679339.96 N 32 12 49.58 W 103 45 12.47 14500.00 89.91 179.64 10496.23 3024.05 -3032.00 -1255.48 0.00 441773.17 679340.59 N 32 12 47.60 W 103 45 12.47 14700.00 89.91 179.64 10496.59 3124.05 -3132.00 -1254.85 0.00 441673.18 679341.22 N 32 12 46.61 W 103 45 12.47 14700.00 89.91 179.64 10496.59 3224.05 -3231.99 -1254.22 0.00 441673.19 67934.48 N 32 12 46.61 W 103 45 12.47 14700.00 89.91 179.64 10496.69 3324.05 -3331.99 -1255.59 0.00 441373.20 67934.12 N 32 12 46.63 W 103 45 12.47 14900.00 89.91 179.64 10496.69 3324.05 -3331.99 -1252.95 0.00 441373.20 679343.12 N 32 12 43.64 W 103 45 12.47 14900.00 89.91 179.64 10496.99 3524.05 -3331.99 -1252.32 0.00 441373.20 679343.15 N 32 12 45.65 W 103 45 12.47 15000.00 89.91 179.64 10496.99 3524.05 -3351.99 -1252.32 0.00 441373.21 679343.75 N 32 12 45.65 W 103 45 12.47 15000.00		14100.00	89.91	179.64	10495.63	2624.05	-2632.01	-1258.00	0.00	442173.14	679338.07 N 32 12 51.56 W 103 45 12.47
14400.00 89.91 179.64 10496.08 2924.05 -2932.00 -1256.41 0.00 441873.16 679339.96 N 32 12 48.59 W 103 45 12.47 14500.00 89.91 179.64 10496.23 3024.05 -3032.00 -1255.48 0.00 441873.17 679340.59 N 32 12 47.60 W 103 45 12.47 14600.00 89.91 179.64 10496.39 3124.05 -3132.00 -1254.85 0.00 441673.18 679341.22 N 32 12 46.61 W 103 45 12.47 14700.00 89.91 179.64 10496.54 3224.05 -3231.99 -1254.22 0.00 441573.19 679341.85 N 32 12 45.62 W 103 45 12.47 14900.00 89.91 179.64 10496.69 3324.05 -3331.99 -1255.29 0.00 441373.19 679342.86 N 32 12 44.63 W 103 45 12.47 14900.00 89.91 179.64 10496.84 3424.05 -3331.99 -1252.95 0.00 441373.20 679343.28 N 32 12 44.63 W 103 45 12.47 14900.00 89.91 179.64 10496.89 3524.05 -3351.99 -1252.32 0.00 441373.20 679343.75 N 32 12 42.65 W 103 45 12.47 15000.00 89.91 179.64 10496.99 3524.05 -3551.99 -1252.32 0.00 441273.21 679343.75 N 32 12 42.65 W 103 45 12.46 15000.00 89.91 179.64 10496.99 3524.05 -3551.99 -1252.32 0.00 441273.21 679343.75 N 32 12 42.65 W 103 45 12.46 15000.00 89.91 179.64 10496.99 3524.05 -3551.99 -1252.32 0.00 441273.21 679343.75 N 32 12 42.65 W 103 45 12.46 15000.00 89.91 179.64 10496.99 3524.05 -3551.99 -1252.32 0.00 441273.21 679343.75 N 32 12 42.65 W 103 45 12.46 15000.00 89.91 179.64 10496.99 3524.05 -3551.99 -1252.32 0.00 441273.21 679343.75 N 32 12 42.65 W 103 45 12.46 15000.00 89.91 179.64 10496.99 3524.05 -3551.99 -1252.32 0.00 441273.21 679343.75 N 32 12 42.65 W 103 45 12.46 15000.00 89.91 179.64 10496.99 3524.05 -3551.99 1252.32 0.00 441273.21 679343.75 N 32 12 42.65 W 103 45 12.46 15000.00 89.91 179.64 10496.99 3524.05 -3551.99 1252.32 0.00 441273.21 679343.75 N 32 12 42.65 W 103 45 12.46 15000.00 89.91 179.64 10496.99 15000.00 140000.00 1400000.00 1400000.00 1400000.00 1400000.00 1400000.00 1400000.00 1400000.00 1400000.00 1400000.00 1400000.00 14000000.00 14000000.00 140000000.00 14000000.00 14000000.00 14000000.00 14000000.00 1400000000.00 140000000.00 1400000000.00 140000000000											679338.70 N 32 12 50.57 W 103 45 12.47 679339.33 N 32 12 49.58 W 103 45 12.47
14600.00 89.91 179.64 10496.39 3124.05 -3132.00 -1254.85 0.00 441673.18 679341.22 N 32 12 46.61 W 103 45 12.47 14700.00 89.91 179.64 10496.69 3224.05 -3231.99 -1253.59 0.00 441573.19 679341.85 N 32 12 45.62 W 103 45 12.47 14900.00 89.91 179.64 10496.84 3424.05 -3431.99 -1252.95 0.00 441373.20 679343.12 N 32 12 44.63 W 103 45 12.47 15000.00 89.91 179.64 10496.89 3524.05 -3531.99 -1252.32 0.00 441273.21 679343.75 N 32 12 42.65 W 103 45 12.46		14400.00	89.91	179.64	10496.08	2924.05	-2932.00	-1256.11	0.00	441873.16	679339.96 N 32 12 48.59 W 103 45 12.47
14700.00 89.91 179.64 10496.54 3224.05 -3231.99 -1254.22 0.00 441573.19 679341.85 N 32 12 45.62 W 103 45 12.47 14800.00 89.91 179.64 10496.69 3324.05 -3331.99 -1253.59 0.00 441473.19 679342.48 N 32 12 44.63 W 103 45 12.47 14900.00 89.91 179.64 10496.84 3424.05 -3431.99 -1252.95 0.00 441373.20 679343.12 N 32 12 44.63 W 103 45 12.47 15000.00 89.91 179.64 10496.99 3524.05 -3531.99 -1252.32 0.00 441373.21 679343.75 N 32 12 42.65 W 103 45 12.46 M 103 45 12.47 15000.00 89.91 179.64 10496.99 3524.05 -3531.99 -1252.32 0.00 441373.21 679343.75 N 32 12 42.65 W 103 45 12.46 M 103 45 12.47 15000.00 89.91 179.64 10496.99 3524.05 -3531.99 -1252.32 0.00 441373.21 679343.75 N 32 12 42.65 W 103 45 12.47 15000.00 89.91 179.64 10496.99 3524.05 -3531.99 -1252.32 0.00 441273.21 679343.75 N 32 12 42.65 W 103 45 12.47 15000.00 89.91 179.64 10496.99 3524.05 -3531.99 -1252.32 0.00 441273.21 679343.75 N 32 12 42.65 W 103 45 12.47 15000.00 89.91 179.64 10496.99 3524.05 -3531.99 -1252.32 0.00 441273.21 679343.75 N 32 12 42.65 W 103 45 12.47 15000.00 89.91 179.64 10496.99 3524.05 -3531.99 1252.32 0.00 441273.21 679343.75 N 32 12 42.65 W 103 45 12.47 15000.00 89.91 179.64 10496.99 3524.05 -3531.99 1252.32 0.00 441273.21 679343.75 N 32 12 42.65 W 103 45 12.47 15000.00 89.91 179.64 10496.99 1											
14900.00 89.91 179.64 10496.84 3424.05 -3431.99 -1252.95 0.00 441373.20 679343.12 N 32 12 43.64 W 103 45 12.47 15000.00 89.91 179.64 10496.99 3524.05 -3531.99 -1252.32 0.00 441273.21 679343.75 N 32 12 42.65 W 103 45 12.46		14700.00	89.91	179.64	10496.54	3224.05	-3231.99	-1254.22	0.00	441573.19	679341.85 N 32 12 45.62 W 103 45 12.47
15000.00 89.91 179.64 10496.99 3524.05 -3531.99 -1252.32 0.00 441273.21 679343.75 N 32 12 42.65 W 103 45 12.46											
15100.00 89.91 179.64 10497.14 3624.05 -3631.98 -1251.69 0.00 441173.22 679344.38 N 32 12 41.66 W 103 45 12.46		15000.00	89.91	179.64	10496.99	3524.05	-3531.99	-1252.32	0.00	441273.21	679343.75 N 32 12 42.65 W 103 45 12.46
		15100.00	89.91	179.64	10497.14	3624.05	-3631.98	-1251.69	0.00	441173.22	679344.38 N 32 12 41.66 W 103 45 12.46

Comments	MD	Incl	Azim Grid	TVD	VSEC	NS	EW	DLS	Northing	Easting	Latitude	Longitude
	(ft) 15200.00	(°)	(°)	(ft) 10497.29	(ft) 3724.05	(ft) -3731.98	-1251.06	(°/100ft) 0.00	(ftUS) 441073.22	(ftUS)	(N/S ° ' ") N 32 12 40.67 V	(E/W ° ' ")
	15300.00	89.91 89.91	179.64 179.64	10497.29	3824.05	-3831.98	-1251.06	0.00	441073.22		N 32 12 40.67 W	
	15400.00	89.91	179.64	10497.44	3924.05	-3931.98	-1250.43	0.00	440973.23		N 32 12 39.66 V	
	15500.00	89.91	179.64	10497.74	4024.05	-4031.98	-1249.17	0.00	440773.25		N 32 12 37.70 V	
	15600.00	89.91	179.64	10497.89	4124.05	-4131.97	-1248.54	0.00	440673.26		N 32 12 37.70 V	
IFP1, Build	15674.26	89.91	179.64	10497.09	4124.03	-4131.97	-1248.07	0.00	440573.20		N 32 12 35.98 V	
2°/100ft	15700.00	90.43	179.65	10497.92	4224.05	-4231.97	-1247.91	2.00	440573.26		N 32 12 35.72 W	
Hold	15710.89	90.65	179.65	10497.82	4234.94	-4242.87	-1247.84	2.00	440562.37	679348.23	N 32 12 35.62 V	V 103 45 12.46
	15800.00	90.65	179.65	10496.82	4324.04	-4331.96	-1247.30	0.00	440473.28	679348.76	N 32 12 34.73 V	V 103 45 12.46
	15900.00	90.65	179.65	10495.69	4424.04	-4431.96	-1246.70	0.00	440373.29	679349.37	N 32 12 33.74 V	V 103 45 12.46
	16000.00	90.65	179.65	10494.56	4524.03	-4531.95	-1246.10	0.00	440273.30		N 32 12 32.75 V	
	16100.00	90.65	179.65	10493.43	4624.02	-4631.94	-1245.49	0.00	440173.32	679350.58	N 32 12 31.77 V	V 103 45 12.45
	16200.00	90.65	179.65	10492.30	4724.02	-4731.93	-1244.89	0.00	440073.33		N 32 12 30.78 V	
	16300.00	90.65	179.65	10491.17	4824.01	-4831.92	-1244.28	0.00	439973.35		N 32 12 29.79 V	
	16400.00	90.65	179.65	10490.05	4924.00	-4931.91	-1243.68	0.00	439873.36		N 32 12 28.80 V	
	16500.00	90.65	179.65	10488.92	5024.00	-5031.91	-1243.07	0.00	439773.37		N 32 12 27.81 V	
	16600.00	90.65	179.65	10487.79	5123.99	-5131.90	-1242.47	0.00	439673.39		N 32 12 26.82 V	
	16700.00	90.65	179.65	10486.66	5223.98	-5231.89	-1241.86	0.00	439573.40		N 32 12 25.83 V	
	16800.00	90.65	179.65	10485.53	5323.98	-5331.88	-1241.26	0.00	439473.41		N 32 12 24.84 V	
	16900.00	90.65	179.65	10484.41	5423.97	-5431.87	-1240.66	0.00	439373.43		N 32 12 23.85 V	
	17000.00	90.65	179.65	10483.28	5523.97	-5531.87	-1240.05	0.00	439273.44		N 32 12 22.86 V	
	17100.00	90.65	179.65	10482.15	5623.96	-5631.86	-1239.45	0.00	439173.46		N 32 12 21.87 V	
	17200.00	90.65	179.65	10481.02	5723.95	-5731.85	-1238.84	0.00	439073.47		N 32 12 20.88 V	
	17300.00	90.65	179.65	10479.89	5823.95	-5831.84	-1238.24	0.00	438973.48		N 32 12 19.89 V	
	17400.00	90.65	179.65	10478.77	5923.94	-5931.83	-1237.63	0.00	438873.50		N 32 12 18.90 V	
	17500.00 17600.00	90.65	179.65	10477.64 10476.51	6023.93 6123.93	-6031.82 -6131.82	-1237.03 -1236.42	0.00 0.00	438773.51 438673.52		N 32 12 17.91 V N 32 12 16.92 V	
	17700.00	90.65 90.65	179.65 179.65	10475.38	6223.92	-6231.81	-1235.42	0.00	438573.54		N 32 12 15.93 V	
	17800.00	90.65	179.65	10474.25	6323.91	-6331.80	-1235.21	0.00	438473.55		N 32 12 14.94 V	
	17900.00	90.65	179.65	10474.25	6423.91	-6431.79	-1234.61	0.00	438373.57		N 32 12 14.94 V	
	18000.00	90.65	179.65	10473.12	6523.90	-6531.78	-1234.01	0.00	438273.58		N 32 12 13.93 V	
	18100.00	90.65	179.65	10470.87	6623.89	-6631.78	-1233.40	0.00	438173.59		N 32 12 11.98 V	
	18200.00	90.65	179.65	10469.74	6723.89	-6731.77	-1232.80	0.00	438073.61		N 32 12 10.99 V	
IFP2, Drop 2°/100ft	18265.62	90.65	179.65	10469.00	6789.50	-6797.38	-1232.40	0.00	438008.00		N 32 12 10.34 V	
	18300.00	89.96	179.65	10468.82	6823.88	-6831.76	-1232.19	2.00	437973.62		I 32 12 10.00 V	
Hold	18302.49	89.91	179.65	10468.82	6826.37	-6834.25	-1232.18	2.00	437971.13	679363.89		
	18400.00	89.91	179.65	10468.98	6923.88	-6931.76	-1231.58	0.00	437873.63	679364.49		
	18500.00	89.91	179.65	10469.14	7023.88	-7031.76	-1230.97	0.00	437773.63	679365.10		
	18600.00	89.91	179.65	10469.29	7123.88	-7131.75	-1230.35	0.00	437673.64		N 32 12 7.03 V	
	18700.00	89.91	179.65	10469.45	7223.88	-7231.75	-1229.74	0.00	437573.65	679366.33		
	18800.00	89.91 89.91	179.65	10469.61	7323.88 7423.88	-7331.75 -7431.75	-1229.13 -1228.52	0.00 0.00	437473.66 437373.66		N 32 12 5.05 V N 32 12 4.06 V	
	18900.00 19000.00	89.91	179.65 179.65	10469.77 10469.93	7523.88	-7431.75 -7531.75	-1228.52 -1227.90	0.00	437373.66		N 32 12 4.06 W	
	19100.00	89.91	179.65	10470.09	7623.88	-7631.74	-1227.29	0.00	437273.68		N 32 12 3.07 V	
	19200.00	89.91	179.65	10470.05	7723.88	-7731.74	-1226.68	0.00	437073.69		N 32 12 2.00 V	
	19300.00	89.91	179.65	10470.41	7823.88	-7831.74	-1226.06	0.00	436973.69		N 32 12 1.09 V	
	19400.00	89.91	179.65	10470.57	7923.88	-7931.74	-1225.45	0.00	436873.70		N 32 11 59.11 V	
	19500.00	89.91	179.65	10470.72	8023.88	-8031.74	-1224.84	0.00	436773.71		N 32 11 58.12 V	
	19600.00	89.91	179.65	10470.88	8123.88	-8131.73	-1224.23	0.00	436673.72		N 32 11 57.13 V	
	19700.00	89.91	179.65	10471.04	8223.88	-8231.73	-1223.61	0.00	436573.72		N 32 11 56.14 V	
	19800.00	89.91	179.65	10471.20	8323.88	-8331.73	-1223.00	0.00	436473.73		N 32 11 55.15 V	
	19900.00	89.91	179.65	10471.36	8423.88	-8431.73	-1222.39	0.00	436373.74		N 32 11 54.16 V	
	20000.00	89.91	179.65	10471.52	8523.88	-8531.73	-1221.78	0.00	436273.75	679374.29	N 32 11 53.17 V	V 103 45 12.42
	20100.00	89.91	179.65	10471.68	8623.88	-8631.72	-1221.16	0.00	436173.75	679374.90	N 32 11 52.18 V	V 103 45 12.42
	20200.00	89.91	179.65	10471.84	8723.88	-8731.72	-1220.55	0.00	436073.76	679375.52	N 32 11 51.20 V	V 103 45 12.42
	20300.00	89.91	179.65	10472.00	8823.88	-8831.72	-1219.94	0.00	435973.77		N 32 11 50.21 V	V 103 45 12.42
	20400.00	89.91	179.65	10472.15	8923.88	-8931.72	-1219.33	0.00	435873.78		N 32 11 49.22 V	
	20500.00	89.91	179.65	10472.31	9023.88	-9031.72	-1218.71	0.00	435773.79		N 32 11 48.23 V	
	20600.00	89.91	179.65	10472.47	9123.88	-9131.71	-1218.10	0.00	435673.79	679377.97		
	20700.00	89.91	179.65	10472.63	9223.88	-9231.71	-1217.49	0.00	435573.80		N 32 11 46.25 V	
	20800.00	89.91	179.65	10472.79	9323.88	-9331.71	-1216.88	0.00	435473.81		N 32 11 45.26 V	
LTP Cross	20856.79	89.91	179.65	10472.88	9380.67	-9388.50	-1216.53	0.00	435417.02		N 32 11 44.70 W	
SND 14 23 Fed	20900.00	89.91	179.65	10472.95	9423.88	-9431.71	-1216.26	0.00	435373.82	679379.81	N 32 11 44.27 V	V 103 45 12.42
Com P425 426H	20931.82	89.91	179.65	10473.00	9455.70	-9463.53	-1216.07	0.00	435342.00	679380.00	N 32 11 43.95 V	V 103 45 12.41
BHL												

Survey Type:

Def Plan

Survey Error Model: Survey Program: ISCWSA Rev 3 *** 3-D 97.071% Confidence 3.0000 sigma

 Description	Part	MD From (ft)	MD To (ft)	EOU Freq (ft)	Hole Size Casir (in)	ng Diameter (in)	Expected Max Inclination (deg)	Survey Tool Type	Borehole / Survey
	1	0.000	28.000	1/100.000	30.000	30.000		B001Mb_MWD+HRGM-Depth Only	SND 14 23 Fed Com P425 426H / SND 14 23 Fed Com P425 426H R0 mdy 18Oct21
	1	28.000	20931.818	1/100.000	30.000	30.000		B001Mb MWD+HRGM	SND 14 23 Fed Com P425 426H /

PECOS DISTRICT DRILLING CONDITIONS OF APPROVAL

OPERATOR'S NAME: | Chevron

LEASE NO.: | NMNM141882

WELL NAME & NO.: | SND 14 23 FED COM P425 426H

SURFACE HOLE FOOTAGE: 1082'/N & 2265'/W **BOTTOM HOLE FOOTAGE** 25'/S & 990'/W

LOCATION: Section 14, T.24 S., R.31 E., NMPM

COUNTY: Eddy County, New Mexico

COA

H2S	C Yes	No No ■ No No ■ No ■ No No ■ No No	
Potash	O None	Secretary	© R-111-P
Cave/Karst Potential	• Low	Medium	C High
Cave/Karst Potential	Critical		
Variance	O None	• Flex Hose	Other
Wellhead	Conventional	Multibowl	C Both
Other	☐4 String Area	☐ Capitan Reef	□WIPP
Other	☐ Fluid Filled	☐ Cement Squeeze	☐ Pilot Hole
Special Requirements	☐ Water Disposal	☑ COM	□ Unit
Break Testing	• Yes	O No	
Variance Wellhead Other Other Special Requirements	C None C Conventional ☐ 4 String Area ☐ Fluid Filled ☐ Water Disposal	Multibowl□ Capitan Reef□ Cement Squeeze☑ COM	© Both □WIPP □ Pilot Hole

A. HYDROGEN SULFIDE

Hydrogen Sulfide (H2S) monitors shall be installed prior to drilling out the surface shoe. If H2S is detected in concentrations greater than 100 ppm, the Hydrogen Sulfide area shall meet Onshore Order 6 requirements, which includes equipment and personnel/public protection items. If Hydrogen Sulfide is encountered, provide measured values and formations to the BLM.

B. CASING

- 1. The 13-3/8 inch surface casing shall be set at approximately 946 feet (a minimum of 70 feet (Eddy County) into the Rustler Anhydrite and above the salt) and cemented to the surface.
 - a. If cement does not circulate to the surface, the appropriate BLM office shall be notified and a temperature survey utilizing an electronic type temperature survey with surface log readout will be used or a cement bond log shall be run to verify the top of the cement. Temperature survey will be run a minimum of six hours after pumping cement and ideally between 8-10 hours after completing the cement job.

- b. Wait on cement (WOC) time for a primary cement job will be a minimum of **24 hours in the Potash Area** or 500 pounds compressive strength, whichever is greater. (This is to include the lead cement)
- c. Wait on cement (WOC) time for a remedial job will be a minimum of 4 hours after bringing cement to surface or 500 pounds compressive strength, whichever is greater.
- d. If cement falls back, remedial cementing will be done prior to drilling out that string.

Operator is approved to use contingency cement for the Intermediate and Production section. BLM shall be notify before proceeding with operation.

2. The minimum required fill of cement behind the **9-5/8** Cement to surface. If cement does not circulate see B.1.a, c-d above.

Wait on cement (WOC) time for a primary cement job is to include the lead cement slurry due to cave/karst or potash.

- ❖ In <u>Secretary Potash Areas</u> if cement does not circulate to surface on the first two casing strings, the cement on the 3rd casing string must come to surface.
- 3. The minimum required fill of cement behind the 7 inch production casing is:
 - Cement should tie-back at least **500 feet** into previous casing string. Operator shall provide method of verification.
- 4. The minimum required fill of cement behind the $5 \times 4-1/2$ inch production liner is:
 - Cement should tie-back **100 feet** into the previous casing. Operator shall provide method of verification.

C. PRESSURE CONTROL

- 1. Variance approved to use flex line from BOP to choke manifold. Manufacturer's specification to be readily available. No external damage to flex line. Flex line to be installed as straight as possible (no hard bends).
- 2. Operator has proposed a multi-bowl wellhead assembly. This assembly will only be tested when installed on the surface casing. Minimum working pressure of the blowout preventer (BOP) and related equipment (BOPE) required for drilling below the surface casing shoe shall be **5000** (**5M**) psi.
 - a. Wellhead shall be installed by manufacturer's representatives, submit documentation with subsequent sundry.
 - b. If the welding is performed by a third party, the manufacturer's representative shall monitor the temperature to verify that it does not exceed the maximum temperature of the seal.
 - c. Manufacturer representative shall install the test plug for the initial BOP test.

- d. If the cement does not circulate and one inch operations would have been possible with a standard wellhead, the well head shall be cut off, cementing operations performed and another wellhead installed.
- e. Whenever any seal subject to test pressure is broken, all the tests in OOGO2.III.A.2.i must be followed.

D. SPECIAL REQUIREMENT (S)

Communitization Agreement

- The operator will submit a Communitization Agreement to the Santa Fe Office, 301 Dinosaur Trail Santa Fe, New Mexico 87508, at least 90 days before the anticipated date of first production from a well subject to a spacing order issued by the New Mexico Oil Conservation Division. The Communitization Agreement will include the signatures of all working interest owners in all Federal and Indian leases subject to the Communitization Agreement (i.e., operating rights owners and lessees of record), or certification that the operator has obtained the written signatures of all such owners and will make those signatures available to the BLM immediately upon request.
- If the operator does not comply with this condition of approval, the BLM may take enforcement actions that include, but are not limited to, those specified in 43 CFR 3163.1.
- In addition, the well sign shall include the surface and bottom hole lease numbers. When the Communitization Agreement number is known, it shall also be on the sign.

BOPE Break Testing Variance (Note: For 5M BOPE or less)

- BOPE Break Testing is ONLY permitted for 5M BOPE or less.
- BOPE Break Testing is NOT permitted to drilling the production hole section.
- While in transfer between wells, the BOPE shall be secured by the hydraulic carrier or cradle.
- Any well control event while drilling require notification to the BLM Petroleum Engineer prior to the commencement of any BOPE Break Testing operations.
- A full BOPE test is required prior to drilling the first deep intermediate hole section. If any subsequent hole interval is deeper than the first, a full BOPE test will be required.
- The BLM is to be contacted (575-361-2822 Eddy County) 4 hours prior to BOPE tests.
- As a minimum, a full BOPE test shall be performed at 21-day intervals.
- In the event any repairs or replacement of the BOPE is required, the BOPE shall test as per Onshore Oil and Gas Order No. 2.

GENERAL REQUIREMENTS

The BLM is to be notified in advance for a representative to witness:

- a. Spudding well (minimum of 24 hours)
- b. Setting and/or Cementing of all casing strings (minimum of 4 hours)
- c. BOPE tests (minimum of 4 hours)
 - Eddy County
 Call the Carlsbad Field Office, 620 East Greene St., Carlsbad, NM 88220, (575) 361-2822
- 1. Unless the production casing has been run and cemented or the well has been properly plugged, the drilling rig shall not be removed from over the hole without prior approval.
 - a. Operator has is approve to drill multiple wells utilizing a skid/walking rig. Operator shall secure the wellbore on the current well, after installing and testing the wellhead, by installing a blind flange of like pressure rating to the wellhead and a pressure gauge that can be monitored while drilling is performed on the other well(s).
 - b. Operator is approved to set surface casing with Spudder Rig
 - Notify the BLM when moving in and removing the Spudder Rig.
 - Notify the BLM when moving in the 2nd Rig. Rig to be moved in within 90 days of notification that Spudder Rig has left the location.
 - BOP/BOPE test to be conducted per Onshore Oil and Gas Order No. 2 as soon as 2nd Rig is rigged up on well.
- 2. Floor controls are required for 3M or Greater systems. These controls will be on the rig floor, unobstructed, readily accessible to the driller and will be operational at all times during drilling and/or completion activities. Rig floor is defined as the area immediately around the rotary table; the area immediately above the substructure on which the draw works are located, this does not include the dog house or stairway area.
- 3. The record of the drilling rate along with the GR/N well log run from TD to surface (horizontal well vertical portion of hole) shall be submitted to the BLM office as well as all other logs run on the borehole 30 days from completion. If available, a digital copy of the logs is to be submitted in addition to the paper copies. The Rustler top and top and bottom of Salt are to be recorded on the Completion Report.

A. CASING

- 1. Changes to the approved APD casing program need prior approval if the items substituted are of lesser grade or different casing size or are Non-API. The Operator can exchange the components of the proposal with that of superior strength (i.e. changing from J-55 to N-80, or from 36# to 40#). Changes to the approved cement program need prior approval if the altered cement plan has less volume or strength or if the changes are substantial (i.e. Multistage tool, ECP, etc.). The initial wellhead installed on the well will remain on the well with spools used as needed.
- 2. Wait on cement (WOC) for Potash Areas: After cementing but before commencing any tests, the casing string shall stand cemented under pressure until both of the following conditions have been met: 1) cement reaches a minimum compressive strength of 500 psi for all cement blends, 2) until cement has been in place at least 24 hours. WOC time will be recorded in the driller's log. The casing intergrity test can be done (prior to the cement setting up) immediately after bumping the plug.
- 3. Wait on cement (WOC) for Water Basin: After cementing but before commencing any tests, the casing string shall stand cemented under pressure until both of the following conditions have been met: 1) cement reaches a minimum compressive strength of 500 psi at the shoe, 2) until cement has been in place at least 8 hours. WOC time will be recorded in the driller's log. See individual casing strings for details regarding lead cement slurry requirements. The casing intergrity test can be done (prior to the cement setting up) immediately after bumping the plug.
- 4. Provide compressive strengths including hours to reach required 500 pounds compressive strength prior to cementing each casing string. Have well specific cement details onsite prior to pumping the cement for each casing string.
- 5. No pea gravel permitted for remedial or fall back remedial without prior authorization from the BLM engineer.
- 6. On that portion of any well approved for a 5M BOPE system or greater, a pressure integrity test of each casing shoe shall be performed. Formation at the shoe shall be tested to a minimum of the mud weight equivalent anticipated to control the formation pressure to the next casing depth or at total depth of the well. This test shall be performed before drilling more than 20 feet of new hole.
- 7. If hardband drill pipe is rotated inside casing, returns will be monitored for metal. If metal is found in samples, drill pipe will be pulled and rubber protectors which have a larger diameter than the tool joints of the drill pipe will be installed prior to continuing drilling operations.
- 8. Whenever a casing string is cemented in the R-111-P potash area, the NMOCD requirements shall be followed.

B. PRESSURE CONTROL

- 1. All blowout preventer (BOP) and related equipment (BOPE) shall comply with well control requirements as described in Onshore Oil and Gas Order No. 2 and API RP 53 Sec. 17.
- 2. If a variance is approved for a flexible hose to be installed from the BOP to the choke manifold, the following requirements apply: The flex line must meet the requirements of API 16C. Check condition of flexible line from BOP to choke manifold, replace if exterior is damaged or if line fails test. Line to be as straight as possible with no hard bends and is to be anchored according to Manufacturer's requirements. The flexible hose can be exchanged with a hose of equal size and equal or greater pressure rating. Anchor requirements, specification sheet and hydrostatic pressure test certification matching the hose in service, to be onsite for review. These documents shall be posted in the company man's trailer and on the rig floor.
- 3. 5M or higher system requires an HCR valve, remote kill line and annular to match. The remote kill line is to be installed prior to testing the system and tested to stack pressure.
- 4. If the operator has proposed a multi-bowl wellhead assembly in the APD. The following requirements must be met:
 - a. Wellhead shall be installed by manufacturer's representatives, submit documentation with subsequent sundry.
 - b. If the welding is performed by a third party, the manufacturer's representative shall monitor the temperature to verify that it does not exceed the maximum temperature of the seal.
 - c. Manufacturer representative shall install the test plug for the initial BOP test
 - d. Whenever any seal subject to test pressure is broken, all the tests in OOGO2.III.A.2.i must be followed.
 - e. If the cement does not circulate and one inch operations would have been possible with a standard wellhead, the well head shall be cut off, cementing operations performed and another wellhead installed.
- 5. The appropriate BLM office shall be notified a minimum of 4 hours in advance for a representative to witness the tests.
 - a. In a water basin, for all casing strings utilizing slips, these are to be set as soon as the crew and rig are ready and any fallback cement remediation has been done. The casing cut-off and BOP installation can be initiated four hours after installing the slips, which will be approximately six hours after bumping the plug. For those casing strings not using slips, the minimum wait time before cut-off is eight hours after bumping the plug. BOP/BOPE testing can begin after cut-off or once cement reaches 500 psi compressive strength (including

- lead when specified), whichever is greater. However, if the float does not hold, cut-off cannot be initiated until cement reaches 500 psi compressive strength (including lead when specified).
- b. In potash areas, for all casing strings utilizing slips, these are to be set as soon as the crew and rig are ready and any fallback cement remediation has been done. For all casing strings, casing cut-off and BOP installation can be initiated at twelve hours after bumping the plug. However, **no tests** shall commence until the cement has had a minimum of 24 hours setup time, except the casing pressure test can be initiated immediately after bumping the plug (only applies to single stage cement jobs).
- c. The tests shall be done by an independent service company utilizing a test plug not a cup or J-packer. The operator also has the option of utilizing an independent tester to test without a plug (i.e. against the casing) pursuant to Onshore Order 2 with the pressure not to exceed 70% of the burst rating for the casing. Any test against the casing must meet the WOC time for water basin (8 hours) or potash (24 hours) or 500 pounds compressive strength, whichever is greater, prior to initiating the test (see casing segment as lead cement may be critical item).
- d. The test shall be run on a 5000 psi chart for a 2-3M BOP/BOP, on a 10000 psi chart for a 5M BOP/BOPE and on a 15000 psi chart for a 10M BOP/BOPE. If a linear chart is used, it shall be a one hour chart. A circular chart shall have a maximum 2 hour clock. If a twelve hour or twenty-four hour chart is used, tester shall make a notation that it is run with a two hour clock.
- e. The results of the test shall be reported to the appropriate BLM office.
- f. All tests are required to be recorded on a calibrated test chart. A copy of the BOP/BOPE test chart and a copy of independent service company test will be submitted to the appropriate BLM office.
- g. The BOP/BOPE test shall include a low pressure test from 250 to 300 psi. The test will be held for a minimum of 10 minutes if test is done with a test plug and 30 minutes without a test plug. This test shall be performed prior to the test at full stack pressure.
- h. BOP/BOPE must be tested by an independent service company within 500 feet of the top of the Wolfcamp formation if the time between the setting of the intermediate casing and reaching this depth exceeds 20 days. This test does not exclude the test prior to drilling out the casing shoe as per Onshore Order No. 2.

C. DRILLING MUD

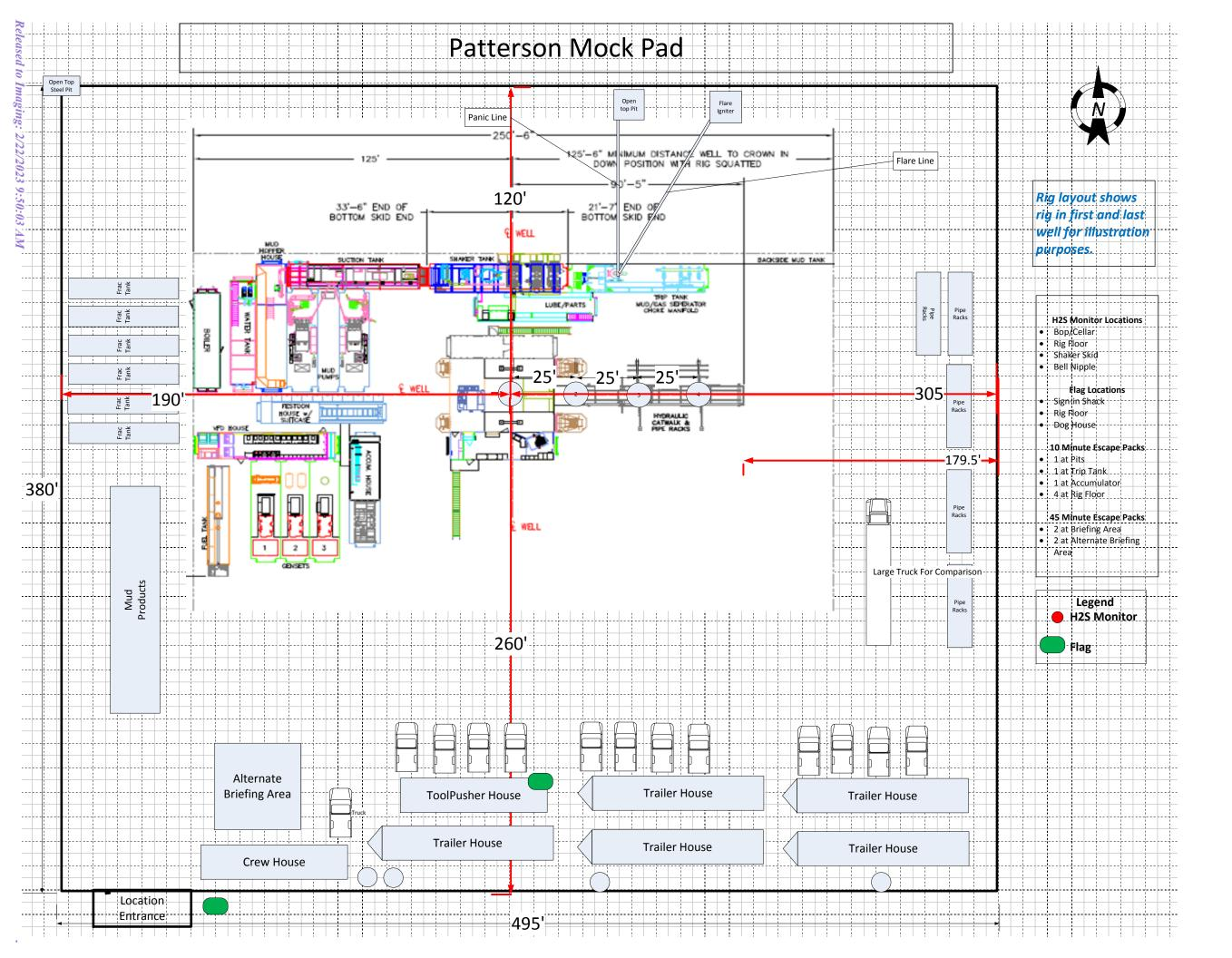
Mud system monitoring equipment, with derrick floor indicators and visual and audio alarms, shall be operating before drilling into the Wolfcamp formation, and shall be used until production casing is run and cemented.

D. WASTE MATERIAL AND FLUIDS

All waste (i.e. drilling fluids, trash, salts, chemicals, sewage, gray water, etc.) created as a result of drilling operations and completion operations shall be safely contained and disposed of properly at a waste disposal facility. No waste material or fluid shall be disposed of on the well location or surrounding area.

Porto-johns and trash containers will be on-location during fracturing operations or any other crew-intensive operations.

ZS 100322



Inten ⁻	t	As Dril	led									
API#												
Ope	rator Nai	me:				Property N	lame					Well Number
Kick C	Off Point	(KOP)										
UL	Section	Township	Range	Lot	Feet	From N	1/S	Feet	Fro	om E/W	County	
Latitu	ıde				Longitu	ıde					NAD	
UL	Section	t (FTP)	Range	Lot	Feet	From N	1/S	Feet	Fro	om E/W	County	
Latitu	ıde				Longitu	ıde					NAD	
Last T UL Latitu	Section	t (LTP) Township	Range	Lot	Feet Longitu	From N/S	Feet		From E/W	Coun	ty	
					Longico					, with		
s this	well the	defining w	vell for th	e Hori	zontal Տլ	pacing Unit?]			
s this	well an	infill well?										
	l is yes p ng Unit.	lease provi	de API if	availal	ole, Ope	rator Name	and v	vell nu	umber fo	r Defini	ng well fo	or Horizontal
API#												
Ope	rator Nai	me:	ı			Property N	lame					Well Number

KZ 06/29/2018

Well Name: SND 14 23 FED COM P425



U.S. Department of the Interior BUREAU OF LAND MANAGEMENT

Drilling Plan Data Report

02/08/2023

APD ID: 10400083450

Submission Date: 03/07/2022

Highlighted data reflects the most recent changes

Operator Name: CHEVRON USA INCORPORATED

Well Number: 426H

Well Type: OIL WELL

Well Work Type: Drill

Show Final Text

Section 1 - Geologic Formations

Formation ID	Formation Name	Elevation	True Vertical	Measured Depth	Lithologies	Mineral Resources	Producing Formatio
8188612	RUSTLER	3572	712	921	DOLOMITE	NONE	N
8188633	SALADO	2546	1026	1026	ANHYDRITE, SALT	NONE	N
8188629	CASTILE	641	2931	2931	ANHYDRITE	NONE	N
8188631	LAMAR	-932	4504	4504	LIMESTONE	NONE	N
8188613	BELL CANYON	-952	4524	4524	SANDSTONE	NONE	N
8188617	CHERRY CANYON	-1832	5404	5404	SANDSTONE	NATURAL GAS, OIL	N
8188627	BRUSHY CANYON	-3100	6672	6771	SANDSTONE	NONE	N
8188619	BONE SPRING LIME	-4787	8359	8557	LIMESTONE	NONE	N
8188620	UPPER AVALON SHALE	-4857	8429	9097	LIMESTONE, SHALE	NATURAL GAS, OIL	N
8188634	BONE SPRING 1ST	-5837	9409	9875	SANDSTONE	NATURAL GAS, OIL	N
8188635	BONE SPRING 2ND	-6440	10012	20931	SANDSTONE	NATURAL GAS, OIL	Y

Section 2 - Blowout Prevention

Pressure Rating (PSI): 5M Rating Depth: 10473

Equipment: Chevron will have a minimum of a 5,000 psi rig stack (see proposed schematic) for drill out below surface casing. The stack will be tested as specified in the attached testing requirements. Batch drilling of the surface, production, and production liner will take place. A full BOP test will be performed per hole section, unless approval from BLM is received otherwise (see variance request below). Flex choke hose will be used for all wells on the pad (see attached specs and variance). BOP test will be conducted by a third party.

Requesting Variance? YES

Variance request: - Chevron respectfully request to vary from the Onshore Order 2 where it states: "(A full BOP Test) shall be performed: when initially installed and whenever any seal subject to test pressure is broken." We propose to break test if able to finish the next hole section within 21 days of the previous full

BLOWOUT PREVENTER SCHEMATIC

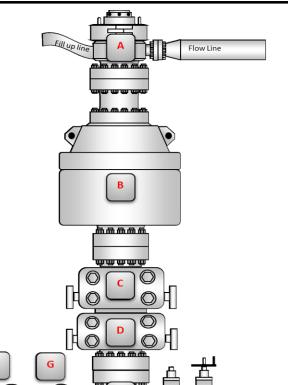
Operation: **Intermediate & Production Drilling Operations**

BOP Stack Pressure Part Size Description Rating 13-5/8" N/A Rotating Head/Bell nipple 13-5/8" 5,000 Annular В 13-5/8" C 10,000 Blind Ram 13-5/8" 10,000 D Pipe Ram Ē 13-5/8" 10,000 **Mud Cross** F 13-5/8" 10,000 Pipe Ram

Minimum System operation pressure

Kill Line Pressure Part Size Description Rating Inside Kill Line Valve (gate 2" G 10,000 valve) Outside Kill Line Valve 2" 10,000 (gate valve) 2" 10,000 Kill Line Check valve

5,000 psi



<u>Choke line</u>					
Part	Size	Pressure	Description		
		Rating			
J	3"	10,000	HCR (gate valve)		
К	3"	10,000	Manual HCR (gate valve)		
Wellhead					
Part	Size	Pressure	Description		
		Rating			
	13-5/8"	5,000	FMC Multihowl wellhead		

Wellhead						
Part	Size	Pressure Rating	Description			
L	13-5/8"	5,000	FMC Multibowl wellhead			



The installed BOP equipment meets at least the minimum requirements (rating, type, size, configuration) as shown on this schematic. Components may be substituted for equivalent equipment rated to higher pressures. Additional components may be put into place as long as they meet or exceed the minimum pressure rating of the system.

All valves on the kill line and choke line will be full opening and will allow straight flow through.

Manual (hand wheels) or automatic locking devices will be installed on all ram preventers. Hand wheels will also be install on all manual valves on the choke and

A valve will be installed in the closing line as close as possible to the annular preventer to act as a locking device. This valve will remain open unless accumulator is inoperative.

Upper kelly cock valve with handle will be available on rig floor along with saved valve and subs to fit all drill string connections in use.

District I
1625 N. French Dr., Hobbs, NM 88240
Phone: (575) 393-6161 Fax: (575) 393-0720

District II 811 S. First St., Artesia, NM 88210 Phone: (575) 748-1283 Fax: (575) 748-9720

District III 1000 Rio Brazos Rd., Aztec, NM 87410 Phone:(505) 334-6178 Fax:(505) 334-6170

1220 S. St Francis Dr., Santa Fe, NM 87505 Phone:(505) 476-3470 Fax:(505) 476-3462

State of New Mexico Energy, Minerals and Natural Resources Oil Conservation Division 1220 S. St Francis Dr. **Santa Fe, NM 87505**

CONDITIONS

Action 185447

CONDITIONS

Operator:	OGRID:			
CHEVRON U S A INC	4323			
6301 Deauville Blvd	Action Number:			
Midland, TX 79706	185447			
	Action Type:			
	[C-101] BLM - Federal/Indian Land Lease (Form 3160-3)			

CONDITIONS

Created By	Condition	Condition Date
kpickford	Will require a name change complying with OCD policy prior to putting the well into production.	2/14/2023
kpickford	Will require administrative order for non-standard spacing unit	2/14/2023
kpickford	Notify OCD 24 hours prior to casing & cement	2/14/2023
kpickford	Will require a File As Drilled C-102 and a Directional Survey with the C-104	2/14/2023
kpickford	Once the well is spud, to prevent ground water contamination through whole or partial conduits from the surface, the operator shall drill without interruption through the fresh water zone or zones and shall immediately set in cement the water protection string	2/14/2023
kpickford	Cement is required to circulate on both surface and intermediate1 strings of casing	2/14/2023
kpickford	Oil base muds are not to be used until fresh water zones are cased and cemented providing isolation from the oil or diesel. This includes synthetic oils. Oil based mud, drilling fluids and solids must be contained in a steel closed loop system	2/14/2023