District I 1625 N. French Dr., Hobbs, NM 88240 1301 W. Grand Avenue, Artesia, NM 88210 District III 1000 Rio Brazos Road, Aztec, NM 87410 District IV 1220 S. St. Francis Dr., Santa Fe, NM 87505

Date:

Attach Additional Sheets If Necessary

State of New Mexico Energy Minerals and Natural Resources

Oil Conservation Division 1220 South St. Francis Dr. Santa Fe, NM 87505

PJXK1688436312 Form C-141

Revised October 10, 2003

Submit 2 Copies to appropriate District Office in accordance with Rule 116 on back side of form

Release Notification and Corrective Action OPERATOR Initial Report Final Report Name of Company COG Operating LLC Contact Robert McNeill Address 600 W. Illinois Ave, Midland, Texas 79701 Telephone No. (432) 230-0077 Facility Name Corazon State Unit #1H Facility Type Tank Battery Mineral Owner Lease No. (API) 30-025-40714 Surface Owner: State LOCATION OF RELEASE Unit Letter Section Township Range Feet from the North/South Line Feet from the East/West Line County X 3 218 33E Latitude 32.50081 N° Longitude 103.55281 W° NATURE OF RELEASE Type of Release: Oil and Produced Water Volume of Release 15 bbls of Volume Recovered 13 bbls of Oil, Oil, 3 bbls of Produced Water 2bbls of Produced Water Date and Hour of Discovery Source of Release: FWKO Date and Hour of Occurrence 05-05-2013 05-05-2013 6:00 am Was Immediate Notice Given? If YES, To Whom? ☐ Yes ☐ No ☒ Not Required By Whom? Date and Hour Was a Watercourse Reached? If YES, Volume Impacting the Watercourse. ☐ Yes ☒ No N/A If a Watercourse was Impacted, Describe Fully.* N/A Describe Cause of Problem and Remedial Action Taken.* The electric submersible pump grounded out due to a mechanical failure causing high pressure to blow out a gasket on the water dump valve and the sight glass on the FWKO. The contaminated area was excavated to below the NM RRAL and then backfilled with clean material up to grade. The contaminated material was taken to a proper disposal. Describe Area Affected and Cleanup Action Taken.* Tetra Tech inspected site and collected samples to define spills extent. Soil that exceeded RRAL was removed and hauled away for proper disposal. Site was then brought up to surface grade with clean backfill material. Tetra Tech prepared closure report and submitted to NMOCD for review. I hereby certify that the information given above is true and complete to the best of my knowledge and understand that pursuant to NMOCD rules and regulations all operators are required to report and/or file certain release notifications and perform corrective actions for releases which may endanger public health or the environment. The acceptance of a C-141 report by the NMOCD marked as "Final Report" does not relieve the operator of liability should their operations have failed to adequately investigate and remediate contamination that pose a threat to ground water, surface water, human health or the environment. In addition, NMOCD acceptance of a C-141 report does not relieve the operator of responsibility for compliance with any other federal, state, or local laws and/or regulations. OIL CONSERVATION DIVISION Signature: Approved by District Supervisor: Printed Name: Ike Tavarez Title: Senior Project Manager Approval Date: **Expiration Date:** E-mail Address: ike.tavarez@tetratech.com Conditions of Approval: Attached Phone: (432) 682-4559

SITE INFORMATION Report Type: Closure **General Site Information:** Corazon State Unit #1H Site: **COG Operating LLC** Company: T21S Section, Township and Range Unit P Sec 3 **R33E** (API#) 30-025-40714 Lease Number: Lea County County: GPS: 103.55344° W 32.50090° N Surface Owner: State Mineral Owner: From the intersection of Hwy 176 and Marathon Rd., travel west on Hwy 176 for 5.1 miles, turn Directions: left (south) onto lease road and travel 1.8 miles, turn left (east) and travel 1.4 miles to the site. Release Data: Date Released: 5/5/2013 Type Release: Produced Water and Oil Source of Contamination: **FWKO** Fluid Released: 15 bbls Oil 3 bbls Produced Water Fluids Recovered: 13 bbls Oil 2 bbls Produced Water Official Communication: Name: Robert McNeill Ike Tavarez Company: COG Operating, LLC Tetra Tech Address: One Concho Center 1910 N. Big Spring 600 W. Illinois Ave. City: Midland Texas, 79701 Midland, Texas Phone number: (432) 686-3023 (432) 682-4559 (432) 684-7137 Fax: Email: ike.tavarez@tetratech.com pellis@conchoresources.com

Depth to Groundwater:	Ranking Score	Site Data
<50 ft	20	
50-99 ft	10	10
>100 ft.	0	0
WellHead Protection:	Ranking Score	Site Data
Water Source <1,000 ft., Private <200 ft.	20	
Water Source >1,000 ft., Private >200 ft.	0	0
Surface Body of Water:	Ranking Score	Site Data
<200 ft.	20	The state of the s
200 ft - 1,000 ft.	10	
>1,000 ft.	0	0
Total Ranking Score:	0	
		HORRE

 Benzene
 Total BTEX
 TPH

 10
 50
 5,000

HOBBS OCD JAN 2 4 2014







RECEIVED

November 04, 2013

Mr. Geoffrey Leking Environmental Engineer Specialist Oil Conservation Division, District 1 1625 North French Drive Hobbs, New Mexico 88240

Re: Closure Report for the COG Operating LLC., Corazon State Unit #1H, Unit P, Section 3, Township 21 South, Range 33 East, Lea County, New Mexico.

Mr. Leking:

Tetra Tech, Inc. (Tetra Tech) was contacted by COG Operating LLC. (COG) to assess a spill from the Corazon State Unit #1H located in Unit P, Section 3, Township 21 South, Range 33 East, Lea County, New Mexico (Site). The spill site coordinates are N 32.50090°, W 103.55344°. The site location is shown on Figures 1 and 2.

Background

According to the State of New Mexico C-141 Initial Report, the leak was discovered on May 5, 2013, and released approximately eighteen (18) barrels of produced fluid from the free water knock out. To alleviate the problem, COG personnel replaced the free water knock out and the back pressure relief valve. Fifteen (15) barrels of standing fluids were recovered. The spill initiated inside of a lined facility but a light overspray affected the adjacent pasture measuring approximately 75' x 115'. The pooled area (heaviest stained area) in the pasture measured approximately 20' x 20'. The initial C-141 form is enclosed in Appendix Δ

Groundwater

No water wells were listed within Section 3. According to the NMOCD groundwater map, the average depth to groundwater in this area is approximately 125' below surface. The average depth to groundwater map is shown in Appendix B.



Regulatory

A risk-based evaluation was performed for the Site in accordance with the New Mexico Oil Conservation Division (NMOCD) Guidelines for Remediation of Leaks, Spills and Releases, dated August 13, 1993. The guidelines require a risk-based evaluation of the site to determine recommended remedial action levels (RRAL) for benzene, toluene, ethylbenzene and xylene (collectively referred to as BTEX) and total petroleum hydrocarbons (TPH) in soil. The proposed RRAL for benzene was determined to be 10 parts per million (ppm) or milligrams per kilogram (mg/kg) and 50 ppm for total BTEX (sum of benzene, toluene, ethylbenzene, and xylene). Based upon the depth to groundwater, the proposed RRAL for TPH is 5,000 mg/kg.

Soil Assessment and Analytical Results

On May 31, 2013, Tetra Tech personnel inspected and sampled the spill area. The heaviest stained area (20' x 20') was assessed and installed one (1) auger hole (AH-1) using a stainless steel hand auger. Selected samples were analyzed for TPH analysis by EPA method 8015 modified, BTEX by EPA Method 8021B and chloride by EPA method 300.0. Copies of laboratory analysis and chain-of-custody documentation are included in Appendix C. The sampling results are summarized in Table 1. The auger hole location is shown on Figure 3.

Referring to Table 1, AH-1 sample at 0-1' did not exceed the TPH or BTEX RRAL's. A chloride concentration of 2,050 mg/kg was detected at 0-1', but declined with depth to 785 mg/kg at 1-1.5' and 25.5 mg/kg at 2-2.5' below surface.

Remedial Activities

On May 31, 2013, Tetra Tech supervised the excavation of AH-1, and the area was excavated to 1.5' below surface. Once excavated, a confirmation sample was collected for analysis. Referring to Table 1, the confirmation sample showed a chloride concentration of 224 mg/Kg. Based on the results, the area was then backfilled and brought to grade with clean material. Approximately 13 cubic yards of soil were hauled off to the proper disposal.



Conclusion

Based on the remedial activities performed, COG requests closure of this site. The final C-141 is included in Appendix A. If you have any questions or comments concerning the assessment or the remedial activities for this site, please call me at (432) 682-4559.

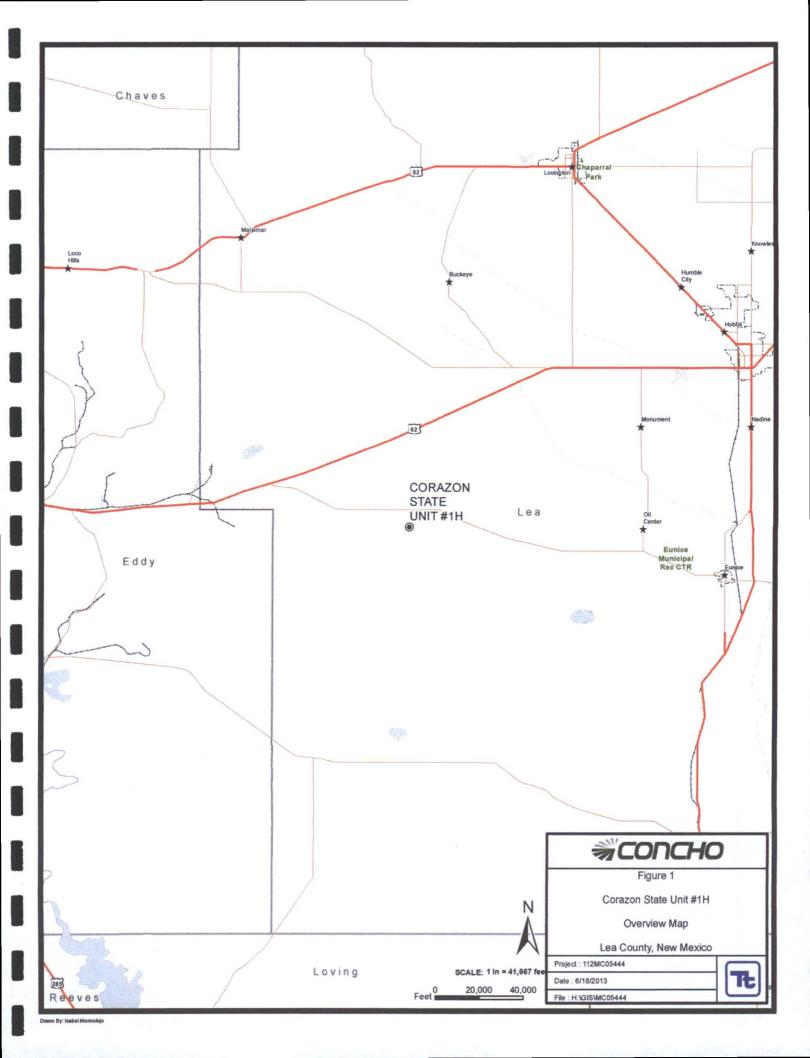
Respectfully submitted,

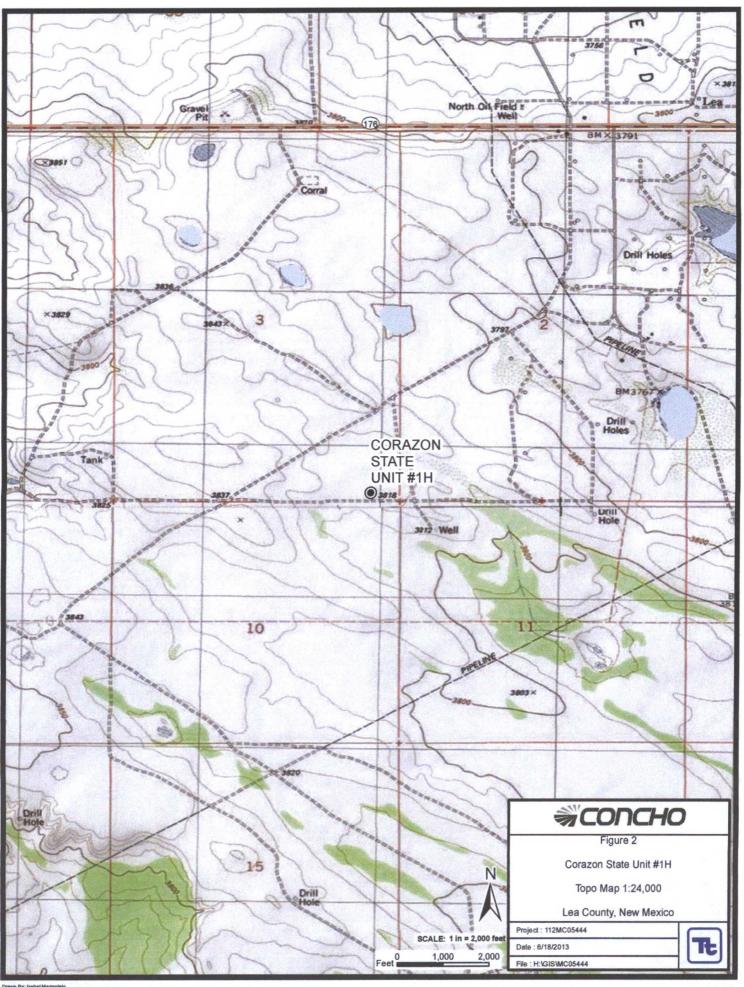
TETRA TECH)


Ike Tavarez, PG

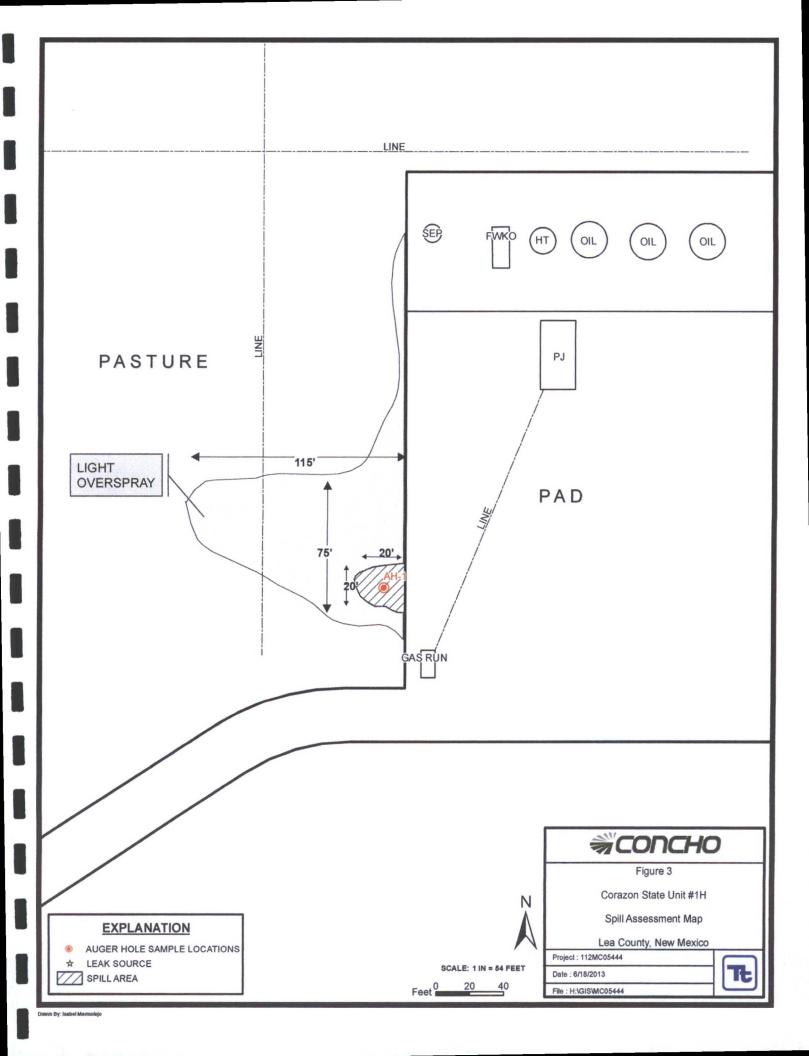
Senior Project Manager

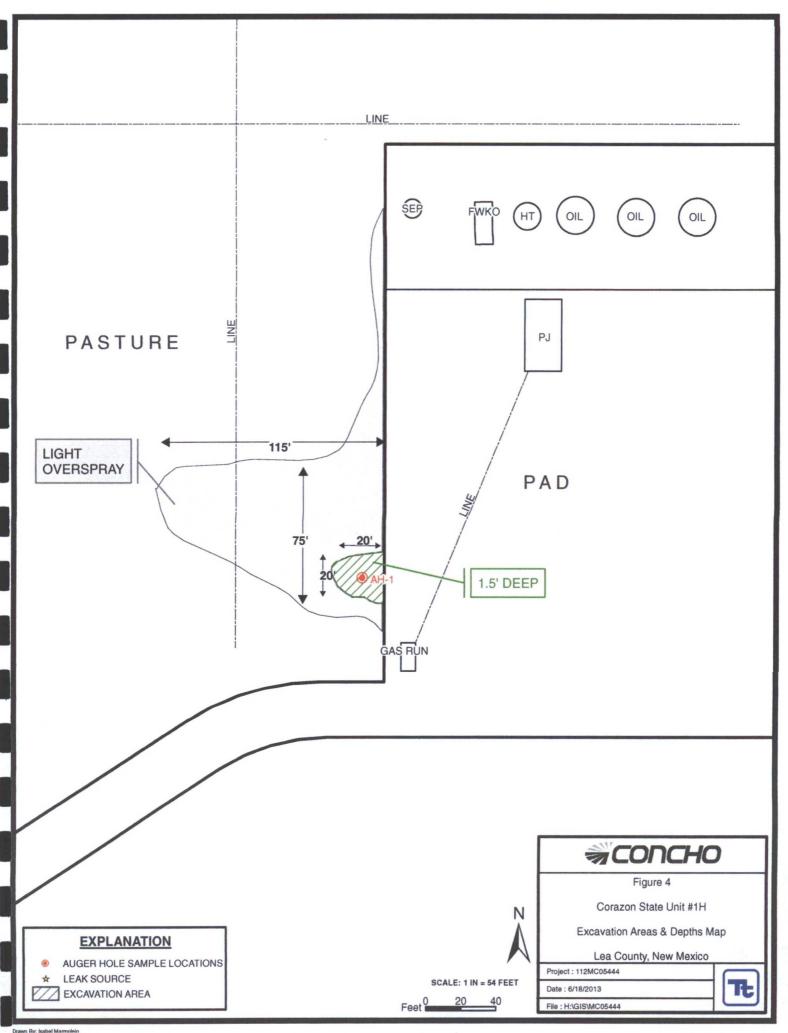
cc: Robert McNeill - COG











Eddy County, New Mexico Corazon State Unit 1H COG Operating LLC. Table 1

!	Sample	BEB	Excavation	Soil	Soil Status	T	TPH (mg/kg)	(1	Benzene Toluene	Toluene	Ethlybenzene	Xylene	Total	Chloride
Sample ID	Date	Sample Depth (ft)	Depth (ft) Depth (ft)	In-Situ Remov	Removed	GRO	DRO	Total	(mg/kg) (mg/kg)	(mg/kg)	(mg/kg)	(mg/kg)	(mg/kg)	(mg/kg)
AH-1	5/31/2013	0-1	0		×	<4.00	67.9	67.9	<0.0200 <0.0200	<0.0200	<0.0200	<0.0200 <0.0200	<0.0200	2,050
	=	1-1.5	=	×		1		,		1	1	1		785
	=	2-5.5	=	×		1	,		1	1	1	1	1	25.5
CS-1 Bottom Hole 10/23/2013	10/23/2013	1	1.5	×			,	1		1	3			224

Excavated


Not Analyzed

Below Excavation Bottom


(BEB)

COG Operating LLC Corazon State Unit #1H Tank Battery Lea County, New Mexico





View East - AH-1 at 1.5'



View Northeast - AH-1 backfilled

Water Well Data Average Depth to Groundwater (ft) COG-Corazon State Unit #1H Lea County, New Mexico

3	5	outh 4	3	2 East	1	6	20 Sc	4 125		4 East	1	6 5		0 Sc	4	3	35 Eas	1
	278											64						
	8	9	10	11	12	7	8	9	10	11	12	7	8		9	10	11	12
В	17	16	15	14	13	18	17 128	16	15	14	13	18	17		16	15	14	13
							140			150								
9	20	21	22	23	+300	19	20	21	22	23	24	19	20		21	22	23	24
0	29	28	27	26	25	30	29	28	27	26	25	30	29		28	27	26	25
1	32	33	34	35	36	31	32	33	34 8	2 35	36	31	85 32		33 89	34	35	36
	21 S	outh		32 East			21 Sc	uth	3	3 East		-	2	1 Sc		- ;	34 East	t
	5	4	3	2	1	6	5	4	3	2 79	1	6	5	- Contraction	4	3	2	1
									SITE	107								
,	8	9	10	11	12	7	8	9	10	11	12	7	8		9	10	11	12
8	17	16	15	14	13	18	17	16	15	14	13	18	17		16	15	14	13
9	20	21	22	23	24	19	20	21	22	23	24	19	20		21	22	23	24
30	29	28	27	26	25	30	29	28	27	26	25	30	29		28	27	26	25
31	32	33	34	35	36	31	32	179 33	34	35	36	31	32		33	34	35	36
														-				_
	22 S	outh	;	32 East			22 Sc	uth	3	3 East			2	2 So	uth		34 East	t
3	5	4	3	2	1	6	5	4	3	2	1	6	5		4	3	2	1
	8	9	10	11	12	7	8	9	10	11	12	7	8		9	10	11	12
8	17	16	15	14 382	13	18	17	16	15	14	13	18	17		16	15	14	13
19 (S)	20	21	22	350 23	24	19	20	21	22	23	391	19	20		21	22	23	24
80																		24
0	29	28	27	26	25	30	29	28	27	26	25	30	29		28	27	26	25
31	32	33	34	35	36	31	32	33	34	35	36	31	32		33	34	35	36

USGS Well Reports

Field water level

NMOCD - Groundwater Data

New Mexico Water and Infrastructure Data System

Geology and Groundwater Conditions in Southern Eddy, County, NM



6701 Aberdeen Avenue, Suite 9 200 East Sunset Road, Suite E

5002 Basin Street, Suite A1 (BioAquatic) 2501 Mayes Rd., Suite 100

Lubbock, El Paso. Texas 79922 Midland. Texas 79703 Carroliton. Texas 75006

Texas 79424 800-378-1296 806-794-1296 915-585-3443 432 • 689 • 6301

FAX 806 • 794 • 1298 FAX 915 - 585 - 4944 FAX 432-689-6313

972-242-7750

E-Mail: lab@traceanalysis.com WEB: www.traceanalysis.com

Certifications

HUB NCTRCA DBE NELAP DoD LELAP Oklahoma ISO 17025 Kansas

Analytical and Quality Control Report

Ike Tavarez

Tetra Tech

1910 N. Big Spring Street

Midland, TX, 79705

Report Date:

June 7, 2013

Work Order:

13060302

Project Location: Eddy Co., NM

Project Name:

COG/Corazon State Unit 1 H

Project Number:

112MC05444

Enclosed are the Analytical Report and Quality Control Report for the following sample(s) submitted to TraceAnalysis, Inc.

			Date	Time	Date
Sample	Description	Matrix	Taken	Taken	Received
330697	AH-1 0-1'	soil	2013-05-31	00:00	2013-05-31
330698	AH-1 1-1.5'	soil	2013-05-31	00:00	2013-05-31
330699	AH-1 2-2.5'	soil	2013-05-31	00:00	2013-05-31

These results represent only the samples received in the laboratory. The Quality Control Report is generated on a batch basis. All information contained in this report is for the analytical batch(es) in which your sample(s) were analyzed.

This report consists of a total of 17 pages and shall not be reproduced except in its entirety, without written approval of TraceAnalysis, Inc.

Dr. Blair Leftwich, Director Dr. Michael Abel, Project Manager

Report Contents

Case Narrative	:
Analytical Report Sample 330697 (AH-1 0-1')	4
Sample 330699 (AH-1 2-2.5')	
Method Blanks	,
QC Batch 102009 - Method Blank (1)	,
QC Batch 102052 - Method Blank (1)	,
QC Batch 102060 - Method Blank (1)	,
QC Batch 102079 - Method Blank (1)	8
Laboratory Control Spikes	9
QC Batch 102009 - LCS (1)	(
QC Batch 102052 - LCS (1)	(
QC Batch 102060 - LCS (1)	10
QC Batch 102079 - LCS (1)	10
QC Batch 102009 - MS (1)	10
000 1 100000 300 (1)	11
OG D . 1 400000 350 (4)	11
	12
Calibration Standards	13
0.00 0.	13
OG D . 1 +00000 GGT (0)	13
OC D. I seeded CCTI (c)	13
	13
	13
OG D . I second GGI (c)	14
OCI D. I. LODOPO COTT (O)	14
OG P + 1 400000 GGT (4)	14
000 7 1 100000 0007 (0)	14
000 7 1 1000 70 000 11 (1)	15
OCI D. I. LORONG. COTT. (0)	15
	15
**	16
	16
	16
Standard Flags	16

Case Narrative

Samples for project COG/Corazon State Unit 1 H were received by TraceAnalysis, Inc. on 2013-05-31 and assigned to work order 13060302. Samples for work order 13060302 were received intact at a temperature of 5.1 C.

Samples were analyzed for the following tests using their respective methods.

		Prep	Prep	QC	Analysis
Test	Method	Batch	Date	Batch	Date
BTEX	S 8021B	86470	2013-06-05 at 11:30	102079	2013-06-07 at 08:53
Chloride (Titration)	SM 4500-Cl B	86384	2013-06-04 at 08:55	102060	2013-06-06 at 15:00
TPH DRO - NEW	S 8015 D	86425	2013-06-04 at 13:00	102009	2013-06-05 at 11:27
TPH GRO	S 8015 D	86462	2013-06-05 at 09:00	102052	2013-06-06 at 12:07

Results for these samples are reported on a wet weight basis unless data package indicates otherwise.

A matrix spike (MS) and matrix spike duplicate (MSD) sample is chosen at random from each preparation batch. The MS and MSD will indicate if a site specific matrix problem is occurring, however, it may not pertain to the samples for work order 13060302 since the sample was chosen at random. Therefore, the validity of the analytical data reported has been determined by the laboratory control sample (LCS) and the method blank (MB). These quality control measures are performed with each preparation batch to ensure data integrity.

All other exceptions associated with this report have been footnoted on the appropriate analytical page to assist in general data comprehension. Please contact the laboratory directly if there are any questions regarding this project.

Report Date: June 7, 2013 112MC05444

Work Order: 13060302 COG/Corazon State Unit 1 H Page Number: 4 of 17 Eddy Co., NM

Analytical Report

Sample: 330697 - AH-1 0-1'

Midland Laboratory:

Analysis: BTEX QC Batch: 102079 Prep Batch: 86470

Analytical Method: S 8021B Date Analyzed: Sample Preparation:

2013-06-07 2013-06-05 Prep Method: S 5035 Analyzed By: KC

KC

Prepared By:

			RL			
Parameter	Flag	Cert	Result	Units	Dilution	RL
Benzene	U	1	< 0.0200	mg/Kg	1	0.0200
Toluene	U	1	< 0.0200	mg/Kg	1	0.0200
Ethylbenzene	υ	1	< 0.0200	mg/Kg	1	0.0200
Xylene	U	1	< 0.0200	mg/Kg	1	0.0200

						Spike	Percent	Recovery
Surrogate	Flag	Cert	Result	Units	Dilution	Amount	Recovery	Limits
Trifluorotoluene (TFT)			1.66	mg/Kg	1	2.00	83	70 - 130
4-Bromofluorobenzene (4-BFB)			1.69	mg/Kg	1	2.00	84	70 - 130

Sample: 330697 - AH-1 0-1'

Laboratory:

Midland

Analysis: Chloride (Titration) QC Batch: 102060 Prep Batch: 86384

Analytical Method: Date Analyzed:

Sample Preparation:

SM 4500-Cl B 2013-06-06 2013-06-04

Prep Method: N/A Analyzed By: AR Prepared By: AR.

RL Parameter Flag Cert Result Units Dilution RL2050 mg/Kg Chloride 10 4.00

Sample: 330697 - AH-1 0-1'

Laboratory:

Midland

Analysis: TPH DRO - NEW QC Batch: 102009 Prep Batch: 86425

Analytical Method: Date Analyzed:

S 8015 D 2013-06-05 2013-06-04 Prep Method: N/A Analyzed By: CW Prepared By: CW

RLParameter Flag Cert Result Units Dilution RL DRO 57.9 mg/Kg 50.0

Sample Preparation:

112MC05444

Work Order: 13060302 COG/Corazon State Unit 1 H Page Number: 5 of 17

Eddy Co., NM

C		T31	<u></u>	D	TT-14	Dilati	Spike	Percent	Recovery
Surrogate		Flag	Cert	Result	Units	Dilution	Amount	Recovery	Limits
n-Tricosane	Qsr	Qsr		143	mg/Kg	1	100	143	55.1 - 135.7

Sample: 330697 - AH-1 0-1'

Laboratory: Analysis:

Midland TPH GRO

QC Batch: Prep Batch:

102052 86462

Analytical Method:

Date Analyzed:

S 8015 D 2013-06-06 Sample Preparation: 2013-06-05 Prep Method: S 5035

Analyzed By: KC Prepared By: KC

RLFlag Cert Result Units Dilution RL Parameter \overline{GRO} < 4.00 mg/Kg 4.00 1

Surrogate	Flag	Cert	Result	Units	Dilution	Spike Amount	Percent Recovery	Recovery Limits
Trifluorotoluene (TFT)			1.74	mg/Kg	1	2.00	87	70 - 130
4-Bromofluorobenzene (4-BFB)			1.70	mg/Kg	1	2.00	85	70 - 130

Sample: 330698 - AH-1 1-1.5'

Laboratory:

Midland

Analysis:

Chloride (Titration)

QC Batch: 102060 86384 Prep Batch:

Analytical Method: Date Analyzed:

Sample Preparation:

SM 4500-Cl B 2013-06-06 2013-06-04

Prep Method: N/A

Analyzed By: AR Prepared By: AR

RL Dilution Parameter Flag Cert Result Units RLChloride 785 mg/Kg 10 4.00

Sample: 330699 - AH-1 2-2.5'

Laboratory:

Midland

102060

86384

Analysis: QC Batch:

Prep Batch:

Chloride (Titration)

Analytical Method: Date Analyzed:

Sample Preparation:

SM 4500-Cl B 2013-06-06

2013-06-04

Prep Method: N/AAnalyzed By: AR Prepared By: AR

continued ...

Report Date: June 7, 2013 112MC05444

Work Order: 13060302 COG/Corazon State Unit 1 H Page Number: 6 of 17

Eddy Co., NM $\,$

sample 330699 continued . . .

Parameter	Flag	Cert	RL Result	Units	Dilution	RL
D	T)	G .	RL	TT	D1. (1	DI
Parameter	Flag	Cert	Result	Units	Dilution	RL
Chloride			25.5	mg/Kg	5	4.00

112MC05444

Work Order: 13060302 COG/Corazon State Unit 1 H Page Number: 7 of 17 Eddy Co., NM

Method Blanks

Method Blank (1)

QC Batch: 102009

QC Batch:

DRO

102009

Date Analyzed:

2013-06-05

Analyzed By: CW

Prep Batch: 86425

QC Preparation:

2013-06-04

Prepared By: CW

MDL Flag Cert Parameter

Result < 10.2 Units

mg/Kg

RL50

Recovery Spike Percent Surrogate Flag Cert Result Units Dilution Amount Recovery Limits n-Tricosane 128 mg/Kg 100 128 55.1 - 135.7

Method Blank (1)

QC Batch: 102052

QC Batch:

102052

Date Analyzed:

2013-06-06

Analyzed By: KC

Prep Batch: 86462

Prepared By: KC

QC Preparation: 2013-06-05

MDL Parameter Flag Cert Result Units RLGRO 3.33 mg/Kg 1

						Spike	Percent	Recovery
Surrogate	Flag	Cert	Result	Units	Dilution	Amount	Recovery	Limits
Trifluorotoluene (TFT)			1.74	mg/Kg	1	2.00	87	70 - 130
4-Bromofluorobenzene (4-BFB)			1.63	mg/Kg	1	2.00	82	70 - 130

Method Blank (1)

QC Batch: 102060

QC Batch:

102060

Date Analyzed:

2013-06-06

Analyzed By: AR

Prep Batch: 86384

Chloride

QC Preparation:

2013-06-04

Prepared By:

AR

Parameter Flag Cert

MDL Result Units RL< 3.85 mg/Kg 4

Work Order: 13060302 COG/Corazon State Unit 1 H Page Number: 8 of 17 Eddy Co., NM

112MC05444

Method Blank (1)

QC Batch: 102079

QC Batch: Prep Batch: 86470

102079

Date Analyzed:

2013-06-07

QC Preparation: 2013-06-05

Analyzed By: KC

Prepared By: KC

			MDL		
Parameter	Flag	Cert	Result	Units	RL
Benzene		1	< 0.00810	mg/Kg	0.02
Toluene		1	< 0.00750	mg/Kg	0.02
Ethylbenzene		1	< 0.00730	mg/Kg	0.02
Xylene		1	< 0.00700	mg/Kg	0.02

						Spike	Percent	Recovery
Surrogate	Flag	Cert	Result	Units	Dilution	Amount	Recovery	Limits
Trifluorotoluene (TFT)			1.64	mg/Kg	1	2.00	82	70 - 130
4-Bromofluorobenzene (4-BFB)			1.64	mg/Kg	1	2.00	82	70 - 130

112MC05444

Work Order: 13060302 COG/Corazon State Unit 1 H Page Number: 9 of 17

Eddy Co., NM

Laboratory Control Spikes

Laboratory Control Spike (LCS-1)

QC Batch:

102009

Date Analyzed:

2013-06-05

Analyzed By: CW

Prep Batch: 86425

QC Preparation: 2013-06-04

Prepared By: CW

			LCS			Spike	Matrix		Rec.
Param	\mathbf{F}	C	Result	Units	Dil.	Amount	Result	Rec.	Limit
DRO		1	214	mg/Kg	1	250	<10.2	86	66.9 - 119.9

Percent recovery is based on the spike result. RPD is based on the spike and spike duplicate result.

			LCSD			Spike	Matrix		Rec.		RPD
Param	F	C	Result	Units	Dil.	Amount	Result	Rec.	Limit	RPD	Limit
DRO		1	194	mg/Kg	1	250	<10.2	78	66.9 - 119.9	10	20

Percent recovery is based on the spike result. RPD is based on the spike and spike duplicate result.

	LCS	LCSD			Spike	LCS	LCSD	Rec.
Surrogate	Result	Result	Units	Dil.	Amount	Rec.	Rec.	Limit
n-Tricosane	138	123	mg/Kg	1	100	138	123	76.8 - 140.2

Laboratory Control Spike (LCS-1)

QC Batch:

102052

Date Analyzed:

2013-06-06

Analyzed By: KC

Prep Batch: 86462

QC Preparation:

2013-06-05

Prepared By: KC

LCS Spike Matrix Rec. Param F C Result Units Dil. Amount Result Rec. Limit GRO 19.7 mg/Kg 20.0 < 2.3298 70 - 130

Percent recovery is based on the spike result. RPD is based on the spike and spike duplicate result.

			LCSD			Spike	Matrix		Rec.		RPD
Param	F	\mathbf{C}	Result	Units	Dil.	Amount	Result	Rec.	Limit	RPD	Limit
GRO		1	21.0	mg/Kg	1	20.0	< 2.32	105	70 - 130	6	20

	LCS	LCSD			Spike	LCS	LCSD	Rec.
Surrogate	Result	Result	Units	Dil.	Amount	Rec.	Rec.	Limit
Trifluorotoluene (TFT)	1.72	1.78	mg/Kg	1	2.00	86	89	70 - 130
4-Bromofluorobenzene (4-BFB)	1.78	1.81	mg/Kg	1	2.00	89	90	70 - 130

112MC05444

Work Order: 13060302 COG/Corazon State Unit 1 H Page Number: 10 of 17

Eddy Co., NM

Laboratory Control Spike (LCS-1)

QC Batch:

102060

Date Analyzed:

2013-06-06

Analyzed By: AR.

Prep Batch: 86384

QC Preparation: 2013-06-04

Prepared By: AR

			LCS			Spike	Matrix		Rec.
Param	\mathbf{F}	C	Result	Units	Dil.	Amount	Result	Rec.	Limit
Chloride			2820	mg/Kg	1	2500	< 3.85	113	85 - 115

Percent recovery is based on the spike result. RPD is based on the spike and spike duplicate result.

			LCSD			Spike	Matrix		Rec.		RPD
Param	F	C	Result	Units	Dil.	Amount	Result	Rec.	Limit	RPD	Limit
Chloride			2740	mg/Kg	1	2500	< 3.85	110	85 - 115	3	20

Percent recovery is based on the spike result. RPD is based on the spike and spike duplicate result.

Laboratory Control Spike (LCS-1)

QC Batch:

102079

Date Analyzed:

2013-06-07

Analyzed By: KC

Prep Batch: 86470

QC Preparation: 2013-06-05

Prepared By: KC

			LCS			Spike	Matrix		Rec.
Param	F	C	Result	Units	Dil.	Amount	Result	Rec.	Limit
Benzene		1	1.81	mg/Kg	1	2.00	< 0.00810	90	70 - 130
Toluene		1	1.93	mg/Kg	1	2.00	< 0.00750	96	70 - 130
Ethylbenzene		1	2.03	mg/Kg	1	2.00	< 0.00730	102	70 - 130
Xylene		1	5.92	mg/Kg	1	6.00	< 0.00700	99	70 - 130

Percent recovery is based on the spike result. RPD is based on the spike and spike duplicate result.

			LCSD			Spike	Matrix		Rec.		RPD
Param	\mathbf{F}	C	Result	Units	Dil.	Amount	Result	Rec.	Limit	RPD	Limit
Benzene		1	1.77	mg/Kg	1	2.00	< 0.00810	88	70 - 130	2	20
Toluene		1	1.89	mg/Kg	1	2.00	< 0.00750	94	70 - 130	2	20
Ethylbenzene		1	1.97	mg/Kg	1	2.00	< 0.00730	98	70 - 130	3	20
Xylene		1	5.77	mg/Kg	1	6.00	< 0.00700	96	70 - 130	3	20

	LCS	LCSD			Spike	LCS	LCSD	Rec.
Surrogate	Result	Result	Units	Dil.	Amount	Rec.	Rec.	Limit
Trifluorotoluene (TFT)	1.73	1.69	mg/Kg	1	2.00	86	84	70 - 130
4-Bromofluorobenzene (4-BFB)	1.91	1.76	mg/Kg	1	2.00	96	88	70 - 130

112MC05444

Work Order: 13060302 COG/Corazon State Unit 1 H Page Number: 11 of 17

Eddy Co., NM

Matrix Spike (MS-1)

Spiked Sample: 330697

QC Batch:

102009

Date Analyzed:

2013-06-05

Analyzed By: CW

Prep Batch: 86425

QC Preparation: 2013-06-04

Prepared By: CW

			MS			Spike	Matrix		Rec.
Param	F	C	Result	Units	Dil.	Amount	Result	Rec.	Limit
DRO		1	232	mg/Kg	1	250	57.9	70	36.1 - 147.2

Percent recovery is based on the spike result. RPD is based on the spike and spike duplicate result.

			MSD			Spike	Matrix		Rec.		RPD
Param	\mathbf{F}	C	Result	Units	Dil.	Amount	Result	Rec.	Limit	RPD	Limit
DRO		1	223	mg/Kg	1	250	57.9	66	36.1 - 147.2	4	20

Percent recovery is based on the spike result. RPD is based on the spike and spike duplicate result.

	MS	MSD			Spike	MS	MSD	Rec.
Surrogate	Result	Result	Units	Dil.	Amount	Rec.	Rec.	Limit
n-Tricosane	129	126	mg/Kg	1	100	129	126	78.3 - 131.6

Matrix Spike (MS-1)

Spiked Sample: 330825

QC Batch: Prep Batch: 86462

102052

Date Analyzed:

2013-06-06

QC Preparation: 2013-06-05

Analyzed By: KC

Prepared By: KC

			MS			Spike	Matrix		Rec.
Param	\mathbf{F}	C	Result	Units	Dil.	Amount	Result	Rec.	Limit
GRO		1	19.4	mg/Kg	1	20.0	< 2.32	97	70 - 130

Percent recovery is based on the spike result. RPD is based on the spike and spike duplicate result.

			MSD			Spike	Matrix		Rec.		RPD
Param	\mathbf{F}	\mathbf{C}	Result	Units	Dil.	Amount	Result	Rec.	Limit	RPD	Limit
GRO		1	19.7	mg/Kg	1	20.0	< 2.32	98	70 - 130	2	20

	MS	MSD			Spike	MS	MSD	Rec.
Surrogate	Result	Result	Units	Dil.	Amount	Rec.	Rec.	Limit
Trifluorotoluene (TFT)	1.73	1.72	mg/Kg	1	2	86	86	70 - 130
4-Bromofluorobenzene (4-BFB)	1.77	1.79	mg/Kg	1	2	88	90	70 - 130

112MC05444

Work Order: 13060302 COG/Corazon State Unit 1 H Page Number: 12 of 17

Eddy Co., NM

Matrix Spike (MS-1) Spiked Sample: 330708

QC Batch: 102060 Prep Batch: 86384

Date Analyzed:

QC Preparation:

2013-06-06 Analyzed By: AR 2013-06-04

Prepared By: AR

MS Spike Matrix Rec. F C Param Result Units Dil. Amount Result Limit Rec. Chloride 5840 mg/Kg 10 2500 3100 110 78.9 - 121

Percent recovery is based on the spike result. RPD is based on the spike and spike duplicate result.

			MSD			Spike	Matrix		Rec.		RPD
Param	\mathbf{F}	C	Result	Units	Dil.	Amount	Result	Rec.	Limit	RPD	Limit
Chloride			5570	mg/Kg	10	2500	3100	99	78.9 - 121	5	20

Percent recovery is based on the spike result. RPD is based on the spike and spike duplicate result.

Matrix Spike (MS-1)

Spiked Sample: 330825

QC Batch: 102079 Date Analyzed: 2013-06-07 Analyzed By: KC

Prep Batch: 86470

QC Preparation: 2013-06-05 Prepared By: KC

			MS			Spike	Matrix		Rec.
Param	\mathbf{F}	C	Result	Units	Dil.	Amount	Result	Rec.	Limit
Benzene		1	2.20	mg/Kg	1	2.00	< 0.00810	110	70 - 130
Toluene		1	2.36	mg/Kg	1	2.00	< 0.00750	118	70 - 130
Ethylbenzene		1	2.46	mg/Kg	1	2.00	< 0.00730	123	70 - 130
Xylene		1	7.20	mg/Kg	1	6.00	< 0.00700	120	70 - 130

Percent recovery is based on the spike result. RPD is based on the spike and spike duplicate result.

			MSD			Spike	Matrix		Rec.		RPD
Param	\mathbf{F}	\mathbf{C}	Result	Units	Dil.	Amount	Result	Rec.	Limit	RPD	Limit
Benzene		1	2.21	mg/Kg	1	2.00	< 0.00810	110	70 - 130	0	20
Toluene		1	2.37	mg/Kg	1	2.00	< 0.00750	118	70 - 130	0	20
Ethylbenzene		1	2.47	mg/Kg	1	2.00	< 0.00730	124	70 - 130	0	20
Xylene		1	7.25	mg/Kg	1	6.00	< 0.00700	121	70 - 130	1	20

Surrogate	$rac{MS}{Result}$	MSD Result	Units	Dil.	Spike Amount	MS Rec.	MSD Rec.	Rec.
Trifluorotoluene (TFT)	1.60	1.68	mg/Kg	1	2	80	84	70 - 130
4-Bromofluorobenzene (4-BFB)	1.69	1.72	mg/Kg	1	2	84	86	70 - 130

 $112 \mathrm{MC} 05444$

Work Order: 13060302 COG/Corazon State Unit 1 H Page Number: 13 of 17 Eddy Co., NM

Calibration Standards

Standard (CCV-1)

QC Batch: 102009

Date Analyzed: 2013-06-05

Analyzed By: CW

				CCVs True	CCVs Found	CCVs Percent	Percent Recovery	Date
Param	Flag	Cert	Units	Conc.	Conc.	Recovery	Limits	Analyzed
DRO		1	mg/Kg	250	257	103	80 - 120	2013-06-05

Standard (CCV-2)

QC Batch: 102009

Date Analyzed: 2013-06-05

Analyzed By: CW

				CCVs	CCVs	CCVs	Percent	
				True	Found	Percent	Recovery	Date
Param	Flag	Cert	Units	Conc.	Conc.	Recovery	Limits	Analyzed
DRO		1	mg/Kg	250	213	85	80 - 120	2013-06-05

Standard (CCV-3)

QC Batch: 102009

Date Analyzed: 2013-06-05

Analyzed By: CW

				CCVs	CCVs	CCVs	Percent	
				True	Found	Percent	Recovery	Date
Param	Flag	Cert	Units	Conc.	Conc.	Recovery	Limits	Analyzed
DRO		1	mg/Kg	250	214	86	80 - 120	2013-06-05

Standard (CCV-4)

QC Batch: 102009

Date Analyzed: 2013-06-05

Analyzed By: CW

				CCVs	CCVs	CCVs	Percent	
				True	Found	Percent	Recovery	Date
Param	Flag	Cert	Units	Conc.	Conc.	Recovery	Limits	Analyzed
DRO		1	mg/Kg	250	207	83	80 - 120	2013-06-05

112MC05444

Work Order: 13060302 COG/Corazon State Unit 1 H Page Number: 14 of 17

Eddy Co., NM

Standard (CCV-1)

QC Batch: 102052

Date Analyzed: 2013-06-06

Analyzed By: KC

				CCVs	CCVs	CCVs	Percent	
				True	Found	Percent	Recovery	Date
Param	Flag	Cert	Units	Conc.	Conc.	Recovery	Limits	Analyzed
GRO		1	mg/Kg	1.00	1.01	101	80 - 120	2013-06-06

Standard (CCV-2)

QC Batch: 102052

Date Analyzed: 2013-06-06

Analyzed By: KC

				CCVs	CCVs	CCVs	Percent	
				True	Found	Percent	Recovery	Date
Param	Flag	Cert	Units	Conc.	Conc.	Recovery	Limits	Analyzed
GRO		1	mg/Kg	1.00	1.06	106	80 - 120	2013-06-06

Standard (CCV-3)

QC Batch: 102052

Date Analyzed: 2013-06-06

Analyzed By: KC

				CCVs	CCVs	CCVs	Percent	
				True	Found	Percent	Recovery	Date
Param	Flag	Cert	Units	Conc.	Conc.	Recovery	Limits	Analyzed
GRO		1	mg/Kg	1.00	1.13	113	80 - 120	2013-06-06

Standard (CCV-1)

QC Batch: 102060

Date Analyzed: 2013-06-06

Analyzed By: AR

				CCVs True	CCVs Found	CCVs Percent	Percent Recovery	Date
Param	Flag	Cert	Units	Conc.	Conc.	Recovery	Limits	Analyzed
Chloride			mg/Kg	100	103	103	85 - 115	2013-06-06

Standard (CCV-2)

QC Batch: 102060

Date Analyzed: 2013-06-06

Analyzed By: AR

112MC05444

Work Order: 13060302 COG/Corazon State Unit 1 H Page Number: 15 of 17 Eddy Co., NM

				CCVs True	CCVs Found	CCVs Percent	Percent Recovery	Date
Param	Flag	Cert	Units	Conc.	Conc.	Recovery	Limits	Analyzed
Chloride			mg/Kg	100	97.2	97	85 - 115	2013-06-06

Standard (CCV-1)

QC Batch: 102079

Date Analyzed: 2013-06-07

Analyzed By: KC

Param	Flag	Cert	Units	CCVs True Conc.	CCVs Found Conc.	CCVs Percent Recovery	Percent Recovery Limits	Date Analyzed
Benzene		1	mg/kg	0.100	0.0830	83	80 - 120	2013-06-07
Toluene		1	mg/kg	0.100	0.0866	87	80 - 120	2013-06-07
Ethylbenzene		1	mg/kg	0.100	0.0862	86	80 - 120	2013-06-07
Xylene		1	mg/kg	0.300	0.254	85	80 - 120	2013-06-07

Standard (CCV-2)

QC Batch: 102079

Date Analyzed: 2013-06-07

Analyzed By: KC

				CCVs	CCVs	CCVs	Percent	
				True	Found	Percent	Recovery	Date
Param	Flag	Cert	Units	Conc.	Conc.	Recovery	Limits	Analyzed
Benzene		1	mg/kg	0.100	0.0952	95	80 - 120	2013-06-07
Toluene		1	mg/kg	0.100	0.0967	97	80 - 120	2013-06-07
Ethylbenzene		1	mg/kg	0.100	0.0962	96	80 - 120	2013-06-07
Xylene		1	mg/kg	0.300	0.281	94	80 - 120	2013-06-07

Standard (CCV-3)

QC Batch: 102079

Date Analyzed: 2013-06-07

Analyzed By: KC

Param	Flag	Cert	Units	CCVs True Conc.	CCVs Found Conc.	CCVs Percent Recovery	Percent Recovery Limits	Date Analyzed
Benzene		1	mg/kg	0.100	0.0928	93	80 - 120	2013-06-07
Toluene		1	mg/kg	0.100	0.0959	96	80 - 120	2013-06-07
Ethylbenzene		1	mg/kg	0.100	0.0954	95	80 - 120	2013-06-07
Xylene		1	mg/kg	0.300	0.276	92	80 - 120	2013-06-07

Appendix

Report Definitions

Name	Definition
MDL	Method Detection Limit
MQL	Minimum Quantitation Limit
SDL	Sample Detection Limit

Laboratory Certifications

	Certifying	Certification	Laboratory
C	Authority	Number	Location
-	NCTRCA	WFWB384444Y0909	TraceAnalysis
-	DBE	VN 20657	TraceAnalysis
-	HUB	1752439743100-86536	TraceAnalysis
-	WBE	237019	TraceAnalysis
1	NELAP	T104704392-12-4	Midland

Standard Flags

- F Description
- B Analyte detected in the corresponding method blank above the method detection limit
- H Analyzed out of hold time
- J Estimated concentration
- Jb The analyte is positively identified and the value is approximated between the SDL and MQL. Sample contains less then ten times the concentration found in the method blank. The result should be considered non-detect to the SDL.
- Je Estimated concentration exceeding calibration range.
- MI1 Split peak or shoulder peak
- MI2 Instrument software did not integrate
- MI3 Instrument software misidentified the peak
- MI4 Instrument software integrated improperly
- MI5 Baseline correction
 - Qc Calibration check outside of laboratory limits.
- Qr RPD outside of laboratory limits
- Qs Spike recovery outside of laboratory limits.
- Qsr Surrogate recovery outside of laboratory limits.
- U The analyte is not detected above the SDL

Attachments

Report Date: June 7, 2013 112MC05444

Work Order: 13060302 COG/Corazon State Unit 1 H Page Number: 17 of 17 Eddy Co., NM

The scanned attachments will follow this page.

Please note, each attachment may consist of more than one page.

5/31/13 RUSH Charges Authorized: Results by: Major Anions/Cations, pH, TDS OF: AIRBILL #: Please fill out all copies - Laboratory retains Yellow copy - Return Orginal copy to Tetra Tech - Project Manager retains Pink copy - Accounting receives Gold copy. OTHER: medland -ag (Circle or Specify Method No.) ANALYSIS REQUEST SAMPLED BY: (Print & Initially PACING ACTOR ACT PAGE: TETRA TECH CONTACT PERSON I've Tavarez GC, MS Semi. Vol. 8270/625 UPS GC.MS Vol. 8240/8260/624 AHMIND DELIVEREDS TCLP Semi Volatiles Metals Ag As Ba Cd Vr Pd Hg Se FEDEX RCRA Metals Ag As Ba Cd Cr Pb Hg Se (Ext. to C35) 8015 MOD. TX1005 HqT × **BTEX 8021B** 5,000 mg/kg PRESERVATIVE METHOD NONE Analysis Request of Chain of Custody Record × × × ICE × Date: Date: HNO3 HCF Pun deeper sample if TPH exceeds FILTERED (Y/N) NUMBER OF CONTAINERS (432) 682-4559 • Fax (432) 682-3946 RECEIVED BY: (Signature) Eddy Co. NM RECEIVED BY: (Signature) SAMPLE IDENTIFICATION State Unit **TETRA TECH** SITE MANAGER:

I Ke Tavayez 1910 N. Big Spring St. Midland, Texas 79705 13-7,5 11.5 0-1 (0-1) DATE - Corazon 5/51/17 3 AH-3 1 AH ZIP: AH PROJECT NAME: Time: Date: Date: PHONE: **BARD** Dace COMP 5 S S 5 **XINTAM** S Trace SAMPLE CONDITION WHEN RECEIVED: TIME MON HANCO OWEL RELINQUISHED BY: (Signature) RELINQUISHED BY: (Signature) RELINQUISHED BY: (Signature 5/31 151/5 859 2013 DATE 5/3 RECEIVING LABORATORY: 15/2 HA 330471931 ADDRESS: MICHOLA CLIENT NAME: PROJECT NO.: 201 LAB I.D. NUMBER 5.1.6 707 CONTACT

- Second

So malkg. total 9 Run dooper sample if Bonzene exceeds 10mg/kg Report Date: June 7, 2013 Work Order: 13060302 Page Number: 1 of 1

Summary Report

Ike Tavarez Tetra Tech 1910 N. Big Spring Street Midland, TX 79705

Report Date: June 7, 2013

Work Order: 13060302

Project Location: Eddy Co., NM

Project Name: COG/Corazon State Unit 1 H

Project Number: 112MC05444

			Date	Time	Date
Sample	Description	Matrix	Taken	Taken	Received
330697	AH-1 0-1'	soil	2013-05-31	00:00	2013-05-31
330698	AH-1 1-1.5'	soil	2013-05-31	00:00	2013-05-31
330699	AH-1 2-2.5'	soil	2013-05-31	00:00	2013-05-31

			BTEX		TPH DRO - NEW	TPH GRO
	Benzene	Toluene	Ethylbenzene	Xylene	DRO	GRO
Sample - Field Code	(mg/Kg)	(mg/Kg)	(mg/Kg)	(mg/Kg)	(mg/Kg)	(mg/Kg)
330697 - AH-1 0-1'	< 0.0200	< 0.0200	< 0.0200	< 0.0200	57.9	< 4.00

Sample: 330697 - AH-1 0-1'

Param	Flag	Result	Units	RL
Chloride		2050	mg/Kg	4

Sample: 330698 - AH-1 1-1.5'

Param	Flag	Result	Units	RL
Chloride		785	mg/Kg	4

Sample: 330699 - AH-1 2-2.5'

Param	Flag	Result	Units	RL
Chloride		25.5	mg/Kg	4



November 06, 2013

IKE TAVAREZ

TETRA TECH

1910 N. BIG SPRING STREET

MIDLAND, TX 79705

RE: CARAZON STATE UNIT #1H

Enclosed are the results of analyses for samples received by the laboratory on 11/05/13 9:00.

Cardinal Laboratories is accredited through Texas NELAP under certificate number T104704398-11-3. Accreditation applies to drinking water, non-potable water and solid and chemical materials. All accredited analytes are denoted by an asterisk (*). For a complete list of accredited analytes and matrices visit the TCEQ website at www.tceq.texas.gov/field/qa/lab accred certif.html.

Cardinal Laboratories is accreditated through the State of Colorado Department of Public Health and Environment for:

Method EPA 552.2

Haloacetic Acids (HAA-5)

Method EPA 524.2

Total Trihalomethanes (TTHM)

Method EPA 524.4

Regulated VOCs (V1, V2, V3)

Accreditation applies to public drinking water matrices.

Celeg D. Keine

This report meets NELAP requirements and is made up of a cover page, analytical results, and a copy of the original chain-of-custody. If you have any questions concerning this report, please feel free to contact me.

Sincerely,

Celey D. Keene

Lab Director/Quality Manager





Analytical Results For:

TETRA TECH IKE TAVAREZ

1910 N. BIG SPRING STREET MIDLAND TX, 79705

Fax To:

(432) 682-3946

Received:

11/05/2013

Sampling Date:

10/23/2013

Reported:

11/06/2013

Sampling Type:

Project Name:

CARAZON STATE UNIT #1H

Sampling Condition:

** (See Notes)

Project Number:

NONE GIVEN

Project Location:

LEA COUNTY, NM

Sample Received By:

Jodi Henson

Sample ID: AH-1 (1.5 BH) (H302690-01)

Chloride, SM4500CI-B	mg	/kg	Analyze	d By: AP					
Analyte	Result	Reporting Limit	Analyzed	Method Blank	BS	% Recovery	True Value QC	RPD	Qualifier
Chloride	224	16.0	11/05/2013	ND	416	104	400	3.92	

Cardinal Laboratories

*=Accredited Analyte

PLEASE NOTE: Liability and Damages. Cardinal's liability and client's exclusive remedy for any claim arising, whether based in contract or tort, shall be limited to the amount paid by client for analyses. All claims, including those for negligence and any other cause whatsoever shall be deemed walved unless made in writing and received by Cardinal within thirty (30) days after completion of the applicable service. In no event shall Cardinal be liable for incidental or consequential damages, including, without limitation, business interruptions, loss of use, or loss of profits incurred by client, its subsidiaries, affiliates or successors arising out of or related to the performance of the services hereunder by Cardinal, regardless of whether such claims is based upon any of the above stated reasons or otherwise. Results relate only to the samples identified above. This report shall not be reproduced except in full with written approval of Cardinal Laboratories.

Celey D. Keine

Celey D. Keene, Lab Director/Quality Manager



Notes and Definitions

RPD Relative Percent Difference

** Samples not received at proper temperature of 6°C or below.

*** Insufficient time to reach temperature.

Chloride by SM4500Cl-B does not require samples be received at or below 6°C Samples reported on an as received basis (wet) unless otherwise noted on report

Analyte NOT DETECTED at or above the reporting limit

Cardinal Laboratories

*=Accredited Analyte

PLEASE NOTE: Liability and Damages. Cardinal's liability and client's exclusive remedy for any claim arising, whether based in contract or tort, shall be limited to the amount paid by client for analyses. All claims, including those for negligence and any other cause whatsoever shall be deemed waived unless made in writing and received by Cardinal within thirty (30) days after completion of the applicable service. In no event shall Cardinal be liable for incidental or consequential damages, including, without limitation, business interruptions, loss of use, or loss of profits incurred by client, its subsidiaries, affiliates or successors arising out of or related to the performance of the services hereunder by Cardinal, regardless of whether such claim is based upon any of the above stated reasons or otherwise. Results relate only to the samples identified above. This report shall not be reproduced except in full with written approval of Cardinal Laboratories.

Celey D. Keine

Celey D. Keene, Lab Director/Quality Manager



CHAIN-OF-CUSTODY AND ANALYSIS REQUEST

101 East Marland, Hobbs, NM 88240 (575) 393-2326 FAX (575) 393-2476

1071 10 1000	FUZ		-	ANALYSIS RE	REQUEST
Project Manager: The Tavare		P.O. #:		- 1	
Address:	0	Company: (O/S			
City: State:	Zip:	Attn:			
Phone #: Fax #:		Address:			
Project #: Project Owner:	(00	City:			ten i den de la companio del la companio de la companio del la companio de la companio del la companio de la companio de la companio del la companio de la companio del la companio d
Project Name: Corazon State Unit #	1 H (112MC25444)	State: Zip:			
Project Location: Lea County	-	Phone #:			
Sampler Name: Thorn Rocks	70	Fax #:			
FOR LAB USE ONLY	MATRIX	PRESERV. SAMPLING		*****	
Lab I.D. Sample I.D.		ASE:	_		
H362690	# CONT GROUN WASTE SOIL OIL SLUDG	OTHER ACID/B, ICE / CC OTHER DATE TIME	Cl		
- 1/AH-1 (1.56H)	611	08:11 E/82 (01	-		
		-			•
PLEASE NOTE: Liability and Damages. Cardinats liability and clients exclusive remedy for any claim arising whether based in contract or tort, shall be finited to the amount paid by the client for the snallyses. All claims including those for negligence and any other cause whatevever shall be deemed waived unless made in writing and received by Cardinal within 30 days after completion of the applicable	claim arising whether based in contract or emed waived unless made in writing and re	ntract or tort, shall be limited to the amount paid by the client g and received by Cardinal within 30 days after completion o	for the	-	

Relinquished By: Delivered By: (Circle One) 2230 Time: 7:00 Time: Received By: Phone Result: Fax Result: REMARKS:

eush!!

☐ Yes ☐ No Add'l Phone #:

† Cardinal cannot accept verbal changes. Please fax written changes to (575) 393/2326

Sampler - UPS - Bus - Other:

Page 4 of 4