		i i	1		
DATE IN	SUSPENSE	ENGINEER	LOGGED IN	TYPE	APP NO.
					

ABOVE THIS LINE FOR DIVISION USE ONLY

NEW MEXICO OIL CONSERVATION DIVISION

- Engineering Bureau -

1220 South St. Francis Drive, Santa Fe, NM 87505



ADMINISTRATIVE APPLICATION CHECKLIST THIS CHECKLIST IS MANDATORY FOR ALL ADMINISTRATIVE APPLICATIONS FOR EXCEPTIONS TO DIVISION RULES AND REGULATIONS WHICH REQUIRE PROCESSING AT THE DIVISION LEVEL IN SANTA FE **Application Acronyms:** [NSL-Non-Standard Location] [NSP-Non-Standard Proration Unit] [SD-Simultaneous Dedication] [DHC-Downhole Commingling] [CTB-Lease Commingling] [PLC-Pool/Lease Commingling] [PC-Pool Commingling] [OLS - Off-Lease Storage] [OLM-Off-Lease Measurement] [WFX-Waterflood Expansion] [PMX-Pressure Maintenance Expansion] [SWD-Salt Water Disposal] [IPI-Injection Pressure Increase] [EOR-Qualified Enhanced Oil Recovery Certification] [PPR-Positive Production Response] [1] **TYPE OF APPLICATION** - Check Those Which Apply for [A] Location - Spacing Unit - Simultaneous Dedication ☐ NSL ☐ NSP ☐ SD Check One Only for [B] or [C] Commingling - Storage - Measurement ☐ DHC ☐ CTB 🔀 PLC ☐ PC ☐ OLS ☐ OLM [C]Injection - Disposal - Pressure Increase - Enhanced Oil Recovery ☐ WFX ☐ PMX ☐ SWD ☐ IPI ☐ EOR ☐ PPR [D]Other: Specify [2] **NOTIFICATION REQUIRED TO:** - Check Those Which Apply, or \square Does Not Apply Working, Royalty or Overriding Royalty Interest Owners [A] [B] Offset Operators, Leaseholders or Surface Owner Application is One Which Requires Published Legal Notice [D] Notification and/or Concurrent Approval by BLM or SLO U.S. Bureau of Land Management - Commissioner of Public Lands, State Land Office [E] For all of the above, Proof of Notification or Publication is Attached, and/or, [F] Waivers are Attached [3] SUBMIT ACCURATE AND COMPLETE INFORMATION REQUIRED TO PROCESS THE TYPE OF APPLICATION INDICATED ABOVE. [4] CERTIFICATION: I hereby certify that the information submitted with this application for administrative approval is accurate and complete to the best of my knowledge. I also understand that no action will be taken on this application until the required information and notifications are submitted to the Division. Note: Statement must be completed by an individual with managerial and/or supervisory capacity. Operations Engineer 8/28/01

Title Date



Cross Timbers Operating Company

CONSTRUCTION ON AUGUSTO9, 2001 ON AUGUSTO9, 2001

Mr. David Catanach New Mexico Oil Conservation Division 2040 South Pacheco Street Santa Fe, New Mexico 87505

RE:

Administrative Approval to Surface Commingle Gas Production Abrams J #1, Abrams Gas Com D #1 & Keys Gas Com D #1E

Sec 29, T29N, R10W San Juan County, NM

Dear Mr. Catanach,

Cross Timbers Operating Company (CTOC) requests administrative approval to surface commingle gas production from the Abrams J #1, Abrams Gas Com D #1 and the Keys Gas Com D #1E. CTOC plans to set a compressor at the Abrams J #1 battery and produce the commingled gas through this compressor. Connecting the three wells to a compressor will help them overcome sales line pressure. maximizing their gas rates. Sharing a compressor will result in a lower operating cost and less fuel gas usage versus setting three compressors and independently compressing each well's gas. Thus, surface commingling and sharing a compressor will increase the ultimate recoveries of the wells by extending their economic lives.

Each well will have its own gas allocation meter measuring its gas before commingling. commingled gas will be sold through a central distribution point (CDP) meter at the compressor discharge. An individual well's gas production will be determined by ratio using the allocation meters volumes and the total sales volume from the CDP sales meter. Each well's oil and water production will be kept separate and not surface commingled.

Notification of the proposed surface commingle was sent to all working and royalty interest owners. No objections were received within the 20 day waiting period.

The following are enclosed for your review of the proposed surface commingling.

- Well information table.
- 2. Gas production allocation formula sheet.
- 3. Battery schematic of proposed installation.
- 4. Well location plat.

If you need additional information or have any questions, I can be contacted at (505) 324-1090.

Sincerely,

Ray Martin

Operations Engineer

(Long Martino

cc: Oil Conservation Division Aztec FW Land Dept.

Well Files

WELL INFORMATION

	Abrams J #1	Abrams Gas Com D #1	Keys Gas Com D #1E
Location	1,615' FSL & 1,115' FEL	1,650' FSL & 990' FEL	1,810' FSL & 1,030' FEL
	Sec 29, T29, R10W	Sec 29, T29N, R10W	Sec 29, T29N, R10W
API#	30-045-25521	30-045-07822	30-045-23729
Pool	Otero Chacra / Armenta	Aztec Pictured Cliffs / Aztec	Basin Dakota
	Gallup	Fruitland Sand	
Pool Code	82329 / 02290	71280 / 71200	71599
Gas Gravity	0.71	0.63	0.70
Gas Rate	145 MCFD	10 MCFD	30 MCFD

Abrams J #1, Abrams Gas Com D #1 & Keys Gas Com D #1E Gas Allocation Formula

The Abrams J #1's existing gas sales meter will be used as the central distribution point (CDP) gas sales meter for the three wells. A new gas sales meter will be set on the Abrams J #1 to be used as its allocation meter. The existing gas sales meters on the Abrams Gas Com D #1 and the Keys Gas Com D #1E will be used as allocation meters. See the attached proposed gas surface commingle installation diagram. The three allocation meters will separately measure each well's gas production. Each well's gas sales will be determined by ratio using the allocation meters volumes and the total sales volume from the CDP sales meter. El Paso Field Service is the gas transporter for these leases.

Abrams J #1 gas production will be calculated as follows:

Gas Prod. = [(J #1's allocation meter vol. ÷ the sum of all 3 allocation meter vols.) × CDP sales meter vol.] + Allocated compressor & separator fuel gas vol.

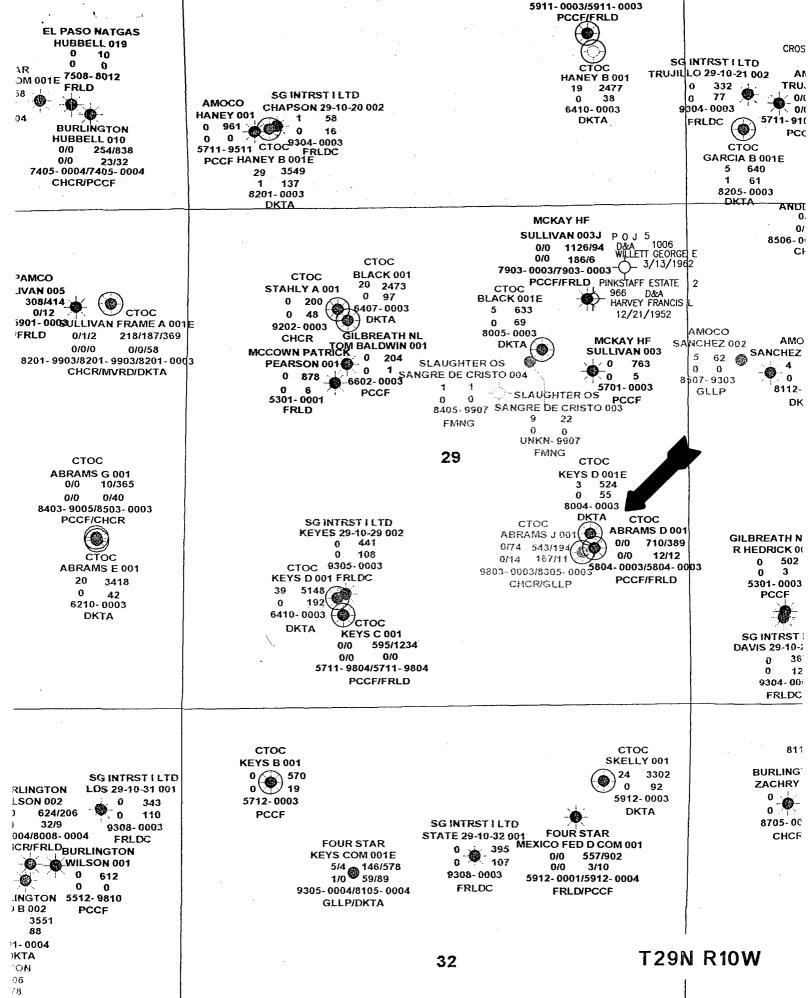
Abrams Gas Com D #1 gas production will be calculated as follows:

Gas Prod. = [(D #1's allocation meter vol. ÷ the sum of all 3 allocation meter vols.) × CDP sales meter vol.] + Allocated compressor & separator fuel gas vol.

Keys Gas Com D #1E gas production will be calculated as follows:

Gas Prod. = [(D #1E's allocation meter vol. ÷ the sum of all 3 allocation meter vols.) × CDP sales meter vol.] + Allocated compressor & separator fuel gas vol.

The total fuel gas usage is estimated to be 9 MCFD for the compressor. The compressor's fuel usage will be divided equally between the three wells. During the winter if a separator's water bath is heated, the fuel gas usage is estimated to be 1 MCFD for that well.



FOUR STAR

š

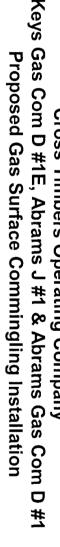
TAURUS

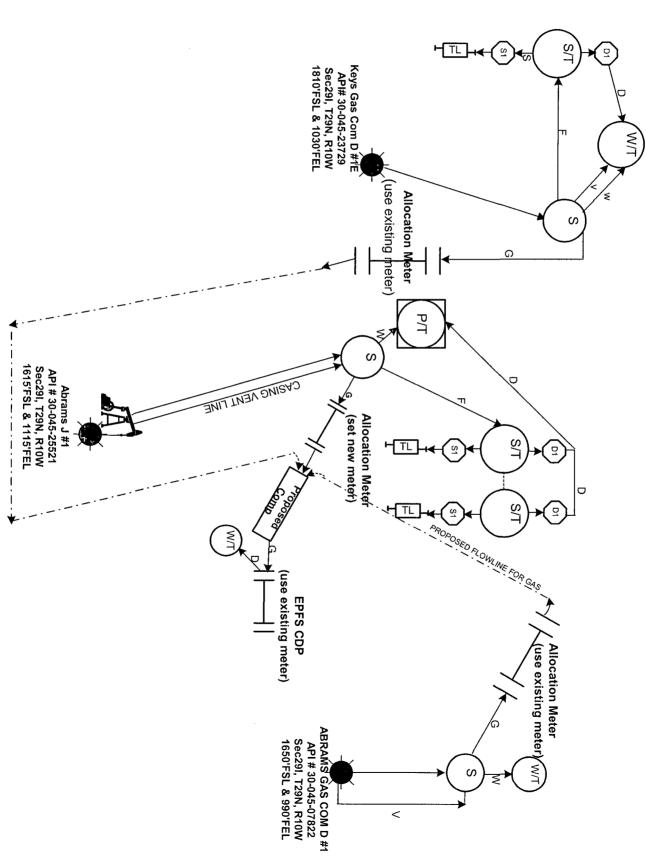
REID B 001E

CTOC STATE BZ 001

UIU

Keys Gas Com D #1E, Abrams J #1 & Abrams Gas Com D #1 **Proposed Gas Surface Commingling Installation Cross Timbers Operating Company**





· . .

