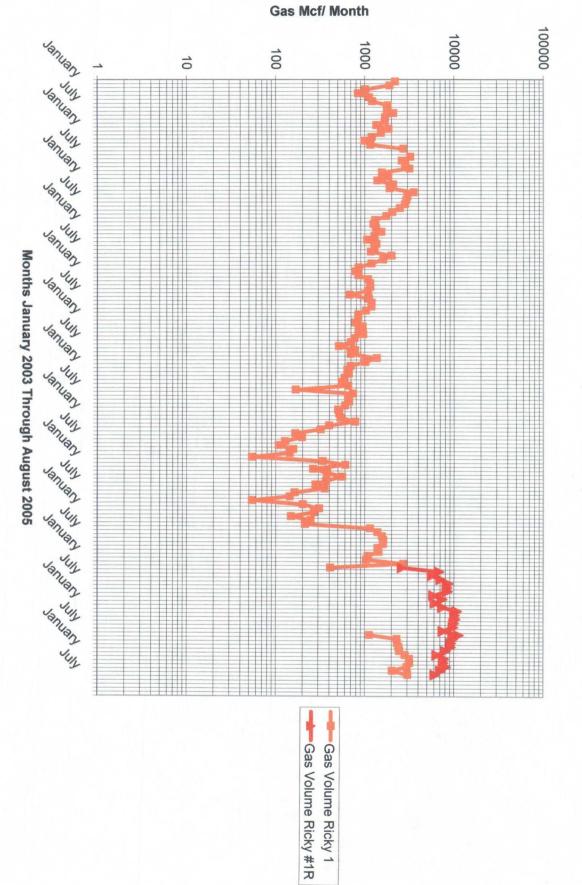
COLEMAN OIL & GAS P. O. DRAWER 3337 FARMINGTON, N.M. 87499 Ricky Wells

Production Data

SAN JUAN CO., NEW MEXICO

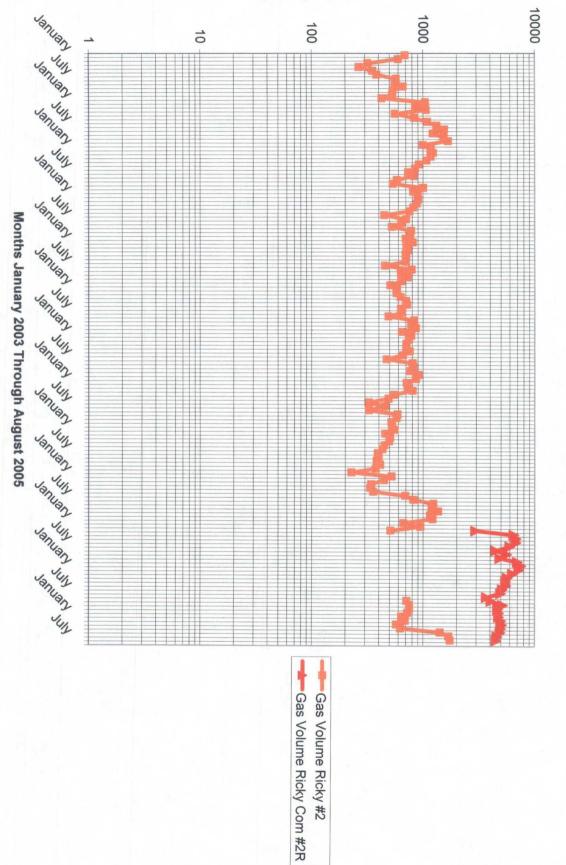
•.

BEFORE THE OIL CONSERVATION DIVISION Santa Fe, New Mexico Case No. <u>13358</u> Exhibit No. 5 Submitted by: <u>COLEMAN OIL & GAS. INC.</u> Hearing Date: <u>September 22, 2005</u>



Ricky #1 and Ricky #1R





Ricky #2 and Ricky Com #2R

TTC RRC IM-TECH IMBGMR	EE	93,				NYMEX LS Crude Navajo WTXI Henry Hub Updated 9/15/20	\$65.0 \$61.7 \$11.1
	GENERAL	COUNTY	OPERATOR	POOL LOCA		OG & WELL FILES	
	View Prod	uction Data					
	In Netscar	be, right clic		l select "Save "Save Link A		•	
	Download:	HIIP					
	Operator: API: 30045 Section: 1	525976 To 8 Unit: D 9: N Coun	DIL & GAS IN	C [<u>NM SLO da</u> N Range: 11			
	BASIN Show A		OAL (GAS) Total	Acreage: 317.96	Completion: 1	Summary of Product	ion
	Year: 1993 Pool Name: B/	ASIN FRUITLAN	D COAL (GAS)				
	Month	Oil(BBLS)	Gas(MCF)	CO2(MCF)	Water(BBLS)	Days Produced	
	January	0	2174	0	0	31	
	February	0	1881	0	0	28	
	March	0	1009	0	0	27	
	April	0	837	0	0	29	
	May	0	1113	0	0	31	
	June	0	1208	0	0	30	
	July	0	1801	0	0	30	
	August	0	1762	0	0	22	
	September	0	2079	0	0	30	
	October	0	1686	0	0	31	
	November	0	1667	0	0	30	
	December	0	1341	0	0 0	26	
,	Year: 1994 Pool Name: BA	SIN FRUITLAN	D COAL (GAS)				
	Month	Oil(BBLS)	Gas(MCF)	CO2(MCF)	Water(BBLS)	Days Produced	
	January	0	1838	0	0	31	
	February	0	1509	0	0	28	
	March	0	1187	0	0	31	
	April	0	987	0	0	30	
	Мау	0	1150	0	0	31	
	June	0	2687	0	0	30	
	July	0	0	0	0	0	
	August	0	3213	0	0	30	
	September	0	2585	0	0	25	
	October	0	2831	0	0	31	
	November	0	3134	0	0		

http://octane.nmt.edu/data/ongard/single.asp?API=3004525976&Eyear=2005&Syear=1970&ProdInjMod... 9/15/2005

18 13 20 18 29 29 29 29 29 29 29 29 29 29 29 29 29	as(MCF) 819 372 060 884 519 987 906 807 458 025 733 302 AL (GAS) as(MCF) 245 327 523 278 060 339 273 162 982 601	0	Water(BBLS) 0 0 0 0 0 0 0 0 0 0 0 0 0 0 0 0 0 0 0	Days Produced 31 28 31 30 27 30 30 28 27 23 29 24 Days Produce 31 27 31 27 31 27 31 27 24 25 27 24 25 27 25 23 29
18 13 20 18 29 29 29 29 29 29 29 29 29 29 29 29 29	819 372 060 884 519 987 906 807 458 025 733 302 AL (GAS) as(MCF) 245 327 523 278 060 339 273 162 982 601	0 0 0 0 0 0 0 0 0 0 0 0 0 0 0 0 0 0 0	0 0 0 0 0 0 0 0 0 0 0 0 0 0	31 28 31 30 27 30 30 28 27 23 29 24 Days Produce 31 27 31 27 31 27 24 25 27 25 23
1: 20 18 29 29 29 29 29 29 29 29 29 29 29 29 29	372 060 884 519 987 906 807 458 025 733 302 AL (GAS) as(MCF) 245 327 523 278 060 339 273 162 982 601	0 0 0 0 0 0 0 0 0 0 0 0 0 0 0 0 0 0 0	0 0 0 0 0 0 0 0 0 0 0 0 0 0	28 31 30 27 30 30 28 27 23 29 24 Days Produce 31 27 31 27 31 27 24 25 27 25 23
20 18 39 29 29 29 29 29 29 29 29 29 20 11 11 11 11 11 11 11 11 11 11 11 11 11	060 884 519 987 906 807 458 025 733 302 (CF) 245 327 523 278 060 339 273 162 982 601	0 0 0 0 0 0 0 0 0 0 0 0 0 0 0 0 0 0 0	0 0 0 0 0 0 0 0 0 0 0 0 0 0	31 30 27 30 30 28 27 23 29 24 Days Produce 31 27 31 27 31 27 24 25 27 25 23
18 39 29 29 29 29 29 29 29 29 29 11 11 11 11 11 11 11 11 11 11 11 11 11	884 519 987 906 807 458 025 733 302 AL (GAS) 523 327 523 278 060 339 273 162 982 601	0 0 0 0 0 0 0 0 0 0 0 0 0 0 0 0 0 0 0	0 0 0 0 0 0 0 0 0 0 0 0 0 0 0 0 0 0 0	30 27 30 30 28 27 23 29 24 Days Produce 31 27 31 27 31 27 24 25 27 25 23
38 29 29 29 29 29 29 29 29 11 11 11 11 11 11 11 11 11 11 11 11 11	519 987 906 807 458 025 733 302 AL (GAS) as(MCF) 245 327 523 278 060 339 273 162 982 601	0 0 0 0 0 0 0 0 0 0 0 0 0 0 0 0 0 0 0	0 0 0 0 0 0 0 0 0 0 0 0 0 0	27 30 28 27 23 29 24 Days Produce 31 27 31 27 31 27 24 25 27 25 23
29 29 29 29 29 29 29 11 11 11 11 11 11 11 11 11 11 11 11 11	987 906 807 458 025 733 302 (CAS) (CF) 245 327 523 278 060 339 273 162 982 601	0 0 0 0 0 0 0 0 0 0 0 0 0 0 0 0 0 0 0	0 0 0 0 0 0 0 0 0 0 0 0 0 0 0 0 0 0 0	30 30 28 27 23 29 24 Days Produce 31 27 31 27 31 27 24 25 27 25 23
29 24 24 24 11 13 13 14 14 15 15 15 15 15 15 15 15 15 15 15 15 15	906 807 458 025 733 302 AL (GAS) as(MCF) 245 327 523 278 060 339 273 162 982 601	0 0 0 0 0 0 0 0 0 0 0 0 0 0 0 0 0 0 0	0 0 0 0 0 0 0 0 0 0 0 0 0 0	30 28 27 23 29 24 Days Produce 31 27 31 27 31 27 24 25 27 25 23
28 24 26 17 18 18 18 38LS) Ga 18 18 18 18 18 18 18 18 18 18 18 18 18	807 458 025 733 302 (GAS) 245 327 523 278 060 339 273 162 982 601	0 0 0 0 0 0 0 0 0 0 0 0 0 0 0 0 0 0 0	0 0 0 0 0 0 0 0 0 0 0 0 0 0 0 0 0 0 0	28 27 23 29 24 Days Produce 31 27 31 27 31 27 24 25 27 25 23
24 20 11 11 11 11 12 12 12 12 12 12 12 12 12	458 025 733 302 AL (GAS) 332 245 327 523 278 060 339 273 162 982 601	0 0 0 0 0 0 0 0 0 0 0 0 0 0 0 0 0 0 0	0 0 0 0 0 0 0 0 0 0 0 0 0 0 0 0 0 0 0	27 23 29 24 24 31 27 31 27 24 25 27 25 23
20 11 13 14 14 15 15 15 15 15 15 15 15 15 15 15 15 15	025 733 302 AL (GAS) 327 523 278 060 339 273 162 982 601	0 0 0 0 0 0 0 0 0 0 0 0 0 0 0 0 0 0 0	0 0 0 0 0 0 0 0 0 0 0 0 0 0 0 0 0 0 0	23 29 24 Days Produce 31 27 31 27 24 25 27 25 23
20 11 13 14 14 15 15 15 15 15 15 15 15 15 15 15 15 15	025 733 302 AL (GAS) 327 523 278 060 339 273 162 982 601	0 0 0 0 0 0 0 0 0 0 0 0 0 0 0 0 0 0 0	0 0 Water(BBLS) 0 0 0 0 0 0 0 0 0 0 0 0 0 0 0 0 0 0 0	29 24 Days Produce 31 27 31 27 24 25 27 25 23
1 1 1 UITLAND COA 3BLS) G 1 1 1 1 1 1 1 1 1 1 1 1 1 1 1 1 1 1 1	733 302 AL (GAS) 3as(MCF) 245 327 523 278 060 339 273 162 982 601	0 0 0 0 0 0 0 0 0 0 0 0 0 0 0 0 0 0 0	0 0 Water(BBLS) 0 0 0 0 0 0 0 0 0 0 0 0 0 0 0 0 0 0 0	29 24 Days Produce 31 27 31 27 24 25 27 25 23
1: UITLAND COA BBLS) G: 1: 1: 1: 1: 1: 1: 1: 1: 1: 1: 1: 1: 1:	302 AL (GAS) 5as(MCF) 245 327 523 278 060 339 273 162 982 601	0 CO2(MCF) 0 0 0 0 0 0 0 0 0 0 0 0 0 0 0	0 Water(BBLS) 0 0 0 0 0 0 0 0 0 0 0 0 0 0 0	24 Days Produce 31 27 31 27 24 25 27 25 23
BBLS) G 1 1 1 1 1 1 1 1 1 1 1 1 1 1 1 1	Gas(MCF) 245 327 523 278 060 339 273 162 982 601	0 0 0 0 0 0 0 0 0 0	0 0 0 0 0 0 0 0 0	31 27 31 27 24 25 27 25 23
1: 1: 1: 1: 1: 1: 1: 1: 1: 1: 1: 1: 1: 1	245 327 523 278 060 339 273 162 982 601	0 0 0 0 0 0 0 0 0 0	0 0 0 0 0 0 0 0 0	31 27 31 27 24 25 27 25 23
1: 1: 1: 1: 1: 1: 1: 1: 1: 1:	327 523 278 060 339 273 162 982 601	0 0 0 0 0 0 0 0	0 0 0 0 0 0 0	27 31 27 24 25 27 25 23
1: 1: 1: 1: 1: 1: 1: 1: 1:	523 278 060 339 273 162 982 601	0 0 0 0 0 0	0 0 0 0 0 0	31 27 24 25 27 25 23
1; 1; 1; 1; 1; 1; 1;	278 060 339 273 162 982 601	0 0 0 0 0 0	0 0 0 0 0	27 24 25 27 25 23
1) 1; 1; 1 1 1;	060 339 273 162 982 601	0 0 0 0 0	0 0 0 0	24 25 27 25 23
1: 1: 1 1: 1:	339 273 162 982 601	0 0 0 0	0 0 0 0	25 27 25 23
1: 1 1: 1:	273 162 982 601	0 0 0	0 0 0	27 25 23
1 1: 1:	162 982 601	0 0	0 0	25 23
1 1: 1:	162 982 601	0	0	23
1: 1:	982 601	0	0	23
1	601			
		-		
1		0	0	28
		0	0	26
UITLAND COA	AL (GAS)			
BBLS) G	Bas(MCF)	CO2(MCF)	Water(BBLS)	Days Produce
	'69	0	0	25
	346	0	0	27
	081	0	0	30
	142	0	0	30
		0	0	30
				30
				21
				31
				30
				30 30
		0	0	28 28
UITLAND COA	-			Dovo Droduce
		COOMAGEN		Days Produce
BBLS) G	Gas(MCF) 339	CO2(MCF) 0	Vater(BBLS)	31
	1 6 1 1 1 1 8	1147 1080 674 1105 1184 1181 1023 841	1080 0 674 0 1105 0 1184 0 1181 0 1023 0 841 0	1080006740011050011840011810010230084100

http://octane.nmt.edu/data/ongard/single.asp?API=3004525976&Eyear=2005&Syear=1970&ProdInjMod... 9/15/2005

	Ŧ					
	March	0	943	0	0	31
	April	0	846	0	0	28
	May	0	953	0	0	30
	June	0	762	0	0	26
	July	0	695	0	0	25
	August	0	510	0	0	21
	September	0	776	0	0	29
	October	0	693	0	0	31
	November	0	1356	0	0	30
	December	0	1007	0	0	31
	Year: 1999 Pool Name: BASI	N FRUITLAND C	OAL (GAS)			
	Month	Oil(BBLS)	Gas(MCF)	CO2(MCF)	Water(BBLS)	Days Produced
	January	0	689	0	0	26
	February	0	635	0	0	25
	March	0	660	0	0	26
	April	0	589	0	0	24
	Мау	0	547	0	0	25
	June	0	648	0	0	26
	July	0	167	0	0	27
	August	0	733	0	0	31
	September	0	645	0	0	30
	October	0	666	0	0	31
	November	0	599	0	0	30
	December	0	500	0	0	31
	Year: 2000 Pool Name: BAS	N FRUITLAND (COAL (GAS)			
	Month	Oil(BBLS)	Gas(MCF)	CO2(MCF)	Water(BBLS)	Days Produced
	January	0	513	0	0	31
	February	0	532	0	0	29
	March	0	778	0	0	31
	April	0	395	0	0	30
	Мау	0	318	0	0	31
	June	0	165	0	0	16
	July	0	196	0	0	19
	August	0	127	0	0	15
	September	0	108	0	0	30
	October	0	157	0	0	31
	November	0	143	0	0	30
	December	0	54	0	0	31
	Year: 2001 Pool Name: BAS		COAL (GAS)			
	Month	Oil(BBLS)	Gas(MCF)	CO2(MCF)	Water(BBLS)	Days Produced
	January	0	336	0	0	31
	February	0	602	0	0	28
	March	0	261	0	0	31
	April	0	376	0	0	30
	Мау	0	557	0	0	31
	June	0	365	0	0	17
	July	0	278	0	0	31
ł	• •	•	252	0	•	21

http://octane.nmt.edu/data/ongard/single.asp?API=3004525976&Eyear=2005&Syear=1970&ProdInjMod... 9/15/200

August

September

bool Name: BASIN FRUITLAND COAL (GAS) CO2(MCF) Water(BBLS) Days Produ January 0 306 0 0 31 February 0 269 0 0 28 Warch 0 148 0 0 31 April 0 246 0 2 7 May 0 212 0 4 14 June 0 1181 0 7 29 August 0 1553 0 8 31 Spetember 0 1592 0 8 31 November 0 1383 0 0 27 December 0 1075 0 0 24 Gentary 0 1075 0 24 24 February 0 1075 0 0 0 January 0 0 0 0 0 0 June	October	0	143	0	0	31
free: 2002 (monit Name: BASIN FRUITLAND COAL (GAS) CO2(MCF) Water(BBLS) Days Produ 31 Vandrh OI(BBLS) Gas(MCF) CO2(MCF) Water(BBLS) Days Produ 31 Vandrh OI 269 O O 31 February O 246 O 24 T March O 148 O 31 T March O 148 O 31 T May O 212 O 4 14 June O 1382 O 7 29 August O 1552 O 8 31 September O 1383 O O 24 Codober O 1075 O 24 4 Feoruary O 1028 O 24 4 Codober O O O 0 0 0 Generation Name: BASIN FRUITLAND COLL (GAS) CO2(MCF) Water(B	November	0	54	Ò	0	30
bool Name: BASIN FRUITLAND COAL (GAS) CO2(MCF) Water(BBLS) Days Produ January 0 306 0 0 31 February 0 269 0 0 28 Warch 0 148 0 0 31 April 0 246 0 2 7 May 0 212 0 4 14 June 0 1181 0 7 29 August 0 1553 0 8 31 September 0 1592 0 8 31 Sovember 0 1383 0 0 27 December 0 1075 0 0 28 Warch 01(BBLS) Gas(MCF) CO2(MCF) Water(BBLS) Days Produ January 0 1075 0 0 0 0 Varch 0 2687 0 0 0	December	0	200	0	0	31
January 0 306 0 0 31 February 0 269 0 0 28 March 0 148 0 0 31 April 0 246 0 2 7 May 0 212 0 4 14 June 0 1141 0 7 27 July 0 1382 0 7 29 Mugust 0 1553 0 8 31 September 0 1608 0 7 29 Vayust 0 1553 0 8 31 Vorember 0 1582 0 0 27 December 0 1418 0 0 31 Verth 01(BBLS) Gas(MCF) CO2(MCF) Water(BBLS) Days Produ January 0 1075 0 0 28 Mort	∕ear: 2002 ⁰ool Name: BA	SIN FRUITLANE	COAL (GAS)		· .	
February 0 269 0 0 28 March 0 148 0 0 31 April 0 246 0 2 7 May 0 212 0 4 14 June 0 1382 0 7 29 August 0 1553 0 8 31 September 0 1608 0 7 29 October 0 1592 0 8 31 November 0 1383 0 0 27 December 0 1418 0 0 31 Year: 2003 Stack(CF) CO2(MCF) Water(BBLS) Days Production January 0 1075 0 0 24 February 0 1028 0 0 0 January 0 0 0 0 0 January	Month	Oil(BBLS)	Gas(MCF)	CO2(MCF)	Water(BBLS)	Days Produce
March 0 148 0 0 31 April 0 246 0 2 7 May 0 212 0 4 14 June 0 1141 0 7 29 July 0 1382 0 8 31 September 0 1608 0 7 29 August 0 1582 0 8 31 November 0 1383 0 0 27 December 0 1383 0 0 31 Year 2003 Produ 1383 0 0 27 December 0 1075 0 0 28 Vanth Oil(BBLS) Gas(MCF) CO2(MCF) Water(BBLS) Days Produ January 0 1028 0 0 31 April 0 407 0 0 0 <t< td=""><td>January</td><td>0</td><td>306</td><td>0</td><td>0</td><td>31</td></t<>	January	0	306	0	0	31
April 0 248 0 2 7 May 0 212 0 4 14 June 0 1141 0 7 27 June 0 1382 0 7 29 August 0 1553 0 8 31 September 0 1608 0 7 29 October 0 1383 0 0 27 December 0 1383 0 0 27 December 0 1418 0 0 31 **er: 2003 Cost Name: BASIN FRUITLAND COAL (GAS) Vater(BBLS) Days Produ Ianuary 0 1075 0 0 28 March 0 2687 0 0 0 June 0 0 0 0 0 April 0 0 0 0 0 August 0	⁼ ebruary	0	269	0	0	28
May 0 212 0 4 14 June 0 1141 0 7 27 July 0 1382 0 7 29 July 0 1553 0 8 31 September 0 1608 0 7 29 October 0 1592 0 8 31 Vorember 0 1383 0 0 27 December 0 1418 0 0 31 Vorember 0 1075 0 0 24 February 0 1028 0 24 44 Adarch 0 2687 0 31 44 Again 0 0 0 0 0 44 Again 0 0 0 0 0 0 0 Again 0 0 0 0 0 0	March	0	148	0	0	31
hune 0 1141 0 7 27 huly 0 1382 0 7 29 August 0 1553 0 8 31 September 0 1608 0 7 29 Datober 0 1592 0 8 31 November 0 1383 0 0 27 December 0 1418 0 0 31 November 0 1383 0 0 27 December 0 1418 0 0 31 rear: 203 fool Name: BASIN FRUITLAND COLL (GAS) Mater(BBLS) Days Produ Manary 0 1028 0 0 0 Marin 0 0 0 0 0 0 Marin 0 0 0 0 0 0 0 Marin 0 0 0 0 0	April	0	246	0	2	7
Initial 0 1382 0 7 29 August 0 1553 0 8 31 September 0 1608 0 7 29 Dactober 0 1592 0 8 31 November 0 1383 0 0 27 December 0 1383 0 0 31 Verember 0 1383 0 0 31 Verember 0 1418 0 0 31 Verember 0 1075 0 0 24 September 0 1028 0 28 31 Adarch 0 2687 0 0 10 10 Adarch 0 0 0 0 0 0 0 Adarch 0 0 0 0 0 0 0 Vareth 0 0 0	Vlay	0	212	0	4	14
huly 0 1382 0 7 29 Nagust 0 1553 0 8 31 September 0 1608 0 7 29 Decker 0 1592 0 8 31 November 0 1383 0 0 27 December 0 1383 0 0 31 Verember 0 1383 0 0 27 December 0 1418 0 0 31 Verember 0 1075 0 0 24 September 0 1028 0 28 31 Aarch 0 2687 0 0 0 0 Adarh 0 0 0 0 0 0 0 Aday 0 0 0 0 0 0 0 September 0 0 0	lune	0	1141	0	7	27
Nagust 0 1553 0 8 31 September 0 1608 0 7 29 Detober 0 1592 0 8 31 November 0 1383 0 0 27 December 0 1418 0 0 31 ear: 2003 col Name: BASIN FRUITLAND COLL (GAS) Mater(BBLS) Gas(MCF) CO2(MCF) Water(BBLS) Days Produ february 0 1075 0 0 24 february 0 1028 0 31 31 Aarch 0 2687 0 0 31 Aarch 0 0 0 0 0 0 May 0 0 0 0 0 0 0 August 0 0 0 0 0 0 0 August 0 0 0 0 0 0 0	luly	0		0		
September 0 1608 0 7 29 Databer 0 1592 0 8 31 November 0 1383 0 0 27 December 0 1418 0 0 31 rear: 2003 fool Name: BASIN FRUITLAND COAL (GAS) Mater(BBLS) Days Produ Manth Oli (BBLS) Gas(MCF) CO2(MCF) Water(BBLS) Days Produ Ianuary 0 1075 0 0 24 February 0 1028 0 28 31 Adarch 0 2687 0 0 31 Agrifi 0 407 0 0 0 Nay 0 0 0 0 0 0 Agrifi 0 0 0 0 0 0 August 0 0 0 0 0 0 September 0 0 0 0 <td></td> <td>-</td> <td></td> <td></td> <td></td> <td></td>		-				
Dotober 0 1592 0 8 31 November 0 1383 0 0 27 December 0 1418 0 0 31 rear: 2003 cool Name: BASIN FRUITLAND COAL (GAS) Vater(BBLS) Days Prodution Days Prodution Month 01(BBLS) Gas(MCF) CO2(MCF) Water(BBLS) Days Prodution January 0 1075 0 0 24 February 0 1028 0 0 28 March 0 2687 0 0 10 Agril 0 407 0 0 0 Mark 0 0 0 0 0 Mary 0 0 0 0 0 0 <td></td> <td></td> <td></td> <td></td> <td></td> <td></td>						
November 0 1383 0 0 27 December 0 1418 0 0 31 ear: 2003 cool Name: BASIN FRUITLAND CVAL (GAS) start Days Produ Aonth Oli (BBLS) Gas(MCF) CO2(MCF) Water(BBLS) Days Produ Ianuary 0 1075 0 0 24 February 0 1028 0 0 28 Alarch 0 2687 0 0 31 Ayril 0 407 0 0 0 Nay 0 0 0 0 0 Valuy 0 0 0 0 0 September 0 0 0 0 0 September 0 0 0 0 0 September 0 0 0 0 0 0 September 0 0 0 0 0 0 <t< td=""><td></td><td>-</td><td></td><td>-</td><td></td><td></td></t<>		-		-		
December 0 1418 0 0 31 rear: 2003 rool Name: BASIN FRUITLAND COLL (GAS) seared of the second		-				
Tear: 2003 fool Name: BASIN FRUITLAND COAL (GAS) Month Oil(BBLS) Gas(MCF) CO2(MCF) Water(BBLS) Days Produ Ianuary 0 1075 0 0 24 February 0 1028 0 0 24 February 0 1028 0 0 28 March 0 2687 0 0 31 April 0 407 0 0 5 May 0 0 0 0 0 June 0 0 0 0 0 September 0 0 0 0 0 September 0 0 0 0 0 0 September 0 0 0 0 0 0 0 0 0 0 0 September 0 0 0 0 0 0 0 0 0 0		-				
Iool Name: BASIN FRUITLAND COAL (GAS) Month Oil(BBLS) Gas(MCF) CO2(MCF) Water(BBLS) Days Produ Ianuary 0 1075 0 0 24 February 0 1028 0 28 Aarch 0 2687 0 31 April 0 407 0 5 Aay 0 0 0 0 Iune 0 0 0 0 September 0 0 0 0 October 0 0 0 0 October 0 0 0 0 Orecember 0 0 0 0 Oth 0 0 0 0 Orecember 0 0 0 0 Orecember 0 0 0 0 Onth OI 0 0 0 Month OI(BELS) Gas(MCF) CO2(MCF) </td <td></td> <td>0</td> <td>1410</td> <td></td> <td>5</td> <td>01</td>		0	1410		5	01
January 0 1075 0 0 24 February 0 1028 0 0 28 March 0 2687 0 0 31 April 0 407 0 0 5 May 0 0 0 0 0 June 0 0 0 0 0 June 0 0 0 0 0 August 0 0 0 0 0 0 September 0 0 0 0 0 0 0 <		SIN FRUITLAND	COAL (GAS)			
Tebruary 0 1028 0 0 28 Aarch 0 2687 0 0 31 April 0 407 0 0 5 Aay 0 0 0 0 0 May 0 0 0 0 0 0 Agust 0 0 0 0 0 0 September 0 0 0 0 0 0 September 0 0 0 0 0 0 Obsectmber 0 0 0 0 0 0 Adverther 0 0 0 0 0 0	Nonth	Oil(BBLS)	Gas(MCF)	CO2(MCF)	Water(BBLS)	Days Produce
March 0 2687 0 0 31 April 0 407 0 5 May 0 0 0 0 0 May 0 0 0 0 0 0 May 0 0 0 0 0 0 0 May 0	lanuary	0	1075	0	0	24
April 0 407 0 0 5 Aay 0 0 0 0 0 0 May 0 0 0 0 0 0 0 May 0 <	ebruary	0	1028	0	0	28
Aay 0 0 0 0 0 June 0 0 0 0 0 0 Juny 0 0 0 0 0 0 August 0 0 0 0 0 0 0 September 0	March	0	2687	0	0	31
June 0 0 0 0 0 0 July 0 0 0 0 0 0 0 July 0 0 0 0 0 0 0 0 0 July 0 <	\pril	0	407	0	0	5
Nuly 0 0 0 0 0 0 August 0	Лау	0	0	0	0	0
August 0 <td>lune</td> <td>0</td> <td>0</td> <td>0</td> <td>0</td> <td>0</td>	lune	0	0	0	0	0
September 0 0 0 0 0 0 October 0	luly	0	0	0	0	0
Dectober000000November0000000December0000000Basic ConstraintsSas(MCF)CO2(MCF)Water(BBLS)Days ProductionMonthOil(BBLS)Gas(MCF)CO2(MCF)Water(BBLS)Days ProductionManuary00000February00000March00000April00000May00000May00000May00000May00000May00000May00000May00000May00000May00000May00000May00000May00000May00000May00000May00000May00000May00000May0 <td>August</td> <td>0</td> <td>0</td> <td>0</td> <td>0</td> <td>0</td>	August	0	0	0	0	0
November000000December000000rear: 2004 rool Name: BASIN FRUITLAND COAL (GAS)CO2(MCF)Water(BBLS)Days Product Days Product Days Product 0Days Product Days Product 0MonthOil(BBLS)Gas(MCF)CO2(MCF)Water(BBLS)Days Product Days Product 0MonthOil(BBLS)Gas(MCF)CO2(MCF)Water(BBLS)Days Product Days Product 0Manuary00000February00000March00000April00000Mune00000Mune00000Mune00000Mune00000Mune00000Mune00000Mune00000Mune00000Mune00000Mune00000Mune00000Mune00000Mune00000Mune00000Mune00000 <td>September</td> <td>0</td> <td>0</td> <td>0</td> <td>0</td> <td>0</td>	September	0	0	0	0	0
December000000'ear: 2004 rool Name: BASIN FRUITLAND COAL (GAS)MonthOil(BBLS)Gas(MCF)CO2(MCF)Water(BBLS)Days ProductionJanuary000000 <tr< td=""><td>October</td><td>0</td><td>0</td><td>0</td><td>0</td><td>0</td></tr<>	October	0	0	0	0	0
Tear: 2004 rool Name: BASIN FRUITLAND COAL (GAS)MonthOil(BBLS)Gas(MCF)CO2(MCF)Water(BBLS)Days Production Days ProductionIanuary000000February000000February000000March000000April000000May000000June000000Muy000000Mus000000June000000Mus000000Mus000000June000000Mus000000Mus000000Mus000000Mus000000Mus000000Mus000000Mus000000Mus000000Mus000000Mus <td>November</td> <td>0</td> <td>0</td> <td>0</td> <td>0</td> <td>0</td>	November	0	0	0	0	0
NonthOil(BBLS)Gas(MCF)CO2(MCF)Water(BBLS)Days ProductionIanuary00000February00000Arch00000April00000Ayril <td>December</td> <td>0</td> <td>0</td> <td>0</td> <td>0</td> <td>0</td>	December	0	0	0	0	0
MonthOil(BBLS)Gas(MCF)CO2(MCF)Water(BBLS)Days ProductionIanuary000000February000000March0000000April0000000April0000000May0000000June0000000August0000000September0111600300October0226900310		SIN FRUITLAND	COAL (GAS)			
February00000March000000April000000May000000June000000July000000August011160030Detober022690031	Month	Oil(BBLS)	Gas(MCF)	CO2(MCF)	Water(BBLS)	Days Produce
March 0 0 0 0 0 0 April 0	lanuary					
April 0 0 0 0 0 0 May 0 </td <td>ebruary</td> <td>0</td> <td>0</td> <td>0</td> <td>0</td> <td>0</td>	ebruary	0	0	0	0	0
May00000June000000July000000August000000September011160030October022690031	March	0	0	0	0	0
May00000June000000July000000August000000September011160030October022690031	April	0	0	0	0	0
June00000July000000August000000September011160030October022690031		0				_
July00000August00000September011160030October022690031	-	_	-			
August00000September011160030October022690031		-				
September 0 1116 0 0 30 October 0 2269 0 0 31		•				
October 0 2269 0 0 31		-	-			-
		-		-		
				-		
December 0 2387 0 0 31						

Month Oil(BBLS) Gas(MCF) CO2(MCF) Water(BBLS) Days Produced

http://octane.nmt.edu/data/ongard/single.asp?API=3004525976&Eyear=2005&Syear=1970&ProdInjMod... 9/15/2005

1

January	0	2439	0	0	29
February	0	2811	0	0	28
March	0	3137	0	0	31
April	0.	3146	0	0	30
May	0	0	0	0	0
June	0	0	0	0	0
July	0	0	0	0	0
August	0	0	0	0	0
 September	0	0	0	0	0
October	0	0	0	0	0
November	0	0	0	0	0
 December	0	0	0	0	0
 			19 19 19 19 19 19 19 19 19 19 19 19 19 1		

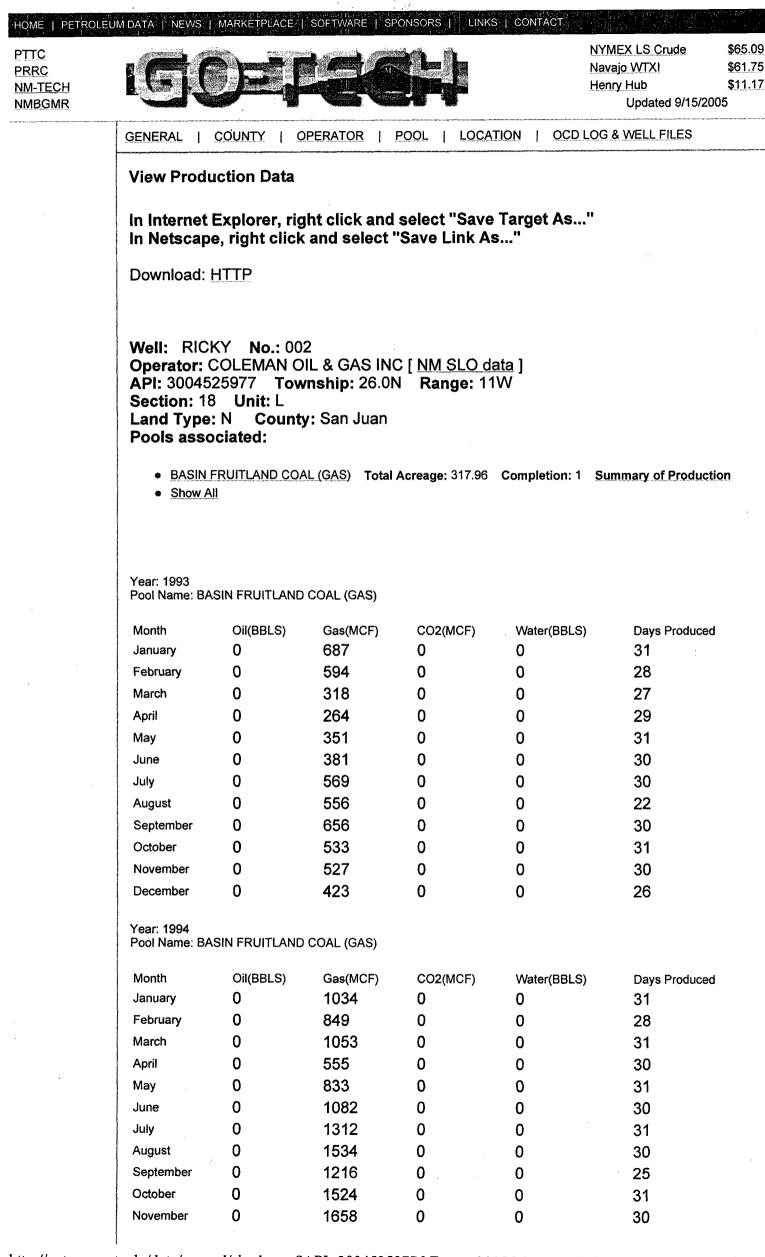
Page last updated 07/22/2004. Webmaster gotech_prrc@yahoo.com

IGARD Da	ata - Download C	5 V		Ŷ		Pa	age 1 of
ME PETRO	DLEUM DATA NEWS	MARKETPLACE	SOFTWARE SF	PONSORS I LINK	S. CONTACT		
TC RRC <u>A-TECH</u> ABGMR		Dei	J		Na	MEX LS Crude vajo WTXI nry Hub Updated 9/15/200	\$65.09 \$61.75 \$11.17)5
An	GENERAL	COUNTY C	DPERATOR	POOL LOCA		& WELL FILES	
	View Prod	uction Data					
				select "Save 'Save Link As	Target As" s"		
	-	-	anu soise.	Jave Linner	5		
	Download:	HTTP					
	API: 30045 Section: 18 Land Type Pools asso	COLEMAN O 531165 Tow 8 Unit: D 1: F County ociated: FRUITLAND COA	NL & GAS ING /nship: 26.0N / : San Juan	C [<u>NM SLO da</u> N Range: 11 Acreage: 317.96	W	ummary of Productio	on
	Year: 2003						
		SIN FRUITLAND	COAL (GAS)				
		ASIN FRUITLAND Oil(BBLS)	COAL (GAS) Gas(MCF)	CO2(MCF)	Water(BBLS)	Days Produced	
	Pool Name: BA	Oil(BBLS) 0	Gas(MCF) 0	0	0	0	
	Pool Name: BA Month January February	Oil(BBLS) O O	Gas(MCF) 0 0	0	0 0	0 0	
	Pool Name: BA Month January	Oil(BBLS) 0	Gas(MCF) O O O	0 0 0	0 0 0	0 0 0	
	Pool Name: BA Month January February	Oil(BBLS) O O	Gas(MCF) 0 0	0	0 0	0 0	
	Pool Name: BA Month January February March	Oil(BBLS) O O O	Gas(MCF) 0 0 2620 6781	0 0 0	0 0 0 4304 4800	0 0 0 25 31	
	Pool Name: BA Month January February March April	Oil(BBLS) O O O O	Gas(MCF) 0 0 0 2620	0 0 0 0	0 0 0 4304	0 0 25 31 30	
	Pool Name: BA Month January February March April May	Oil(BBLS) O O O O O	Gas(MCF) 0 0 2620 6781	0 0 0 0 0	0 0 0 4304 4800	0 0 0 25 31	
	Pool Name: BA Month January February March April May June	Oil(BBLS) 0 0 0 0 0 0	Gas(MCF) 0 0 2620 6781 5685	0 0 0 0 0 0	0 0 4304 4800 2878	0 0 25 31 30	
	Pool Name: BA Month January February March April May June July	Oil(BBLS) 0 0 0 0 0 0 0 0	Gas(MCF) 0 0 2620 6781 5685 7100	0 0 0 0 0 0 0	0 0 4304 4800 2878 3196	0 0 25 31 30 31	
	Pool Name: BA Month January February March April May June July August	Oil(BBLS) 0 0 0 0 0 0 0 0 0 0	Gas(MCF) 0 0 2620 6781 5685 7100 8614	0 0 0 0 0 0 0 0	0 0 4304 4800 2878 3196 3048	0 0 25 31 30 31 31	
	Pool Name: BA Month January February March April May June July August September	Oil(BBLS) 0 0 0 0 0 0 0 0 0 0 0 0 0 0 0	Gas(MCF) 0 0 2620 6781 5685 7100 8614 8353	0 0 0 0 0 0 0 0 0 0	0 0 4304 4800 2878 3196 3048 2863	0 0 25 31 30 31 31 30	
	Pool Name: BA Month January February March April May June July August September October	Oil(BBLS) 0 0 0 0 0 0 0 0 0 0 0 0 0	Gas(MCF) 0 0 2620 6781 5685 7100 8614 8353 8449	0 0 0 0 0 0 0 0 0 0 0 0	0 0 4304 4800 2878 3196 3048 2863 1949	0 0 25 31 30 31 31 30 29	
	Pool Name: BA Month January February March April May June July August September October November December	Oil(BBLS) 0 0 0 0 0 0 0 0 0 0 0 0 0 0 0	Gas(MCF) 0 0 2620 6781 5685 7100 8614 8353 8449 5892 7380	0 0 0 0 0 0 0 0 0 0 0 0 0 0	0 0 4304 4800 2878 3196 3048 2863 1949 3406	0 0 25 31 30 31 31 30 29 30	
	Pool Name: BA Month January February March April May June July August September October November December	Oil(BBLS) O O O O O O O O O O O O O O O O O O O	Gas(MCF) 0 0 2620 6781 5685 7100 8614 8353 8449 5892 7380		0 0 4304 4800 2878 3196 3048 2863 1949 3406 2581	0 0 25 31 30 31 30 29 30 30	
	Pool Name: BA Month January February March April May June July August September October November December Year: 2004 Pool Name: BA	Oil(BBLS) 0 0 0 0 0 0 0 0 0 0 0 0 0 0 0 0	Gas(MCF) 0 0 2620 6781 5685 7100 8614 8353 8449 5892 7380	0 0 0 0 0 0 0 0 0 0 0 0 0 0 0 0 0	0 0 4304 4800 2878 3196 3048 2863 1949 3406	0 0 25 31 30 31 31 30 29 30 30 30	
	Pool Name: BA Month January February March April May June July August September October November December Year: 2004 Pool Name: BA Month	Oil(BBLS) 0 0 0 0 0 0 0 0 0 0 0 0 0 0 0 0 0 0 0	Gas(MCF) 0 0 2620 6781 5685 7100 8614 8353 8449 5892 7380 COAL (GAS) Gas(MCF)		0 0 4304 4800 2878 3196 3048 2863 1949 3406 2581	0 0 25 31 30 31 30 29 30 30	
	Pool Name: BA Month January February March April May June July August September October November December Year: 2004 Pool Name: BA Month January	Oil(BBLS) 0 0 0 0 0 0 0 0 0 0 0 0 0 0 0 0 0 0 0	Gas(MCF) 0 0 2620 6781 5685 7100 8614 8353 8449 5892 7380 COAL (GAS) Gas(MCF) 6128	0 0 0 0 0 0 0 0 0 0 0 0 0 0 0 0 0 0 0	0 0 4304 4800 2878 3196 3048 2863 1949 3406 2581 Water(BBLS) 2864	0 0 25 31 30 31 31 30 29 30 30 30 Days Produced 31	
	Pool Name: BA Month January February March April May June July August September October November December Year: 2004 Pool Name: BA Month January February	Oii(BBLS) 0 0 0 0 0 0 0 0 0 0 0 0 0 0 0 0 0 0 0	Gas(MCF) 0 0 2620 6781 5685 7100 8614 8353 8449 5892 7380 COAL (GAS) Gas(MCF) 6128 7444	0 0 0 0 0 0 0 0 0 0 0 0 0 0 0 0 0 0 0	0 0 4304 4800 2878 3196 3048 2863 1949 3406 2581 Water(BBLS) 2864 3248	0 0 25 31 30 31 30 29 30 30 30 Days Produced 31 29 31	
	Pool Name: BA Month January February March April May June July August September October November December Year: 2004 Pool Name: BA Month January February March	Oil(BBLS) 0 0 0 0 0 0 0 0 0 0 0 0 0 0 0 0 0 0 0	Gas(MCF) 0 0 2620 6781 5685 7100 8614 8353 8449 5892 7380 COAL (GAS) Gas(MCF) 6128 7444 10707	0 0 0 0 0 0 0 0 0 0 0 0 0 0 0 0 0 0 0	0 0 4304 4800 2878 3196 3048 2863 1949 3406 2581 Water(BBLS) 2864 3248 3200 3244	0 0 25 31 30 31 31 30 29 30 30 30 Days Produced 31 29 31 30	· ·
	Pool Name: BA Month January February March April May June July August September October November December Year: 2004 Pool Name: BA Month January February March April	Oil(BBLS) 0 0 0 0 0 0 0 0 0 0 0 0 0 0 0 0 0 0 0	Gas(MCF) 0 0 2620 6781 5685 7100 8614 8353 8449 5892 7380 COAL (GAS) Gas(MCF) 6128 7444 10707 10139 10339	0 0 0 0 0 0 0 0 0 0 0 0 0 0 0 0 0 0 0	0 0 4304 4800 2878 3196 3048 2863 1949 3406 2581 Water(BBLS) 2864 3248 3200 3244 3174	0 0 25 31 30 31 30 29 30 30 30 30 Days Produced 31 29 31 30 31 30 31 30 31 30 31 30 31 30 31 30 31 30 31 30 31 30 31 30 31 30 31 30 31 30 31 31 30 31 30 31 30 31 30 31 30 30 31 30 31 30 30 30 30 30 30 30 30 30 30	
	Pool Name: BA Month January February March April May June July August September October November December Year: 2004 Pool Name: BA Month January February March April May	Oil(BBLS) 0 0 0 0 0 0 0 0 0 0 0 0 0 0 0 0 0 0 0	Gas(MCF) 0 0 2620 6781 5685 7100 8614 8353 8449 5892 7380 COAL (GAS) Gas(MCF) 6128 7444 10707 10139 10339 9961	0 0 0 0 0 0 0 0 0 0 0 0 0 0 0 0 0 0 0	0 0 4304 4800 2878 3196 3048 2863 1949 3406 2581 Water(BBLS) 2864 3248 3200 3244 3174 3162	0 0 25 31 30 31 31 30 29 30 30 30 Days Produced 31 29 31 30 31 30 31 30 31 30 31 30 30 30 30 30 30 30 30 30 30	
	Pool Name: BA Month January February March April May June July August September October November December Vear: 2004 Pool Name: BA Month January February March April May June	Oil(BBLS) 0 0 0 0 0 0 0 0 0 0 0 0 0 0 0 0 0 0 0	Gas(MCF) 0 0 2620 6781 5685 7100 8614 8353 8449 5892 7380 COAL (GAS) Gas(MCF) 6128 7444 10707 10139 10339 9961 9728	0 0 0 0 0 0 0 0 0 0 0 0 0 0 0 0 0 0 0	0 0 4304 4800 2878 3196 3048 2863 1949 3406 2581 Water(BBLS) 2864 3248 3200 3244 3174 3162 3148	0 0 25 31 30 31 30 29 30 30 30 30 Days Produced 31 29 31 30 31 30 31 30 31 30 31 30 31 30 31 30 31 30 31 30 31 30 31 30 31 30 31 30 31 30 31 30 31 30 31 30 31 30 31 30 30 30 30 30 30 30 30 30 30	
	Pool Name: BA Month January February March April May June July August September October November December Vear: 2004 Pool Name: BA Month January February March April May June July	Oil(BBLS) 0 0 0 0 0 0 0 0 0 0 0 0 0 0 0 0 0 0 0	Gas(MCF) 0 0 2620 6781 5685 7100 8614 8353 8449 5892 7380 COAL (GAS) Gas(MCF) 6128 7444 10707 10139 10339 9961 9728 7525	0 0 0 0 0 0 0 0 0 0 0 0 0 0 0 0 0 0 0	0 0 4304 4800 2878 3196 3048 2863 1949 3406 2581 Water(BBLS) 2864 3248 3200 3244 3174 3162 3148 2580	0 0 25 31 30 31 30 29 30 30 30 Days Produced 31 29 31 30 31 30 31 30 31 29 31 30 31 29 30 30 30 30 30 30 30 30 30 30	
	Pool Name: BA Month January February March April May June July August September October November December Year: 2004 Pool Name: BA Month January February March April May June July August	Oil(BBLS) 0 0 0 0 0 0 0 0 0 0 0 0 0 0 0 0 0 0 0	Gas(MCF) 0 0 2620 6781 5685 7100 8614 8353 8449 5892 7380 COAL (GAS) Gas(MCF) 6128 7444 10707 10139 10339 9961 9728	0 0 0 0 0 0 0 0 0 0 0 0 0 0 0 0 0 0 0	0 0 4304 4800 2878 3196 3048 2863 1949 3406 2581 Water(BBLS) 2864 3248 3200 3244 3174 3162 3148	0 0 25 31 30 31 30 29 30 30 30 30 Days Produced 31 29 31 30 31 30 31 30 31 30 31 30 31 30 31 30 31 30 31 30 31 30 31 30 31 30 31 30 31 30 31 30 31 30 31 30 31 30 31 30 30 30 30 30 30 30 30 30 30	

-----ONGARD Data - Download CSV

December	0	9167	0	2916	31
Year: 2005 Pool Name: BA	SIN FRUITLAND	COAL (GAS)			
Month	Oil(BBLS)	Gas(MCF)	CO2(MCF)	Water(BBLS)	Days Produced
January	0	8052	0	3174	29
February	0	6448	0	2651	28
March	0	7716	0	2842	31
April	0	7593	0	2824	30
May	0	0	0	0	0
June	0	0	0	0	0
July	0	0	0	0	0
August	0	0	0	0	0
September	0	0	0	0	0
October	0	0	0	0	0
November	0	0	0	0	0
December	0	0	0	0	0

Page last updated 07/22/2004. Webmaster gotech_prrc@yahoo.com



December	0	989	0	0	30
Year: 1995 ^D ool Name: BA	SIN FRUITLAND	OCOAL (GAS)			
Month	Oil(BBLS)	Gas(MCF)	CO2(MCF)	Water(BBLS)	Days Produced
January	0	1163	0	0	31
February	0	1217	0	0	28
March	0	1159	0	0	31
April	0	1064	0	0	30
May	0	912	0	0	27
June	0	842	0	0	30
July	0	730	0	0	30
August	0	824	0	0	28
September	0	580	0	0	27
October	0	533	0	0	23
November	0	996	0	0	29
December	0	812	0	0	23
December	U	012	U	0	24
Year: 1996 Pool Name: BA	SIN FRUITLAND	COAL (GAS)			
Month	Oil(BBLS)	Gas(MCF)	CO2(MCF)	Water(BBLS)	Days Produce
January	0	891	0	0	31
February	0	902	0	0	27
March	0	874	0	0	31
April	0	816	0	0	27
Мау	0	751	0	0	24
June	0	447	0	0	25
July	0	702	0	0	27
August	0	636	0	0	25
September	0	523	0	0	23
October	0	778	0	0	29
November	0	761	0	0	28
December	0	695	0	0	26
Year: 1997 Pool Name: BA	SIN FRUITLAND	COAL (GAS)			
			000/405		
Month	Oil(BBLS) 0	Gas(MCF) 805	CO2(MCF) 0	Water(BBLS)	Days Produce 25
January February		805 704	0	0	
February	0			0	27
March	0	734 602	0	0	30 20
April	0	692 705	0	0	30 20
May	0	705 607	0	0	30
June	0	697	0	0	30
July	0	453	0	0	21
August	0	785	0	0	31
September	0	632	0	0	30
October	0	726	0	0	30
November	0	635	0	0	28
December	0	506	0	0	28
Year: 1998 ^S ool Name: BA	SIN FRUITLAND	COAL (GAS)			
Month	Oil(BBLS)	Gas(MCF)	CO2(MCF)	Water(BBLS)	Days Produced
January	0	582	0	0	31
February	0	57A	0	0	01

http://octane.nmt.edu/data/ongard/single.asp?API=3004525977&Eyear=2005&Syear=1970&ProdInjMod... 9/15/2005

574

0

February

0

0

28

March	0	625	0	0	31
April	0	699	Ö	0	28
May	0	717	0	0	30
June	0	631	0	0	26
July	0	647	0	0	25
August	0	488	0	0	21
September	0	830	0	0	29
October	0	779	0	0	31
November	0	856	0	0	30
December	0	642	0	0	31

Year: 1999 Pool Name: BASIN FRUITLAND COAL (GAS)

Month	Oil(BBLS)	Gas(MCF)	CO2(MCF)	Water(BBLS)	Days Produced
January	0	781	0	0	26
February	0	742	0	0	25
March	0	706	0	0	26
April	0	702	0	0	24
Мау	0	755	0	0	25
June	0	656	0	0	26
July	0	469	0	0	27
August	0	801	0	0	31
September	0	819	0	0	30
October	0	765	0	0	31
November	0	910	0	0	30
December	0	857	0	0	31

Year: 2000 Pool Name: BASIN FRUITLAND COAL (GAS)

Month	Oil(BBLS)	Gas(MCF)	CO2(MCF)	Water(BBLS)	Days Produced
January	0	709	0	0	31
February	0	725	0	0	29
March	0	803	0	0	31
April	0	547	0	0	30
Мау	0	488	0	0	31
June	0	326	0	0	16
July	0	455	0	0	19
August	0	324	0	0	15
September	0	586	0	0	30
October	0	576	0	0	31
November	0	518	0	0	30
December	0	524	0	0	31

Year: 2001 Pool Name: BASIN FRUITLAND COAL (GAS)

Month	Oil(BBLS)	Gas(MCF)	CO2(MCF)	Water(BBLS)	Days Produced
January	0	552	0	0	31
February	0	455	0	0	28
March	0	504	0	0	31
April	0	494	0	0	30
May	0	448	0	0	31
June	0	430	0	0	17
July	0	390	0	0	31
August	0	398	0	0	31
September	0	381	0	0	30

http://octane.nmt.edu/data/ongard/single.asp?API=3004525977&Eyear=2005&Syear=1970&ProdInjMod... 9/15/2005

Page	4	of

October	0	410	0	0	31
November	0	374	Ö	0	30
December	0	226	0	0	31
Year: 2002 ^D ool Name: BAS	SIN FRUITLAND	COAL (GAS)			
Month	Oil(BBLS)	Gas(MCF)	CO2(MCF)	Water(BBLS)	Days Produce
January	0	519	0	0	31
February	0	444	0	0	28
March	0	341	0	0	31
April	0	334	0	1	7
Мау	0	356	0	5	20
June	0	689	0	7	29
July	0	814	0	8	30
August	0	1226	0	8	31
September	0	1186	0	7	29
October	0	1353	0	8	31
November	0	1149	0	0	27
December	0	1208	0	0	31
Year: 2003 Pool Name: BA	SIN FRUITLAND	COAL (GAS)			
Month	Oil(BBLS)	Gas(MCF)	CO2(MCF)	Water(BBLS)	Days Produce
January	0	662	0	0	18
February	0	941	0	0	28
March	0	507	0	0	11
April	0	0	0	0	0
Мау	0	0	0	0	0
June	0	0	0	0	0
July	0	0	0	0	0
August	0	0	0	0	0
September	0	0	0	0	0
October	0	0	0	0	0
November	0	0	0	0	0
December	0	0	0	0	0
Year: 2004 Pool Name: BA	SIN FRUITLANE) COAL (GAS)			
Month	Oil(BBLS)	Gas(MCF)	CO2(MCF)	Water(BBLS)	Days Produce
January	0	0	0	0	0
February	0	0	0	0	0
March	0	0	0	0	0
April	0	0	0	0	0
Мау	0	0	0	0	0
June	0	0	0	0	0
July	0	0	0	0	0
August	0	0	0	0	0
_	0	706	0	0	29
September	0	749	0	0	31
September October	0			•	
-	0	751	0	0	30
October		751 722	0 0	0	30 31
October November December Year: 2005	0	722	-	-	

http://octane.nmt.edu/data/ongard/single.asp?API=3004525977&Eyear=2005&Syear=1970&ProdInjMod... 9/15/2005

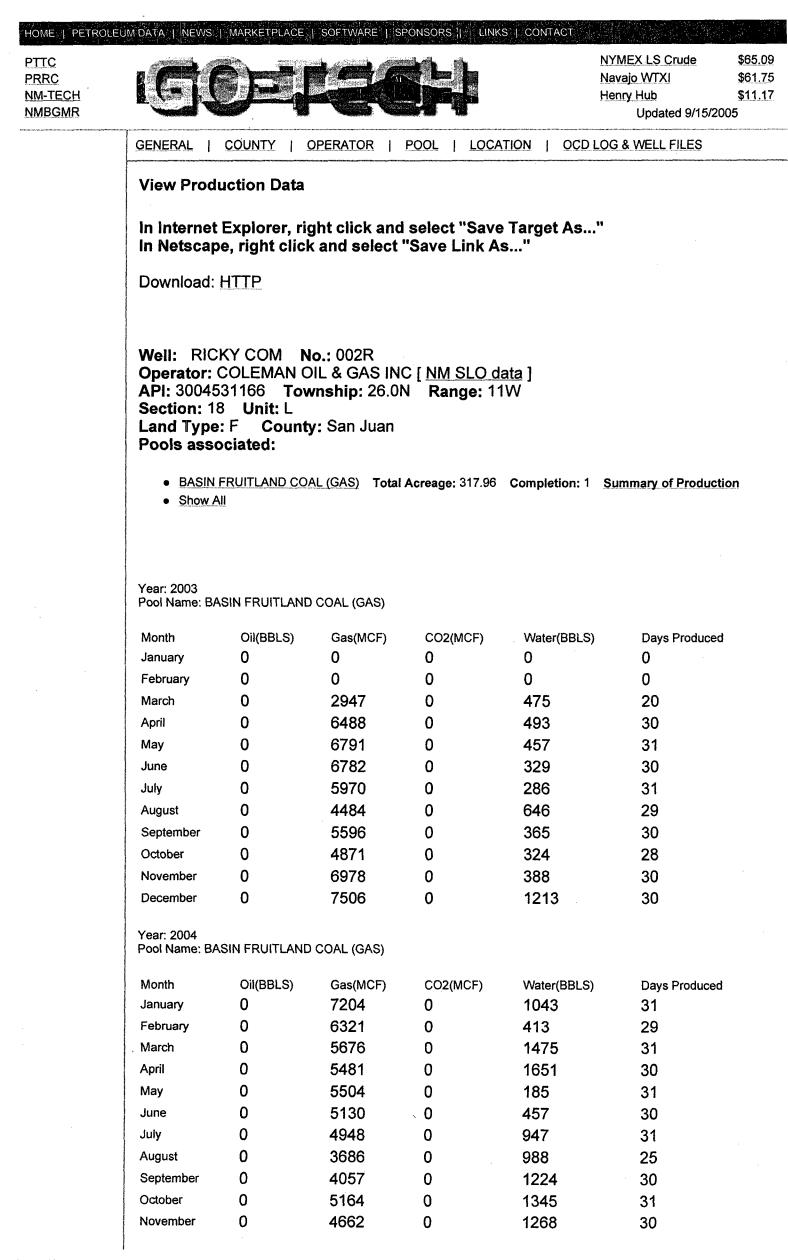
ONGARD Data - Download CSV

Page	5	of
IUSU	-	O.

January	0	636	0	0	29	
February	0	687	0	0	28	
March	0	569	0	0	31	
April	0	623	0	0	30	-
Мау	0	0	0	0	0	
June	0	0	0	0	0	
July	0	0	0	0	0.	
August	0	0	0	0	0	
September	0	0	0	0	0	
October	0	0	0	0	0	
November	0	0	0	0	0	
December	0	0	0	0	0	

Page last updated 07/22/2004. Webmaster gotech_prrc@yahoo.com

http://octane.nmt.edu/data/ongard/single.asp?API=3004525977&Eyear=2005&Syear=1970&ProdInjMod... 9/15/2005



ONGARD Data - Download CSV

December	0	4748	0	1637	31
Year: 2005 Pool Name:	BASIN FRUITLAND	COAL (GAS)			
Month	Oil(BBLS)	Gas(MCF)	CO2(MCF)	Water(BBLS)	Days Produced
January	0	4756	0	2142	29
February	0	4976	0	1259	28
March	0	5066	0	1349	31
April	0	4969	0	1526	30
Мау	0	0	0	0	0
June	0	0	0	0	0
July	0	0	0	0	0
August	0	0	0	0	0
September	0	0	0	0	0
October	0	0	0	0	0
November	0	0	0	0	0
December	0	0	0	0	0

Page last updated 07/22/2004. Webmaster gotech_prrc@yahoo.com